# 2012 FOOTBALL MEDIA GUIDE

a

1

Hh >

14-

AND

## **2012 SCHEDULE**

AUGUST							
Aug. 30	at Rice CBS S	oorts Network-4:30 p.m. PT/6:30 CT	Houston,TX				
		SEPTEMBER					
Sept. 8	Nebraska	FOX-4:30 p.m. PT	Rose Bowl				
Sept. 15	Houston	Pac-12 Networks-7:30 p.m. PT	Rose Bowl				
Sept. 22	<b>Oregon State</b> *	ТВА	Rose Bowl				
Sept. 29	at Colorado*	ТВА	Boulder, CO				
	OCTOBER						
Oct. 6	at California*	TBA	Berkeley, CA				
Oct. 13	Utah*	ТВА	Rose Bowl				
Oct. 27	at Arizona State*	ТВА	Tempe, AZ				
NOVEMBER							
Nov. 3	Arizona*†	ТВА	Rose Bowl				
Nov. 10	at Washington Stat	e* TBA	Pullman, WA				
Nov. 17	USC*	ТВА	Rose Bowl				
Nov. 24	Stanford*	ТВА	Rose Bowl				



Kickoff times for games with TBA will be determined either 12 or six days prior to the date of the game All games are radio broadcasted on the UCLA Sports Network from IMG (AM 570 KLAC in Southern California) \* indicates Pac-12 Conference Game

† indicates Homecoming



**BRUIN FOOTBALL - THEN... NOW... FOREVER** 

# THE UCLA EXPERIENCE



# **UCLA - The Complete Package**

## "UCLA has the most complete athletic program in the country" (Sports Illustrated On Campus - April '05

# The Nation's No. I Combined Academic, Social & Athletic Program

Winner of more NCAA Championships than any other school; one of the nation's top public universities; centrally located to beaches and mountains.

### An Outstanding Head Coach

Jim Mora is a former NFC Coach of the Year with 25 seasons of NFL coaching experience. He has served as Head Coach of the Atlanta Falcons and the Seattle Seahawks and as the defensive coordinator of the San Francisco 49ers.

### **Talented & Experienced Coaching Staff**

An experienced staff with diverse backgrounds, many with NFL experience as coaches and players. The goal of the staff is to develop greatness in UCLA's student-athletes, both on and off the field.

### Academic Support

Learning specialists, tutoring aid, counseling and general assistance that is second to none.

### The Bruin Family

UCLA provides a prosperous outlook for the future with internships, workshop mentoring programs and access to one of the world's meccas of business, entertainment, media and networking.

## Media Rich Southern California

USA Today, Fox Sports Net, NFL Network and ESPN have offices in LA. Seven local television stations and 13 area newspapers provide unparalleled coverage.

### The Next Step

Over 25 Bruins populate NFL rosters on a yearly basis. At least one former Bruin has been on the roster of a Super Bowl team in 29 of the last 32 years. In 29 of the last 30 seasons, at least one Bruin has made a Pro Bowl roster.

### Leading The Way

• Jackie Robinson, first African-American to play Major League Baseball...Troy Aikman, first quarterback to win three Super Bowls in four years...Kenny Washington, first African-American to play in the NFL...Gary Beban, Heisman Trophy Winner...Jerry Robinson & Kenny Easley are the only three-time consensus All-Americans in Pac-10 Conference history.



# **The Bruin Family**

The goal of the UCLA Football Program is to connect with Bruin players from all eras. Former head coach Rick Neuheisel's began the theme of "UCLA Football - Then...Now...Forever." In April of 2008, over 125 former players attended a practice at Spaulding Field, followed by a reunion dinner with players from at least six different decades. Every home football game features the "Then...Now...Forever." tent where football alumni get to reconnect with each other. UCLA also honors former players as honorary captains on game day, where they participate in the pre-game coin toss and get an opportunity to speak to the team. The Then...Now...Forever mantra



Among the Bruin alumni who have returned to campus in recent years are head coaches Terry Donahue and Dick Vermeil, Cade McNown, Manu Tuiasosopo, Kenny Easley, Jerry Robinson, Troy Aikman, James Washington, Freeman McNeil, Maurice Jones-Drew, Marcedes Lewis, Bruce Davis, Chris Horton, Roman Phifer, Mike Lodish, Derek Ayers, Danny Farmer, John Peterson, Ricky Manning, Jr., and J.J. Stokes. Some of them, as well as other alumi, are pictured on this page.

THE UCLA EXPERIENCE

ППП

# **Bruins In The Community**

vocabular

Head coach Jim Mora stresses the importance of giving back to our campus and the community. Throughout the year, the football team participates in community outreach activities such as volunteering at an inner-city youth clinic, speaking to children at area elementary and middle schools, visiting kids at Mattel Children's Hospital, and assisting in campus programs such as Prime Time Games - Championship Saturday and 'I'm Going To College.' These opportunities give student-athletes the chance to mentor youth and serve as ambassadors for UCLA Athletics.



# **Maximum Media Exposure**

In The Last Five Years, UCLA Has Had 65 Of Its Last 66 Games Broadcast Live On Television On Various Channels Including ABC, NBC, ESPN, FSN, FSPT, Fox College Sports & Versus

FSN Prime Ticket

ve 263

ed on

at the

ns -

1bh

sports

263	UCLA's football games have been televised liv times in the last 24 years
123	Current and former Bruins have been feature 123 Sports Illustrated covers
13	Thirteen local newspapers cover the Bruins Rose Bowl throughout the season
7	Seven local television stations cover the Brui KCBS, KNBC, KTLA, KABC, KCAL, KTTV &
3	The Los Angeles area is home to three local talk radio stations

### **Radio Broadcasts**

All of UCLA's games are on Southern California's No. I sports station, AM 570 KLAC, as well as nationally on satellite radio and internet.

### Award-Winning Website

www.UCLABruins.com is one of the most recognized websites in the world

### **Media Training**

"Staged' videos and print interview sessions are used to help prepare student-athletes for dealing wtih the media







## FORMER UCLA ATHLETES WORKING IN ELECTRONIC MEDIA

Name Kareem Abdul-Jabbar Troy Aikman **Charles Arbuckle** Ato Boldon Mitchell Butler Kay Cockerill Wayne Cook Randy Cross Tim Daggett Terry Donahue Maura Driscoll-Farden Danny Farmer Sean Farnham Tom Feuer Amanda Freed Leslie Gudel Roy Hamilton Mark Harmon

**Media Position** Sport Basketball Actor/Sportscaster (Movies, CBS) Sportscaster (FOX) Football Football Sportscaster (ESPNU) Track & Field Sportscaster (NBC/Universal Sports) Basketball Sportscaster (Fox Sports Net) Golf Sportscaster (Golf Channel) Football Sportscaster (AM570 KLAC Radio) Football Sportscaster (CBS/CBS College Sports/Sirius) Sportscaster (NBC) Gymnastics Football Sportscaster (Radio/TV) Host (USA/Medical Channel) Gymnastics Football/VB Sportscaster (Prime Ticket) Basketball Sportscaster (ESPN) Track & Field Exec. Producer (FS West/Prime Ticket) Sportscaster (ESPN/Fox Sports Net) Softball Rowing Studio Host (Comcast) **Basketball** Coord. Producer (Fox Sports Net) Football Actor (Movies, TV)

Name

Marques Johnson Eric Karros Karch Kiraly Don MacLean Holly McPeak Reggie Miller David Norrie **Ron Pitts** Tom Ramsey Jerome Richardson Jay Schroeder Matt Stevens J.J. Stokes Dwight Stones Rick Walker **Bill Walton** Michael Warren James Washington

#### Media Position

Sport

Basketball

Baseball

Volleyball

Basketball

Volleyball

Basketball

Football

Football

Football

Football

Football

Football

Football

Baskethall

**Basketball** 

Football

Track

**Basketball** 

Actor/Sportscaster (Movies/Fox Sports Net) Sportscaster (FOX) Sportscaster (NBC Sports/Fox Sports Net/ESPN) Sportscaster (AM 570 Radio/Fox Sports Net) Sportscaster (Fox Sports Net/Universal) Sportscaster (TBS) Sportscaster (ABC/ESPN) Sportscaster (FOX/NFL) Sportscaster (Fox Sports Net) Sportscaster (Fox Sports Radio) Sportscaster (Prime Ticket) Sportscaster (AM 570 KLAC Radio) Sportscaster (Fox Sports Net) Sportscaster (ESPN, Fox Sports Net, NBC) Sportscaster (ESPN, Fox Sports Net) Sportscaster (ABC, ESPN) Actor (Television/Movies) Sportscaster (Prime Ticket)

V

# **Bruins In The NFL**



# **Bruins In The NFL**

25	Over 25 Bruins have reported to NFL camps in each of the last several years
85	In all, 85 players have been drafted by the NFL in the last 25 years
4	Four former Bruins participated in the 2009 Super Bowl
5	Five former Bruins were a part of the 2004 Super Bowl
7	Seven former Bruins were in Super Bowl XXVIII
8	Eight former Bruins were a part of Super Bowl XXVII

MARCEDES LEWIS



TERRENCE AUSTIN

1

DAVE BALL

VII

RAHIM MOORE

# **Super Bowl Bruins**

### **MIKE LODISH**

Defensive End Denver Broncos/Buffalo Bills \* Six Super Bowls - NFL Record

61	In all, 61 Bruins have made 92 Super Bowl appearances
30	At least one Bruin has been on a team roster in 30 of the last 33 Super Bowls
21	In all, 21 Bruins have played in at least two Super Bowls
6	Former Bruin Mike Lodish is the only man in NFL history to play in six Super Bowls
6	UCLA is the only school to have six former quarterbacks on Super Bowl team rosters.
3	UCLA's Troy Aikman was the first quarterback to win three Super Bowls in four years
3	UCLA's Ken Norton, Jr. is the only player in NFL history to win three straight Super Bowls

### **CARNELL LAKE**

Secondary Baltimore Ravens/Pittsburgh Steelers \* 1996 Super Bowl with Pittsburgh

## BRYAN FLETCHER

Tight End Indianapolis Colts \* 2007 Super Bowl

ROMAN PHIFER Linebacker New England Patriots \* 3 Super Bowl Wins

TROY AIKMAN Quarterback Dallas Cowboys \* 3 Super Bowl Wins \* 1993 Super Bowl MPV \* 2006 Pro Football Hall Of Fame Inductee

# **Bruins In The NFL**

Year in and year out, UCLA is well represented in the National Football League. In addition to being among the leaders in schools that produce NFL players, UCLA is also at the forefront in the area of former players and coaches in the league. Some prominent members of the NFL include former All-American defensive tackle Floyd Reese (Senior Football Advisor for New England), former defensive back George Paton (Director of Player Personnel for Minnesota), former running back Eric Ball (Director of Player Relations for Cincinnati) and former Bruin QB Scott Fitterer (Director of College Scouting for the Seattle Seahawks).

### CURRENT NFL COACHES (PLAYED OR COACHED AT UCLA)

Chuck Bullough, defensive assistant lacob Burney, defensive line Tom Cable, offensive line-asst. head coach Brian Callahan, guality control - offense Keith Carter, guality control - offense Karl Dorrell, guarterbacks Ryan Ficken, offensive assistant-wide receivers Tim Hauck, defensive backs Don Johnson, defensive line Carnell Lake, defensive backs Sanjay Lal, wide receivers Johnnie Lynn, defensive backs Pat McPherson, tight ends Ken Norton, Jr., linebackers Brian Pariani, tight ends Skip Peete, running backs Matt Rhule, assistant offensive line Kyle Shanahan, offensive coordinator Mike Sherman, offensive coordinator Brian Schneider, special teams Kelly Skipper, running backs Jason Tarver, defensive coordinator Mike Waufle, defensive line Ted Williams, running backs

**Cleveland Browns** Washington Redskins Seattle Seahawks **Denver Broncos** Seattle Seahawks Houston Texans **Minnesota Vikings Cleveland Browns** San Diego Chargers **Pittsburgh Steelers** New York lets **Oakland Raiders** Seattle Seahawks Seattle Seahawks Houston Texans Dallas Cowboys **New York Giants** Washington Redskins Miami Dolphins Seattle Seahawks **Oakland Raiders Oakland Raiders** St. Louis Rams Philadelphia Eagles

### CURRENT UCLA COACHES WHO COACHED IN THE NFL

Jim Mora, head coach Noel Mazzone, offensive coordinator/qbs Lou Spanos, defensive coordinator Jeff Ulbrich, special teams coord./lbs Eric Yarber, receivers Chargers, Saints, 49ers, Falcons, Seahawks NY Jets Steelers, Redskins Seahawks Buccaneers, 49ers, Seahawks

### CURRENT UCLA COACHES WHO PLAYED IN THE NFL

Steve Broussard Adrian Klemm Marques Tuiasosopo Jeff Ulbrich Eric Yarber Falcons, Bengals, Seahawks Patriots, Packers Raiders, Jets 49ers Redskins

> DON JOHNSON San Diego Chargers

JOHNNIE LYNN now w/ Oakland Raiders

KELLY SKIPPER Oakland Raiders

IDERS

IX

# **Developing the NFL's Best**

UCLA's coaching staff has worked with some of the top players in the National Football League, either in college or in the professional ranks. Included among the 50-plus current or former NFL players coached by the current Bruin staff are numerous All-Pro and Pro Bowl selections as well as an NFL MVP. Pages X and XI feature some of the NFL standouts that have been mentored by current Bruin coaches. The number in parenthesis indicates the number of Pro Bowl honors each player has received.



Lawyer Milloy (4) Marcus Trufant (1) Lofa Tatupu (3) Walter Jones (9) Julian Peterson (5) Alge Crumpler (4) DeAngelo Hall (3) Michael Vick (4) Keith Brooking (5) Roderick Coleman (1) Warrick Dunn (3) Patrick Keaney (2) Brian Jennings (2) Bryant Young (4) Lance Schulters (1) Dana Stubblefield (3) Gill Byrd (2) Eric Allen (6) Andre Carter (1) Rod Woodson (11) Carl Lee (3) Tim McDonald (6) Merton Hanks (4) Ken Norton (3) Lee Woodall (2) Winfred Tubbs (1) Charles Haley (5) Allen Rossum (1) Matt Schaub (1) Roddy White (3) Ike Reese (1) Tyson Clabo (1) Morten Anderson (7) John Abraham (4) Jason Babin (2) Matt Hasselback (3) Olindo Mare (1) Edgerrin James (4)

Lawyer Milloy (4) Marcus Trufant (1) Earl Thomas (1) Brandon Browner (1) Leon Washington (3) Michael Robinson (1) Heath Farwell (1) Kam Chancellor (1) Lofa Tatupu (3)

**JEFF ULBRICH** 



WR CHAD OCHOCINCO JOHNSON OB

**Phillip Rivers** 

WR TERREL OWENS

Photos courtesy of the Philadelphia Eagles, Dallas Cowboys (James D. Smith), Baltimore Ravens, Miami Dolphins, Washington Redskins, Arizona Cardinals and New York Jets.

X

QB MICHAEL VICK

# **Developing the NFL's Best**

# 74 PRO BOWLERS WITH 220 APPEARANCES

## ERICYARBER

T.J. Houshmanzadeh (1) Chad Johnson (6) Brandon Lloyd (1) Terrell Owens (6)

## NOEL MAZZONE

Deuce McAllister (2) Ronnie Brown (1) Steven Jackson (3) Phillip Rivers (4) Mike Wallace (1) Rudi Johnson (1) Laverneus Coles (1)

DB

**DeAngelo Hall** 

QB TIM TEBOW

### LOU SPANOS Jason Gildon (3)

Joey Porter (4) Kendrell Bell (1) James Farrior (2) London Fletcher (3) Levon Kirkland (2) Chad Brown (3) Kevin Greene (2) Greg Lloyd (5) Carnell Lake (5) LaMarr Woodley (7) Troy Polamalu (7) Brett Kiesel (I) Aaron Smith (1) Joel Steed (1) Casey Hampton (5) Brian Orakpo (2)

OT Michael Oher LB

**Joey Porter** 

# **UCLA NFL Pro Combine**

Every March, the UCLA football staff hosts UCLA's "Pro Day" - where NFL scouts and team representatives come to see draft-eligible athletes participate in combine tests and drills. The NFL personnel are greeted by head coach Rick Neuheisel and head athletic performance coach Mike Linn. Various other UCLA staff members associated with the football program are available throughout the day to assist. Testing includes - 225-lb bench press, height, weight, wing span and hand spread measurements, vertical leap and standing long jump, 40-yard dash, pro shuttle, "L" drill and long shuttle, followed by individual workouts within each position group.













# **Honored Bruins**

**JONATHAN OGDEN** 

'95 Outland Trophy Winner

'95 Lombardi Award Finalist

**Offensive Tackle** 

JOHN MACKEY AWARD TE Marcedes Lewis - '05 winner TE Marcedes Lewis - '04 finalist TE Mike Seidman - '02 finalist

**RAY GUY AWARD** P Chris Kluwe - '04 finalist

NATIONAL PLAYER OF THE YEAR DL Dave Ball - '03 Chevrolet defensive winner

> **NAGURSKI AWARD** DL Dave Ball - '03 winner

**BUTKUS AWARD** LB Robert Thomas - '01 finalist

PAC-10 PLAYER OF THE YEAR DT Brian Price (defensive) - '09 DE Dave Ball (defensive) -'03 LB Robert Thomas (defensive) - '01 QB Cade McNown (offensive) - '98

**BILETNIKOFF AWARD** WR Freddie Mitchell - '00 finalist

UNITAS GOLDEN ARM AWARD **OB** Cade McNown - '98 winner

**OUTLAND TROPHY** OL Kris Farris - '98 winner OL Jonathan Ogden - '95 winner

LOMBARDI AWARD DE Dave Ball - '03 finalist OL Jonathan Ogden - '95 finalist

**THREE-TIME ALL-AMERICANS** LB Jerry Robinson ('76-'78) S Kenny Easley ('76-'80) \*only consensus three-timers in Pac-10 history

> **HENDRICKS AWARD** DE Justin Hickman - '06 finalist DE Dave Ball - '03 finalist

#### LOU GROZA AWARD llcla PK Kai Forbath - '09 winner

**MARCEDES LEWIS Tight End** '05 Mackey Award Winner '04 Mackey Award Finalist

> **ROBERT THOMAS** Linebacker '01 Pac-10 Defensive Player of the Year

### **BRUIN FIRST-TEAM ALL-AMERICANS (SINCE 1980)**

- 2010 Rahim Moore, DB
- 2009 Brian Price, DT; Kai Forbath, PK
- 2007 Chris Horton, SS; Matthew Slater, KR
- 2006 Bruce Davis, DE; Justin Hickman, DE, Justin Medlock, PK
- 2004 Spencer Havner, LB
- 2003 Dave Ball, DE
- 2001 Robert Thomas, LB
- 2000 Freddie Mitchell, WR
- 1998 Kris Farris, OT; Cade McNown, QB
- 1997 Skip Hicks, TB; Chad Overhauser, OT;
- Chris Sailer, PK/P
- 1995 Jonathan Ogden, OT; Karim Abdul-Jabbar, TB
- 1994 Kevin Jordan, FL

- 1992 Carlton Gray, CB 1991 - Matt Darby, SS 2005 - Maurice Drew, PR; Marcedes Lewis, TE 1990 - Eric Turner, FS; Roman Phifer, OLB
  - 1989 Frank Cornish, OC; Kirk Maggio, P
  - 1988 Troy Aikman, QB; Darryl Henley, CB-PR; Carnell Lake, OLB; Charles Arbuckle, TE

1993 - J.J. Stokes, SE; Jamir Miller, OLB; Bjorn

Merten, PK; Vaughn Parker, OT; Craig


Novitsky, OG; Marvin Goodwin, SS

- 1987 Gaston Green, TB; Ken Norton, Jr., ILB
- 1985 John Lee, PK
- 1984 John Lee, PK
- 1983 Don Rogers, FS
- 1981 Tim Wrightman, TE; Luis Sharpe, OT
- 1980 Kenny Easley, FS; Freeman McNeil, TB

DAVE BALL **Defensive End** '03 Chevrolet National Player of the Y ear '03 Pac-10 Defensive Player of the Year


> THE UCLA EXPERIENCE XIII

# **Football Alumni...Winning Off The Field**



**DR. BRYAN WILEY** Orthopaedic Surgeon









**RANDY CROSS** 1975 All-American, member of College FB Hall of Fame; Analyst for CBS TV & Sirius NFL Radio



**TROY AIKMAN** 3-Time Super Bowl Champion Television Analyst & Businessman



MARK HARMON Actor









**KENNY EASLEY** Consensus All-American (1978-1980) President/CEO of Oval LLC (a Virginia land development company)



**RON PITTS** TV Analyst for FOX



**GARY BEBAN** 1967 Heisman Trophy Winner Sr. Executive Managing Director of Global Corporate Services, CB Richard Ellis



MEL FARR, SR. 1976 All-American Owner of 15 car dealerships



THE UCLA EXPERIENCE XIV

# **Multi-Sport Stars**

Many Bruins have excelled in other sports aside from football while playing at UCLA. Below are a few of those multi-sport athletes




can to play in MLB, began UCLA's multiple sport tradition, starring in football, basketball, track and baseball.



Jonathan Ogden, one of the greatest left tackles in NFL history with the Baltimore Ravens, won the 1996 NCAA Indoor shot put crown and was a four-time NCAA All-American in the throws.

Wide receiver Nelson Rosario is one of UCLA's top long jumpers and competed at the 2009 NCAA Outdoor Championships in the event.

Offensive lineman Darius Savage was a two-time NCAA All-American in the throws, earning honors in the shot put and discus in 2008.










8



Danny Farmer, UCLA's career receiving yardage leader, won two NCAA Championships in volleyball.





Running back James Owens competed in the 1976 Olympic Games in the high hurdles.

XV



# **UCLA in the Bowls**

When it comes to winning bowl games, UCLA is one of the most successful programs in the nation. Since 1982, no Pac-12 school and only 11 programs in the nation have won more bowl games than UCLA.

The Bruins have won 12 of their last 21 bowl appearances and their eight straight wins (from 1982-1991) were one shy of the national record.

The 2011 Kraft Fight Hunger Bowl marked UCLA's 31st bowl appearance. Pictured below are the Bruins after defeating Temple, 30-21, in the 2009 Eagle Bank bowl.

On January 2, 1982, UCLA set an NCAA record for bowl victories in consecutive seasons by beating Arkansas in the Cotton Bowl.That was UCLA's seventh bowl triumph in as many seasons. The string of UCLA post-season victories included the 1983, '84 and '85 Rose Bowls, the 1985 Fiesta Bowl, the 1986 Freedom Bowl and the 1987 Aloha Bowl. Most Bowl Victories - Pac-12 (1982-2011)

School		w	L	т	Pct.
UCLA	Полі ратика	12	9	0	.571
USC	Ł	12	9	0	.571
Utah	<b>Ø</b>	.11	4	0	.733
Washington		10	10	0	.500
California	Cal	8	4	0	.667
Colorado	Þ	8	10	0	.444
Oregon	0	8	П	0	.421
Oregon St.	Bener	6	3	0	.667
Arizona	<u>æ</u>	6	5	1	.545
Arizona St.	¥asu	6	8	0	.429
Washington St.	S.	5	2	0	.714

Stanford

Most Bowl Victories - Nation (1982-2011)

	1				
School		w	L	т	Pct.
Florida St.	۲	22	7		.750
Georgia	G	16	8	2	.653
Auburn	æ	16	6		.717
Alabama	Ø	16	8	0	.667
Penn State	6	15	9	0	.625
Miami (FL)	U	14	П	0	.560
Tennessee		14	12	0	.538
Florida	6	14	12	0	.538
Michigan		14	14	0	.500
Ohio State		13	14	0	.481
Nebraska		13	15	0	.464
Boston College	*	12	7	0	.632
UCLA	Wehrs	12	9	0	.571
LSU	2	12	9	0	.571
USC	Ł	12	9	0	.571
lowa	<b>1</b>	12	10		.543

7 0 .300

# **UCLA Produces The Brightest Stars**

**KAREEM ABDUL-JABBAR** Only player to win 6 NBA MVP Awards

**TROY AIKMAN** First quarterback to win 3 Super Bowls in 4 years

**ARTHUR ASHE** First African-American to win Wimbledon

**DONALD BARKSDALE** First African-American to win an Olympic

basketball gold medal

**TERRY DONAHUE** First football coach to win bowl games in 7 consecutive seasons

**LISA FERNANDEZ** First softball player to be named outstanding college athlete of the year (Honda-Broderick Cup)

**FLORENCE GRIFFITH-JOYNER** First woman to run the 100m in under 10.50 seconds

JACKIE JOYNER-KERSEE Only woman to win back-to-back Olympic heptathlons; Named Top Female Collegiate Athlete of the Last 25 Years

**KARCH KIRALY** First three-time Olympic gold medalist in volleyball

> **MIKE LODISH** First player to play in 6 Super Bowls

ANN MEYERS First four-time female basketball All-American

**KEN NORTON, JR.** First player to win 3 straight Super Bowls

JACKIE ROBINSON First African-American to play Major League Baseball


AL SCATES First collegiate coach to win 18 NCAA titles in a single sport (now has 19 titles in volleyball)

**KENNY WASHINGTON** First African-American to play in the modern era NFL

**JOHN WOODEN** First man elected to the Basketball Hall of Fame as a player and coach








THE UCLA EXPERIENCE



# **UCLA Produces The Brightest Stars**

UCLA annually produces some of the top performers in numerous sports, such as beach volleyball champion and Olympian Holly McPeak, major league baseball star Chase Utley, U.S. National soccer team star Carlos Bocanegra, star NBA point guard Russell Westbrook and three-time Olympian softball pitcher Lisa Fernandez.



# No. I With 108 NCAA Team Titles

UCLA's 108 NCAA team championship trophies, the most of any school in the nation, are on display in the Athletic Hall of Fame, located in the J.D. Morgan Center on campus. UCLA, which captured its fourth overall women's volleyball title this year, has won 22 team titles in the last 10 years.

	UCLA'S	NCAA 7	FITLES B	BY SPORT (	(108)
--	--------	--------	----------	------------	-------

MEN	(71)	<b>WOMEN (37)</b>	
Basketball (11)	Tennis (16)	Golf (3)	
1964 1971	1950 1970	1991 2011	
1965 1972	1952 1971	2004	
1967 1973	1953 1975		
1968 1975	1954 1976	Gymnastics (6)	
1969 1995	1956 1979	1997 2003	
1970	1960 1982	2000 2004	
	1961 1984	2001 2010	
Golf (2)	1965 2005		
1988 2008		Softball (11)	
	Outdoor Track & Field (8)	1982 1992	00.0
Gymnastics (2)	1956 1973	1984 1999	UCLA
1984 1987	1966 1978	1985 2003	#I with 108
	1971 1987	1988 2004	
Soccer (4)	1972 1988	1989 2010	
1985 1997		1990	
1990 2002	Volleyball (19)		Stanford
	1970 1984	Tennis (I)	
Swimming (I)	1971 1987	2008	#2 with 103
1982	1972 1989		
	1974 1993	Indoor Track & Field (2)	
Water Polo (8)	1975 1995	2000 2001	USC
1969 1996	1976 1996		#3 with 95
1971 1999	1979 1998	Outdoor Track & Field (3)	
1972 2000	1981 2000	1982 2004	
1995 2004	1982 2006	1983	이가 2011년 1월 24일 <mark>18</mark> 12년 1819년 1819년 1817년 18
	1983		Oklahoma St.
, 김 영국 (요리) (요. 제		Volleyball (4)	STATE
		1984 1991	#4 with 50
		1990 2011	
		Matan Dala (7)	
		Water Polo (7)	
		2001 2007 2003 2008	LSU
		2003 2008 2005 2009	#5 with 43
yna taine tais		2005 2009	
		2000	

THE UCLA EXPERIENCE

XIX

# The J.D. Morgan Center



UCLA's commitment to comprehensive academic support services and a desire to expand existing resources to best serve the Bruin student-athlete of today and tomorrow remains constant. In an effort to support this ideal, UCLA's J.D. Morgan Athletic Center underwent a major expansion that upgraded the former facility into a high-tech building for the 21st century. The project increased office space for both administrative and coaching staff, improved the student

academic support services, and provided a "state of the art" Athletic Hall of Fame exhibiting the illustrious Bruin history and highlighting current events. Below are some highlights of the J.D. Morgan Center.

### Student-Athlete Academic Learning Center

THE UCLA EXPERIENCE

- \* 24 computers
- \* 4 walk-up computers for easy printing
- \* free printing
- \* Learning Center Monitor at all times
- \* Academic counselors on site

### **Athletics Hall of Fame**

- \* Hall of Champions featuring UCLA's National Championship Trophies
- \* UCLA's Hall of Fame Inductees
- \* Interactive Sport displays
- \* UCLA's Spirit Theater
- \* Olympic Heritage
- \* John Wooden The Den



# Academic & Student Services (AS2)

## Mission Statement: S.U.C.C.E.S.S. "Student-athletes Understand that Character Creates Educational Self-Sufficiency"

The mission of the UCLA Academic & Student Services office (AS2) and its S.U.C.C.E.S.S. Program is to provide an interactive learning environment that emphasizes life-long learning habits, goal setting, teamwork, leadership and character. Centered on the idea of the self-sufficient, independent learner, the S.U.C.C.E.S.S. Program features academic counseling, academic and student support services, and student-athlete development programs that support and encourage student-athletes to reach their full potential academically and personally.

The AS2 team promotes a healthy balance between academics and athletics and embraces UCLA's "True Bruin" philosophy setting forth the ethical standards of integrity, excellence, accountability, respect and service. Our commitment is to assist student-athletes in their transition to the university, earning their UCLA degree, and develop their skills and confidence to be champions in life.



### Academic & Student Services Staff:

Dr. Christina Rivera - Associate Athletic Director, Academic & Student Services Ashley Armstrong - Assistant Athletic Director, Student-Athlete Development Mike Casillas - Director, Student-Athlete Counseling & Peer Learning Tim Anderson - Assistant Director, Football Support Services Liz Cadigan - Manager, Athletics Peer Learning Lab Kevin Chen - Academic Counselor Lisa Chow - Staff Associate Ric Coy - Assistant Director, Student Services Ja'Nae Davis - Learning Specialist Rachel DeShong - Office Assistant, Athletics Peer Learning Lab Kenny Donaldson - Assistant Director, Academic Services Andrea Fisher - Assistant Learning Specialist Jo Guest - Program Assistant, Athletics Peer Learning Lab Linda Lassiter - Academic Counselor Joanne Suechika - Academic Counselor Nick Thornton - Eligibility Coordinator Sabrina Youmans - Senior Learning Specialist

UCLA's Academic & Student Services Office

## ACADEMIC COUNSELING

- Program Planning & Course Selection
- Degree Progress Report Checking
- Priority Enrollment
- Major Exploration
- Graduate & Professional School Referrals
- Academic Difficulty Counseling

## **ACADEMIC SUPPORT SERVICES**

- Academic Mentoring
- Peer Learning Sessions
- Community of Learners Program
- Directed Learning Program
- Learning Specialists
- Midterm Progress Reports
- Learning Strategies & Educational Assessments

## **STUDENT SUPPORT SERVICES**

- Orientation Programs
- Academic Travel Coordinator
- Learning Center Computer Lab
- Scholar-Athlete Banquet
- Bruin Athletics Graduation Celebration
- Awards & Postgraduate Scholarships
- Student-Athlete Assistance Fund

## STUDENT-ATHLETE DEVELOPMENT

- Personal Development
  - (Health Education, Life Skills Workshops & Team Building)
- Wooden Academy: Teamwork, Leadership & Character
- Bruin Athletic Council (BAC)
- Student-Athlete Mentors (SAMS)
- Community Outreach
- Professional Development (Career Exploration, Internships, Resume & Interviewing Skills)

THE UCLA EXPERIENCE



# Academic & Student Services (AS2)

### **COMMUNITY OF LEARNERS PROGRAM**

The Community of Learners Program (COL) is a year-long academic support program for freshman scholarship football student-athletes whose primary goal is to support the student-athlete's academic, athletic and social transition to college. COL student-athletes collectively participate in weekly structured study sessions, meet regularly with their assigned Academic Mentor, and utilize individual and group peer learning services. Student-athletes are introduced to a variety of relevant topics, including goal setting, time management, career exploration, leadership development and the importance of facultystudent interactions. The program promotes academic autonomy, academic engagement between peers and staff, and overall studentathlete development.

### **DIRECTED LEARNING PROGRAM**

The Directed Learning Program (DLP) is an intensive, one-on-one strategic academic support program designed to enhance learning. The program aims to enrich the student-athlete collegiate experience through support services that help each student-athlete identify their strengths and weaknesses and develop skills to improve academic performance. DLP is facilitated by the AS2 Learning Specialists and Academic Mentors trained to work collaboratively with campus resources to create a holistic learning environment focused on autonomy, self-efficacy, accountability, health and wellness. This enhanced learning environment provides an opportunity for student-athletes to perform at their highest ability. Through directed guidance, studentathletes will learn how to set and monitor learning objectives, develop and execute learning plans, and build academic skills in time management, close reading, critical thinking, note taking and information literacy.

### **PRODUCTION PROGRAM**

The Production Program is an academic support program designed to strengthen and support academic self-sufficiency among upperclass football student-athletes. Student-athletes attend weekly structured study sessions led by their assigned Academic Mentor who provides them with a productive learning environment to complete their course work, prepare for upcoming quizzes and exams, and support the rigorous student-athlete schedule.

### 2011-2012 FOOTBALL GRADUATES

Thirty-three football student-athletes graduated between Fall 2011, Winter 2012, Spring 2012, Summer 2012 and are projected to graduate in Fall 2012. Majors include Economics, Sociology, History and Political Science.

### FOOTBALL NCAA ACADEMIC PROGRESS RATE (APR)

For the 2010-2011 academic year, the one-year NCAA Academic Progress Rate for the football team ranked second (975) in the Pac-12 Conference. The team's four-year APR rate ranked tied for second (956) in the conference.





67	UCLA has produced 67 NCAA Postgraduate Scholarship winners, including 17 in football
110	UCLA has produced 110 GTE Academic All-Americans, including 27 in football
3/2	The Bruin football program has produced 3 Academic Hall of Fame members & 2 Rhodes Scholars, including 2008 selection Chris Joseph
13	2011 Pac-12 All-Academic Team - 1st-team: Malcolm Jones; 2nd-team: Anthony Barr, Jeff Locke; Honorable Mention: Tyler Gonzalez, Eric Kendricks, Phillip Ruhl, Aramide Olaniyan, Jared Koster, Kevin McDermott, Owamagbe Odighizuwa, Kevin Prince, Chris Ward, Sean Westgate

### UCLA'S 27 FOOTBALL ACADEMIC ALL-AMERICANS

- 1952 Ed Flynn, G; Donn Moomaw, LB
- 1953 Ira Pauly, C
- 1954 Sam Boghosian, G
- 1958 Dick Wallen, WR (2nd)
- 1966 Ray Armstrong (E)
- 1970 Robert Manning, LB (2nd); Frank Jones, DB (3rd)
- 1973 Steve Klosterman, OL (2nd); Mark Harmon, QB (2nd)
- 1975 John Sciarra, QB
- 1976 Jeff Dankworth, QB (2nd)
- 1977 John Fowler, LB 1981 - Cormac Carney, WR;
- Tim Wrightman, TE

- 1982 Cormac Carney,WR;
  - Blake Wingle, OG (2nd)
- 1984 Mike Hartmeier, OG (2nd)
- 1985 Mike Hartmeier, OG
- 1991 Carlton Gray, CB (2nd)
- 1992 Carlton Gray, CB
- 1995 George Kase, NG
- 1997 Chris Sailer, PK (2nd); Shawn Stuart, C (2nd)
- 1998 Shawn Stuart, C
- 2006 Chris Joseph, OG
- 2007 Chris Joseph, C

XXII THE UCLA EXPERIENCE

# **First Class Facilities**

The UCLA campus is home to numerous first class facilities for student-athletes of all sports.

Spaulding Field - practice home for the Bruin football team, features SPRINTURF field, along with one natural grass field Rose Gilbert Learning Center - located in the J.D. Morgan Center, has 24 computers and numerous printers for all of the academic needs of student-athletes

Acosta Center - houses locker rooms, the Athletic Performance Center and Sports Medicine Center Easton Stadium - houses the 11-time NCAA Championship softball team

Drake Stadium & Marshall Field - home to the nationally-ranked soccer and track and field teams Jackie Robinson Stadium - home to the Bruin baseball team; recently renovated with new batting areas and playing surfaces

Pauley Pavilion - home to the Bruin basketball, gymnastics and volleyball teams is currently undergoing an exciting renovation and re-opens in fall 2012

Spieker Aquatics Center - state-of-the-art aquatics center is the home to the water polo and swimming and diving teams



# The Rose Bowl: Home of the Bruins

The Bruins play their home games at the historic Rose Bowl in Pasadena, the most picturesque college football stadium in America.

In 2007, new spacious state-of-the-art home and visiting locker rooms made their debut at the Rose Bowl. There are also new interview and photo workrooms. Prior to the 2011 season, the Rose Bowl underwent several upgrades and renovations, including new scoreboards and video screens.

ESPN's Game Day Show made its first-ever West Coast appearance at a Bruin home game in 1998. In 2008, the crew filmed live from the UCLA/Tennessee game.





THE PERSON NAME

Act III Marin



and all that the second second

XXIV THE UCLA EXPERIENCE

# **The Acosta Sports Training Center**



UCLA student-athletes have the use of the three-story Acosta Sports Training & Conditioning Center, which is the home for Sports Medicine, Athletic Training & Rehabilitation, Athletic Performance Center, Varsity Locker Rooms and The Bud Knapp Football Center. The Bud Knapp Football Center is on the first floor, South Wing of the Acosta Center. It houses the players' locker room that features wood lockers, a coaches' locker room and an expanded equipment room. Nine position meeting rooms featuring state-of-the-art digital equipment, an auditorium-style team meeting/viewing room and a lobby highlighting the tradition and history of Bruin football.



# **The Acosta Sports Training Center**



The Acosta Sports Training Center features an 8,000-square foot athletic training and rehabilitation facility with private offices for all of the certified athletic trainers, a nutritionist, as well as a doctors' suite. The facility includes three hydro pools, a large rehabilitation area with stationary bikes, treadmills and elliptical machine and private examination areas.



# **Strength & Conditioning**

UCLA's strength and conditioning program is under the direction of Sal Alosi and his staff. At UCLA, we are fortunate enough to have a strength and conditioning staff dedicatd to the football program. We are able to focus our complete attention towards the team on a daily basis.

## FACILITY HIGHLIGHTS

- 10,000 square foot weight room
- 28 Olympic platforms
- 28 Multi-purpose power stations
- 28 Eleiko bar and bumper sets
- 12 Keiser Functional Air Compressor Trainers
- Indoor turf area for jump training



# THE UCLA EXPERIENCE XXVII

# **Strength & Conditioning**

### **PYRAMID CONCEPTS**

At UCLA, we believe that training for football is a long term process. This process is guided by training methods following a hierarchy and the understanding that there is a sequential order to training. We have developed a systematic approach of training where each student-athlete has norms and goals they must work to pass each year they prepare under our supervision. Each component in our pyramid builds upon the previous one thus preparing our athletes for the physical demands of advancement in our training program. We believe that slow-cooking our athletes have been achieved, is the optimal way to ensure long-term physical success and decreased risk of injury.

### STUDENT-ATHLETE ATTITUDE

The base of the pyramid is the most critical in predicting the future success of an individual athlete. At UCLA we believe in identifying studentathletes that possess the physical and mental attributes that we feel will provide long-term success, on and off the field, at our university.

#### **TESTING & EVALUATION**

Evaluation is the first step in developing individualized strength & conditioning programs. We understand that each athlete is an individual with their own set of genetics and medical history unique to only themselves. The evaluation process gives our program direction and provides insight into the individual athlete which then allows us to develop an individual program specific to that athlete.

#### WORK CAPACITY

Establishing the ability to perform work for a prolonged period of time with the ability to recover effectively. Developing efficient work capacity establishes the necessary baseline of training which allows an athlete to develop qualities higher up the pyramid. Once developed, the athlete will be prepared to tolerate the more stressful training that will follow later on in the program.

#### STRENGTH

Strength builds a foundation for all other athletic qualities. At UCLA, we believe in improving Relative Body Strength. Relative Body Strength is an athlete's muscular strength in relation to his or her own bodyweight. Proper running mechanics require high levels of Relative Muscular Strength. An athlete who is strong for his or her own bodyweight will possess the ability to run faster, jump higher, and move quicker than their weaker counterparts. The stronger the muscles, the more forceful the contractions, the faster the athlete will run, jump, throw and the harder he will hit.

#### **EXPLOSIVE STRENGTH**

At UCLA we utilize Olympic lifts, jumps, and medicine ball throws to improve our ability to apply force rapidly. The harder we push against the ground, the faster we run, and the higher we jump. Movements that emphasize explosive strength qualities teaches the athlete to turn large amounts of muscle fibers on & off in a coordinated manner, thus increasing the speed of each contraction.

#### ELASTIC STRENGTH

As we develop adequate strength in each previous category, the need to react becomes a critical component in transferring general strength gained in training to the playing field. Elastic strength is utilized in all sport movements. At UCLA we utilize dynamic lifts, jumps, and throws to teach our athletes how to absorb and apply forces with rapid muscle contraction.

#### SPEED

Once an athlete has developed the prerequisite strength at all levels of the pyramid we can begin training HI intensity speed work. At UCLA, we believe that speed training at 95% effort or better must be performed in order to improve an athlete's speed. We understand that the game of football is an acceleration sport, not a top speed sport, therefore we spend a tremendous amount of time improving our athletes ability to accelerate, decelerate, and change direction efficiently.

#### TRAINING THE INJURED ATHLETE

A well structured, and individualized strength training program will strengthen muscle and connective tissue resulting in fewer injuries. Football is a collision sport and injuries are a part of the game and are impossible to prevent. An athlete's recovery time will be significantly less if he has been properly trained if an injury does occur. We have constant communication with our Sports Medicine Staff and have developed alternative strategies to train through and around any injury in order to expedite return to play.




WORK CAPACITY

**TESTING & EVALUATION** 

### ATHLETE ATTITUDE





# **UCLA Student Life & Activities**



UCLA offers many on-campus locales to relax, like the Sunset Canyon Recreation Center, which houses numerous pools, volleyball and tennis courts, and picnic areas. Bruins can get their workout in at The Wooden Center, which was remodeld in the summer of 2005 and features cardio equipment with flat screen tv's and enhanced workout space. The Wooden Center also features a rock climbing wall and basketball courts.



XXIX

# **UCLA Student Life & Activities**

The UCLA campus is home to 13 different residential buildings, ranging from suite design to hall layout. There are a multitude of dining options including four dorm cafeterias, late-night food options and a Coffee Bean. Ackerman Union also offers several more dining options including Taco Bell, Jamba Juice, Carl's Jr., Rubio's, Panda Express, Sbarro and The Green House - a salad, soup and potato bar. The Union also features the UCLA Store, where students can shop for anything including adidas gear, books, gifts, school supplies, computers, convenience items and snacks.



XXX THE UCLA EXPERIENCE

# **This Is Los Angeles**

Art and culture are a vibrant part of the Los Angeles area. The Getty Center is one of many museums in the area. The Disney Concert Hall is a short drive from campus. Westwood, a suburb of Los Angeles, offers UCLA students and the surrounding communities many other entertainment options. Movie premieres are a common occurrence as stars often visit the Fox Theater for opening night. It is also home to numerous coffee shops, stores and restaurants and is just minutes from campus.


ORCE



XXXI

# This Is Los Angeles

The city of Los Angeles is internationally recognized as America's leader in the entertainment and communications industries, as well as tourism and recreation. Los Angeles and surrounding Orange County offer numerous options for fun and entertainment. Southern California is home to two NBA, NHL, MLB and MLS teams. Los Angeles also has played host to numerous sporting events including the XGames, World Cup, Super Bowls and Olympic Games. Southern California also has three amusement parks - Knotts Berry Farm, Magic Mountain and Disneyland.



## **TABLE OF CONTENTS**

The UCLA Experience	I - XXXII
2012 UCLA Schedule	Inside Front Page
Quick Facts	
The Coaching Staff	
The Coaching Staff Head Coach Jim Mora	2
Assistant Coach and Staff Biographies	
The 2012 Bruins	
The 2012 Outlook	
Returning Player Biographies	

Returning Player Biographies	15
Incoming Player Biographies	
Alphabetical Roster	
In-Season Birthdays	
Numerical Roster	
Pronunciation Guide	50
2012 Tentative Depth Chart	51
Status of Players	

### **Opponents**

2012 Opponents	53
2012 Opponent Schedules	
2012 Pacific-12 Schedule	
UCLA vs. All-Time Opponents	

### 2011 In Review

Team and Individual Statistics62	2
Team Game-By-Game Statistics64	ł
Individual Game-By-Game Statistics65	5
Game-By-Game Starters	1
Bruin Honors	3
Pacific-12 Standings	)
All-Pacific-12 Team	)
Game Summaries	)
The Last Time75	5

### **UCLA** Records Section

UCLA Career Leaders	77
UCLA Single Season Leaders	79
UCLA Individual School Records	
UCLA Bowl Records	82
UCLA Team Records	83
Big Offensive Days	83
UCLA Opponent Records	84
UCLA Memorable Performers	
Opponent Top Games	
Yearly Leaders - Individual	

### **UCLA Football Tradition & History**

UCLA in the NFL	91
Bruins in the Super Bowl	92
UCLA's First-Round Draft Choices	
UCLA's All-Time Professional Roster	93
UCLA's Team-By-Team All-Time NFL Roster	96

UCLA's Draft List — 1963-Present
The 1954 Bruins — National Champions
Bruins in the National Football Foundation Hall of Fame
Bruins in the Pro Football Hall of Fame
All-American Bruins
All-American Bruin Biographies105
UCLA and the Heisman Trophy
Gary Beban — 1967 Heisman Trophy Winner114
Troy Aikman — 1988 Davey O'Brien Award Winner
Cade McNown — 1998 Johnny Unitas Award Winner
Jonathan Ogden — 1995 Outland Trophy Winner
Kris Farris — 1998 Outland Trophy Winner116
Marcedes Lewis — 2005 Mackey Áward Winner
Kai Forbath — 2009 Groza Award Winner
Retired Jersey Numbers
All-Coast/Conference Bruins
Bruin Classroom All-Stars
UCLA's Bowl Tradition121
Great Comebacks
UCLA Football Lettermen
Freshmen and Four-Year Starters
UCLA's Year-By-Year Scores
UCLA's All-Time Coaching History
UCLA Coaching Superlatives
UCLA vs. No. 1; UCLA as No. 1
UCLA's League Champion Teams140
UCLA Players in All-Star Games143
UCLA's Assistant Coaches144
UCLA's Football Attendance
UCLA Traditions
UCLA's Live Television Appearances147

## **OUICK FACTS**

Location	Los Angeles, CA 90095-1639
ColorsB	
Conference	
Enrollment	
Nickname	Bruins
Chancellor	
Faculty Athletic Representative	Donald Morrison
Director of Athletics	Daniel G. Guerrero
Head Football Coach	Iim Mora
Mora's Record at UCLA	n/a (first year)
Mora's Career Record	n/a (first year)
2011 Record/Rank	
2011 Pac-12 Record (Finish)	

Lettermen Returning	
Lettermen Not Returning	
Starters Returning	
Starters Not Returning	
Offensive Formation	
Defensive Formation	
Home Field	
Interim Sports Information Director.Stev	
Assistant SID (Football)Stephanie S	ampson (ssampson@athletics.ucla.edu)
Sports Information Telephone	
Athletic Department Website	
Flagship Radio Station	UCLA Sports Network from IMG;
	AM 570 (KLAC) in Los Angeles

Compiled by the UCLA Sports Information Office — Steve Rourke, Interim Director; Rich Bertolucci and Ryan Finney, Associate Directors; Liza David, Danny Harrington, Stephanie Sampson, James Ybiernas and Alex Timiraos, Assistant Directors; Andrew Green, William Sholin and Peter Soroko, Student Assistants. Special thanks to the late Vic Kelley. Photography by ASUCLA Campus Studio (Don Liebig/Scott Quintard). NFL photos courtesy of NFL teams and Getty Images. Produced by UCLA Sports Information. Covers and interiors designed by Stephanie Sampson. Covers - Front: x

Outside Back: x.

This media guide, supplying background information about the 2012 UCLA football team, is to assist media personnel. Material in this publication may not be reproduced, in print or electronically, without the written permission of the Athletic Department. For further information, contact the UCLA Sports Information Office, P.O. Box 24044, Los Angeles, CA 90024-0044 (For FedEx: J.D. Morgan Center, 325 Westwood Plaza, Los Angeles, CA 90095-1639). Telephone: (310) 206-6831.

## **HEAD COACH**

# JIM MORA IST SEASON WASHINGTON '84



On December 10, 2011, former NFC Coach of the Year Jim Mora was named UCLA's 17th head coach in school history. Mora comes to UCLA after spending part of 2010 and most of 2011 as a television analyst and contributor for the NFL Network and the NFL on Fox. He brings 25 years of NFL coaching acumen with him to UCLA, including four years of NFL head coaching experience while at the helm of the Atlanta Falcons (2004-06) and the Seattle Seahawks (2009).

Mora took over for Mike Holmgren as head coach of the Seattle Seahawks in 2009. He had served as assistant head coach and defensive backs coach for Seattle in the 2007 and 2008 campaigns. The Seahawks went 10-6 and finished first in the NFC West in the 2007 season and won the Wild Card game in the playoffs. In his initial season as the head coach of the Falcons in 2004, Mora guided the team to an 11-5 record, becoming just the eighth rookie head coach in NFL history to win 11 games and the 11 th to bring home a Division title. Atlanta captured the NFC South title and earned an appearance in the NFC Championship game for only the second time in franchise history. Mora was selected as the NFC Coach of the Year. The Falcon's defense improved from a league ranking of 32nd in 2003 to No. 14 overall the next season, fueled by a league-leading and franchise record 48 quarterback sacks. Atlanta topped the NFL in rushing in all three of coach Mora's seasons as head coach. In 2006, Michael Vick became the first quarterback in NFL history to rush for at least 1,000 yards in a season.

Mora had joined the Falcons from the San Francisco 49ers where he spent seven seasons, from 1997-2003, including the last five as the defensive coordinator. In his first year, the 49ers finished No. I in the NFL in total defense, No. 2 in pass defense (with 25 interceptions), takeaways (41) and run defense, as well as No. 3 in the League in sacks (with 54). The 1998 squad tied for No. I in the NFC, and No. 4 in the NFL, with 21 interceptions. In the 2002 and 2003 seasons with San Francisco, the defense finished no worse than fourth in the NFL versus the run and in 2003, produced 42 sacks to tie for second in the conference. The 1997 team advanced to the NFC Championship Game and had three defensive players voted to the Pro Bowl, while the 1998 and 2002 squads captured Wild Card Game wins.

2

Mora worked the previous five seasons (1992-1996) on the staff of his dad, Jim E. Mora, as the secondary coach with the New Orleans Saints. His defensive expertise began to take shape and the Saints boasted the No. I pass defense in the NFL during his first two years. In 1985, Mora broke into the NFL coaching ranks with the San Diego Chargers under head coach Don Coryell. He spent seven seasons with the Chargers, advancing from the league's first quality control coach position to defensive backs coach, while working for head coaches Coryell, Al Saunders and Dan Henning.

Mora began his coaching career in 1984 at the University of Washington. He joined the staff of head coach Don James in the role of defensive assistant following a fouryear playing career as a defensive back for the Huskies. While at UW, Mora had the opportunity to be a part of two Rose Bowl teams (1981-loss to Michigan and 1982win over Iowa) as a player, in addition to helping the Huskies land a berth in the 1985 Orange Bowl (win over Oklahoma) as a graduate assistant. During his five seasons in the Husky program, Washington compiled a 48-12 record, ranked among the nation's top 10 teams on three occasions, and did not finish lower than second in the Pac-10 standings.

NFL Pro Bowlers who have played under coach Mora over the years include -- Julian Peterson, LB Seattle and San Francisco; Marcus Trufant, DB Seattle; Allen Rossum, DB Atlanta; Patrick Kerney, DL Atlanta; Roderick Coleman, DL Atlanta; Keith Brooking, LB Atlanta; DeAngelo Hall, DB Atlanta; Michael Vick, QB Atlanta; Alge Crumpler, TE Atlanta; Warrick Dunn, RB Atlanta; Bryant Young, DL San Francisco; Lance Schulters, DB San Francisco; Merton Hanks, DB San Francisco; Eric Allen, DB New Orleans; Tyrone Hughes, DB New Orleans; Gill Byrd, DB San Diego Chargers.

Outside of his role as a coach and then broadcaster, Mora and his wife, Shannon, founded the Jim Mora Count on Me Foundation in 2005 which strives to support children in need by affording them the opportunity to realize their potential and dreams, help create more stability in their lives, support advocacy for children, and support channels that allow children to have a voice.

Mora and his wife Shannon have four children - Cole, Lillia, Ryder and Trey.



# HEAD COACH

	MORA IN THE NFL									
Year	Team	Position	Record	Finish	Head Coach	Notes				
2009	Seattle Seahawks	Head Coach	5-11	3rd NFC West	Team posted two sh	utouts				
2008	Seattle Seahawks	Asst. Head Coach/Def. Backs	4-12	3rd NFC West	Mike Holmgren					
2007	Seattle Seahawks	Asst. Head Coach/Def. Backs	11-7	Ist NFC West	Mike Holmgren Won Wild Card					
					<b>U</b>					
2006	Atlanta Falcons	Head Coach	7-9	3rd NFC South	Led NFL in rushing	g yards				
2005	Atlanta Falcons	Head Coach	8-8	3rd NFC South	Led NFL in rushing					
2004	Atlanta Falcons	Head Coach	12-6	Ist NFC South	Lost in NFC Champ					
					Led NFL in rushing yards and	-				
					0,					
2003	San Francisco 49ers	Defensive Coordinator	7-9	3rd NFC West	Dennis Erickson 2nd in NFL in	n sacks				
2002	San Francisco 49ers	Defensive Coordinator	11-7	Ist NFC West	Steve Mariucci Steve Mariucci	d game				
2001	San Francisco 49ers	Defensive Coordinator	12-5	2nd NFC West	Steve Mariucci Lost Wild Card	-				
2000	San Francisco 49ers	Defensive Coordinator	6-10	4th NFC West	Steve Mariucci Bruins Ken Norton, Jr.; J.J. Stokes o	•				
1999	San Francisco 49ers	Defensive Coordinator	4-12	4th NFC West	Steve Mariucci DL Bryant Young, DB Lance Schulters named to Pro					
1998	San Francisco 49ers	Defensive Backs	13-5	2nd NFC West	Steve Mariucci Won Wild Card					
1997	San Francisco 49ers	Defensive Backs	14-4	Ist NFC West	Steve Mariucci Lost NFC Champ	•				
					Led NFL in least total yds. a	0				
1996	New Orleans Saints	Secondary Coach	3-13	5th NFC West	Jim E. Mora/Rick Venturi Ranked 13th in league in yards a	llowed				
1995	New Orleans Saints	, Secondary Coach	7-9	5th NFC West	Jim E. Mora Ranked 12th in league in interce					
1994	New Orleans Saints	Secondary Coach	7-9	2nd NFC West	Jim E. Mora DB Eric Allen named to Pro					
1993	New Orleans Saints	, Secondary Coach	8-8	2nd NFC West	Jim E. Mora Led NFL in pass d	efense;				
		,			DB Tyrone Hughes named to Pro					
1992	New Orleans Saints	Secondary Coach	12-5	2nd NFC West	Jim E. Mora Led NFL in pass defense; lost Wild Card					
		,			Led NFL with least pts. allowed &					
1991	San Diego Chargers	Secondary Coach	4-12	5th AFC West	Dan Henning DB Gill Byrd named to Pro	o Bowl				
1990	San Diego Chargers	Secondary Coach	6-10	4th AFC West	Dan Henning DB Gill Byrd named J	All-Pro				
1989	San Diego Chargers	, Secondary Coach	6-10	5th AFC West	Dan Henning Fifth in the					
1988	San Diego Chargers	Quality Control Coach	6-10	4th AFC West	Al Saunders Gill Byrd seven interce	-				
1987	San Diego Chargers	Quality Control Coach	8-7	3rd AFC West	Al Saunders Team ranked fourth in league in passing yds. a	•				
1986	San Diego Chargers	Quality Control Coach	4-12	5th AFC West	Don Coryell/Al Saunders Gill Byrd five interce					
1985	San Diego Chargers	Quality Control Coach	8-8	4th AFC West	Don Coryell Team had 26 interceptions, fifth in	•				
	5 5				, , , , , , , , , , , , , , , , , , , ,	0				

### MORA IN THE NFL

### **STEVE BROUSSARD**

### Running Backs

Ist Season

Washington State '90



Former Washington State University star and first-round NFL draft pick Steve Broussard joined the staff at UCLA in December of 2011 after serving two seasons as wide receivers coach for Arizona State.

In 2011, ASU ranked 10th in the nation in passing offense (316.7 yds/g) and receiver Gerell Robinson ranked ninth with 107.5 receiving yards per game. During the 2010 season, Broussard's receiving corps ranked 15th in the nation (286.4) and totaled 279 receptions for 3,437 yards and 23 touchdowns.

Broussard came to ASU after having served as the running backs and special teams coach at his alma mater, Washington State University, from 2007-2009. Prior to that, Broussard coached running backs and wide receivers at Portland State University from 2004 to 2006. During the 2004 season, the team led the Big Sky conference in rushing, averaging 204.4 yards per game.Previously,he served as the offensive coordinator for Diamond Ranch High School in 2001, before being named head coach in 2002. He began his coaching career at Chino, CA Don Lugo High School as the offensive coordinator in 2000.

Broussard was a standout player in both college and professional football. He was selected with the 20th pick in the first round of the 1990 NFL Draft by the Atlanta Falcons. Broussard rushed for 1,472 yards, caught 48 passes and scored 12 touchdowns in four seasons with Atlanta. In his rookie year, he rushed for 454 yards and scored four touchdowns. Broussard joined the Bengals in 1994 and rushed for 403 yards and caught 43 passes in his lone season in Cincinnati. In 1995, Broussard became a Seattle Seahawk for his final four seasons in the NFL. He put together his best year with the Seahawks in 1997, when he gained 418 yards and caught 24 passes. Spending a total of nine years in the NFL, Broussard completed his career with 578 rushing attempts, 2,625 rushing yards, 126 receptions, 882 receiving yards and 22 combined rushing and receiving touchdowns.

As a collegiate performer at Washington State, Broussard was named to the Pacific-10 Conference's second-team as a running back after his sophomore season in which he led the Cougars in receiving with 59 catches for 701 yards with three touchdowns. During his junior year, he rushed for 1,280 yards, which ranked seventh nationally and first in the Pac-10. Broussard was only the second player in conference history to lead in receiving one year and rushing the next. Ranking first in the Pac-10 for all-purpose running his senior year, Broussard averaged 162.7 yards per contest. He finished second in rushing with 1,237 yards, just 32 behind the leading rusher.

Broussard finished his college career ranked third on the WSU all-time single-season list with 3,054 yards. He finished fifth in receiving with 120 receptions. He ranked seventh on the Pac-10 list with 4, 635 all-purpose yards. He attended Manual Arts High School in Los Angeles.

**RECRUITING RESPONSIBILITIES** — Los Angeles City and Riverside. **PERSONAL** — Education: Bachelor's from Washington State, 1990;At UCLA: First year (joined the staff in December of 2011); Born: Feb. 22, 1967; Family: chilldren-Talin, Steve, Jr., Kendra.

### ADRIAN KLEMM

Offensive Line Ist Season Hawai'i/Excelsior College '08



Former NFL lineman and three-time Super Bowl winner Adrian Klemm joined the Bruin staff in December of 2011 after coaching four seasons at SMU. In just a few short weeks in Westwood, he helped the Bruins secure one of the nation's top recruiting classes and was recognized as the Pac-12 Recruiter of the Year by 24/7 Sports. He was also tabbed by Rivals.com as one of the nation's Top 25 Recruiters.

Klemm, who was a four-year starter at the University of Hawai'i, began volunteering with the SMU program in 2008 after spending seven seasons in the NFL and winning three Super Bowls (XXXVI, XXXVI, XXXIX) as a member of the New England Patriots. He made an immediate impact at SMU, quickly becoming one of the nation's top recruiters and helping head coach June Jones produce his first 1,000-yard rusher.

In 2011, SMU featured the nation's seventh-leading rusher in Zach Line (122.4 yds per game). Two Mustang offensive linemen went on to be selected in the 2012 NFL Draft - Josh LeRibeus in the third round by the Redskins; Kelvin Beachum in the seventh round by the Steelers.

On the field in 2010, Klemm tutored a young SMU line and guided Beachum to first-team All-Conference honors. He also led J.T. Brooks and Blake McJunkin to honorable mention All-Conference USA accolades. His line paved the way for an SMU offense which set school records in total offense, passing yards, passing TDs and first downs among others. Line finished the season with 1,494 yards rushing, the second-best single-season total in school history, trailing only Eric Dickerson's 1982 effort.

Following the 2010 campaign, Klemm was named the top non-BCS AQ Recruiter in the Nation by Rivals.com, and was further recognized by the outlet as one of the Top 25 Recruiters in the country overall. Other services took note as well, as FoxSports/Scout.com named him the Conference USA Recruiter of the Year. Following this success, Klemm was named SMU's Recruiting Coordinator in the summer of 2011.

In 2009, Klemm helped Beachum earn second-team all-conference honors. The line blocked for an offense that passed for a then-school record 3,666 yards and produced the first collegiate 1,000-yard rusher, Shawnbrey McNeal (1,188 yds) under June Jones.

Klemm was the 46th overall selection in the 2000 NFL Draft after a standout career at Hawai'i. He played under coach Jones during his senior season (1999), and was a part of the biggest turnaround in NCAA history, as Hawai'i improved from 0-12 to 9-4 and won a bowl game. Following the season, Klemm was selected as the starting left tackle at the Senior Bowl.

**RECRUITING RESPONSIBILITIES** — Orange County, South Bay, Westside, Valley.

**PERSONAL** — Education: Attended the University of Hawai'i and earned his Bachelor's Degree in Liberal Arts from Excelsior College; ('08); At UCLA: First year (joined the staff in December of 2011); Born: May 21, 1977 in Los Angeles, CA.

### **DEMETRICE MARTIN**

### Secondary

Ist Season

Michigan State/Excelsior College '06

Demetrice Martin (Excelsior College, '06) was named to Coach Mora's staff in December of 2011. He left a position as the secondary/cornerbacks coach at the University of Washington to join the Bruins. Martin had been on the Huskies staff for three seasons. The 2010 UW secondary finished second in the conference in pass defense.

In 2006 and 2007, he was a defensive graduate assistant at USC, working with the Trojan secondary. Prior to joining the USC staff, he spent three seasons (2003-05) as the pass defense coordinator and secondary coach at Mt. San Antonio College (Mt. SAC) in Walnut, Calif. The Mounties played in the National Bowl in 2003 and 2004. He was also the secondary coach at Pasadena, Calif. City College in 2001 and 2002. The Lancers went 18-4 during that period, winning the Mission Conference title both seasons and appearing in two bowl games. He began his career in coaching at Monrovia (Calif.) High (1999-2000).

A product of Pasadena (Calif.) Muir High School, Martin went to Michigan State, where he played wide receiver and cornerback from 1992 to 1995, earning first-team All-Big Ten honors in 1994 when he led the conference with seven interceptions. He had 10 interceptions in his career and the Spartans went on to play in the Liberty (1993) and Independence (1995) bowl games.

Martin played corner for the Scottish Claymores in NFL Europe (1997) and for the Houston Thunderbears in the Arena Football League (1998-99). He also spent time on the practice squad with the St. Louis Rams in the NFL.

**RECRUITING RESPONSIBILITIES** — Inland Empire and San Gabriel Valley.

**PERSONAL** — Education: Attended Michigan State and earned his Bachelor's degree in Liberal Arts from Excelsior College, 2006; At UCLA: First year (named to staff in December 2011); Born: February 23, 1973; Family: Wife, Tiffany, and one son, Cole; one daughter, Kori.



ary of 2012. He has served as the offensive coordinator at BCS schools in the ACC, the SEC, the Pac-12 and Big Ten Conferences and has also worked in the NFL. The previous two seasons, he had served as offensive coordinator at Arizona State.

In 2011, the Sun Devils offense ranked 25th in the nation (445.8 yds per game), 10th in passing offense (316.7 yds per game) and 28th in scoring offense (33.2 pts). Quarterback Brock Osweiler (2nd round selection of Denver Broncos in the 2012 NFL Draft) ranked 11th in the NCAA in total offense (317.4). Running back Cameron Marshall recorded 18 rushing touchdowns and ranked seventh in the Pac-12 with an 80.8 yards per game mark. In 2010, ASU was listed as the No. 15 passing offense in the nation and the No. 29 total offense in the country. In addition, the Sun Devils rushed for 19 touchdowns.

Mazzone came to Arizona State from the NFL, after having served as wide receivers coach on Eric Mangini's staff for the NewYork Jets from 2006-2008 and then working as a personnel consultant for the team in 2009. While with the Jets, he coached wideouts Jericho Cotchery and Laveranues Coles, who set a franchise record for combined yardage and receptions.

Before his time in the professional ranks, Mazzone coached in college football for more than two decades. He had tutored quarterbacks, running backs, receivers and tight ends, while also serving as offensive coordinator at three schools (Ole Miss, Auburn and North Carolina State).

In 2005, Mazzone served a second stint at Ole Miss as the offensive coordinator before heading off to the NFL. From 2003-04, he was the offensive coordinator and tight ends coach at North Carolina State. At NC State, he coached All-American quarterback Philip Rivers (currently a Pro Bowl performer with the San Diego Chargers), who went on to become the fourth overall pick in the 2004 NFL Draft, and Cotchery, a wide receiver. The Wolfpack offense led the Atlantic Coast Conference in six offensive categories and topped the NCAA in pass efficiency. It ranked third in the NCAA in passing offense and was No. 8 in scoring offense.

In 2002, he was on Dennis Erickson's Oregon State staff as the running backs and special teams coach. While with the Beavers, he coached Steven Jackson, now an All-Pro running back with the St. Louis Rams.

Mazzone worked as the offensive coordinator and quarterbacks coach on Tommy Tuberville's staff at Auburn from 1999-2001. He recruited and coached the 2000 SEC Player of the Year, Rudi Johnson, a future Pro Bowler with the Cincinnati Bengals. Mazzone also tutored All-SEC quarterback Ben Leard, who set an NCAA record in pass efficiency, current NFL quarterback Jason Campbell and NFL running backs Carnell Williams and Ronnie Brown. Auburn won the SEC West Championship under his watch (2000-01) and set a Citrus Bowl passing record.

From 1994-98, he was on Tuberville's staff at Ole Miss as the offensive coordinator/quarterbacks coach. Ole Miss won the 1997 Motor City Bowl and produced the school's first 1,000-yard rusher, since 1950, in Deuce McAllister, who would later star for the New Orleans Saints. Mazzone also coached quarterback Stu Patridge, who set an NCAA record in passing efficiency and a school record with 200 straight passes without an interception.

Mazzone was the quarterbacks coach at the University of Minnesota from 1992-94 and at TCU from 1987-91. At Texas Christian, quarterback Matt Vogler set a then NCAA single-game passing record with 690 yards, completing 44 passes, in a game against Houston. The first stop on Mazzone's collegiate coaching journey was a five-year stint at Colorado State working with the quarterbacks and receivers. He mentored singnal-caller Kelly Stouffer, who was the sixth overall selection in the 1986 NFL Draft by the Seattle Seahawks.

Mazzone began his career in 1980-81 as a graduate assistant coach at the University of New Mexico. He was an assistant coach at Boulder High School in Boulder, Colorado, in 1981.

A native of Raton, N.M., Mazzone graduated from the University of New Mexico in 1980. He also played quarterback for the Lobos, leading the team in passing in 1976 and 1977.

**RECRUITING RESPONSIBILITIES** — Arizona and Southeast United States.

**PERSONAL** — Education: Bachelor's from New Mexico, 1980; At UCLA: First year (joined the staff in January of 2012); Born: March 21, 1957; Family: has one daughter and two sons.

### **ANGUS McCLURE**

Defensive Line/Director of Recruiting 6th Season (1st w/ def.-line) Sacramento State '93

Angus McClure is starting his 20th year coaching football and his sixth season as a member of the Bruin staff. This year, he is directing the defensive line, having previously coached the tight ends, offensive line and special teams since arriving in Westwood in 2007. Angus continues in his role as the Recruiting Coordinator. Over the past four years, McClure has led the recruiting effort which has resulted in Bruin classes being ranked among the nation's top 20 each year.

Last year, UCLA led the South Division of the Pac-12 in rushing and played in the inaugural Pac-12 Championship Game. Over his time as a Bruin coach, McClure has tutored a number of NFL players: Logan Paulsen (Washington Redskins), Matthew Slater (New England Patriots), Kai Forbath (Tampa Bay Buccaneers) and Christian Yount (Cleveland Browns).

McClure came to UCLA after serving as the offensive line/run game coordinator at the University of Buffalo during the 2006 season. Buffalo scored more points (201) in conference games than any other member of the Mid-American Conference East Division. Running back James Starks (starter for the 2011 Super Bowl champion Green Bay Packers) earned second-team All-MAC honors in 2006 and was an honorable mention Freshman All-American by *The Sporting News*. Offensive lineman Jamie Richard was drafted and became a starter for the Indianapolis Colts.

McClure spent the 2004-05 seasons as an assistant on Bill Callahan's staff at Nebraska. McClure assisted with the offensive line, coaching the tackles, as well as serving in several special teams roles. The Cornhuskers defeated Michigan in the 2005 Alamo Bowl. As a Husker coach, McClure tutored a number of NFL players: Matt Slauson (NY Jets), Lydon Murtha (Miami Dolphins), Chris Patrick (NY Giants), and Sam Koch (Baltimore Ravens).

Prior to his stint at Nebraska, McClure played a major role in some record-breaking offenses at Sacramento State University, where he was assistant head coach and offensive line coach from 1997-2003. During his tenure at Sacramento State, the Hornets set 52 NCAA Division I-AA, Big Sky Conference or school records. He coached 20 All-Big Sky conference honorees and had six of his players sign NFL contracts. One of McClure's pupils, Lonie Paxton of the New England Patriots and Denver Broncos, went on to collect three Super Bowl rings. Another offensive lineman, Marco Cavka, was drafted by the Jets. In addition, five Sacramento State players earned All-American honors and four were chosen to participate in college all-star games. In his seven seasons at Sacramento State, the Hornets led the Big Sky in rushing four times (1998, 1999, 2000, 2002).

In 1996, McClure coached tight ends at the University of Nevada. He helped the Wolf Pack to the Big West title, a 9-3 record, and the Las Vegas Bowl championship. His tight ends produced a school record 13 touchdowns during the season. Nevada led Division I-A with 527.3 yards per game of total offense and topped the Big West Conference in both rushing and passing.

Angus has served as a guest coach in several NFL camps over the years, including the Buffalo Bills (2007, 2006), San Francisco 49ers (2002, 2000, 1999, 1998, 1997, 1996), Seattle Seahawks (1998) and San Diego Chargers (1997).

A graduate of Sacramento State, where he played football from 1987-91, McClure also served as a member of the faculty from 1997-2004. He was on the 1988 Hornet team that advanced to the NCAA Division II championship semifinals with an offense which averaged 486.0 yards per game. He began his coaching career at McClatchy High School in Sacramento as assistant head coach and defensive coordinator from 1992-95 while also coaching the offensive line and tight ends.

# **RECRUITING RESPONSIBILITIES** — Northern California and East Bay.

**PERSONAL** — Education: Bachelor's in Liberal Studies from Sacramento State, 1995; At UCLA: Sixth year overall on staff (first joined staff in June 2007 as tight ends coach); Born: December 9, 1968 in San Francisco, CA; Family: Angus and his wife Erin have two sons, Hamish and Malcolm.

LOU SPANOS

Defensive Coordinator

Ist Season Tulsa '94



Lou Spanos, who has worked for three NFL head coaches who have won a Super Bowl, was named UCLA's defensive coordinator in January of 2012. He joined the Bruin staff after working as an NFL assistant coach for the last 17 years. Spanos also has labored alongside such notable NFL defensive coordinators as Dick LeBeau and Jim Haslett.

In the 2011 and 2010 seasons, Spanos was the linebackers coach of the Washington Redskins. He served on the staff of head coach Mike Shanahan, who led the Denver Broncos to Super Bowl wins in 1997 and 1998. The Bruin coach was instrumental in helping Haslett, the new Redskins defensive coordiator, install the defensive system. Washington's second-team All-Pro linebacker London Fletcher, who played in the 2010 Pro Bowl, led the NFL in tackles with 166 in the 2011 campaign and was added to that year's Pro Bowl roster. Spanos also tutored linebackers Brain Orakpo, a Pro Bowler, and Ryan Kerrigan, the NFL Rookie of the Month for September 2011, in their transition to the new defense.

The previous 15 seasons, Spanos was a defensive assistant with the Pittsburgh Steelers working under head coaches Bill Cowher and Mike Tomlin, each former NFL defensive coordinators, and winners of the Super Bowl (Cowher - 2005;Tomlin - 2009).

While in Pittsburgh, he worked closely with the linebackers and the secondary. Spanos was one of only three assistants on staff to be with the team for its Super Bowl XXX (lost to Dallas), Super Bowl XL (win over Seattle) and Super Bowl XLIII (win over Arizona) appearances. During his long tenure with the Steelers, the defense ranked among the top 10 in the NFL 13 times, including four No. I rankings. Pittsburgh managed to win at least 10 games in 10 of those seasons.

Spanos helped coach nine different Steeler linebackers who combined for 19 Pro Bowl appearances - Kevin Greene (2), Greg Lloyd (2), Chad Brown (1), Levon Kirkland (2), Jason Gildon (3), Kendrell Bell (1), Joey Porter (3), James Farrior (2) and James Harrison (3). Additionally, Harrison earned the Associated Press NFL Defensive Player of the Year Award in 2008, while Bell was the Associated Press Defensive Rookie of the Year in 2001.

Spanos originally joined the Steelers in 1994 as an intern in the scouting department before being promoted to a defensive assistant after one season.

A 1994 graduate of Tulsa, Spanos was a four-year letterman and starter at center. The 1989 and 1991 Golden Hurricane squads played in bowl games. In 1991, Tulsa beat San Diego State in the Freedom Bowl to finish 10-2 on the year and was ranked 21st on the final Associated Press poll. After his playing career ended (1989-92), Spanos remained at Tulsa as a student assistant working with the linebackers.

**RECRUITING RESPONSIBILITIES** — Santa Clarita Valley, Bakersfield, Fresno.

**PERSONAL** — Education: Bachelor's from Tulsa, 1994; At UCLA: First year (joined the staff in January of 2012); Born: in Portland, OR; Family: Wife, Timme; sons, Zachary and Caleb; daughter, Gabriella.

### **MARQUES TUIASOSOPO**

Y Receivers Ist Season

Washington '01



Marques Tuiasosopo joined the new staff in December of 2011 and is set to begin his first season as a collegiate coach, working with the UCLA "Y" receivers. He was a coaching intern with the Bruin program in 2011 before being elevated to a full-time position, as quarterbacks coach, for the UCLA bowl game.

An outstanding quarterback at the University of Washington, Tuiasosopo became the first player in NCAA history to pass for over 300 yards (302) and run for 200 yards (207) in a 1999 game versus Stanford. He led the Huskies to the 2000 Pac-10 title and a trip to the 2001 Rose Bowl game. Washington defeated Purdue, 34-24, in the New Year's Classic and Tuiasosopo was named the Rose Bowl Player of the Game. He finished eighth in the voting for the 2000 Heisman Trophy. Marques was also selected as the Pac-10 Conference's Offensive Player of the Year and as the league's first-team all-conference quarterback.

Tuiasosopo served as team captain of the Huskies for both his senior and junior seasons and started 27 games in his collegiate career. He finished his career with a Washington school record for total offense. In the course of his career at UW, he compiled 1,495 career rushing yards, 21 rushing touchdowns and passed for 5,879 yards and 33 touchdowns. Tuiasosopo was a second-team All-Pac-10 pick in his junior season and a multiple year honorable mention all-conference academic team selection. In 1997, he became the first Washington true freshman to start a game at quarterback (v. Oregon).

Tuiasosopo went on to be selected in the second round of the 2001 NFL Draft by the Oakland Raiders and played in the NFL for eight seasons. He spent seven seasons with the Raiders (2001-2006, 2008) and one with the New York Jets (2007). He appeared in 13 games with the Raiders over the years, while backing up Rich Gannon, Kerry Collins and Aaron Brooks.

Also a standout on the baseball field, Marques was selected in the 28th round of the 1997 Major League First-Year Player Draft by the Minnesota Twins. His dad, Manu, was a defensive lineman at UCLA who earned first-team all-conference honors in 1976-78. Manu went on to play in the NFL for the Seattle Seahawks and the San Francisco 49ers. His family's ties to UCLA also include cousinsTerry and JohnTautolo, who each played football at UCLA and in the NFL.

### **RECRUITING RESPONSIBILITIES** — Northwest and San Diego.

**PERSONAL** — Education: Bachelor's Degree from the Foster School of Business at Washington ('01);At UCLA: First year (joined the staff in December of 2011); Born: March 22, 1979. Family: Marques and his wife Lisa (a former volleyball player for UNC) have two sons, Brayden and Bryce, and welcomed a baby girl in June, 2012.

### JEFF ULBRICH

Special Teams Coord./Linebackers Ist Season Hawai'i

Jeff Ulbrich joined the UCLA staff in January, 2012 after a playing and coaching career in the NFL. He was on the staff of the Seattle Seahawks the past two seasons as a special teams assistant.

In 2010, Seahawks kicker Olindo Mare matched the league's sixth-longest field goal streak with 30 straight. The kickoff return units ranked third in the NFL and the kickoff cover group ranked fifth.

A linebacker as a player, Ulbrich was drafted out of the University of Hawai'i by the San Francisco 49ers in the third round (86th pick overall) of the 2000 NFL Draft. He won a starting linebacker job with the 49ers in 2001 and was on the team for 10 seasons, playing for head coaches Steve Mariucci, Dennis Erickson, Mike Nolan and Mike Singletary. In 2007, Ulbrich took a backup role to first round pick Patrick Willis, and also had an impact on special teams. He was placed on injured reserve in October, 2009 and decided to end his playing career. Ulbrich was hired by the Seattle Seahawks as a special teams assistant on January 29, 2010.

Ulbrich attended junior college and went on to become a two-year starter at the University of Hawai'i. He earned first-teamAll-WAC honors at middle linebacker and was a team co-captain as a senior. He led the conference with a school season record 169 tackles that year, setting another school record with 127 assisted tackles. He ranked third in the league with eight sacks for 67 yards and totaled 15 tackles for loss (58 yards) while making two interceptions. In his junior season, he finished with 41 tackles, including a sack.

### **RECRUITING RESPONSIBILITIES** — West Bay and Hawai'i.

**PERSONAL** — Education:Attended the University of Hawai'i;At UCLA: First year (joined the staff in January of 2012); Born: February 17, 1977. Family: Jeff and his wife Cristina have three children, Sammy, Jax and Jace.

# ERIC YARBER Wide Receivers Ist Season Idaho '95

Eric Yarber joined the Bruins staff in January, 2012 after two seasons with the NFL's Tampa Bay Buccaneers. In 2011, he worked as the wide receivers coach for a promising young unit that included the development of second-round pick Arrelious Benn and fourth-round pick Mike Williams.

Under Yarber's direction, Williams turned in one of the top seasons by a receiver in Buccaneer history, recording 65 receptions for 964 yards and 11 touchdowns. He led all rookie receivers in each of these categories, earning *The Sporting News* and PFW/PFWA All-Rookie Team selection while finishing second in voting for the *Associated Press* Offensive Rookie of the Year Award. Yarber also oversaw the emergence of Benn, who was becoming an important part of the Tampa Bay offense prior to a season-ending knee injury in Week 13.

Yarber came to Tampa Bay after spending three seasons (2007-09) on the collegiate level as the wide receivers coach at Arizona State.While at ASU in 2009, Yarber coached two standout wide receivers in Kyle Williams and Chris McGaha. Williams finished the 2009 campaign with 815 receiving yards on 57 catches and eight scores before being a sixth-round draft pick of the San Francisco 49ers in the 2010 NFL Draft. McGaha racked up 56

catches for  $673\ yards$  and four touchdowns on his way to second-team All-Pac-10 honors.

Prior to his work with the Sun Devils, Yarber coached wide receivers for two seasons (2005-06) under Tyrone Willingham at the University of Washington. With Yarber's assistance, two receivers, Sonny Shackleford and Anthony Russo, turned in strong performances, with Russo finishing third in the Pacific-10 Conference with a 17.3 yards-per-catch average and Shackleford finishing fourth in touchdown catches (seven) and eighth in receptions (50) and receiving yards (666).

During the 2003-04 seasons, Yarber coached the San Francisco 49ers' wide receivers, and in his first year guided Pro Bowler Terrell Owens to a 1,000-yard season. During this time, Yarber was also instrumental in the development of wide receivers Cedrick Wilson and Brandon Lloyd, as the duo ranked first and second among 49ers' receivers in yards-after-the catch with 13.6 and 13.1 averages (min. 10 receptions), respectively, in 2004.

From 1999-2002, Yarber coached at Oregon State, where he worked with the running backs for one season (1999) before switching to wide receivers (2000-2002). His work with receivers Chad Johnson and T.J. Houshmandzadeh led to the two being selected in the second and seventh rounds by the Cincinnati Bengals in the 2001 NFL Draft.

Yarber coached his first year in the NFL in 1998, working as an offensive quality control coach with the Seattle Seahawks. He spent the 1997 season coaching receivers at UNLV. His coaching career began in 1996 when he took a secondary coaching position at his alma mater, the University of Idaho.

Yarber was selected by the Washington Redskins as a 12th-round pick in the 1986 NFL Draft and spent three seasons as a wide receiver and punt returner. He was part of the Washington squad that defeated the Denver Broncos to win Super Bowl XXII in 1988, leading that team with 37 punt returns. At Idaho, Yarber was a Kodak All-American and the Big Sky Conference's Most Valuable Player during his senior year, catching 75 passes for 1,103 yards. As a junior, he finished 10th in the nation in punt returns and third in the conference with 817 receiving yards on 54 catches. He attended Crenshaw High School in Los Angeles.

### **RECRUITING RESPONSIBILITIES** — Los Angeles city.

**PERSONAL** — Education: Bachelor's in General Studies from the University of Idaho, 1995; At UCLA: First year (joined the staff in January of 2012); Born: September 22, 1963, in Chicago, IL. Family: Wife, Estevanica; sons Kameryon and Robert.



Taylor, the son of offensive coordinator Noel Mazzone, is in his first season as an offensive graduate assistant at UCLA. He had been on the staff at Arizona State University prior to coming to Westwood.

He joined the ASU coaching staff in February of 2010, serving as a quality control coach. In 2011, he became an offensive assistant. In 2011, the Sun Devil offense was ranked 25th in the nation (445.8 yds/g) and 10th in passing offense (316.7 yds/g). Quarterback Brock Osweiler (2nd round selection of the Denver Broncos in 2012 NFL Draft) ranked 11th in the NCAA in total offense (317.4). In 2010,ASU was listed as the No. 15 pass offense in the nation and the No. 29 total offense in the country.

Mazzone has also worked with college quarterbacks training for the jump to the NFL such as Tim Tebow, Christian Ponder, Robert Griffin III and Osweiler.

Taylor attended both Ole Miss and East Carolina University where he was a member of the football teams. He spent one season at Mississippi (2005) and then transferred to East Carolina where he played quarterback and on special teams under head coach Skip Holtz. The Pirates went on to play in four bowl games and capture two Conference USA championships. His ECU teams racked up 33 wins as a class.

In high school, Mazzone played football, basketball, baseball and ran track. In 2005, he graduated, with honors, from Cardinal Gibbons High School in Raleigh, North Carolina.

**PERSONAL** — Education: Bachelor's in Construction Management, minor in Business, from East Carolina in 2009; At UCLA: First year on staff (joined staff in March of 2012); Born: June 1, 1987 in Ft. Worth, TX.

### MARCUS PATTON

Defensive Graduate Assistant 2nd Season Kansas State '04



Marcus Patton is beginning his second season as UCLA's defensive graduate assistant coach. His duties include assisting the defensive coaches with game preparation and working with the cornerbacks.

Patton, who played football at Kansas State University, joined the Bruin staff after working in 2010 as the defensive graduate assistant at the University of South Florida under head coach Skip Holtz. At USF, he worked with the defensive backs, assisted with the scheme and defensive game plan, assisted with recruiting and special teams and ran the special teams and offensive scout teams during practices. The squad posted an 8-5 record, including a win over Clemson in the Meineke Car Care Bowl.

Prior to that assignment, Patton was employed as a teacher and football coach at Lakeland, FL High School from 2007-2010. He tutored the defensive backs and helped the Dreadnaughts win three state championships and two national championships. In 2006, Patton worked as a teacher and football coach at Miami, FL Senior High School. He served as the defensive coordinator and coached the defensive line and the running backs. In 2005, Patton worked as a teacher and football coach at Port St. Lucie, FL High School. He was defensive coordinator and coached the linebackers and quarterbacks. In 2004, Patton was a teacher and football coach at Clayton High School in St. Louis, MO. He worked with the defensive backs and receivers and was the assistant defensive coordinator. The Clayton defense led the St. Louis area in interceptions and turnovers forced that season and captured the 2004 Class 4 Missouri state championship.

Patton played college football at Kansas State from 2001-04 and earned a degree in Social Science in December of 2004. He was a member of the 2003 Big 12 Championship team which defeated Oklahoma in the conference championship game to earn the Wildcat's first conference football title since 1934. In 2002, he was a Purple Pride Award winner. Marcus was listed on the Big 12 Academic Honor Roll for two semesters. He transferred to KSU after playing one season at Southeast Missouri State in 2000 and redshirted in 2001 at K-State. An all-state performer as a running back and defensive back at Jennings High School in St. Louis, MO, Patton rushed for over 2,000 yards in his prep career.

**PERSONAL** — Education: Bachelor's in Social Science from Kansas State, 2004; At UCLA: Second year on staff (joined staff in March of 2011); Born: March 17, 1982 in St. Louis, MO.

### **PATRICK GIRARDI**

Director of On-Campus Recruiting 2nd Season (5th on staff) Columbia '03



Patrick Girardi is set to begin his fifth season as a member of the Bruin staff and his second as the Director of On-Campus Recruiting for football.

In his present position, Girardi's duties include recruiting administration and organization; current roster and scholarship management, managing all official and unofficial visits; tracking all recruiting paperwork, including transcripts, serving as liaison to college All-Star game representatives; liaison with pro scouts; and other assignments from the head coach.

He served in the 2009 and 2010 seasons as an intern under the Director of On-Campus Recruiting. In April of 2008, Girardi joined the staff and worked as an offensive intern. He assisted the offensive line coach, assembled and drew weekly game playbooks, broke down game film and composed selfscout reports. He also assisted and helped organize recruiting efforts in Southern and Northern California.

Girardi began his coaching career as a varsity assistant at Loyola High School in 2006-2007. In 2007, he tutored the offensive line and in 2006, he coached the defensive line.

Girardi, who played college football at Columbia, continued his playing career in the Arena 2 Football League. He played on both the offensive line and defensive line for the Tri-Cities Fever in 2006. He had previously played on both lines for the San Diego Riptide in 2004.

Pat was an All-Ivy League selection as an offensive lineman at Columbia in 2002. He was also a team captain that season. A three-year starter, he played from 1999-2002.

Girardi attended Loyola High School in Los Angeles and was named a 1999 first-team All-Del Rey League performer as an offensive lineman. He received a National Football Foundation College Hall of Fame Scholar Athlete award.

**PERSONAL** — Education: Bachelor's in Economics from Columbia University, 2003; At UCLA: Fifth year/fourth in administration (joined the staff in April of 2008); Born: February 25, 1981 in Torrance, CA; Family: Son of Jack and Denise Girardi; has one brother, Vincent.

### WILL PEDDIE

Director of Football Operations Ist Season (3rd on staff) UCLA '06

Will Peddie, a former member of the Bruin football team, is in his third season on the staff. He began his new role as Director of Football Operations during 2012 spring ball. In 2011, Peddie worked as Director of Player Development after serving as the Player Development Intern in 2010. His duties include monitoring all Academic Services (AS2) attendance for football student-athletes; scheduling community outreach and events requesting football student-athletes; coordinating off-season and summer jobs and internships; scheduling guest speakers on various life skills and developmental topics; serving as the football liaison with the Dean of Students as well as with the Office of Residential Life on campus.

In 2009, he was the defensive line coach and strength and conditioning coach at Santa Fe Christian High School in Solana Beach, CA. He also spent time as a Speed and Strength Specialist with Play Fast Athletics while in San Diego.

In 2008, he volunteered with head coach Chuck Long's staff at San Diego State University as a Defensive Assistant, working under Defensive Coordinator Bob Elliot.

Peddie, a tight end, redshirted at UCLA in 2002. He played the position for three years prior to switching to defensive line as a senior in 2006. He grew up in La Jolla, CA and attended La Jolla Senior High in San Diego (CA).

**PERSONAL** — Education: Bachelor's in Political Science from UCLA, Dec. 2006;At UCLA: First year in current position (joined staff in 2010); Born: October 25, 1983 in Phoenix, AZ; Family: Married to the former Jenny Greene; parents, Son of Dan and Mare Peddie; has one younger brother, Nick and one younger sister, Kristen.

### **SAL ALOSI**

Strength & Conditioning Coordinator 1st Season Hofstra '01

Sal Alosi, who has both collegiate and NFL experience, was hired on Jan. 10, 2012 to be UCLA's strength and conditioning coordinator for football. He comes to the Bruins after serving as the head strength and conditioning coach at Bryant University (Rhode Island) in 2011, where he worked with all 22 of the Bulldogs' varsity programs. Alosi's skill and knowledge in the weight room played a vital role in the development of the Bryant athletic department in its final year of transition to full Division I status.

Prior to working at Bryant, Alosi spent nine years in the NFL, where he served as the head strength and conditioning coach for both the New York Jets and the Atlanta Falcons.

A four-year letterwinner and linebacker at Hofstra University, Alosi led the Pride to back-to-back Division I-AA (now FCS) quarterfinal playoff appearances in 1999 and 2000 and topped the team in tackles as a senior.

Following his playing career, he joined the coaching staff at his alma mater, becoming an assistant strength and conditioning coach at Hofstra in 2001, when the Pride won its first Atlantic 10 Conference title in football, advancing to the Division I-AA playoffs for the third-straight year.

Alosi went on to join the NFL's New York Jets a season later and stayed there until the 2006 campaign, when he was hired by the Atlanta Falcons to direct the team's strength and conditioning program under head coach Jim Mora. After one season with the Falcons, though, Alosi returned to New York on Feb. 21, 2007 as the Jets' head strength and conditioning coach and was on the same staff as new Bruin offensive coordinator Noel Mazzone.

A native of Massapequa, N.Y., Alosi graduated from Hofstra University with a degree in exercise science.

**PERSONAL** — Education: Bachelor's in Exercise Science, Hofstra, 2001;At UCLA: First year (joined staff in January, 2012); Born: May 11, 1977; Family: Alosi is married with one child.

### **TONY PERRI**

Director of Equipment Operations 28th Year UCLA '84



Tony Perri is in his seventh year as the Director of Equipment Operations at UCLA and his 28th as a full-time staff member in the equipment room (Feb. 1985). He also worked part-time as a student employee. Although he works primarily with the football squad, Perri is responsible for overseeing the purchasing, fitting, maintenance, and distribution of equipment for all 24 of UCLA's athletic teams.

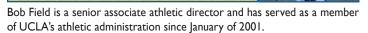
In addition, Perri supervises the student manager program along with his equipment staff - Pete Maglieri, Sean Markus, Kyle Steve, Kristen Beer and Eddie Valencia.

Perri is also responsible for managing an annual equipment budget of over \$2 million. He and his staff are in charge of coordinating the equipment and apparel needs for the football program's practices, games and travel.

Perri is a certified member of Athletic Equipment Managers Association and was the AEMA District Equipment Manager of the Year. A former Bruin baseball player (1980-83) who earned his BA in 1984, Perri and his wife Lenora have two children, Bryan and Laureen.

### **BOB FIELD**

Senior Associate Athletic Director 34th Year Arkansas '71



Field oversees men's and women's golf and women's rowing and serves as an aide to Dan Guerrero in all football matters. Field also oversees housing, parking, training table, video services, agent relations and coaches' development.

Prior to his switch to administration, Field spent 22 seasons as an assistant coach with the Bruin football team. He was the assistant head coach during his final five seasons (1996-2000) and served as defensive coordinator for 16 seasons (1982-95 and 1999-2000) while tutoring outside linebackers, place kickers and defensive backs at various times in his career.

Field has been at UCLA since 1978, with the exception of the 1980 season. Over the years, he tutored some of the top athletes in school history and crafted numerous defenses ranked in the Top 20 in various categories.

He began his coaching career under the legendary Bear Bryant at Alabama (1971-72) and moved to Mississippi State in 1973. During his five-year tenure at MSU, he coached the secondary and served as defensive coordinator in his final four seasons with the Bulldogs.

Field earned a Bachelor's degree in Science Education at Arkansas in 1971 and was named to the All-Southwest Conference Academic Team his senior year. He was a three-year varsity letterman and two-year starter in the secondary. In his three varsity seasons, the Razorbacks were 28-5. As a player and coach, Field participated in 20 bowl games, including one Orange, two Sugar, three Cotton, two Fiesta and five Rose Bowls. During his tenure at UCLA, the Bruins recorded eight consecutive bowl wins, eight straight wins over USC and won or tied for seven Pac-10 championships.

**PERSONAL** — He is married to Valorie Kondos Field, UCLA's current women's gymnastics coach. He has three sons: Kyle, Brian and Michael. Brian and his wife Carmell have two daughters, Selah and Micah.

# ANTHONY VENUTE

Head Athletic Trainer for Football 4th Season UCLA '02



AnthonyVenute joined the UCLA athletic training staff in May of 2005.A UCLA graduate, he is set to begin his eighth season working with Bruin football and his fourth as the head athletic trainer for the team.

While his duties at UCLA have been primarily with the football team, Anthony has also worked with the women's water polo squad and the women's golf program. He was a student athletic trainer at UCLA as an undergraduate while pursuing his degree in Physiological Science and assisted with the football and softball teams from 1999-2001.

Venute earned his Masters degree in Kinesiology with an emphasis in Athletic Training from Michigan State, where he served as a graduate assistant from 2002-04 on the athletic training staff for the sports of football and baseball. He then went on to perform an internship with the Buffalo Bills training staff during the 2004-05 NFL season. Venute gained additional NFL experience during the summer of 2001 when he was an intern on the training staff of the Cleveland Browns.

Venute has been NATA (National Athletic Trainers' Association) certified since 2002.



Ken Norris is in his 24th year as UCLA's Director of Video Operations. Norris and his staff are responsible for recording the practices and games of the UCLA football team. They work with the coaching staff and provide them with specialized footage or "cut-ups" of the team and opponents for coaching, scouting, and game-planning purposes.

Ken "The Godfather" Norris is considered one of the most innovative and respected minds in his profession. He was selected to receive the Pioneer Award at the 2012 College Sports Video Summit and has been named National Video Coordinator of the Year by his peers in the Collegiate Sports Video Association. One of Norris' latest projects has been the development and implementation of the I2 Internet Exchange Program in the Conference. This venture now allows the Pac-12 Conference's football programs to exchange coaching videos through the internet, bypassing the use of videotape. This rapid exchange of video means teams can now acquire the opposition's films more quickly, providing coaches with valuable additional time to scout and prepare for upcoming games. Norris is currently assisting other sports and other athletic conferences in implementing the I2 Program in their respective sports.

Norris and his staff are also responsible for filming instructional and highlight footage for almost every UCLA Athletic program. They create many of the teams' year-end highlight films. He is assisted by full-time staff members Eric Kowal, Joe Plonsky and David Godoy and students Ethan Tussey, Phil Izdebzki, Eddie Kim, Forrest Lockwood and Robert Ledo.

Norris began his career working for the NFL's Los Angeles Rams at age 13 splicing and editing 16mm film. He came to UCLA in 1989 after the retirement of legendary Bruin cinematographer Stan Troutman.

He and his wife, Joan, have two children, Travis (age 21) and Chelsea (19).

The Bruin football team is set to begin the first season under the direction of head coach Jim Mora, with the 2012 opener on August 30 at Rice University.

The new coaching staff used the spring practices to help establish a mindset and a competitive environment which set the tone for the off-season and fall. The players responded well and a playbook was installed and a new tempo was instilled in the players while working to improve individual skills. Now, UCLA enters fall camp with its new coaching staff ready to embrace the challenge of meshing a highly regarded recruiting class into the core of returning players, while refining the details which will lead to success.

Coach Mora, former head coach of the Seattle Seahawks and the Atlanta Falcons, has brought in veteran offensive coordinator Noel Mazzone to run the offense and long-time NFL coach Lou Spanos to coordinate the defense. Former NFL players make up the majority of the new coaching staff with Jeff Ulbrich serving as special teams coordinator and linebackers coach; Eric Yarber mentoring the wide receivers; Adrian Klemm working as offensive line coach and running game coordinator; Steve Broussard as running backs coach; Marques Tuiasosopo guiding the tight ends; passing game coordinator Demetrice Martin heads up the Bruin secondary. Angus McClure, in his sixth season at UCLA, returns to tutor the defensive lineman.

Forty-six letterwinners return to action for the Bruins, 34 have starting experience under their belts and 16 started in the Kraft Fight Hunger Bowl. UCLA also welcomes back 2009 starting left tackle Xavier Su'a-Filo (13-game starter in 2009 season), following the completion of his two-year church mission.

The Bruins have seven players back who started the bulk of the games at their defensive positions in 2011: DL Datone Jones, DL Damien Holmes (now OLB), DL Cassius Marsh, LB Patrick Larimore, CB Aaron Hester, CB Sheldon Price, S Tevin McDonald. The top seven tacklers on the 2011 defense return, as do five of the top six tackles for loss leaders and four of the top five ranking players with interceptions.

In terms of overall starting experience, the UCLA defense returns four linemen, Datone Jones 29/14 (career/2011 starts), Cassius Marsh 12/8, Owamagbe Odighizuwa 7/1, Donovan Carter 1/1; five linebackers, Patrick Larimore 20/13, Damien Holmes (20/14), Jordan Zumwalt 8/4, Keenan Graham (7/1), Eric Kendricks (3/3); and seven defensive backs, Aaron Hester (24/12), Sheldon Price (32/12), Andrew Abbott (13/7), Tevin McDonald (11/11), Dietrich Riley (5/5), Dalton Hilliard (5/5), Stan McKay (2/2).

The offense also returns seven players who started the majority of games at their positions in 2011: OL Jeff Baca, OL Greg Capella, OL Alberto Cid, TE Joseph Fauria, RB Johnathan Franklin, QB Kevin Prince, VVR Shaq Evans. Overall, UCLA returns its top two passers, its top three total offense leaders, two of its top four receptions leaders, along with its top rusher.

The unit welcomes back six linemen with starting experience, Jeff Baca (33/12), Greg Capella (14/14), Xavier Su'a-Filo (13/0), Alberto Cid (6/6), Chris Ward (4/4), and Brett Downey (1/1); three receivers, Shaq Evans (6/6), Ricky Marvray (4/0) and Jerry Johnson (1/0); one tight end (now y receiver), Joseph Fauria (9/9); two running backs, Johnathan Franklin (32/14) and Jordon James (3/3); two quarterbacks, Kevin Prince (26/10) and Richard Brehaut (11/4).

Franklin (2,669 yards) is ninth on all-time rushing list at UCLA and became the 15th Bruin to exceed the 2,000-yard mark for a career during the 2011 season. He enters 2012 with a shot at joining the 3,000-yard club which features Gaston Green, Freeman McNeil, DeShaun Foster, Karim Abdul-Jabbar, Wendell Tyler and Skip Hicks. The Bruin offense churned out six 200-yard plus rushing games in 2011.

Fauria was added to the Mackey Award Watch List at mid-season in 2011 and led the team with six touchdown catches, most by a Bruin receiver since Marcedes Lewis had 10 in 2005.

On special teams, senior Jeff Locke, one of the nation's best punters, and senior long snapper Kevin McDermott return. Locke's career punting average of 44.58 ranks No. I in UCLA annals and his 44.34 mark in 2011 ranked 12th in the country. A career-best twenty-six of his 64 punts were downed inside the twenty-yard line last season.

The 2012 schedule starts for the second straight season in Houston,TX, this time with a date at Rice University. Nebraska, 9-4 in its first season in the Big Ten a year ago, comes to the Rose Bowl in game two. High-scoring Houston, from Conference USA, follows the Cornhuskers into Pasadena.

Five of the nine conference games will be contested in the Rose Bowl where UCLA captured all four league skirmishes a year ago. The Pac-12 slate opens with a home contest against Oregon State, before road games at Colorado and at California. Utah makes its first trip to the Rose Bowl as a member of the Pac-12 Conference in game seven. After a bye week, the Bruins road trip to Arizona State before returning home to square off with Arizona. The final travel game of the season is a November 10 date at Washington State. UCLA finishes the season with a pair of home games against USC and Stanford.

### OFFENSE

### QUARTERBACK

The Bruins will decide on a starting quarterback during the fall camp. Both quarterbacks who started games in 2011, Kevin Prince (10 starts) and Richard Brehaut (4) are in the thick of the battle. Redshirt freshman Brett Hundley, who was impressive during the spring, and true freshman Jerry Neuheisel, who performed well and displayed a good working knowledge of the offense, also join the fray. Freshmen T.J. Millweard and Mike Fafaul each enrolled early and entered the competition in the spring. Each will be looking to provide a consistent level of production and efficiency within the system.

Redshirt senior **KEVIN PRINCE** (6-2,225) has opened the last three seasons as the starter and owns 26 career starts. He ranks eighth on the all-time school career total offense list with almost 5,000 yards to his credit (4,975). Prince is also eighth on the all-time school career pass completions list (341) and ninth on the all-time passing yards list (4,262).

The strong-armed signal-caller opened under center in the first game last season at Houston, but was sidelined in the first half with a concussion. He returned to the lineup to start game three against Texas, but was then replaced as the starter by Richard Brehaut for games four through seven. After Brehaut was injured, Prince once again assumed the starting role and went on to establish a personal best for a season with 12 touchdown passes, while approaching the 2,000 yards passing mark. His total of 424 rushing yards were the most by a Bruin quarterback since Jeff Dankworth racked up 815 in 1976.

Prince missed seven games in 2010 due to a knee injury. He threw for 2,050 yards as a freshman in 2009, a total which ranks No. 2 on UCLA's all-time freshman list. He became just the second freshman quarterback in UCLA history to pass for over 300 yards three times (311 v. Cal, 323 at Oregon St., 314 at Wash. St.) in a season (Tommy Maddox in 1990).

True senior **RICHARD BREHAUT** (6-2,230) started four games last season and has II career starts under his belt. After Prince went down against Houston, he started game two versus San Jose State. Brehaut came on in relief against Texas and then replaced Prince as the starter in game four at Oregon State. He went on to start the next two contests against Stanford and Washington State. Brehaut left the game against the Cougars in the second quarter with a fractured lower left leg and saw action in only a handful of plays over the balance of the season. He tossed six touchdown passes in 2011 and had a two-season, 141-pass attempts streak without an interception snapped in the Pac-12 Championship game at Oregon.

Brehaut started seven games and played in nine contests overall in 2010. He completed 119 of 212 pass attempts with six touchdowns and seven interceptions. He entered UCLA for the 2009 Spring Quarter and went on to see action in six games off the bench that season, completing 11 of 17 passing attempts for 124 yards, no touchdowns and one interception.

Redshirt freshman **BRETT HUNDLEY** (6-3, 223), entered UCLA in January, 2011 after playing in the Under Armour Prep All-Star game and has taken part in two spring practices. In his senior season at Chandler, AZ High School, he completed 139 of 225 passes for 2,348 yards and 20 touchdowns, with only two interceptions. In addition, he rushed for 856 yards and nine touchdowns and was rated among the top three prep prospects nationally by at least one organization.

Three true freshmen --- **JERRY NEUHEISEL** (6-1, 195) from Los Angeles Loyola HS, **T.J. MILLWEARD** (6-3, 220) from All Saints HS in Fort Worth, TX and walkon **MIKE FAFAUL** (6-2, 200) from Fork Union Military Academy, in Virginia, were each on hand for spring ball. A fourth newcomer, **DEVIN FULLER** (6-0, 195), from Northern Valley HS in New Jersey, joins the mix in the Fall.

### **RUNNING BACK**

The running back position is headlined by redshirt senior Johnathan Franklin who has ammassed over 2,000 yards rushing in the past two seasons and worked his way up to the number nine spot on the all-time school rushing list.

JOHNATHAN FRANKLIN (5-11, 195), an honorable mention All-Pac-12 selection in 2011, came up just short in his bid for a second-straight 1,000yard rushing season. However, his 976 yards, on 166 carries, did move him into ninth on the all-time UCLA rushing list. Franklin averaged a career-best 5.9 yards per carry in 2011. He had three 100-yard games on the year, capped off by a 162-yard effort against Colorado, the 10th career time he has met or exceeded the century mark.

In 2010, Franklin led the Bruins in rushing with 1,127 yards, the 10th-best season mark in school history and a total which almost doubled his output as a freshman.He became UCLA's first 1,000-yard rusher since 2006 (Chris Markey) and posted the highest Bruin rushing total since Skip Hicks ran for 1,282 yards in 1997.

True junior MALCOLM JONES (6-0, 220) appeared in 12 games in 2011 as a reserve running back and on special teams last year. Jones carried 25 times for 103 yards on the season and scored his first career touchdown against Colorado on a one-yard run. He was named to the first-team Pac-12 All-Academic football squad. In 2010, he saw action in 11 games off the bench and rushed for 200 yards. His best effort came in a 52-yard game against Stanford.

Speedy redshirt junior DAMIEN THIGPEN (5-8, 178) sat out the 2011 season due to leg injuries. He worked as an f-back and running back in previous seasons and could also be a receiver. He saw action in eight games in 2010 and made one rushing attempt for 22 yards, caught one pass for nine yards and returned nine kickoffs for a 21.3 yard average. He recorded five tackles while on special teams.

Shifty redshirt freshman STEVEN MANFRO (5-9, 192) had a standout spring session after being named the winner of the Charles Pike Memorial Award for Offensive Scout Team Player of the Year in 2011. Manfro runs well, has quick feet, and can catch the ball out of the backfield. He could also be a candidate for special teams return duty.

Incoming freshmen FABIAN MOREAU (6-0, 180), from Western HS in Davie, FL and PAUL PERKINS (5-11, 192) from Chandler, AZ HS join the team this summer. Walkon redshirt freshman MELVIN EMESIBE (5-9, 197) will add depth.

### FULLBACK

Redshirt senior DAVIDALLEN (6-2, 225) has switched over to the offensive side of the ball (from linebacker) and will be at fullback. A member of most of the Bruin special teams units, Allen made a smooth transition during the spring and will look to make an impact at his new position.

Walkon redshirt sophomores PHILLIP RUHL (6-0, 230), LUKE GANE (6-1, 242) and **ALEK CUSICK** (6-0, 215) are also in the equation at fullback. Ruhl, a linebacker in 2011, saw action on special teams, while Gane worked at tight end and f-back last season. Cusick did not see game action.

### WIDE RECEIVER

Redshirt junior SHAQUELLE EVANS (6-1, 201) appeared in 13 games in 2011 and made six starts. He ranked fourth on the team with 19 catches for 309 yards and a couple of touchdowns. A transfer from Notre Dame, who sat out the 2010 season, Evans made three receptions for the Irish as a true freshman in 2009.

Redshirt senior **JERRY JOHNSON** (6-3,211) enjoyed a very productive spring. He is attempting to bounce back after seeing limited action in 2011 due to an ankle injury. In 2010, he appeared in eight games and made five catches (57 yards). Johnson fractured his left ankle in his first career start against Arizona and missed the last four games of the 2010 season.

Redshirt junior walkon JERRY RICE, JR. (5-11, 185) saw action in two games in 2011 and hauled in his first career receptions. Both grabs came against California and went for a total of 17 yards.

Redshirt freshman **DEVIN LUCIEN** (6-0, 200) impressed the coaches in practices last season and again in the spring. As a prep senior at Crespi HS in 2010, he made 71 catches for 1,259 yards and 18 touchdowns.

A group of non-scholarship performers will also compete at this position, including redshirt freshmen TYLER SCOTT (6-2,205), CHRISTOPH BONO (6-1, 162), LOGAN SWEET (6-0, 185) and true frosh SAM HANDLER (5-10, 195).

Four true freshmen are set to join the receivers group --- AHMAAD HAR-RIS (5-6, 155) from Georgia; JORDAN PAYTON (6-2, 214) from Oaks Christian HS; KENNY WALKER (5-10, 171) from Kennedy HS in Richmond, CA; JAVON WILLIAMS (6-5, 180) from Chandler, AZ HS.

### **F RECEIVER**

Redshirt junor RICKY MARVRAY (6-0, 192) missed most of spring ball due to a back injury. He is expected to be ready to go this fall. Marvray saw action in 13 games off the bench last season, making 10 catches for 57 yards. He appeared in 11 games in 2010, made four starts, and ranked third on the team with 20 receptions.

Redshirt sophomore JORDON JAMES (5-8, 193) saw action in all 14 games in 2011 at the f-back position and on special teams. He made three starts and carried the ball 20 times for 54 yards and scored a touchdown at Oregon State. James also caught seven balls for 122 yards on the year. In 2010, he battled injuries early in the season and ended up utilizing a redshirt season.

Walk-on redshirt freshman ROOSEVELT DAVIS (5-6, 155) is also in the mix.

### **Y RECEIVER**

Redshirt senior Joseph Fauria is the one experienced returner at the y receiver position. Fauria has led the team or had a share of the team lead in touchdown receptions in each of the past two seasons.

JOSEPH FAURIA (6-7, 255) appeared in 14 games with nine starts in 2011. He led the team with six touchdown receptions, while his 39 receptions and

School: UCLA	2011 Record: 6-8
Location: Los Angeles, CA	Pac-12 Record: 5-4 (Pac-12 South Champs)
Enrollment: 40,500 (27,000 undergraduates)	Players Returning: 77 (46 letterwinners)
Colors: Blue and Gold	Starters Returning: Total 17; Offense 7 (OL Jeff Baca, OL Greg Capella, OL
Nickname: Bruins	Alberto Cid, QB Kevin Prince, RB Johnathan Franklin, TE Joseph Fauria, WR
Website: uclabruins.com	Shaquelle Evans); Defense 8 (DL Datone Jones, DL Damien Holmes, DL Cassius
Ticket Info.: call (310) UCLA-WIN	Marsh, LB Patrick Larimore, CBAaron Hester, CB Sheldon Price, S Tevin McDonald,
Chancellor: Dr. Gene Block	DB Andrew Abbott; Specialists 2 (P Jeff Locke, LS Kevin McDermott)
Athletics Director: Dan Guerrero	Letterwinners Lost: 18
Conference: Pacific-12	Starters Lost: Total 9; Offense 4 (WR Nelson Rosario, TE Cory Harkey, OT
Stadium: Rose Bowl (91,500)	Mike Harris, C Kai Maiava); Defense 4 (DT Justin Edison, LB Sean Westgate, LB
Head Coach: Jim Mora (Washington, 1984)	Glenn Love); Specialist I (PK Tyler Gonzalez)
Offensive Alignment: Multiple	
Defensive Alignment: Multiple	

481 receiving yards ranked second on the squad. In 2010, Fauria made three catches, for a total of 21 yards and two touchdowns. He joined the Bruins in the Fall of 2009 after transferring from Notre Dame, where he played in three games as a freshman in 2008.

Redshirt junior **DARIUS BELL** (5-10, 205) made the switch to the y receiver spot in the spring. He did not see game action in 2011. Bell played in one contest in 2010, at quarterback, after transferring in from City College of San Francisco in time for fall practices.

Redshirt sophomore **JOHN YOUNG** (6-3, 255), from Loyola HS, will look to make an impact, after battling injuries throughout his first two seasons in the program.

Walkon redshirt junior **JORDAN BARRETT** (6-2, 255) saw limited action in 2011, primarily on special teams. A transfer from UNLV, Barrett sat out the 2010 season to comply with NCAA rules. True freshman **IANTAUBLER** (6-4, 250) from Fresno, CA Bullard HS will be on board in the fall.

#### **OFFENSIVE LINE**

The offensive line welcomes back three starting players in Jeff Baca, Greg Capella and Alberto Cid. Others with past starting experience include sophomore tackle Xavier Su'a-Filo, who opened 13 games at left tackle in 2009 and has returned from a two-year church mission, and redshirt senior Brett Downey, who started the 2011 bowl game against Illinois. UCLA churned out six 200-yard plus rushing games in the 2011 season.

Redshirt senior tackle **BRETT DOWNEY** (6-6, 305) made his first career start against Illinois. He had seen his first game action in a 2009 contest at Washington State.

Sophomore **XAVIER SU'A-FILO** (6-4, 295) started 13 games at left tackle in the 2009 season. He became the first Bruin true freshman ever to start a season opener on the offensive side of the ball and went on to earn honorable mention All-Pac-10 honors. He spent the last two seasons on a church mission.

Redshirt freshman **TORIAN WHITE** (6-5, 285) impressed the new coaching staff during the spring and could compete for a starting spot at a tackle position. Two other redshirt freshmen, **WILL OLIVER** (6-8, 290) and walk on **MICHAEL PADOVESE** (6-5, 310) add depth at the tackle positions.

Redshirt senior **JEFF BACA** (6-3, 295) saw action at guard, tackle and center during the spring. Most of his action came at guard, a position at which he started 13 games (left guard) in 2009. Baca saw his first action of 2011 in a start at tackle in game two against San Jose State. He was in the starting lineup at tackle for the next 11 contests before sliding in to guard in the bowl game against Illinois.

Redshirt junior guard **ALBERTO CID** (6-3, 310) transferred into UCLA in the fall of 2011. He started games at guard against San Jose State, Washington State, Arizona, Colorado, USC and Oregon.

True junior guard **CHRIS WARD** (6-4, 305) saw his 2011 season end early after he underwent knee surgery on Dec. 13. He started at guard in the first two games of the 2011 campaign and in battles at Oregon State and at Stanford. He made his first career start in the season-opener at Houston.

Redshirt junior **GREG CAPELLA** (6-3, 290) started all 14 games in 2011. He lined up at guard for 13 contests and started at center against San Jose State. Capella made his first career start in the season-opener at Houston.

Sophomore **ALEXANDRU CEACHIR** (6-5, 305) was ranked No. 49 on the SuperPrep JUCO 100 list. He played mostly left tackle last season for Santa

Monica College, but lined up at guard during the spring. Ceachir came to the U.S. from Russia in 2009.

Redshirt sophomore **TRE HALE** (6-1, 275) switched over to the offensive line (from defensive line) during the spring and will line up at center. Redshirt sophomore center **KODY INNES** (6-3, 275) worked with the scout team last season.

Redshirt freshman center **JAKE BRENDEL** (6-4, 295) played with the No. 2 offense for much of the 2011 season and took the bulk of the reps with the number one offense this past spring. Redshirt freshman **BEN WYSOCKI** (6-4, 295) saw some action at guard and tackle during his first spring.

In the fall, **COLBY CYBURT** (6-4, 265) from Mission Viejo, CA HS; **SIMON GOINES** (6-7, 324) from Keller, TX Central HS; **CARL HULICK** (6-2, 300) from Anaheim, CA Esperanza HS; **CONOR McDERMOTT** (6-8, 247) from Nashville, TN Ensworth HS join the unit.

### DEFENSE

UCLA returns seven starters on this side of the ball, plus many talented younger players who will attempt to work their way up the depth chart.

#### DEFENSIVE LINE

Redshirt senior end **DATONE JONES** (6-4, 275) started all 14 games in 2011. He led the Bruin linemen with 41 tackles and also topped the team with 6.5 tackles for loss and 3.0 sacks. He matched his personal best with six tackles against Cal, including a new high of two sacks.

Redshirt senior nose tackle **DONOVAN CARTER** (6-1, 305) played in all 14 games last season. He made his first career start against Washington State and registered a personal-best six tackles. He had 36 stops on the year to rank second among the defensive linemen.

True junior end **CASSIUS MARSH** (6-3, 275) appeared in 12 games in 2011, with eight starting assignments. He tied for second on the team with 2.0 sacks last season. True junior end **OWAMAGBE ODIGHIZUWA** (6-3, 270) saw action in all 14 games in 2011 and made one start (Oregon). He matched his career high with four tackles versus Texas. Redshirt junior end **IUTA TEPA** (6-2, 255) saw action off the bench in 13 games in 2011 and tied for fourth on the team with 4.5 tackles for loss.

True junior nose tackle **SEALI'I EPENESA** (6-1, 310) has seen action in 15 games the past two seasons. He made seven stops, one for loss, last season in eight contests. Redshirt sophomore nose tackle **BRANDON WILLIS** (6-2, 280) is an exciting prospect who worked on the Bruin scout team last season after transferring in from the University of North Carolina.

Redshirt freshman end **SAM TAI** (6-2, 275), redshirt freshman nose tackle **KEVIN McREYNOLDS** (6-2, 300) and redshirt freshman tackle **BRANDON TULIAUPUPU** (6-1, 315) gained additional experience in spring practice.

In the fall, true freshman  $\mbox{ELLIS McCARTHY}$  (6-5, 330) from Monrovia, CA HS will join the mix.

### **OUTSIDE LINEBACKER**

Redshirt senior end **DAMIEN HOLMES** (6-2, 250) started all 14 games along the defensive line last season, but operated primarily at the outside linebacker spot in the spring. He tied for second on the team with 6.0 tackles for loss last year.

### **RETURNERS WITH STARTING EXPERIENCE**

### Offense (career starts / 2011 starts)

OL (71/37) - Jeff Baca 33/12, Greg Capella 14/14, Xavier Su'a-Filo 13/0, Alberto Cid 6/6, Chris Ward 4/4, Brett Downey 1/1

WR (11/6) - Shaq Evans 6/6, Ricky Marvray 4/0, Jerry Johnson 1/0

Y (9/9) - Joseph Fauria 9/9

RB (35/17) - Johnathan Franklin 32/14, Jordon James 3/3 (fback)

QB (37/14)-Kevin Prince 26/10, Richard Brehaut 11/4

- Defense
- DL (76/39) Datone Jones 29/14, Damien Holmes 20/14 (now olb), Cassius Marsh 12/8, Owamagbe Odighizuwa 7/1, Keenan Graham 7/1 (now olb), Donovan Carter 1/1
- LB (31/20) Patrick Larimore 20/13, Jordan Zumwalt 8/4, Eric Kendricks 3/3
- CB (69/31) Sheldon Price 32/12, Aaron Hester 24/12, Andrew Abbott 13/7
- S (23/23) Tevin McDonald 11/11, Dietrich Riley 5/5, Dalton Hilliard 5/5, Stan McKay 2/2

# **2012 OUTLOOK**

Like Holmes, redshirt junior end **KEENAN GRAHAM** (6-2, 247) made the switch to outside linebacker from down lineman. Graham saw action in all 14 games and made 20 stops, 2.5 for loss, last season as a defensive end.

True junior **JORDAN ZUMWALT** (6-3, 235) saw action in 13 games and made four starts in 2011. He ranked third on the team in tackles (60) and tied for second with 6.0 tackles for loss. Zumwalt recorded a career-best 10 tackles and picked off his first pass in the bowl game against Illinois.

Redshirt senior walk on **RYAN MEDINA** (6-1, 230) who saw his first career game action, on special teams, in 2011, will look to move up the depth chart at an outside linebacker spot.

True junior **ANTHONY BARR** (6-4, 235) is a fine all-around athlete who made seven starts at f-back in 2011. He switched over to defense during the spring as the coaching staff looks to find the best position for this top-flight athlete.

Redshirt sophomore **ARAMIDE OLANIYAN** (6-1, 210) saw his first game action in 2011, as a rush end and on special teams, and made two tackles, one for loss, while appearing in 13 contests. Redshirt freshman **AARON WAL-LACE** (6-2, 230) enrolled early a year ago from Rancho Bernardo HS in San Diego and took part in his second spring practice. Redshirt sophomore **RYAN HOFMEISTER** (6-0, 225), who played at Riverside City College in 2010, looks to become a contributor after sitting out last season.

### **INSIDE LINEBACKER**

Redshirt senior **PATRICK LARIMORE** (6-2, 250) started 13 games in 2011 and topped the team in tackles with 81. His 6.2 tackles average per game ranked 17th in the Pac-12. In the Pac-12 Championship Game, he made six stops, recovered a fumble and returned an interception for a touchdown.

Redshirt sophomore **ERIC KENDRICKS** (6-0, 230) played in 14 games last season, earning the starting nod in the final three contests. He was second on the club in tackles and ranked tied for fourth in tackles for loss (4.5). Kendricks was named an honorable mention Freshman All-American by collegefootballnews.com. He tied for the team lead with a career-high 10 stops in the bowl game against Illinois.

Redshirt junior **ISAIAH BOWENS** (6-1,211) is expected to sit out the season after injuring a knee in spring practice and undergoing off-season surgery. He saw action in 12 games last season and made nine tackles. Redshirt junior **TODD GOLPER** (6-0, 235) saw his first game action in the 2011 season, appearing in a total of 12 games at linebacker and on special teams.

True freshmen linebackers **JEREMY CASTRO** (6-2, 250) from Vista Murrieta, CA HS; **NATE IESE** (6-4, 237) from Sheldon HS in Sacramento, CA and **AARON PORTER** (6-1, 230) from La Habra, CA HS will be added this fall.

### SECONDARY

The Bruins return their top two cornerbacks from a year ago in Aaron Hester and Sheldon Price, who together own a combined total of 56 starting assignments.

Redshirt senior **AARON HESTER** (6-1, 207) saw action in all 14 games last year, and made 12 starts. He ranked fourth on the squad with 57 tackles, including a career-best 11 stops at Oregon State. He had an interception against Cal.

True senior **SHELDON PRICE** (6-2, 180) appeared in 12 games last season, all starts. He ranked tied for 17th in the Pac-12 in passes defensed (0.67) and led the team with two forced fumbles. He tied for the team lead with eight tackles at USC and made his first career interception against San Jose State.

Redshirt senior **ANDREW ABBOTT** (5-8, 180) has moved to safety after playing corner/nickel back the previous three seasons. He saw action in 13 games in 2011 totaling seven starts. Abbott ranked tied for fourth in the Pac-12 in interceptions (0.31) and received honorable mention all-conference honors. He picked off two passes against Colorado and also had thefts at Arizona and against Washington State. Abbott was awarded a scholarship prior to the 2010 season.

Redshirt sophomore safety **TEVIN McDONALD** (5-11, 185) appeared in 14 games and earned the starting nod in the last 11 contests. He ranked tied for ninth in the Pac-12 in passes defensed (0.86) and led the team with nine pass defenses. McDonald was named Freshman All-American by Yahoo!Sports and cbssports.com. He posted a career-best 11 tackles against Arizona State and

tied the school record with three interceptions in the Cal game.

True senior safety **DALTON HILLIARD** (5-11, 198) also saw some action this past spring at his old high school position of running back. Hilliard appeared in 14 games last season, with five starts at safety. He was sixth on the team in tackles with 50, one for loss. Redshirt junior safety **STAN McKAY** (6-1,205) appeared in all 13 games and made two starts in 2011. He registered 32 tackles on the year.

Redshirt junior cornerback **BRANDON SERMONS** (6-0, 195) saw action in 12 games in 2011 and was credited with five tackles. He sat out the 2010 season to recover from a leg injury he suffered during 2010 spring practice after appearing in nine games in 2009, mostly on special teams.

Redshirt sophomore **ANTHONY JEFFERSON** (6-1, 184) from Los Angeles, CA is an excellent athlete who has battled injuries throughout his time in Westwood. He used spring ball to make a solid impression at corner. True freshman cornerback **MARCUS RIOS** (6-0, 180) enrolled early out of Cosumnes Oaks HS in Elk Grove, CA and took part in spring practices. Redshirt freshman corner **ERICK ZUMWALT** (5-10, 165) adds depth.

True junior safety **DIETRICH RILEY** (6-0, 190) underwent off-season surgery on his neck and is expected to sit out the 2012 season. He saw action in eight games, with five starts, in 2011 and recorded 36 tackles. He was sent to the sidelines with the injury in the Cal game and sat out the rest of the year. Redshirt sophomore **LIBRADO BAROCIO** (5-7, 161), a non-scholarship performer, had knee surgery in May and will look to add depth at safety, when healthy, after appearing in five games in 2011. Redshirt sophomore walk on **DYLAN PRICE** (5-10, 190) adds depth.

True freshmen joining the team in the fall include - **ISHMAELADAMS** (5-8, 186) from Oaks Christian HS, **JUSTIN COMBS** (5-7, 162) from New York, **RANDALL GOFORTH** (5-10, 173) from Long Beach Poly HS, **TAYLOR LAGACE** (6-1, 200) from Arcadia, CA HS and **KENNY ORJIOKE** (6-4, 222) from Marrietta, GA Lassiter HS.

### **SPECIALISTS**

This group is headed by redshirt senior punter **JEFF LOCKE** (6-0, 207), who continues to perform as one the nation's best. He ranked 12th in the country with a 44.34 average in 2011 and placed a career-best 26 kicks inside the twenty-yard line. Locke has also handled the kickoff duties the past three seasons.

True freshman placekicker **KA'IMI FAIRBAIRN** (6-0, 171) from Punahou HS in Honolulu, HI will join the mix this summer.

Redshirt senior **KEVIN McDERMOTT** (6-4, 234) performed well in his first year as the team's long snapper. Waiting in reserve, are two redshirt freshmen --- **PETER HAJIMIHALIS** (5-6, 180) and **CHRISTOPHER LONGO** (6-3, 200).

The fall practices will be used to determine the kick returners.



### **#26 Andrew Abbott**

Defensive Safety RS-Sr./5-8/180 Long Beach, CA/Mater Dei HS

**UCLA** - Andrew will compete for a starting spot in the defensive backfield and contribute on special teams ... Possesses good speed and quickness ... Awarded a scholarship in August, 2010.

**2011** - Saw action in 13 games with seven starts ... Tied for fourth (38th NCAA) in the Pac-12 in interceptions (0.31/g) ... Earned honorable mention All-Pac-12 honors from the coaches ... Earned Captain Don Brown Memorial team award for Most Improved Defensive Player ... One tackle at Houston ... Two tackles against San Jose State and Texas ... Did not play at Oregon State due to a head injury suffered against the Longhorns ... Five tackles at Stanford ... Totaled three tackles in a start against WSU and made his first career interception with 2:01 remaining in the fourth quarter to snuff out any hopes of a Cougar rally ... Started as fifth defensive back at Arizona and made four tackles and an interception ... Utilized as a punt returner and made two tackles against Cal ... Made six tackles, one for loss, against ASU ... Two tackles at Utah ... Tied for the team lead with five tackles and picked off two Colorado passes ... Made six tackles at USC .... Totaled three tackles at Oregon ... Made three tackles against Illinois and served as part of a tandem punt return unit.

**2010** - Appeared in 12 games and made five starts ... Awarded a scholarship during fall camp (Aug. 24) ... Finished seventh on the team with 35 tackles ... Saw action off the bench at Kansas State ... Recorded four tackles against Stanford ... Started in the nickel package against Houston and made a career-high eight tackles, two for loss ... Made a tackle and recovered a fumbled kickoff at Texas ... Started in the nickel against WSU and made two tackles ... Made three tackles at Cal ... Totaled four tackles in a starting role at Oregon ... Started against Arizona and made five stops ... Started and made four stops in the Oregon State win ... Played off the bench at Washington and made three stops ... Suffered a head injury at Arizona State ... Returned to action against USC and was credited with one stop.

**2009** - Appeared in 13 games, primarily in the nickel package and on special teams, with one start (Arizona St.) ... Made his debut versus San Diego St. ... Two tackles and pass breakup at Tennessee ... Made one stop against Kansas St. ... Tackle assist against Oregon ... One pass defense versus Cal ... Four tackles at Arizona ... Three tackles at Oregon St. ... Three stops in nickel package vs. Washington ... Three tackles and a forced fumble at Washington St. ... Made first career start, in the nickel package, against Arizona State and totaled two tackles ... Had one stop at USC ... Two tackles in the bowl win over Temple ... Co-defensive winner of UCLA's John Boncheff Jr. Memorial Award for Rookie of the Year.

2008 - Did not see action in his first season in the program.

**HIGH SCHOOL** - Lettered two years in football for coach Bruce Rollinson at Mater Dei HS in Santa Ana, CA ... As a senior, he was named first-team Trinity League ... Also selected to the All-Orange County team ... Named Pac-5 All-CIF ... On defense, he was credited with 35 tackles and four interceptions ... On offense, he made 46 catches for 790 yards and eight touchdowns ... As a junior, he was named second-team All-Trinity League ... Made 42 tackles and eight interceptions.

**PERSONAL** - Full Name: Andrew Dei-Shawn Abbott ... Born: May 23, 1990 ... Parents: Calvin Abbott, Teshia Watkins and Barry Watkins ... Has one sister, Britney, and two brothers, Marque and Noah ... Biggest sports thrill to date was catching the game-winning 97-yard scoring pass from Matt Barkley to beat rival Servite HS in his senior season ... Favorite athlete is Kobe Bryant ... Hobbies include watching movies and hanging out with friends and family ... Named to Athletic Director's Honor Roll in 2010 Spring Quarter ... History major.

#### **Career Highs**

Tackles - 8 vs. Houston, 2010 Tackles for loss - 2 vs. Houston, 2010 Interceptions - 2 vs. Colorado, 2011

TACKLE	STATISTICS - A. ABBOTT

Year	TT	T-AT	Sacks	TFL	INT (Td)	
2009	22	16-6	0.0-0	0.0-0	0	
2010	34	28-6	0.0-0	2.0-4	0	
2011	44	37-7	0.0-0	2.0-13	4	
Totals	100	81-19	0.0-0	4.0-17	4	



### **#41 David Allen**

Fullback RS-Sr./6-2/225 South Pasadena, CA/S. Pasadena HS/Tulane

**UCLA** - Made the transition to fullback in the spring after working at linebacker and on special teams in previous seasons ... Played fullback in high school.

 ${\bf 2011}$  - Special teams standout who saw action in 11 games and was credited with five tackles.

 ${\bf 2010}$  - Appeared in 12 games for the Bruins ... Special teams standout who made two tackles on the season.

2009 - Transferred to UCLA and sat out the year to comply with NCAA rules.

**2008 (TULANE)** Attended Tulane out of high school and played in one game for the Green Wave.

**HIGH SCHOOL** - Four-year letterman at South Pasadena High where he saw action at fullback, tight end and linebacker for coach Edward Smith...Earned first-team All-Rio Honda League honors as a senior at both tight end and linebacker and claimed All-Area honors from the Pasadena Star-News...Led the RHL with 145 tackles (49 solo, 96 assists), tallied three sacks and picked off a pass while hauling in 19 passes for 265 yards and three touchdowns as a senior...As a fullback, carried 35 times for 124 yards and six scores...As a junior, posted 104 tackles, two sacks, an interception and a fumble recovery while hauling in nine passes for 164 yards and a touchdown en route to earning all-league recognition...Voted team captain his final two prep seasons....Also earned four letters in volleyball where he earned All-Rio Honda League honors.

**PERSONAL** - Born David Allen on March 10, 1990 in South Pasadena, Calif...son of Brenda Allen...has one older sister ... History major.



**UCLA** - A talented player who has the ability to play any position along the line ... Enters his redshirt senior season as one of the top linemen on the squad ... Has 33 career starts, 14 at guard and 19 at tackle.

**2011** - Fractured his left ankle on the second day of spring drills (March 31, 2011) and required surgery ... Returned to the field for the first time since 2009 in game two with a start against San Jose State at tackle ... Started at tackle for the next 11 contests before sliding to guard against Illinois in the bowl game due to the team's injury situation.

2010 - Did not see game action due to NCAA eligibility issues.

**2009** - Started all 13 games at left guard ... Played virtually every snap in all 13 games, including over 60 plays in 10 contests ... Also participated on special teams ... Saw some action at right guard in the Cal game.

**2008** - Appeared in nine games with eight starts at left tackle ... Named to rivals. com Pac-10 All-Freshman team ... Winner of UCLA's Ed Kezirian "Coach K" Award for Academic and Athletic Excellence ... Made his debut versus Arizona (game three), playing the entire second half at left tackle ... Started and played the full game against Fresno St., becoming the first true freshman to start on the line since Shannon Tevaga in 2004 ... Also played the entire game against WSU, Oregon and Stanford ... Missed the Cal game with a strained hamstring ... Returned to the starting lineup against Oregon St. ... Also started at Washington, at Arizona St. and versus USC.

**HIGH SCHOOL** - Lettered three seasons at MissionViejo (CA) HS for coach Bob Johnson ... Played left tackle ... Earned three stars from rivals.com ... Rated No. 25 offensive guard nationally by rivals.com ... Earned three stars from scout.com ... Named third-team All-State by *Cal-Hi Sports* ... Named to CIF-Southern Section Pac-5 Division team ... Named first-team all-league as a senior ... Second-team all-league pick and honorable mention all-state selection as a junior ... Also lettered in track and field (shot put) in 2007-08 for coach Mike Hoffman ... Placed fourth in

the 2008 CIF-SS Divisional Finals in the shot put (55-5) ...Advanced to the CIF State Championship track meet in the shot as a senior and finished eighth (56-8.6). **PERSONAL** - Full Name: Jeffery James Baca ... Born: January 10, 1990 in Laguna Hills, CA ... Parent: Arlene Baca (dad is deceased) ... Has two brothers, Kyle and Travis ... It was his childhood dream to attend UCLA; he went to many games with his father as a child ... Was offered a scholarship after a UCLA football camp and committed that day ... Lists NFL lineman Jeff Saturday as the athlete he admires the most ... Hobbies include ping pong, weight lifting, beach volleyball and basketball ... Director's Honor Roll in Spring 2009, Spring 2011, Fall 2011 ... Political Science major.



# #11 Anthony Barr

Outside Linebacker Jr./6-4/235 San Pedro, CA/Loyola HS

**UCLA** - Shifted to linebacker this past spring after working as a running back, f-back in his first two seasons ... A fine all-around athlete who figures to find a way to make a contribution.

**2011** - Appeared in 12 games, with seven starts at f-back ... Also saw action on special teams ... Caught one pass at Houston for 11 yards and a touchdown ... Ran twice against San Jose State for 12 yards ... One rush against Texas (2) ... One rushing attempt for a one-yard score at Oregon State ... Did not see action at Stanford or against Washington State and at Arizona ... Caught one pass against Arizona State (3) ... Two rushing attempts at Utah for seven yards ... Had one rush for one yard at USC ... One rush for two yards in Pac-12 Championship Game at Oregon ... Named to the Pac-12 All-Academic second-team.

2010 - Saw action in all 12 games with four starts ... Came off the bench at Kansas State to make one reception (5 yds) and rush once (1) ... Made two receptions (12) against Stanford ... Played versus Houston ... Made one reception (5) and some key blocks at Texas ... Carried once (6) versus Washington State ... At Cal, he had one run (3) but strained his left calf in the first guarter and did not return ... Made his first career start at Oregon and had one catch (17) ... Started versus Arizona and made one reception (6) ... Came off the bench versus Oregon State and ran twice for a total of 10 yards, including one for 12 yards ... Started at Washington and made one reception (6) ... Started and made two catches for 15 yards at Arizona State ... Saw action against USC ... Offensive winner of UCLA's John Boncheff, Jr. Memorial Award for Rookie of the Year. HIGH SCHOOL - Played three seasons at Los Angeles Loyola HS for coaches Jeff Kearin and Adam Guerra ... Missed virtually all of his senior season with a broken ankle ...Tom LemmingAll-American (No. 14 player nationally) ... Rated No. 1 athlete by Tom Lemming/Max Preps ... Member of Dream Team (No. 33 national prospect) ... Rated No. 50 national prospect and No. 5 athlete by rivals.com ... Ranked No. 100 national prospect and No. 10 outside linebacker by scout.com ... SuperPrepAll-American (No. 10 athlete) ... Rated No.8 player in California by rivals.com and No. 14 by scout.com ... Rated No. 18 player in West by scout.com ... Rated No. 22 player in CA/NV/HI region by SuperPrep ... Member of The Sporting News Top 100 (No. 72) and ESPN 150 (No. 102) ... Rated No. 11 athlete by ESPN.com ... Earned four stars from scout. com and rivals.com ... Member of Tacoma News-Tribune Western 100 ... Long Beach Press-Telegram Best in the West honorable mention ... Selected for the U.S.Army All-America Game as a senior, but was unable to participate ... As a junior, he earned firstteam All-State Underclass honors after rushing for 1,890 yards and 20 touchdowns ... Also lettered four seasons in track for coach Michael Porterfield.

**PERSONAL** - Full Name: Anthony Barr ... Born: March 18, 1992 in South Bend, IN ... Parents: Tony Brooks and Lori Barr ... Has one younger brother, Nicholas ... Dad played fullback at Notre Dame and was a fourth-round pick of the Philadelphia Eagles in the 1992 NFL draft ... Three uncles also played in the NFL ... Lists his biggest thrill in sports as being named to the Army All-American HS game ... Lists the NFL's Ricky Williams and the NBA's Kobe Bryant as the athletes he admires the most ... Hobbies include going to the beach and playing basketball .... Undeclared major.

#### **Career Highs**

16

Receptions - 2 vs. Stanford, 2010 Receiving Yards - 17 at Oregon, 2010

RUSHING STATISTICS - A. BARR									
Year	тсв	Yds	YL	Net	Avg	TD	Lg		
2010	6	31	2	29	4.8	0	12		
2011	9	25	0	25	2.8	1	10		
Totals	15	56	2	54	3.6	I	12		

### **RECEIVING STATISTICS - A. BARR**

Year	No	Yds	Avg	TD	Lg
2010	9	66	7.3	0	17
2011	3	16	5.3	I	11
Totals	12	82	6.8	Ι	17



### **#3 Darius Bell**

Y Receiver RS-Jr./5-10/205 San Francisco, CA/Riordan HS/CC of SF

**UCLA** - Darius shifted to the Y receiver spot this past spring ... Transferred to UCLA in the summer of 2010 from City College of San Francisco ... Saw action at quarterback in the 2010 season for the Bruins.

**2011** - Did not see game action; worked on the scout teams... Redshirt season. **2010** - Saw his only action of the season, at quarterback, in the third quarter at Washington following an injury to Richard Brehaut ... Threw three passes with no completions ... One was intercepted and returned for a touchdown.

**2009 (CC OF SAN FRANCISCO)** Played football in the 2009 season at City College of San Francisco for coach George Rush ... Started at quarterback and led the team to a 9-1 record and a share of first place in the NorCal Conference ... Completed 143 of 247 passes for 1,982 yards and 21 touchdowns ... Threw five interceptions and posted a 149.31 pass efficiency rating (fourth-best mark in the Northern California Football Association rankings) ... Rushed 139 times for 751 yards and 11 scores ... Compiled 2,733 yards of total offense and 788 all-purpose yards ... The team ranked 10th in total offense in the Northern California Football Association (401.1 yards per game) ... Bell was fifth in the NCFA in total offense (273.3 yds/g) ... He ranked 11th in passing yards (198.2) and 16th in rushing yards per game (75.1).

HIGH SCHOOL - Played his junior and senior seasons at San Francisco's Riordan High School for coach Mike Langridge ... Named All-State as a senior (2007) while leading Crusaders to first-ever Central Coast Section title ... Ran for one score and threw four scoring passes in championship game (Medium Schools Division) ... Earned first-team All-West Catholic Athletic League honors as a senior and was a second-team selection in 2006 ... Named League Quarterback of the Year in 2007. **PERSONAL** - Full Name: Darius Bell ... Born: May 26, 1990 ... Parents: Michael and Elizabeth Bell ... Has two brothers, Kahlil (who played tailback for the Bruins from 2005-2008 and now plays for the Chicago Bears) and Roechard, and three sisters, Danielle, Nerisa and Legalo ... History major.



# **#25 Isaiah Bowens**

Inside Linebacker RS-Jr./6-1/211 La Verne, CA/Bishop Amat HS

**UCLA** - This physical youngster gained valuable experience in 2011 and was expected to compete for playing time at a linebacker spot until sidelined by a knee injury this past spring.

**2011** - Saw action in 12 games, primarily on special teams ... Made one tackle against San Jose State ... Had three tackles at Arizona ... Made one stop against Cal ... Totaled one tackle against Arizona State ... Made two tackles at USC ... One tackle in the Pac-12 Championship game at Oregon.

2010 - Participated on special teams in 11 of 12 games.

**2009** - Did not see game action in his first season in the program ... Defensive co-winner of UCLA's Charles Pike Memorial Award for Outstanding Scout Team Player.

**HIGH SCHOOL** - Played linebacker and defensive end at Bishop Amat HS in LaPuente, CA for coach Steve Hagerty ... Rated as the No. 2 strongside linebacker in California and No. 4 in the West by scout.com ... No. 80 prospect in California according to rivals.com ... SuperPrep All-Far West (No. 98) ... Member of scout.com California 101 (No. 82) ... Scout.com West Hot 150 (No. 128) ... Earned three stars from scout.com and rivals.com ... Rated as No. 16 outside linebacker nationally by Tom Lemming ... Ranked No. 17 strongside linebacker by scout.com ... Rated No. 35 outside linebacker by ESPNU ... No. 48 outside linebacker according to rivals.com ... PrepStar All-West Region selection ... Made 30 tackles in six games, including 4.5 sacks.

**PERSONAL** - Full Name: Isaiah William Bowens ... Born:April 23, 1991 in Upland, CA ... Parents: Howard Bowens and Rhonda Williams ... Has four brothers -- Saul, Howard, Aaron, Cameron and one sister, Ashley ... List his biggest thrill in sports to date as beating rival St. Paul in triple overtime during his junior season ... Lists NFL receiver Terrell Owens as the athlete he admires the most ... Hobbies include dancing, baseball and singing ... History major.

#### **Career Highs**

Tackles - 3 at Arizona, 2011 Fumble Rec. - 1 vs.Texas, 2011; at Utah, 2011

TACKLE STATISTICS - I. BOWENS									
Year	TT	T-AT	Sacks	TFL	INT (Td)				
2011	9	6-3	0.0-0	0.0-0	0				



# **#12 Richard Brehaut**

Quarterback Sr./6-2/230 Alta Loma, CA/Los Osos HS

**UCLA** - Richard has started 11 games over the past two seasons ... Set a school record in 2010 for most completions in a game with 33 at Arizona State.

**2011** - Appeared in seven games with four starts ... Came off the bench in the second quarter of the Houston game and threw for 264 yards (two touchdowns) and ran for 87 yards (one touchdown) ... In a start against San Jose State, he threw for 145 yards and a touchdown (Joseph Fauria-14 yds) and ran for 44 yards ... Came on in relief against Texas and threw for 150 yards ... Started at Oregon State and rushed for a score and ammassed 146 passing yards, including a 62-yard aerial to Josh Smith and a 22-yard scoring toss to Taylor Embree ... Threw for 202 yards in a start against Washington State (game six) and threw for 28 yards and ran for 11 yards before leaving the game in the second quarter with a fractured lower left leg ... Worked his way back into practice during the Colorado (game 11) week ... Did not see action against USC ... Came in briefly at Oregon and completed one of two passes for 13 yards and suffered his first interception since the 2010 USC game (141 passing attempts).

2010 - Appeared in nine games with seven starts ... Ranked ninth in Pac-10 in passing yards (144.00) and passing efficiency (110.22); 10th in total offense (150.78) ... Did not see action in season-opener at Kansas State ... Came off the bench versus Stanford and completed five of nine passes for 42 yards with one interception ... Did not play versus Houston or Texas ... Made first career start in win over Washington State ... Completed 12 of 23 pass attempts for 128 yards and was not sacked or intercepted ... Engineered seven scoring drives - five tds, two fgs ... Scored go-ahead touchdown on a one-yard run at the end of a 99-yard drive ... Came off the bench late in the Cal game and completed two of six pass attempts for 19 yards ... Started on the road for the first time at Oregon and completed 16 of 23 passes for 159 yards and ran for a score ... Completed 13 of 27 passes for 228 yards against Arizona and the first two scoring passes of his career ... His 68-yard scoring pass to Randall Carroll on UCLA's first second-half possession was the team's longest scoring pass since Ben Olson and Brandon Breazell hooked up on a 69-yard play versus Oregon State in 2007 ... Also threw a 49-yard scoring pass to Josh Smith on a flea-flicker play ... Completed 13 of 19 pass attempts for 127 yards against Oregon State ... Ran 18 times for 61 yards against the Beavers and one touchdown ... His 21-yard run was UCLA's longest rush of the day ... UCLA started its final possession on its own 17-yard line with 48 seconds remaining and moved 49 yards to set up Kai Forbath's game-winning field goal ... Brehaut completed four of six passes on that winning drive for 37 yards ... Directed a 92-yard scoring drive in the first guarter at Washington, but was forced

# **RETURNING BRUINS**

to leave the game in the third quarter due to a concussion ... Completed five of 14 passes for 42 yards and ran three times for 13 yards against the Huskies ... Set school record with his 33 completions (old mark 32 by Troy Aikman v. USC, 1988) and 56 pass attempts (old mark 51 by Dennis Dummit v. Cal, 1970) at Arizona State ... Set a career-high with 321 yards passing and three touchdown passes (46, 21, 4 yards) ... His 339 yards of total offense rank No. 24 on that UCLA single-game list ... Also ran for a 12-yard score against the Sun Devils ... Completed 20 of 35 passes for 230 yards against USC (17-24 for 173 yards in the second half of play) ... Threw one touchdown pass (10-yards to Joseph Fauria) and one interception.

**2009** - Saw action off the bench in six games ... On the field for seven plays at the end of the San Diego St. contest and completed both of his pass attempts for 39 total yards ... Did not see action against Tennessee, Kansas St. or Stanford ... Saw action in 22 plays in the fourth quarter versus Oregon ... Completed five of 10 passes for 64 yards and one interception ... His 26-yard pass to Logan Paulsen was the longest offensive play of the day ... Sacked four times ... Did not see action against Cal ... On the field for four plays each versus Arizona, Oregon St. and Washington ... At Arizona, he played in the fourth quarter and completed two of three passes for 11 yards ... Played one series at Oregon St., but did not three apass ... Went into the Washington game after Kevin Prince was sidelined by injury, but lost a fumble in the red zone ... Took five snaps at Washington St. in the fourth quarter and completed both of his pass attempts for 10 yards ... Did not see action versus Arizona State, USC or Temple.

**HIGH SCHOOL** - Attended Los Osos HS in Rancho Cucamonga, CA where he played football for coach Tom Martinez ... Member of PrepStar Dream Team (No. 15 prospect) ... SuperPrep All-American ... Ranked No. 6 among pro-style quarterbacks by rivals.com ... Rated No. 9 quarterback by scout.com ... Rated No. 96 prospect and No. 7 quarterback nationally by ESPNU ... Earned four stars from scout.com and rivals.com ... CIF-Southern Section Central Division first team ... Played in UnderArmour All-Star Game ... CalHiSports.com All-State second team ... Long Beach Press-Telegram Best in the West ... National Football Foundation County Quarterback of the Year ... Led Los Osos to 10-3 record as a senior ... Elite 11 selection ... Completed 165 of 261 passes for 2,406 yards and 22 touchdowns with just four interceptions ... Also ran for 525 yards and six scores on 128 attempts

... As a junior, he threw for 2,248 yards (156 of 241) and 22 touchdowns and ran for 556 yards and five scores on 90 attempts ...As a sophomore, he completed 78 of 124 passes for 1,346 yards and seven touchdowns and rushed for 211 yards and six touchdowns on 62 attempts ... Selected team MVP three times and served as captain for three seasons ... Also starred for the baseball team, earning team MVP honors and serving as captain in 2007 and 2008.

**PERSONAL** - Full Name: Richard Daniel Brehaut ... Born: June 10, 1991 in Upland, CA ... Parents: Daniel and Yvonne Brehaut ... Has one sister, Alexandra ... Lists tossing the game-winning touchdown pass with six seconds left in a CIF quarterfinal playoff game as a senior against Chino Hills as his most memorable sports moment ... Hobbies include wakeboarding and video games ... Named to Athletic Director's Honor Roll in 2010 Spring Quarter ... Political Science major.

#### Career Highs

Passing Yards - 321 at ASU, 2010/ Passing Attempts - 56 at ASU, 2010 Completions - 33 at Arizona State, 2010 Touchdown Passes - 3 at Arizona State, 2010 Rush Attempts - 18 vs. Oregon State, 2010 Rushing Yards - 87 at Houston, 2011

### PASSING STATISTICS - R. BREHAUT

Year	Att	Comp	Int	Yds	TD	Lg
2009	17	11	I	124	0	30
2010	212	119	7	1,296	6	68
2011	121	67	I.	948	6	62
Totals	296	251	9	2,368	12	68

### **RUSHING STATISTICS - R. BREHAUT**

Year	тсв	Yds	YL	Net	Avg	TD	Lg
2009	7	0	43	-43	-6. Ī	0	0
2010	57	179	118	61	1.1	4	21
2011	44	203	34	169	3.8	2	21
Totals	108	382	195	187	1.73	6	21

2011 Passing	Att	Comp	Int	Yds T	D	LG
@ Houston	26	17	0	264	2	54
San Jose State*	23	12	0	145	1	43
Texas	19	8	0	50	0	40
@ Oregon State*	11	7	0	46	Ĩ	62
@ Stanford*	33	18	0	202	2	21
Washington State*	4	1	0 0	28	0	14
@ Ariz./Cal/Ariz. St.	DNP (le		Ū	20	Ŭ	
@ Utah/ Colorado	DNP (le					
@USC	DNP (le	0/				
@ Oregon	2	~6/ I	1	13	0	13
Illinois	DNP (	Susp.)		15	0	15
Totals	121	67	1	948	6	62
		•••	•		-	
2010 Passing	Att	Comp	Int	Yds T	D	LG
@ Kansas St.	DNP					
Stanford	9	5	1	42	0	12
Houston	DNP					
@ Texas	DNP					
Washington State*	23	12	0	128	0	19
@ Cal	6	2	0	19	0	11
@Oregon*	23	16	I	159	0	26
Arizona*	27	13	1	228	2	68
Oregon State*	19	13	1	127	0	43
@Washington*	14	5	1	42	0	16
@Arizona State*	56	33	I	321	3	46
USC*	35	20	1	230	1	42
Totals	212	119	7	1,296	6	68
2009 Passing	Att	Comp	Int	Yds T	D	LG
San Diego State	2	2	0	39	0	30
@Tenn, K-State, @S	tanford	DNP				
Oregon	10	5	1	64	0	26
California		DNP				
@Arizona	3	2	0	11	0	6
@Oregon State	0	0	0	0	0	0
Washington	0	0	0	0	0	0
@Washington State	2	2	0	10	0	5
ASU, @USC, Temple		DNP				
Totals	17	11	I	124	0	30



### **#54 Jake Brendel**

Center RS-Fr./6-4/295 Plano, TX/East HS

**UCLA**-Gained valuable experience during Spring Practice, seeing plenty of action with the first unit ... Worked with the No.2 offense in practice for much of his redshirt year in the 2011 season.

**2011** - Did not see game action in his initial year in the program ... Named Coach Ed Kezirian "Coach K" Award winner for Academic and Athletic Balance.

HIGH SCHOOL - Attended Plano, TX East Senior HS and played for coach Johnny Ringo ... Played on the offensive line his junior and senior seasons and served as team captain ... Played defensive line as a freshman and sophomore ... Rated the nation's No. 8 center by scout.com and the No. 15 center by rivals.com ... PrepStar All-Region selection ... Ranked No. 46 among offensive guards by ESPN.com ... Rated No. 93 player in state of Texas by rivals.com ... Earned three stars from scout.com, ESPN. com and rivals.com ... Named All-District 8-5A first team as an offensive lineman as a senior and junior ... As a senior, he recorded 71 knockdown blocks, 31 finishes and allowed no sacks ... Credited with 62 knockdowns, 26 finishes and allowed no sacks as a junior ... Earned All-District 8-5A first team as a defensive lineman as a sophomore and totaled 48 tackles and one batted pass ... Named 9-5A Newcomer of the Year as a freshman when he had six starts and made 27 tackles, one fumble recovery. PERSONAL - Full Name: Jacob William Brendel ... Born: September 10, 1992 in Madison, WI ... Parents: Bill Brendel and Carol Koch ... Has one older sister, Lauren ...Lists his biggest thrill in sports as winning Area in overtime in the Texas High School Playoffs ... Hobbies include hanging with friends ... Named to the Athletics Director's Honor Roll in Fall 2011 and Winter 2012 ... Mathematics/Applied Science major.



# #64 Greg Capella

Center/Guard RS-Jr./6-3/290 Visalia, CA/El Diamante HS

**UCLA** - Greg came on to earn a starting job at guard in 2011... He has the ability to play both center and guard and will contend for a starting spot.

 ${\bf 2011}$  - Started all 14 games ... Lined up at guard for 13 games and moved in at center for the San Jose State game to replace Kai Maiava ... Made his first career start in the opener at Houston.

2010 - Made collegiate debut in third quarter at Texas when center Ryan Taylor had to leave due to dehydration ...That was his only appearance of the year.2009 - Did not see game action in his first season in the program.

**HIGH SCHOOL** - Lettered three seasons for coach Mark Rogers at Visalia (CA) El Diamante HS ... Played left tackle ... Rated No. 2 offensive guard in California and No. 5 in West by scout.com ... Member of scout.com California 101 (No. 41) ... SuperPrep All-Far West (No. 50) ... Rated No. 53 prospect in California by rivals. com ... Scout.com West Hot 150 (No. 61) ... Earned three stars from scout.com and rivals.com ... Ranked No. 17 guard in the nation by scout.com ... Rated No. 32 guard by ESPNU ... Rated No. 40 among guards by rivals.com ... PrepStar All-West Region selection ... CalHiSports.com All-State first team ... Named All-State Division Il first team by MaxPreps ... Two-time *Fresno Bee* All-Area team selection ... Named to GoldenStatePreps.com All-State first team and All-Southern California first team ... As a senior, his team went 11-2 ... Team Offensive MVP ... Team captured league title in 2007 and 2008 and was Central Section Div. 2 champions in 2007 ... Team was Central Section runner-up in 2006 and 2008 ... Three-time All-West Yosemite League pick ... Two-time All-Central Valley selection ... Also lettered two years in track and field (shot put and discus) for coach Jacob Yavisile.

**PERSONAL** - Full Name: Gregory Morgan Capella ... Born: September 16, 1991 in Visalia, CA ... Parents: George and Rhonda Capella ... Has two brothers, Steven and Michael ... Lists his biggest athletic thrill to date as winning the Central Section title game ... Lists NBA standout Kobe Bryant as athlete he most admires ... Also played baseball (pitcher/first base) ... Wears a size 18 shoe ... Named to the Athletics Director's Honor Roll in Winter 2012 ... History major.



### **#90 Donovan Carter**

Nose Tackle RS-Sr./6-1/305 North Hills, CA/Birmingham HS

**UCLA** - Donovan became a consistent force along the Bruin defensive front in 2011 ... Made the move from linebacker to tackle in 2010 ... Used that experience to work his way up in the defensive line rotation last season.

**2011** - Saw action in all 14 games with one start ... Ranked second among the defensive linemen with 36 tackles ... Two tackles in the opener at Houston ... Made three tackles against Texas ... Five stops at Stanford ... Recorded a career-best six tackles in start against Washington State ... Four tackles at Arizona ... One tackle against Cal and a fumble recovery ... Three stops against Arizona State ... Had five tackles at Utah and a tackle for loss ... One tackle vs. Colorado ... One tackle, 0.5 for loss, at USC ... Three stops at Oregon.

**2010** - Saw action in 11 games ... Made two tackles in the opener at Kansas State ... Had two stops at Texas ... One tackle in the win over Washington State ... Credited with two tackles at Oregon ... One stop at Arizona State.

**2009** - Saw action in four games (San Diego St., at Tennessee, Cal, at Arizona) as a reserve linebacker and special teams performer.

**2008** - Did not see game action in his first season in the program.

**HIGH SCHOOL** - Lettered three seasons at Birmingham HS in Lake Balboa, CA for coach Ed Croson ... Played linebacker, fullback and tight end ... PrepStar All-Region selection ... Earned three stars from rivals.com ... Rated No. 19 inside linebacker nationally from rivals.com ... Rated No. I strongside linebacker in the West by scout.com ... Named All-State second-team by *Cal-Hi Sports* ... Chosen to

LA. Daily News All-Area team at linebacker ... Helped lead his high school team to a 13-1 record and a second-straight City championship as a senior ... Made 81 solo and 51 assisted tackles as a senior ... Credited with 6.5 sacks, one interception and one fumble recovery ... As a junior, he recorded 90 solo and 38 assisted tackles, 5.5 sacks and one interception ... Named team's Defensive Player of the Year after his senior and junior seasons.

**PERSONAL** - Full Name: Donovan William Carter ... Born: August 12, 1989 in Washington, D.C. ... Parents: Donovan Carter, Diane Carter, Ella Brown ... Has one sister, Brandy ... Lists his biggest thrill in sports as winning back-to-back City titles and appearing on national television ... Hobbies include spending time with friends ... History major.

#### **Career Highs**

Tackles - 6 vs. Washington State, 2011 Tackles for loss - 1.0 at Utah, 2011

### **TACKLE STATISTICS - D. CARTER**

Year	TT	T-AT	Sacks	TFL	INT (Td)
2009	0	0-0	0.0-0	0.0-0	0
2010	7	5-2	0.0-0	0.0-0	0
2011	36	16-20	0.0-0	3.5-9	0
Totals	43	21-22	0.0-0	3.5-9	0



### **#76 Alexandru Ceachir**

Offensive Guard So./6-5/305 Republic of Moldova /Santa Monica College

 ${\rm UCLA}$  - Transferred into UCLA in time for 2012 spring practices ... Gained valuable experience in his first spring action and will attempt to earn a starting spot at guard in the fall.

**2011 (SANTA MONICA COLLEGE)** Helped team win Pacific Conference title ... Named first-team all-conference ... Started every game he played in despite never having played the sport before attending SMCC.

**PERSONAL** - Born Ocotber 16, 1990 in Moldova (located between Romania and Ukraine) ... Son of Anatolie and Irina Ceachir ... Has one sister, Anastasia ... Admires Offensive Line Coach Adrian Klemm ... Hobbies include hanging out with friends and watching movies ... Can speak four languages: Russian, Romanian, Ukranian and English ... History major.

**HIGH SCHOOL** - Prepped three varsity seasons for the West Covina HS Bulldogs and Coach Mike Maggiorie...Earned All-CIF, All-San Gabriel Valley and All-San Antonio League honors.

**PERSONAL** - Born Jan. 10, 1991 .... Son of Arturo and Gabriela Muqoz ... Has two sisters - Gabriela Cid and Esmeralda Muqoz, and three brothers - Arturo Muqoz, Israel Muqoz and Jason Muqoz ... Named to the Athletics Director's Honor Roll in Winter 2012 ... History major.



### **#78 Brett Downey**

Offensive Tackle RS-Sr./6-6/305 Altaville, CA/Bret Harte HS

**UCLA** - Brett figures to compete for playing time at tackle ... He has made steady progress during his Bruin career and earned his first starting assignment in 2011.

**2011** - A member of the Bruins special teams unit for placekicks ... Appeared in two games along the offensive line ... Came on as a reserve in the Colorado game ... Started the bowl game against Illinois at tackle.

**2010** - Did not appear in a game during the season.

2009 - Played 18 snaps in his only game action at Washington State.

**2008** - Did not see action in his first year in the program and has one season of eligibility remaining.

**HIGH SCHOOL** - Lettered four years at Bret Harte HS in Angels Camp, CA for coach Scott Edwards ... Played offensive tackle, tight end and defensive end ...As a senior, he was named first-team all-league as an offensive tackle ... Team award for Lineman of the Year ... Selected for the Lions Club All-Star Game ... Had 58 tackles and four sacks ...As a junior, he was named first-team all-league as a defensive lineman and was credited with 44 tackles and nine sacks ...Also lettered in basketball (two years for coach Jerry Rucker) ... Named first-team all-league center after his junior and senior seasons ... Named All-Area as a senior after averaging 15.1 points and 12.5 rebounds per game ... MVP of the area All-Star game ... Team MVP as a senior and Calaveras County Male Athlete of the Year ... Lettered three years in baseball (first baseman and pitcher) for coach Heath Lane.

**PERSONAL** - Full Name: Brett Robert Downey ... Born: March 7, 1990 in Santa Cruz, CA ... Parents: Rick and Kelly Downey ... Dad played football at Santa Clara ... Biggest thrill in sports to date was breaking the school rebounding record ... The famous athlete he admires is former NFL great Joe Montana. ...Director's Honor Roll in Fall 2009 ... History major.



# **#72 Alberto Cid**

Offensive Guard RS-Jr./6-3/310 West Covina, CA/Covina HS/Citrus College

**UCLA** - Transferred into UCLA in time for 2011 fall practices and went on to start six games ... Gained valuable experience in his first spring practice in 2012 and will attempt to earn a starting spot at guard.

**2011** - Transferred to UCLA on Aug. 9, 2011 and began practice with the football team ... Started in six games at offensive guard - San Jose State, Washington State, at Arizona, Colorado, at USC and at Oregon ... Was not eligible to play in the Kraft Fight Hunger Bowl game.

**2010 (CITRUS COLLEGE)** Attended Citrus College and started nine games along the offensive line ... Earned first-team All-Central Conference ... Led the team in pancake blocks.

**2009 (MT. SAC)** Attended Mt. San Antonio Junior College, but did not participate in football.



# #98 Seali'i Epenesa

Nose Tackle Jr./6-1/310 Walpahu, HI/Iolani HS

**UCLA** - Gained valuable experience in his first two seasons and enters 2012 in contention for playing time at nose tackle.

**2011** - Saw action in eight games off the bench and on special teams ... Made one tackle at Oregon State ... Had three tackles at Stanford ... Made two stops vs. Washington State, 1.0 for loss ... Made one tackle at Arizona.

**2010** - Saw action in seven games off the bench ... Made his first appearance in the Stanford contest and had one tackle assist ... Also saw action at Texas, but did not play versus WSU, at Cal, at Oregon or against Arizona ... Played off the bench against Oregon State and Washington ... Credited with one solo tackle at Arizona State ... Saw action against USC, but was not credited with a tackle.

**HIGH SCHOOL** - Played football at Honolulu, HI 'Iolani HS for coach Wendell Look ... Ranked No. 50 defensive tackle nationally by scout.com ... PrepStar All-Region selection ... Rated No. 53 player in CA/NV/HI region by SuperPrep ... Rated No. 77 defensive tackle by ESPN.com ... Rated No. 7 player in Hawaii by scout.

com and No. 14 by rivals.com ... No. 70 player in the West (scout.com) ... Made 82 tackles, including 10 sacks and 18 tackles for loss ... Earned three stars from scout. com and rivals.com ... Named Interscholastic League Honolulu Defensive Player of the Year as a senior.

**PERSONAL** - Full Name: Seali'i Apefa'i Siania Epenesa ... Born: March 25, 1992... Parents: Sealii Epenesa, Jr. and Feagaimaleata Donna Siania Epenesa ... Has no brothers or sisters ... Hobbies include hanging out with family and watching movies ... History major.

#### **Career Highs**

Tackles - 3 at Stanford, 2011 Tackles for Loss: 1.0 vs.Washington State, 2011

### TACKLE STATISTICS - S. EPENESA

Year	тт	T-AT	Sacks	TFL	INT (Td)
2010	2	-	0.0-0	0.0-0	0
2011	7	6-1	0.0-0	1.0-3	0
Totals	9	7-2	0.0-0	1.0-3	0



### **#1 Shaquelle Evans**

Wide Receiver RS-Jr./6-1/201 Inglewood, CA/Inglewood HS/Notre Dame

**UCLA** - Was a steady contributor at the wide receiver position for the Bruins in 2011...Transfer from Notre Dame who joined the team in September, 2010 and sat out the balance of that season in accordance with NCAA rules.

**2011** - Saw action in 13 games with five starts ... Fourth on the team with 19 receptions ... Had one catch (19) at Houston ... Made three catches for 32 yards against San Jose State ... One catch for 16 yards against Texas ... Made two catches for 26 yards at Stanford ... Caught a seven-yard touchdown pass against Washington State ... Made three catches for 64 yards at Arizona ... Suspended for one game by the conference office for his actions at Arizona ... Made one reception (14) against Arizona State ... Had three catches for 35 yards at Utah ... Made a 54-yard touchdown grab against Colorado ... Caught two balls at USC (13) ... Made a 29-yard reception in the bowl game against Illinois.

**2010** - Transferred to UCLA and enrolled in classes in September ... Did not see game action in his first year with the UCLA team (due to transfer) and now has two seasons of eligibility remaining.

**2009 (NOTRE DAME)** - Saw game action in six contests, including the first five games and Washington State (game 8) ... Credited with seven receptions for 6 l yards ... Grabbed his first career catch at Michigan and finished with two grabs for 15 yards ... One catch (12) v. Purdue ... Had four receptions (34) against Washington ... Also made one special teams appearance.

HIGH SCHOOL - Played at Inglewood, CA HS for coach Charles Mincy ... Caught 51 passes for 810 yards and 11 touchdowns as a senior ... Grabbed 37 passes for 700 yards and six touchdowns as a junior ... Participated in the Hawaii Prep Football Classic, matching an all-star team from the U.S. mainland against an all-star team from Hawaii ... Selected to play in the U.S.Army All-American game ... Ranked as the 41st overall player in the ESPNU 150 ... Fourth-best receiver on that listing ... Rated 44th-best player nationally and eighth-best wide receiver in country by The Sporting News ... Dubbed the best playmaker in the west by The Sporting News ... Named to the Western 100 by the Tacoma News-Tribune ... Ranked as 20th-best overall player according to SI/TAKKLE Top 200 ... Rated 36th in the Offense-Defense Top 100 ... Rated 127th overall player according to scout.com ... Ranked 160th in rivals250 ... Named 17th-best overall prospect in California according to rivals.com ... Ranked as one of the top 100 high school prospects according to Tom Lemming of CBS College Sports ... Rated 39th in Athlon 2009 Consensus 100 ... Selected to SuperPrep All-America team as the ninth-rated wide receiver ... Named to SuperPrep's Far West 150, ranked as seventh overall player and best wide receiver in the area ... Named top wide receiver and sixth overall player in California's 2009 class by Contra Costa Times ... Named honorable mention for 2009 Long Beach Press-Telegram's Best in the West team ... Placed on all-state third team by CalHiSports.com following his senior season.

**PERSONAL** - Full Name: Shaquelle Evans ... Born: March 7, 1991 ... Mother: Kelisha Wright ... History major.

#### **Career Highs**

Receptions - 3 vs. San Jose State, 2011; at Arizona, 2011; at Utah, 2011 Receiving Yards - 64 at Arizona, 2011

<b>RECEIVING STATISTICS -S. EVANS</b>							
Years	No	Yds	Avg	TD	Lg		
2009 (ND)	7	61	8.7	0	15		
2011 (LA)	19	309	16.3	2	56		



**UCLA** - Became a consistent part of the offense during the 2011 season ... Fauria (FORE-ee-aa) will seek an even larger role in 2012 at the new Y receiver position ... Has made eight touchdown catches in his two seasons with the Bruins.

**2011** - Saw action in all 14 games with nine starts ... Led the team with six scoring receptions which was the most by a Bruin since Marcedes Lewis had 10 in 2005 ... Second on the team with 39 catches and 481 receiving yards ... Earned the Captain Don Brown Memorial team award for Most Improved Offensive Player ... Made his first career start at Houston and caught six balls for 110 yards and a touchdown ... The 110 yards was the most by a Bruin tight end since Marcedes Lewis had 108 in a game against Arizona State in 2005 ... Grabbed a 14-yard scoring pass against San Jose State ... Two catches against Texas (29) ... Started at Oregon State and against Washington State, but made no receptions ... Started at Stanford and made three receptions (43), two for touchdowns (13, 12 yds) ... Three catches at Arizona (20) ... One reception against Cal (15) ... Two catches vs. Arizona State (12) ... Caught four passes at Utah (64) with a long of 32 yards ... Four catches against Colorado (49), two for touchdowns .... Three receptions at USC (39) ... Four passes caught at Oregon (50) ... Caught five passes vs. Illinois (36).

**2010** - Appeared in 12 games off the bench and on special teams ... Saw his first action as a Bruin in opener at Kansas State, but did not make a reception ... Made his first catch as a Bruin at Oregon (7 yds) ... Caught a four-yard pass for a touchdown at Arizona State ... Hauled in a 10-yard scoring pass against USC ... Concluded the year tied for the team-lead with his two touchdown receptions.

**2009** - Redshirted after transferring from Notre Dame and now has one season of eligibility remaining.

**2008 (NOTRE DAME)** - Saw action in three games (Washington, Navy and Hawaii) while serving as a reserve tight end.

HIGH SCHOOL - Helped lead Crespi Carmelite High to an 11-3 season and the Serra League title, while advancing to the Pac-5 final as a senior under coach Jeremiah Ross ... Crespi finished ranked No. 6 in California ... Named first-team All-State as a multi-purpose player by CalHiSports.com ... Member of All-Southern California team by the Southern California Football Coaches Association and *Orange County Register* ... Rated No. 7 tight end in the nation and No. 24 player in California by rivals.com

... Chosen for the Rivals 250 by rivals.com recognizing him as one of the top 250 players in the country ... Rated No. 11 tight end in the country and No. 19 player in California by scout.com ... Made 35 receptions for 516 yards and eight touchdowns while adding five sacks on defense as a senior ... Bypassed both the U.S.Army All-American Bowl and the Under Armour All-Star Game to focus on his basketball season ... Recorded 22 catches for 329 yards and four touchdowns as a junior.

**PERSONAL** - Born: January 16, 1990 in Northridge, CA ... Mother: Julie Fauria ... His uncle, Christian, played at Colorado and for 13 seasons in the NFL (Seattle, New England, Washington, Carolina) ... Two other uncles also played college football (Lance Fauria, Washington; Quinn Fauria, Northern Arizona) ... Director's Honor Roll in Fall 2009 ... Sociology major.

### Career Highs

Receptions - 6 at Houston, 2011 Receiving Yards - 110 at Houston, 2011 Touchdowns - 2 at Stanford, 2011; 2 vs. Colorado, 2011

### **RECEIVING STATISTICS - J. FAURIA**

RECEIVING STATISTICS - J. FAORIA							
Years	No	Yds	Avg	TD	Lg		
2009		Redshirt					
2010	3	21	7.0	2	10		
2011	39	481	12.3	6	32		
Totals	42	502	11.9	8	32		



# #23 Johnathan Franklin

Running Back RS-Sr./5-11/195 Los Angeles, CA/Dorsey HS

**UCLA** - One of the top running backs in the West ... Named to the Doak Walker Award and Maxwell Award preseason watch lists in 2011 ... Possesses fine speed, quickness and explosiveness ... Has rushed for 2,103 yards in the last two seasons, while starting 24 games.

**2011** - Starter in all 14 games ... Ranked 10th in the Pac-12 in rushing (69.71 yds/g) and earned honorable mention all-conference honors ... Moved up to ninth on the all-time UCLA rushing list (2,669) ... Led the team with 976 yards rushing, coming up just short of being the first Bruin to record back-to-back 1,000-yard seasons since DeShaun Foster in 2000/2001 ... Averaged a career-best 5.9 yards per carry ... Ran for 128 yards (16 carries) and a touchdown at Houston ... Had 81 yards vs. San Jose State and a touchdown ... Totaled 58 yards on 15 carries against Texas ... Had 36 yards on six rushes at Oregon State before heading to the sidelines with a hip contusion ... Rushed for 96 yards on 12 carries at Stanford ... Rushed for 11 yards at Arizona and caught two passes for 40 yards and a touchdown ... Went for 45 yards on 13 carries against Arizona State ... Ran 17 times for 89 yards at Utah ... Compiled his 10th career 100-yard rushing game against Colorado with 162 yards on 15 carries and a touchdown ... Rushed eight times for 55 yards at USC ... Had 35 yards on the ground at Oregon ... Rushed for 29 yards against Illinois.

2010 - Offensive winner of UCLA's Henry R. "Red" Sanders Award for MostValuable Player ... Appeared in all 12 games and made 10 starts ... Led Bruins in rushing with 1,127 yards, the 10th-best season mark in school history (No. 2 mark among sophomores and first Bruin 1,000-yard rusher since Chris Markey in 2006) ... His 1,127 yards is highest total by a Bruin since Skip Hicks ran for 1,282 in 1997 ... Fifth in Pac-10 and 27th in NCAA (93.92 yds/g) ... Led team with eight touchdowns, the highest total since Kahlil Bell also had eight in 2008 ... Ninth in Pac-10 in all-purpose yards (99.17) and 14th in total offense (93.92) ... Second-team All-Conference by league's coaches ... Rushed for 100 or more yards five times in 2010 ... Had threestraight 100-yard games in a row versus Houston, Texas and WSU ... The last time a Bruin rushed for 100 yards in three straight contests was Marurice Jones-Drew in 2004 (III., Wash., SDSU) ... Came off bench at Kansas State to lead Bruins with 60 yards rushing (13 carries) and made one reception (15 yards) ... Led team against Stanford with 73 yards (11) ... Ran for 158 yards (26) versus Houston (most since Chris Markey 193 v. Wash., 2007) ... Scored three rushing touchdowns versus Cougars (11,1,12 yds - first Bruin to do so since Chane Moline, 2009 at WSU) ... 13 of his runs gained at least five yards ... Led Bruins at Texas with 118 yards (19) and one touchdown ... His 11-yard scoring run capped an 80-yard drive to open second half (had 56 yards on four carries during drive) ... Had nine carries for at least five yards ... Rushed for a career-best 216 yards (No. 13 on school single-game list and most since Jones-Drew ran for 322 at Wash., 2004) and one touchdown (3) on 30 carries against Washington State ... Sixteen of his rushes measured at least five yards and seven were for double figures ... Led Bruins at Cal with 54 yards (13) ... Rushed for 69 yards (21) at Oregon and caught two passes (17 yds) ... Netted 44 yards (13) against Arizona ... Ran for 100 yards (23) against Oregon State ... His one-yard scoring run tied the score at 14 late in third quarter ... Scored the lone touchdown on 31yard burst at Washington and finished with 53 yards (18) ... Made two receptions against the Huskies ... Rushed for team-high 73 yards (14) at Arizona State, including a season-long 55-yard run to set up UCLA's first touchdown ... Ran for 109 yards against USC (13) and scored one touchdown ... First Bruin back to register at least 100 yards against the Trojans since DeShaun Foster in 1998 ... Winner of UCLA's George W. Dickerson Award for Outstanding Offensive Player vs. USC.

**2009** - Saw action in all 13 games and started in eight contests ... Two 100-yard rushing games (Kansas St. and Cal) ... Only one player in school history has totaled more than two 100-yard games in a freshman season (Tyler Ebell, six in 2002) ... Led team with 566 yards rushing, sixth-best total by a Bruin freshman ... Average of 43.54 yards per game was 12th in the Pac-10 ... Made first career start against San Diego St. and scored on his first carry (12 yards) ... Carried 12 times for 43 yards ... Started at Tennessee and rushed for 80 yards (17 carries) ... Made one reception(10 yds) ... Led the Bruins with 119 yards on 23 carries against Kansas St. ... Scored UCLA's first touchdown (three-yard run) and had a long run of 36 yards

... Became first Bruin to rush for 100 yards in a game since Chris Markey (vs. BYU, 2007 bowl) ... Led team at Stanford with 58 yards (14) and scored the team's only touchdown (one-yard run) ... Led team with 32 yards (9) against Oregon ... Totaled

101 yards (11) and two touchdowns against Cal ... His 74-yard touchdown dash in the second quarter was longest run by a Bruin since 2003 (Maurice Drew 83-yard score vs. Arizona St.) ... Also scored on a seven-yard run ... Off the bench at Arizona to lead team with 36 yards (9); two catches for 17 yards ... Started at Oregon St. and gained 37 yards (14) ... Caught a two-point conversion pass to tie the game with 2:06 remaining ... Netted four yards on seven attempts against Washington ... Off the bench at Washington St. to gain 22 yards (3) ... Did not carry the ball against Arizona St., but caught two passes (26 yds) ... Came off the bench at USC to gain 28 yards (4) ... Ran three times for six yards in bowl win over Temple.

**2008** - Did not see game action in his first season in the program and has a season of eligibility remaining ... Offensive co-winner of UCLA's Charles Pike Memorial Award for Outstanding Scout Team Player.

HIGH SCHOOL - Lettered three seasons at Dorsey HS in Los Angeles, CA for coach Paul Knox ... Played running back and linebacker ... Earned four stars from rivals.com ... Rated No. 16 athlete nationally by rivals.com ... Named All-State third team by *Cal-Hi Sports* ... Rushed for 1,732 yards and 12 touchdowns as a senior ... Rushed for over 200 yards in five games in his senior season ... Had 40 tackles and six sacks on defense ... Named first-team All-City as a running back ... Was a third-team selection as a linebacker ... Named Coliseum League Player of the Year ... Inducted into the National Football Foundation College Hall of Fame high school registry for excellence in academics and football ... Totaled 510 yards rushing as a junior ... Ran for 150 yards as a sophomore back and recorded 70 tackles, with six sacks on defense ... Also lettered in track and field (sprints, relays) for two years ... As a junior, he was a member of third-place 4 x 400 relay team at State meet ... His 4 x 400 relay team won City championship ... As a freshman, he won the 100m City sprint championship.

**PERSONAL** - Full Name: Johnathan A. Franklin ... Born: October 23, 1989 in Los Angeles, CA ... Parent: Pamela Andrews ... Has one sister, Tierra ... Lists his biggest thrill in sports as stepping on the field each week ... Lists NFL star Ray Lewis as the athlete he admires the most ... Hobbies include writing poetry and acting ... Named to the academic honor roll at his high school his last three school years ... Former Bruin running back Raymond Carter's dad was his first youth football coach ... Has appeared on the teen reality show "Baldwin Hills" ... Career objectives include becoming a psychologist, teen mentor and motivational speaker ... Political Science major.

#### Career Highs

Rushing Yards - 216 vs. Washington State, 2010 Rush Attempts - 30 vs. Washington State, 2010 Touchdowns - 3 vs. Houston, 2010

#### **RUSHING STATISTICS - J. FRANKLIN**

Year	тсв	Yds	YL	Net	Avg	TD	Lg
2009	126	605	39	566	4.5	5	74
2010	214	1,193	66	1,127	5.3	8	59
2011	166	1,003	27	976	5.9	5	40
Totals	506	2,801	132	2,669	5.3	18	74

#### **RECEIVING STATISTICS - J. FRANKLIN**

No	Yds	Avg	TD	Lg
6	57	9.5	0	15
10	63	6.3	0	18
9	74	8.2	0	24
25	194	7.8	0	24
	6 10 9	6 57 10 63 9 74	6 57 9.5 10 63 6.3 9 74 8.2	6 57 9.5 0 10 63 6.3 0 9 74 8.2 0



### **#55 Todd Golper**

Inside Linebacker RS-Jr./6-1/235 Arcadia, CA/Arcadia HS

**UCLA** - This youngster figures to add depth at the inside linebacker positions after seeing his first career action in 2011.

**2011** - Saw action in 12 games, primarily on the special teams units ... Credited with two tackles on the season ... Saw his first action at linebacker against Illinois.

**2010** - Did not see game action in his second season due to back issues.

**2009** - Did not see action in his first season in the program and has two seasons of eligibility remaining.

HIGH SCHOOL - Lettered four seasons at Arcadia, CA HS for coach Jon Dimalante ... Played linebacker and H-back ... PrepStar All-America selection ... Rated No. 9 middle linebacker in the nation by scout.com ... Ranked No. 10 among linebackers by rivals.com ... Rated No. 2 middle linebacker in the West by scout. com ... SuperPrep All-American (No. 31 LB) and No. 25 prospect in Far West ... Rated No. 16 inside linebacker by Tom Lemming ... Rated No. 22 inside linebacker by ESPNU ... Member of scout.com California 101 (No. 22) ... Scout.com West Hot 150 (No.31) ... Rated No.25 prospect in California by rivals.com ... Earned four stars from rivals.com and scout.com ... Ranked No. 140 national prospect by scout.com ... Ranked No. 238 national prospect by rivals.com ... Tacoma News-Tribune Western 100 ... CIF-SS Southeast Division first team ... Named to GoldenStatePreps.com All-Southern California third team ... CalHiSports.com All-State third team ... As a senior, he recorded 88 tackles with 10 tackles for loss and three interceptions ... Rushed 53 times for 360 yards and four touchdowns ... Made 13 catches for 212 yards and two scores ... Recorded 122 tackles in his junior season with 11 sacks and two interceptions, both returned for touchdowns ...Totaled 528 receiving yards and scored six touchdowns ... As a sophomore, he was credited with 66 tackles, 2.5 sacks and two forced fumbles ... Made 11 catches for 119 yards ... Also played three seasons of basketball for coach Jay Ryan.

**PERSONAL** - Full Name:Todd Nicholas Golper ... Born:May 31, 1990 in Pasadena, CA ... Parents: John and Leslie Golper ... Has two brothers, Matt and Brian ... Dad, and brother, Brian, each graduated from UCLA law school ... Lists former NFL standout Pat Tillman as the person he admires the most ... Lists his biggest thrill in sports as the time he scored the winning touchdown for his high school team in the final seconds of a close game which he had dedicated to his late grandfather ... Hobbies include skimboarding, playing guitar, playing basketball, hanging out with friends, enjoying good movies and enjoying time with family ... Named to Athletic Director's Honor Roll in Spring 2010, Winter 2011, Spring 2011 and Winter 2012 ... History major.



### **#59 Keenan Graham**

Outside Linebacker RS-Jr./6-2/247 Las Vegas, NV/Silverado HS

**UCLA** - Keenan will compete for playing time at outside linebacker after starting seven games over the past two seasons at defensive end ... Came on strong over the course of the 2011 season ... Pass rusher who possesses good athletic ability.

**2011** - Saw action in 14 games, with one start ... Had two tackles against Texas ... Made one stop vs.Washington State ... Recorded one tackle, 0.5 for loss, at Arizona ... Had three stops, 1.0 for loss, against Cal ... Made four tackles vs. Colorado, including a sack ... Two tackles at USC ... Had one stop at Oregon ... Totaled a career-best six tackles against Illinois in his lone start of the season.

**2010** - Appeared in 12 games and made six starts ... Saw first action as a Bruin at Kansas State and made one tackle assist ... Started against Houston and made two tackles and a pass break up ...At Texas, he started and made three tackles, including a sack, and broke up one pass ...Also started against Washington State and at Cal ... One stop at Oregon and two against Arizona ... Played off the bench against Oregon State ... Made four tackles, including a sack, at Washington ... Two stops at Arizona State ... One tackle against USC.

**2009** - Did not see action in his first season in the program and has two years of eligibility remaining ... Defensive co-winner of UCLA's Charles Pike Memorial Award for Outstanding Scout Team Player ... Missed the early part of training camp with a fractured jaw.

**HIGH SCHOOL** - Lettered three seasons at defensive end at Silverado HS for coach Andy Ostalaza ... Rated No. 6 defensive end nationally and No. 1 in the West by scout.com ... Rated No. 6 defensive end by Tom Lemming ... SuperPrep All-American (No. 13 defensive lineman) and No. 11 prospect in Far West ... Ranked No. 58 national prospect by scout.com ... Ranked No. 14 weakside defensive end by rivals. com ... PrepStar All-America selection ... *Tacoma News-Tribune* Western 100 ... Scout. com No. 1 prospect in Nevada ... No. 2 player in the state of Nevada according to rivals.com ... *Long Beach Press-Telegram* Best in the West honorable mention ... As a senior, he was credited with 73 tackles, seven sacks and three fumble recoveries in seven games ... Named Region's Defensive Player of the Year ... Selected first-team All-Sunrise League performer for two straight years ... Recorded 72 tackles and 15 sacks as a junior ... Earned three letters in track (sprints and throws) for coach Jerry

Oliver ... As a junior, he was the Region shot put champion and had a sixth-place finish at the State meet ... Also was part of the Region Championship  $4 \times 100$  relay team ... Lettered one season in basketball for coach Ron Childress.

**PERSONAL** - Full Name: Keenan Simnotta Graham ... Born: March 18, 1991 in Camp Springs, MD ... Parents: Vijay (step dad) and Jacqueline Maharaj; Coylen Graham (dad) ... Has three sisters, Nyeesha, Kuniko and Quantasia ... Lists NFL linebacker Ray Lewis as the athlete he admires the most ... Hobbies include playing video games, basketball and football ... Lists his biggest thrill in sports as helping his prep team go undefeated for the first time in its history ...Attended seven different schools in four different states from K-12 ... His grandfather played college football ...Afro-American Studies major.

### **Career Highs**

Tackles - 6 vs. Illinois, 2011 Sacks - 1.0, four times, last vs. Colorado, 2011 Tackles for loss - 1.0 vs. Cal, 2011; at Washington, 2010; at Texas, 2010

#### **TACKLE STATISTICS - K. GRAHAM**

тт	T-AT	Sacks	TFL	INT (Td)
18	13-5	2.0-13	2.0-13	0
20	12-8	1.0-7	2.5-16	0
38	25-13	3.0-20	4.5-29	0
	18 20	18 13-5 20 12-8	1813-52.0-132012-81.0-7	1813-52.0-132.0-132012-81.0-72.5-16



# #21 Aaron Hester

Defensive Corner RS-Sr./6-1/207 Compton, CA/Dominguez HS

**UCLA** - Aaron has 23 starts over the course of the last two seasons ... Ranked fourth on the team in tackles in 2011 ... Led the team with three interceptions in 2010 ... Won the starting position opposite All-American Alterraun Verner in 2009 during spring practice, but fractured his right leg in the season-opener and saw limited action the rest of the way ... Possesses good size and speed for the position.

**2011** - Saw action in all 14 games, with 12 starts ... Ranked fourth on the team in tackles (57) ... Made five tackles in the opener at Houston ... Collected three tackles against San Jose State ... Credited with four stops vs. Texas ... Made a career-best 11 tackles at Oregon State .... Tied for the team lead with nine tackles against Washington State .... Made six tackles at Arizona, one for loss ... Recorded an interception and a tackle against Cal ... Four tackles vs. Arizona State .... Had two stops at Utah and one vs. Colorado, while coming off the bench .... Notched three tackles at USC and four against Illinois.

**2010** - Appeared in all 12 games with 11 starts ... Started and made six tackles, one for loss, in opener at Kansas State ... Credited with two stops and broke up a pass versus Stanford ...Three tackles versus Houston ... Started at Texas, but did not record a tackle ... Made five tackles and was credited with the stop on fourth-down on the Bruins' fourth-quarter goalline stand in win over Washington State ... Off the bench at Oregon and was not credited with a tackle ... Returned to starting lineup versus Arizona and made two tackles and the first interception of his career - in the end zone to end a Wildcat scoring threat ... Made his second interception of the year at Washington ... Three tackles and broke up a pass at Arizona State ... Made three tackles, 1.0 for loss, against USC and collected his team-best third interception on the season.

**2009** - Saw action in two games with one start ... Made his first career start in opener against San Diego St. and recorded two tackles, but was sidelined by a fractured right fibula early in the second quarter ... Returned to full practice during the Arizona week (game seven), but did not see action in the game ... Saw limited action at Oregon St. ... Reaggravated his injury and did not play the remainder of the season.

 ${\bf 2008}$  - Did not see game action in his first season in the program and has a year of eligibility remaining.

HIGH SCHOOL - Lettered three seasons at Dominguez HS in Compton, CA for coach Willie Donerson ... Played wide receiver and cornerback ... Rated No. 19 cornerback by ESPN ... Four stars from rivals.com ...No. 8 player in California by rivals.com ... Four stars from scout.com ... All-State first team by Cal-Hi Sports ... Long Beach Press-Telegram Best in the West squad ... Named to CIF-Southern Section Western Division team ...Two-time All-San Gabriel Valley League ...Team captain ...As a senior, he made 86 tackles, 14 pass deflections, and five interceptions ... Recorded

20 catches for 625 yards and six touchdowns ... As a junior, he made 50 tackles, seven pass deflections and three interceptions; and 15 catches for 550 yards and five touchdowns ... Lettered in track and field (sprints/relays) for three years under coach Daryle Smith ... Three-time All-State performer in track (relays) ... AAU Jr. National Champ in 100, 200 and 400 meter events at Orlando, FL ... Advanced to the CIF-State Track Championship meet as a senior and finished eighth in the 400 meters (48.13) ... Anchored the 4 x 400 meter relay team to a win with the fastest time (3:09.59) by a California school since 1997 and the fastest ever by a school in the Compton and Long Beach areas.

**PERSONAL** - Full Name: Aaron Sutton Hester ... Born: March 1, 1990 in Los Angeles, CA ... Parents: Alan Hester and Latonya Dorsey ... Related to Devin Hester of the NFL's Chicago Bears ... Lists his biggest thrill in sports as his outstanding performance (two catches for 120 yards and two touchdowns; interception return for a touchdown; 10 tackles) in his homecoming game and winning the 2006 CIF Championship ... Lists former NFL star Deion Sanders as the athlete he admires the most ... Hobbies include reading, playing video games, dancing and working out ... Former Bruin, Alterraun Verner was a childhood friend and youth teammate ...As a youth, he represented California in the Jr. Olympics in multiple years ... Interested in a career in the sports management field ... History major.

#### **Career Highs**

Tackles - 11 at Oregon State, 2011 Tackles for loss - 1.0, four times, last vs.Arizona, 2011

#### **TACKLE STATISTICS - A. HESTER**

Year	TT	T-AT	Sacks	TFL	INT (Td)
2009	2	2-0	0.0-0	0.0-0	0
2010	26	21-5	0.0-0	2.0-7	3
2011	57	41-16	0.0-0	2.0-4	I
Totals	85	64-21	0.0-0	4.0-11	4



# #19 Dalton Hilliard

Defensive Safety Sr./5-11/198 Mililani, HI/Punahou HS

**UCLA** - This athletic performer has been a solid contributor the past two seasons on defense at safety ... Spent some time at running back (his HS position) during 2012 Spring ball and showed he could handle the position at this level ... Has been a standout on special teams.

**2011** - Saw action in 13 games with five starts ... Ranked sixth on the team in tackles (50) ... Made his first career start in the opener at Houston ... Had two stops, 0.5 for loss, in a start vs. San Jose State ... Totaled three tackles against Texas ... Made four tackles at Oregon State ... Did not see action at Stanford (shoulder) ... Tied for the team lead with nine tackles against Washington State ... Had one tackle vs. Cal ... Made nine stops, 0.5 for loss, against Arizona State ... Made six tackles in a start at Utah ... Had three stops against Colorado ... Started at Oregon, but was not credited with a tackle ... Totaled seven tackles in a start against Illinois.

**2010** - Saw action in nine games off the bench, on defense and special teams ... Made one tackle for loss in opener at Kansas State ... Five tackles while playing in nickel package versus Houston ... Played most of the game at Texas in nickel package and made a career-best seven tackles ... Also recovered a Longhorn fumble to set up UCLA's first touchdown of the contest ... Suffered a slight shoulder separation in win over WSU ... Did not play at Cal ... Two stops at Oregon ... Did not suit up versus Arizona or Oregon State due to a head injury suffered in practice ... Returned to action at Washington ... Played defense and special teams at Arizona State and made three tackles and blocked a first quarter punt which set up a field goal ... One stop versus USC.

**2009** - Saw action in six games at defensive back and on special teams ... Appeared on special teams in opener against San Diego St., but did not record a tackle ... Two tackles at Tennessee ... Saw action on special teams against Kansas State ... Saw limited action at Arizona ... Two tackles at Washington St. ... Saw limited action against Arizona State.

**HIGH SCHOOL** - Lettered three seasons as a kick returner, running back, defensive back, wide receiver and fullback at Punahou HS in Honolulu for coach Kale Ale ...... SuperPrep All-Far West No. 69 prospect ... Scout.com West Hot 150 (No. 92) ... Earned three stars from scout.com and rivals.com ... Ranked No. 22 nationally among all-purpose backs by rivals.com ... Rated No. 26 tailback by Tom

# **RETURNING BRUINS**

Lemming ... Rated No. 37 running back by scout.com ... Rated No. 39 running back by ESPNU ... Ranked No. 3 player in Hawaii by rivals.com ... Tacoma News-Tribune Western 100 ... Rated No. 4 player in Hawaii by scout.com ... PrepStar All-West Region selection ... Earned All-State honors from Honolulu Advertiser as an all-purpose performer ... As a senior, he amassed 1,840 all-purpose yards and scored 19 touchdowns ... Rushed for 599 yards and 10 touchdowns ... Made 63 receptions for 725 yards and eight scores ... Helped lead Punahou to the state title ... Team captain ... He was named Offensive Player of the Year and first-team all-state and all-conference ... As a junior, he totaled 15 touchdowns and racked up 1,430 all-purpose yards while averaging 5.1 yards per carry and 9.2 yards per catch ... He served as team captain and was selected first-team all-state and all-conference ... As a sophomore, he had 1,120 all-purpose yards and scored 11 touchdowns while earning first-team all-conference and second-team all-state honors ... Also earned four letters in basketball for coaches Greg Tacon and Dan Hale ... Averaged 11 points and four steals per game as a senior ... Was a first-team all-conference pick and an honorable mention all-state performer in hoops as a junior ... Lettered in the sprint events for track coach Mike Pavich as a sophomore.

**PERSONAL** - Full Name: Dalton Ishmael Hilliard ... Born: August 1, 1990 in Chicago, IL ... Parents: Larry and Amalia Hilliard ... Has a brother, Kamden, and a sister, Paige ... Scored three touchdowns, totaled 280 all-purpose yards, including a 70-yard interception return, in a state semi-final playoff game performance he dedicated to his mom, which he lists as his biggest athletic thrill to date ... Lists running back Ernie Davis as the famous athlete he admires the most ... Hobbies include drawing, football and music ... Relative Keith Jackson has played in the NFL for the Green Bay Packers ... His mom played in the women's professional football league ... Dad is a former high school football All-American ... Named to the Athletics Director's Honor Roll in Winter 2012 ... Sociology major.

#### Career Highs

Tackles - 9 vs. Washington State, 2011 Tackles for loss - 1.0 at Kansas State, 2010

#### **TACKLE STATISTICS - D. HILLIARD**

				-	
Year	TT	T-AT	Sacks	TFL	INT (Td)
2009	4	2-2	0.0-0	0.0-0	0
2010	22	16-6	0.0-0	1.0-2	0
2011	50	32-18	0.0-0	1.0-2	0
Totals	76	50-26	0.0-0	2.0-4	0



### **#33 Ryan Hofmeister**

Inside Linebacker RS-So./6-0/225 Riverside, CA/Vista Murrieta/Riverside CC

**UCLA** - Ryan enrolled at UCLA for the 2011 Spring Quarter and participated in spring practice ... Figures to add depth at a linebacker position ... Spent the 2010 season at Riverside City College.

 ${\bf 2011}$  - Did not see action in his first year in the program and has three seasons of eligibility remaining.

**2010 (RIVERSIDE CITY COLLEGE)** Earned conference Defensive Player of the Year honors at Riverside City College ... RCC finished 10-1, captured the East Central Conference championship and won the Central Conference Bowl over L.A. Harbor College ... Played for coach Tom Craft ... Member of the SuperPrep JUCO 100 (No. 86) ... Earned three stars from rivals.com ... Led the team with 137 tackles in 2010, including 1.5 sacks and 10 tackles for loss ... Recorded three pass breakups, forced one fumble and blocked one kick.

**HIGH SCHOOL** - As a senior in 2009, he made 126 tackles, including nine sacks for a Vista Murrieta HS team (Murrieta, CA) which went 13-1 under coach Coley Candaele ... Helped lead his squad to the CIF-Southern Section finals, a first for his school ... Totaled 24 tackles and two sacks in the semifinal game against Norco ... Named 2009All-Valley Defensive Player of the Year ... Selected 2009All-CIF Southern Section Inland Division ... Made 96 tackles as a junior ... Team won three straight league titles ... Also earned two letter as a track sprinter.

**PERSONAL** - Full Name: Ryan Douglas Hofmeister ... Born July 16, 1992 in Long Beach, CA ... Parents: Steven (deceased) and Catherine Hofmeister ... Has one sister, Lauren ... Hobbies include drawing, off-roading, motocross and fishing ... Athletic Director's Honor Roll Spring 2011, Fall 2011 ... Geography/Environmental Studies major.



### **#43 Damien Holmes**

Outside Linebacker RS-Sr./6-2/250 Grand Terrace, CA/Colton HS

**UCLA** - Damien shifted to an outside linebacker position this past spring ... He has 20 starts over the past two seasons as a defensive end.

**2011** - Starter in all 14 games ... Tied for second on the team with 6.0 tackles for loss ... Made three tackles, 1.5 for loss at Houston ... Had five tackles against Texas and two at Oregon State ... Three stops at Stanford ... Recorded a sack vs. Washington State ... Three tackles vs. Arizona State ... Made six tackles at Utah, 1.5 for loss ... Notched three tackles 1.0 for loss, vs. Colorado and had two pass defenses ... One tackle at USC ... Two stops at Oregon ... Two tackles, one for loss, vs. Illinois.

**2010** - Saw action in all 12 games with six starts (including last four games of season) ... Finished second among the linemen, ninth overall on team, in tackles with 28 ... Made first career start at Kansas State and recorded a career-high six tackles, including 1.0 sacks ... Had two stops against Stanford ... Came off the bench versus Houston and recovered a fumble ... Played at Texas, but was not credited with a tackle ... Made one stop versus WSU ... Totaled four tackles at California ... Came off the bench against Arizona and made five tackles ... Returned to starting lineup versus Oregon State and had three tackles ... One assist at Washington ... Two stops at Arizona State ... Four tackles against USC.

**2009** - Saw action in a reserve role in all 13 games ... Made 11 tackles, including 0.5 sacks and 3.0 tackles for loss ... Earned second-team Pac-10 All-Academic honors ... Made one tackle assist in opener against San Diego St. ... One stop at Tennessee ... Four tackles against Kansas St. ... One tackle against Oregon, Cal and Arizona ... Two tackles versus Arizona St. ... Did not receive credit for a tackle in games at USC or in bowl win over Temple.

**2008** - Did not see game action in his first season in the program and has one year of eligibility remaining ... Defensive co-winner of UCLA's Charles Pike Memorial Award for Outstanding Scout Team Player.

**HIGH SCHOOL** - Lettered three seasons at Colton HS in Colton, CA for coach Harold Strauss ... Played tight end, defensive end and fullback ... PrepStar All-American ... Four stars from scout.com ... Rated No. 6 nationally at defensive end by scout. com ... Four stars from rivals.com ... All-State third team by Cal-Hi Sports ... As a senior, he was named CIF-Southern Section Central Division Defensive Player of the Year ... Named to 2008 Offense-Defense All-American Bowl team ... Selected to 2008 Southern California All-Star Bowl team ... Defensive MVP of San Andreas League ... Cal-Hi Sports third-team All-State ... National Football Foundation All-San Bernardino County team ... First-team All-San Bernardino Area defensive selection by *Riverside Press-Enterprise* ... Made 99 tackles, including 17.0 sacks as a senior ... As a junior, he recorded 72 tackles, 14 sacks and two fumble recoveries ... First-team All-CIF Southern Section defense and offense ... Defensive MVP of San Andreas League ... First-team All-San Bernardino Area selection by *Press-Enterprise* ... Lettered two seasons in basketball (2004-06) for coach Peter Goldkorn ... Lettered in track and field (shot, discus) for one (2006) year.

**PERSONAL** - Full Name: Damien Edward Holmes ... Born: October 12, 1990 in Redlands, CA ... Parents: Edward Holmes and Diane Galvez ... Has two sisters, Amber and Briana, and two brothers, Daniel and Dillon ... Lists biggest thrill in sports as ending a 25-plus year drought at his high school by advancing to CIF semi-finals in 2007 ... Lists former NFL star Michael Strahan as the athlete he admires the most ... Hobbies include spending time with family and friends, playing basketball, going to the beach, and playing ping-pong ... Relative Vic Salazar also attended UCLA ... Director's Honor Roll in Fall 2008 and Spring 2009 ... Sociology major.

#### **Career Highs**

Tackles - 6 at Kansas State, 2010 Sacks - 1.0 at Kansas State, 2010 Tackles for loss - 1.5 multiple times, last at Utah, 2011

#### **TACKLE STATISTICS - D. HOLMES**

Year	TT	T-AT	Sacks	TFL	INT (Td)
2009	11	5-6	0.5-6	3.0-10	0
2010	28	16-12	1.0-5	1.0-5	0
2011	32	20-12	1.0-2	6.0-11	0
Totals	71	41-30	2.5-13	10.0-26	0
					0



### **#17 Brett Hundley**

Quarterback RS-Fr./6-3/223 Chandler, AZ/Chandler HS

**UCLA** - Brett performed well in his second spring practice and will be in the thick of the quarterback competition in the fall ... He graduated early from high school and enrolled in 2011 Winter Quarter ... A dual threat, multi-faceted quarterback, Hundley also participated in 2011 spring practice.

 ${\bf 2011}$  - Did not see action in his first year in the program and has four seasons of eligibility remaining ... Earned the Coach Ed Kezirian "Coach K" team award for Academic and Athletic Balance.

HIGH SCHOOL - Played football for coach Jim Ewan at Chandler, AZ HS ... Member of the SuperPrep Elite 50 (No. 22) ... SuperPrep All-American (No. 3 qb) ... SuperPrep Farwest Offensive Player of the Year ... Played in the UnderArmour All-Star game, throwing a 58-yard scoring pass ... Rated as the No. 3 quarterback nationally by scout.com and SuperPrep ... Rated No. 39 national prospect by scout. com ... Member of rivals100 - No. 72 ... Rated No. 94 national prospect by Tom Lemming ... Ranked as No. 6 quarterback and No. 107 among all players by ESPN. com ... Rated nation's No. 5 dual-threat guarterback by rivals.com ... Earned five stars from scout.com and four stars from rivals.com and ESPN.com ... First UCLA quarterback recruit ever to earn five-star ranking ... Member of the PrepStar Dream Team (No. 123 prospect) ... Rated No. 4 player in Arizona by rivals.com ... Member of Tacoma News-Tribune Western 100 ... Member of Long Beach Press-Telegram Bestin-the-West ... As a senior, completed 139 of 225 passes (62%) for 2,348 yards, 20 touchdowns and two interceptions ... Also led the team in rushing with 856 yards (7.0 avg.) and nine touchdowns ... Named to Scout's 24-7Football.com All-5A1 team ... Won the passing competition at the UnderArmour All-American Game Skills Challenge ... As a junior, completed 107 of 170 passing attempts (63%) for 1,517 yards, 16 touchdowns and two interceptions ... Rushed for 1,208 yards and 12 touchdowns ... Named Arizona's Gatorade Player of the Year in 2009.

**PERSONAL** - Full Name: Brett Hundley ... Born: June 15, 1993 in Arizona ... Parents: Brett, Sr. and April Hundley ... Dad played football (lettered at running back in 1986) at the University of Arizona ... Has an uncle who played quarterback at Wichita State ... Has two older sisters, Tatum and Paris ... Lists NFL quarterback Donovan McNabb as the famous athlete he admires ... Athletic Director's Honor Roll in Winter 2011 ... Undeclared major.



**UCLA** - Kody is one of several young offensive linemen who will look to make an impression on the new coaching staff during practices.

**2011** - Did not see game action, serving as a backup lineman during the season.

**2010** - Did not see game action in his first year in the program and has three years of eligibility remaining.

HIGH SCHOOL - Played four seasons at Scottsdale, AZ Saguaro HS for coach John Sanders as an offensive guard/tackle and defensive end ... SuperPrep All-American (No. 30 offensive lineman) ... Ranked No. 33 offensive tackle by rivals.com ... Rated No. 34 offensive tackle by scout.com ... Rated No. 43 offensive tackle by ESPN.com ... No. 3 player in Arizona (rivals.com) and No. 5 (SuperPrep/scout.com) ... No. 78 player in the West (scout.com) ... Four stars from rivals.com and three stars from scout.com ... PrepStar All-Region ... Member of *Tacoma News-Tribune* Western 100 ... Played on three-straight 4A-1 State Championship teams (2006-07-08) ... His team lost in the State semifinals as a senior ... Team set a State 4A record with 38-game winning streak ... National Football Foundation AZ Scholar Athlete ... Nominated for the Red Zone Player of the Year award ... Team captain and Most Valuable Player as a senior ... Named All-Arizona ... First team 4-A All-State ... First-team All-Region ... First-team All-NE Valley ... Chosen to play on the first-ever Team USA v. the World game, a pre-Pro Bowl event in Jan. of 2010.

**PERSONAL** - Full Name: Kody Alexander Innes ... Born: October 15, 1991 in La Jolla, CA... Parents: Kahle and Jane Innes ... Has a sister, Kira ... Lists his biggest thrill in sports as winning three consecutive State Championships and beating his school rivals, 21-0, during the regular season and 38-0 in the State championship game ... Lists Pat Tillman as the athlete he admires the most ... Hobbies include playing video games ... Has an interest in a career in medicine ... Named to the Athletics Director's Honor Roll in Winter 2012 ... Pre-Psychology major.



### **#6 Jordon James**

F Receiver RS-So./5-8/193 Corona, CA/Corona HS

**UCLA** - Jordon is an exciting back, with big-play potential, who is working to become a more consistent performer ... Will carry the ball and be utilized as a receiver and return man.

**2011** - Appeared in 14 games, with three starts at f-back ... Carried the ball in 10 games ... Had his best performance of the season with 29 yards on three carries and a touchdown at Oregon State ... Rushed for 15 yards against Colorado on two carries ... Had several big pass receptions, including one for 40 yards against Texas, one for 21 at Stanford and one for 29 against USC.

**2010** - Did not see game action in his first year in the program and has three years of eligibility remaining ... Offensive winner of UCLA's Charles Pike Memorial Award for Outstanding Scout Team Player.

HIGH SCHOOL - Played four seasons at Corona (CA) HS ... Tom Lemming All-American (No. 23 nationally) ... Rated No. 3 tailback by Tom Lemming / Max Preps ... Member of ESPN 150 (No. 38) ... Rated No. 5 running back by ESPN.com ... Ranked No. 63 national prospect and No. 11 running back by scout.com ... Rated No. 109 national prospect and No. 8 running back by rivals.com ... SuperPrep All-American (No. 11 running back) ... Rated No. 9 player in California by scout.com and No. 15 by rivals.com ... Rated No. 10 player in CA/NV/HI region by SuperPrep ... Rated No. 14 player in the West by scout.com ... Member of Tacoma News-Tribune Western 100 ... Long Beach Press-Telegram Best in the West first-team selection ... Earned four stars from rivals.com and scout.com ... PrepStar Dream Team selection (No. 87 national prospect) ... Rushed for 1,197 yards on 171 carries in his senior season ... Totaled almost 3,700 yards rushing and 35 touchdowns in his three-year varsity career ... Also caught seven passes for touchdowns in his career ... Played in the 2010 Under Armour All-America game ... Three-time first-team all-league ... Team MVP as a senior and junior ... Named team Offensive Player of the Year as a sophomore ... Also participated two seasons in baseball and track and field.

**PERSONAL** - Full Name: Jordon Edward James ... Born: September 18, 1991 in Orange, CA ... Parents: Elgin and Tonia James ... Has a younger brother, Drew ... Lists his biggest thrill in sports as just being able to play football each day ... Lists NFL running back Reggie Bush as the athlete he admires the most ... Has a black belt in Taekwondo ... Regional award winner for National Alliance African-American Athletes ... Hobbies include playing video games ... Pre-History major.

#### **Career Highs**

Rushing Attempts: 3 at Oregon State, 2011; vs. Washington State, 2011 Rushing Yards: 29 at Oregon State, 2011 Receptions: 2 vs. Washington State, 2011 Receiving Yards: 40 vs. Texas, 2011

#### **RUSHING STATISTICS - J. JAMES**

Year	тсв	Yds	YL	Net	Avg	TD	Lg
2011	20	68	14	54	2.7	1	14
RECEI	VING ST	ATISTI	CS - J. JA	MES			
Year	No	Yds	Avg.	TD	LG		
2011	7	122	17.4	0	40		



### **#8 Anthony Jefferson**

Defensive Corner RS-So./6-1/184 Los Angeles, CA/Cathedral HS

**UCLA** - Anthony is an exciting athlete, who has impressed the coaches when he has been healthy ... Looks ready to become a contributor this season.

 ${\bf 2011}$  - Did not see game action due to injury and has three seasons of eligibility remaining.

**2010** - Saw action in three games in the secondary and on special teams before getting injured (broken left foot) at California ... Sat out the remainder of the season and was granted a substitute season of eligibility.

HIGH SCHOOL - Played three seasons at Los Angeles, CA Cathedral HS for coach Kevin Pearson ... No. 170 national prospect and No. 14 athlete by rivals.com ... No. 164 national prospect and No. 15 cornerback by scout.com ...PrepStar All-American ...SuperPrepAll-American (No. 36 wr) ...Tom LemmingAll-American (No. 240 national prospect at wr) ... No. 24 player in California by scout.com and No. 27 by rivals.com ... No. 25 player in CA/NV/HI region by SuperPrep ... No. 32 player in West by scout.com ... *Tacoma News-Tribune* Western 100 ...*Long Beach Press-Telegram* Best in the West honorable mention ... Four stars from scout.com and rivals.com

... GoldenStatePreps.com All-State first team and All-SoCal first team ... CIF-SS All-Northwest Division ... As a senior, he led his team to a 11-2 record ... Made 42 tackles and two interceptions on defense and had 63 catches for 1,286 yards and 15 touchdowns on offense ... CIF-SS Northwest Division as a junior.

**PERSONAL** - Full Name:Anthony Jefferson, Jr. ... Born: May 11, 1992 ... Parents: Anthony Jefferson, Sr. and Alyce Carter ... Has a brother, Skylon, and a sister, Taylor ... Hobbies include watching movies ... History major.



**UCLA** - Had an impressive performance in spring practice ... Will compete for playing time at the wide receiver position ... Possesses good size and speed ... Has the experience to become a factor.

2011 - Saw very limited game action (ASU) as he recovered from injury (ankle).

 ${\bf 2010}$  - Appeared in eight games with one start, against Arizona ... Made first two receptions (25 yds) of his career against Washington State ...Added an II-yard grab at Cal ... Made his first career start against Arizona and made two catches (21) before suffering a left ankle fracture that sidelined him for the balance of the season.

**2009** - Appeared in two games ... Saw limited action in the opener against San Diego State ... On the field for 14 snaps in the game at Washington State.

 ${\bf 2008}$  - Did not see game action in his first season in the program and has one season of eligibility remaining.

**HIGH SCHOOL** - Lettered three seasons at Venice, CA HS for coach Angelo Gasca ... Earned four stars from rivals.com ... Rated No. 33 wide receiver nationally by rivals.com ... Earned three stars from scout.com ... Made 50 catches for over 900 yards and 14 touchdowns as a senior ... Caught 24 balls as a junior for 613 yards and six touchdowns ... Also lettered in track and field (100m, 200m and relay).

**PERSONAL** - Full Name: Jerry Crossley Johnson, Jr. ... Born: August 1, 1990 in Inglewood, CA ... Parents: J.C. and Angela Johnson ... Has one sister, Jessica and one brother, Justin ... Lists his biggest thrill in sports to date as making a game-changing catch against Oaks Christian HS ... Lists NFL receiver Marques Colston as the athlete he admires the most ... Hobbies include writing and playing football and basketball ... Interested in becoming a lawyer ... History major.

#### Career Highs

Receptions - 2 vs.Arizona, 2010; vs.Washington State, 2010 Receiving Yards - 25 vs.Washington State, 2010

Year	No	Yds	Avg	TD	Lg
2009	0	0	0.0	0	0
2010	5	57	11.4	0	13
2011	0	0	0.0	0	0
Totals	5	57	11.4	0	13



# **#56 Datone Jones**

Defensive End RS-Sr./6-4/275 Compton, CA/Compton HS

**UCLA** - Talented player who possesses the ability to be a disruptive force in opposing backfields ... Played both end and tackle during the 2011 season.

**2011** - Started all 14 games ... Topped the team with 6.5 tackles for loss and 3.0 sacks ... Led all linemen with 41 tackles ... Named to Hendricks Award watch list ... Had two tackles at Houston ... Three stops vs. San Jose State ... Notched one tackle for loss against Texas ... Four stops, including one sack, vs. Washington State ... Five tackles, 0.5 for loss, at Arizona ... Matched his career-best with six tackles versus Cal and added a career-high two sacks ... Had three tackles at Utah and vs. Arizona State ... Three stops, 1.0 for loss, vs. Colorado ... Tallied three tackles at USC ... Had six tackles at Oregon, 1.0 for loss ... Two tackles against Illinois.

 ${\bf 2010}$  - Sidelined by a fractured right foot during Fall Camp (Aug. 10) ... Sat out the entire season ... Was listed on the pre-season Watch List for the Hendricks Award.

**2009** - Starter in all 13 games ...Third on team with 4.0 sacks and T-22nd in Pac-10 and fourth on team with his 11.0 tackles for loss (12th in Pac-10) ... Earned Sophomore All-America honorable mention from collegefootballnews.com ... Had one tackle assist and broke up two passes against SDSU ... Three stops at Tennessee, 1.0 for loss ... Four tackles, a sack and a second tackle for loss, against Kansas St. ... Credited with three tackles, including a sack on which he forced a fumble at Stanford ... Two tackles, 0.5 for loss, versus Oregon ... Registered two tackle assists, both for loss (1.0 total) against Cal ... Three tackles at Arizona, one for loss ... Forced and recovered a fumble on the first play of the second half ... Three tackles, 0.5 for loss, at Oregon St. ... Two tackles, including a five-yard sack, against Washington ... Three tackles at Washington State, one for loss ... One tackle for loss against Arizona St. ... Credited with three tackles, including a seven-yard sack, in bowl win over Temple.

**2008** - Appeared in 10 games with two starts (Cal, Oregon St.) ... Finished with 15 tackles ... Two tackles versus Stanford ... Made first career start at Cal and was credited with six tackles, four solos ... Started against Oregon St. and made four stops ... Had one tackle off bench at Washington ... One tackle against USC ... Named to rivals.com All-Pac-10 Freshman team.

HIGH SCHOOL - Played football for coach Calvin Bryant at Compton (CA) HS ... Ranked No. 15 defensive end nationally by ESPN ... Earned four stars from rivals.com ... Earned four stars from scout.com ... SuperPrep All-American ... Named All-State second team by Cal-Hi Sports ... *Long Beach Press-Telegram* Dream Team member ... Moore League co-Defensive Player of the Year ... As a senior, he made 91 tackles, seven sacks, two fumble recoveries, nine hurries and three pass deflections ... As a junior, he recorded 60 tackles, including four sacks.

**PERSONAL** - Full Name: Datone Wayne Jones ... Born: July 24, 1990 in Los Angeles, CA ... Parents: Anthony Jones and Shondra Hall ... Has one brother and four sisters ... Lists former NFL star Michael Strahan as the athlete he admires the most ... His biggest thrill in sports was his first-ever sack in a varsity high school football game... Director's Honor Roll in Winter 2009 and Spring 2009 ... History major.

#### **Career Highs**

Tackles - 6 at Oregon, 2011; vs. Cal, 2011; at Cal, 2008 Tackles for loss - 2.0 vs. Cal, 2011; vs. Kansas State, 2009 Sacks - 2.0 vs. Cal, 2011

TACKL					
Year	TT	T-AT	Sacks	TFL	INT (Td)
2008	15	9-6	0.0-0	0.0-0	0
2009	30	12-18	4.0-28	11.0-50	0
2011	41	23-18	3.0-7	6.5-16	0
Totals	86	44-42	7.0-35	17.5-66	0

	#28 N
	Running E Jr./6-0/2
1.	Agoura Hi

#28 Malcolm Jones
Running Back Jr./6-0/220 Agoura Hills, CA/Oaks Christian HS

 ${\rm UCLA}$  - Malcolm gained valuable experience in his first two seasons in the program ... Will compete for a larger role in 2012 ... Also a solid contributor on special teams.

**2011** - Appeared in 12 games as a reserve running back and on special teams ... Named first-team Pac-12 All-Academic ... Had one carry at Houston (6) ... Carried nine times for 38 yards at Oregon State ... Had seven yards on one rush at Stanford ... Had five carries for 13 yards and his first touchdown (one-yard run) against Colorado ... Ran twice for nine yards at Oregon.

**2010** - Saw action in 11 games off the bench ... Made his debut in opener at Kansas State ... Ran for 12 yards on his first career carry and finished with 20 yards on three attempts against the Wildcats ... Rushed for a career-best 52 yards on seven carries (long 20) against Stanford .... 29 yards on 12 carries versus Houston ... Carried five times for 12 yards -- all on an eight-plus minute drive in the fourth quarter, at Texas ... Rushed twice for four yards versus Washington State ... Had one carry (2) at Ca1 ... Totaled 31 yards on 10 carries at Oregon, long of 21 ... Played a handful of snaps against Arizona ... Rushed for 29 yards on six carries in the second half of the Oregon State game and converted on a fourth down run on UCLA's third-quarter touchdown ... Carried four times (10) at Washington ... Netted two yards on two carries at Arizona State ... Carried three times (5) against USC.

HIGH SCHOOL - Played four seasons at Oaks Christian HS in Westlake Village, CA for coach Bill Redell ... Gatorade National HS Player of the Year (UCLA's first in football) ... Parade Magazine All-American ... USA Today second-team selection ... SuperPrep Elite 50 (No. 34) ... PrepStar Dream Team selection (No. 7 national prospect) ... MaxPreps first-team All-American ... EA Sports first-team All-American ... Ranked No. 17 national prospect and No. 3 rb by scout.com ... Tom Lemming All-American (No. 40 player nationally) ... Rated No. 3 athlete (Tom Lemming/Max Preps) ... Rated No. 87 national prospect and No. 9 athlete by rivals.com ... SuperPrep All-American (No. 7 rb) ... Rated No. 3 player in California by scout.com and No. 12 by rivals.com ... Scout.com's No. 4 player in West ... SuperPrep's No. 4 player in CA/NV/HI region ... Member of Sporting News Top 100 (No. 28) and ESPN 150 (No. 69) ... Rated No. 8 rb by ESPN.com ... Member of Tacoma News-Tribune Western 100

... GoldenStatePreps.com California Player of the Year ... Long Beach Press-Telegram Best in the West first team ... CIF-SS Northwest Division Defensive Player of the Year ...As a senior, he rushed for 2,477 yards on 236 carries and scored 45 touchdowns, 14 in playoff games, while leading team to 14-1 record ... Ran for 383 yards and four touchdowns in his final prep contest ... Made 70 tackles, three interceptions and two sacks ... Completed his career with 6,280 rushing yards and 113 touchdowns, eighth-highest mark in state history ... *LA. Daily News* Player of the Year .. Named to *LA. Times* All-Star team ... Team went 53-4 in his four seasons; won three Southern Section championships, one CIF Div. III Bowl championship ('06) ... Earned five stars from scout.com and four stars from rivals.com ... Played in the U.S.ArmyAll-America Game ... CIF-SS Northwest Division Offensive Player of the Year as a junior.

**PERSONAL** - Full Name: Malcolm Taylor Jones ... Born: August 2, 1992 in Naperville, IL ... Parents: Marshall and Angela Jones ... Has two brothers, Marshall (played football at USC) and Marcus, and one sister, Shelly ... Lists his biggest thrill in sports as winning the Gatorade National Player of the Year Award and having American League MVP Joe Mauer of the Minnesota Twins walk into his class to present him with the award ... Lists NFL running back Adrian Peterson as the athlete he admires the most ... Hobbies include playing video games and cooking ...Athletic Director's Honor Roll in Winter 2011 ... Pre-Business/Economics major.

### Career Highs

Rushing Yards - 52 vs. Stanford, 2010 Rushing Attempts - 12 vs. Houston, 2010 Rushing Touchdowns - 1 vs. Colorado, 2011

RUSHING STATISTICS - M. JONES											
Year	ТСВ	Yds	YL	Net	Avg	TD	Lg				
2010	55	215	15	200	3.6	0	21				
2011	25	103	0	103	4.1	1	9				
Totals	80	318	15	303	3.8	I	21				
RECEIV	RECEIVING STATISTICS - M. JONES										
Year	No	Yds	Avg	TD	Lg						
2010	2	17	8.5	0	IŌ						
2011	0	0	0.0	0	0						



# **#6 Eric Kendricks**

Inside Linebacker RS-So./6-0/230 Fresno, CA/Hoover HS

**UCLA** - Eric had an impressive first season on the field in 2011 ...Will contend for a starting spot at inside linebacker in 2012.

**2011** - Saw action in all 14 games and started the final three contests ... Ranked second on team in tackles (76), tied for second with 2.0 sacks and tied for fourth with 4.5 tackles for loss ... Named an honorable mention Freshman All-American by collegefootballnews.com ... Named to honorable mention Pac-12 All-Academic team ... Earned John Boncheff Jr. Memorial team award for Rookie of the Year ... Made two tackles at Houston ... Led team with seven stops vs. San Jose State, one sack ... Four tackles v.Texas ... Seven tackles at Oregon State ... Six stops at Stanford ... Made eight tackles vs. Cal, one for loss ... Three tackles at Utah ... Tied for team lead with five tackles v. Colorado, one sack ... Made seven tackles in first start at USC ... Five tackles at Oregon ... Tied for team lead with career-best 10 tackles vs. Illinois, 0.5 for loss.

**2010** - Did not see game action in his first year in the program and has three years of eligibility remaining ... Defensive winner of UCLA's Charles Pike Memorial Award for Outstanding Scout Team Player.

**HIGH SCHOOL** - Earned three letters at Fresno, CA Herbert Hoover HS for coach Pat Plummer ... Saw action at linebacker, quarterback, running back, kicker and punter ... Rated No. 42 middle linebacker nationally by scout.com ... Rated No. 46 outside linebacker by ESPN.com ... Ranked No. 60 among outside linebackers by rivals.com ... Rated No. 88 player in California by scout.com and No. 92 by rivals. com ... Earned three stars from scout.com and rivals.com ... PrepStar All-Region selection ... GoldenStatePreps.com All-State third team and All-NorCal first team ... Served as team captain his junior and senior seasons ...As a senior, he registered 117 tackles and two interceptions ... Scored 14 touchdowns on offense ... Named first-team all-league defense by the *Fresno Bee* ...As a junior, he was credited with 85 tackles and two sacks ... Named first-team all-league defense ... He scored 10 touchdowns on offense ... Also earned multiple letters in basketball (team captain and first-team all-league in '09) for coach Nick French and baseball (first-team all-league in '09 and '10) for coach Sam Flores ... Named 2010 male Tri-Athlete of the Year at his school.

**PERSONAL** - Full Name: Eric-Nathan M. Kendricks ... Born: February 29, 1992 in Clovis, CA ... He is a "leap year" baby ... Parents: Horace (Marv) Kendricks and Yvonne Thagon ... Dad is a former Bruin football player (led UCLA in rushing in 1970 and 1971) who went on to play in the Canadian Football League ... Has a brother, Mychal (a former linebacker at Cal, now in the NFL, who intercepted a pass against the Bruins in 2009 and returned it for a touchdown), and a sister, Danielle ... Lists his biggest thrill in sports as going to the Division 3 Championship game with his HS basketball team as a senior ... Lists former NFL standout Deion Sanders as the athlete he admires the most ... Hobbies include all sports, being with friends, golf and going to the movies ... Interested in a Economics major and a career in the business world ... Named to the Athletics Director's Honor Roll in Fall 2011 and Winter 2012 ... Pre-Political Science major.

#### Career Highs

Tackles - 10 vs. Illinois, 2011 Tackles for loss - 1.0, four times, last vs. Colorado, 2011 Sacks - 1.0 vs. Colorado, 2011; vs. San Jose State, 2011

#### **TACKLE STATISTICS - E. KENDRICKS**

Year	TT	T-AT	Sacks	TFL	INT (Td)
2011	76	52-24	2.0-9	4.5-16	0



### **#42 Patrick Larimore**

Inside Linebacker RS-Sr./6-2/250 Santa Clarita, CA/Hart HS

**UCLA** - Patrick was voted a team captain for 2011 and led the squad in tackles ... Will compete for a starting spot at inside linebacker.

**2011** - Starter in all 13 games he played in and was named the Defensive MVP of the team ... Led the squad with 81 tackles (17th in Pac-12) ... Earned Red Sanders team award for Most Valuable Defensive Player ... Earned the N.N. Sugarman Memorial team award for Best Leadership on Defense ... Had nine tackles at Houston, one forced fumble ... Three tackles against San Jose State ... Made a team-high nine tackles against Texas ... Six stops, one for loss, at Oregon State ... Tallied six tackles at Utah ... Made four stops vs. Colorado ... Tied for team lead with eight tackles at USC, including one sack ... Six tackles at Oregon, had a fumble recovery and an interception return for a score ... Sat out the bowl game after undergoing thumb surgery in December.

**2010** - Appeared in seven games, all starts ... Fifth on the team in tackles ... His 6.0 tackle per game average was fourth on team ... Third on team in tackles for loss (5.0) ... Led team with three forced fumbles ... Made first career start (mlb) at Kansas State and totaled seven tackles, a sack, a second tackle for loss, and one forced fumble ... Five stops versus Stanford ... Led team with a career-best 12 tackles (10 solos) against Houston; added three tackles for loss, forced a fumble and broke up two passes ... Named Nagurski National Defensive Player of the Week and Pac-10 Player of the Week for his efforts against the Cougars ... Made three tackles and recovered a fumble at Texas ... Credited with three stops against Washington State ... Made nine tackles and forced a fumble at Cal ... Totaled three tackles at Oregon before being sidelined by a dislocated left shoulder ... Did not play the balance of the season and had surgery to repair tears in his labrum on Nov. 24 ... Defensive winner of UCLA's Captain Don Brown Memorial Award for Most Improved Player.

 ${\bf 2009}$  - Appeared in 11 games on special teams (kickoff, kickoff return, punt, punt return) ... Credited with two tackles ... Made one stop at Tennessee ... Recorded one tackle at Oregon State.

**2008** - Did not see game action in his first season in the program and has one season of eligibility remaining.

**HIGH SCHOOL** - Played football at Hart High School in Newhall, CA for coach Mike Herrington ... PrepStar All-Region selection ... Named All-State second-team by Cal-Hi Sports ... Named to *LA. Times* All-Star team and *LA. Daily News* All-Area team ... Earned three stars from rivals.com ... Rated No. 18 nationally and No. 2 in California at middle linebacker by scout.com ... Named to CIF Southern Section Northern Division team ... *Cal-Hi Sports* All-State second team ... Named team's Defensive Player of the Year as both a senior and junior ...As a senior, he made 117 tackles, including three sacks, despite missing three games due to injury ... Recorded a school-record 138 tackles as a junior, including two sacks.

**PERSONAL** - Full Name: Patrick Bryan Larimore ... Born: February 27, 1990 in Burbank, CA ... Parents: Bryan and Patti Larimore ... Has one sister, Katie ... Lists NFL star Ray Lewis as the athlete he admires the most ... Hobbies include training, music and video games ... Relative Robert Dickmann played baseball at Pepperdine ... Interested in a career in business ... Director's Honor Roll in Fall 2008, Fall 2009, Fall 2011 ... Political Science major.

### **Career Highs**

Tackles - 12 vs. Houston, 2010 Tackles for loss - 3.0 vs. Houston, 2010 Sacks - 1.0 at USC, 2011; at Kansas State, 2010

### TACKLE STATISTICS - P. LARIMORE

Year	TT	T-AT	Sacks	TFL	INT (Td)				
2009	2	-	0.0-0	0.0-0	0				
2010	41	28-13	1.0-10	5.0-20	0				
2011	81	50-3 I	1.0-6	2.0-9	1(1)				
Totals	124	79-45	2.0-16	7.0-29	1(1)				



# #18 Jeff Locke

Punter RS-Sr./6-0/207 Glendale, AZ/Mountain Ridge HS

**UCLA** - One of the top kick specialists in the nation, Locke has done a great job as the Bruin punter and kickoff man the past three seasons ... His career punting average of 44.58 ranks No. 2 in UCLA history ... Possesses a strong and accurate leg.

**2011** - Ranked fifth in the Pac-12 and 12th in the nation in punting average (44.34) ... Named to the second-team All-Pac-12 Academic team for the third straight season ... Earned Tommy Prothro team award for Outstanding Special Teams Player ... Kicked the first field goals of his career against Texas (51, 49 yards) and added a season-long 70-yard punt ... Had five kickoffs for touchbacks against Cal and booted seven punts for a 44.3 average, placing three inside the five-yard line ... Put three of his punts inside the Arizona State 10-yard line ... Kicked to a 45.2 average against USC, with three punts inside the 20 and two inside the 10-yard line ... Placed three kicks inside the Illinois 15-yard line in the bowl game ... Had 21 kickoffs for touchbacks on the season.

 ${\bf 2010}$  - Named to the Watch List for the 2010 Ray Guy Award ... Ranked first in Pac-10 and fourth in NCAA in punting average ... His season average (45.84) ranked No. 2 on Bruin season lists ... UCLA led the nation in net punting (41.27) ... Earned third-team All-America acclaim from rivals.com ... Punter on the ESPN Academic All-District 8 team and the Pac-10 All-Academic first team ... Selected second-team All-Pac-10 for second straight season ... Fourteen kicks were touchbacks ... Locke averaged 45.7 yards on six kicks at Kansas State, three inside the 20 ... Averaged 68.6 on five kickoffs with one return ... Averaged 43.2 yards on four punts against Stanford, one inside the 20, two were returned for two yards ... Against Houston, he averaged 46.8 yards on four punts, one inside the 20 ... Two punts were returned (4 yds) ... Averaged 46.8 yards on four punts at Texas, one inside the 20 ... Averaged 68.3 yards on seven kickoffs, two touchbacks ... Averaged 48.0 yards on two punts, neither returned, versus Washington State ... Averaged 68.4 yards on eight kickoffs, two touchbacks ... At Cal, averaged 48.3 yards on a career-high nine punts (435 yards was also a career-best) ... Placed three punts inside the 20 and averaged 69.5 yards on two kickoffs ... Averaged 45.5 yards on four kicks, two inside the 20, at Oregon ... Averaged 67.3 yards on three kickoffs ... Against Arizona, averaged 44.2 yards on six punts, two inside the 20 ... In win over Oregon State, averaged 46.0 on four punts, two inside the 20 ... One of his kicks pinned the Beavers at their own two-yard line late in the game ... At Washington, he matched his career high with nine punts and averaged 44.3 yards per kick, two inside the 20 ... UW had 29 yards on six returns ...Averaged 44.8 yards on six punts at Arizona State, four return yards ... Averaged 47.2 yards on six punts versus USC, placing two inside the 20 ... Tri-winner of UCLA's Tommy Prothro Award for Outstanding Special Teams Player.

2009 - One of 10 semifinalists for the Ray Guy Award (the only freshman), presented to the nation's top punter ... Selected second-team All-Pac-10 by the league's coaches ... First-team Pac-10 All-Academic team selection ... Named freshman All-America by CollegeFootballNews.com ... Second-team Frosh All-America pick by Phil Steele Publications ... Named to The Sporting NewsAll-Freshman team ... Tri-winner of UCLA's Tommy Prothro Award for Outstanding Special Teams Player ... Averaged 43.63 yards per kick which ranked 16th in NCAA, second in Pac-10 ... Placed 20 of his 70 kicks inside the 20-yard line and had 12 kicks of 50 yards or more ... UCLA ranked 20th in NCAA, first in Pac-10 in net punting (37.76) ... Only 23 kicks were returned for 170 yards ... Produced 20 touchbacks, most in the Pac-10, on kickoffs ... Saw his first career action in opener against San Diego St. and averaged 38.8 yards on five kicks; just one was returned(3 yards) ... Also handled kickoff chores ... Averaged 47.0 yards on four punts at Tennessee; one was returned(6) ... Had a long punt of 64 yards and averaged 66.3 yards on six kickoffs, with three touchbacks ... Averaged 46.7 yards on three punts versus Kansas State; one returned(11) ... At Stanford, he averaged 47.8 yards on four punts with a return average of 2.8 yards ... He had three touchbacks on kickoffs ... Averaged 50.4 yards on seven punts against Oregon; three inside the 20 ... Two were returned(6) ... All three kickoffs reached the end zone ... Against Cal, he averaged 45.2 on six kicks with four inside the 20; two returned(10) ... He had four touchbacks on six kickoffs ... Punted six times for a 48.2 mark at Arizona, including an 81-yard boot ... His 81-yarder was UCLA's longest punt since 1995, when Chris Sailer sent a kick the same distance ... At Oregon St., he averaged 37.1 yards on seven kicks ... Had a 37.5 mark on two kicks against Washington ... Punted four times at Washington State for a 44.0 mark with no returns ... Averaged 40.4 yards on seven kicks against ASU ... Punted seven times at USC for a 44.0 average ... Sent eight punts an average of 40.8 yards in bowl win over Temple.

 ${\bf 2008}$  - Did not see action in his first season in the program and has one year of eligibility remaining.

HIGH SCHOOL - Lettered four seasons at Mountain Ridge HS in Glendale, AZ for coach Bobby Green ... Played wide receiver, punter and kicker ... Parade All-American ... EA Sports first-team All-American ... Ranked No. 1 kicker by ESPN ... Selected for Under Armour All-America Game ... Four stars from scout.com ... Ranked No. I nationally at punter by scout.com ... Three stars from rivals.com ... Rated No.2 kicker nationally by rivals.com ... As a senior, he was selected All-Arizona and first-team all-state ... Named second-team all-state as junior ... Team captain as senior ... Named 5A All-State as a kicker ... Set school records for most field goals in a season (11); longest punt (71 yards); longest field goal (63 yards, a state record) ... As a senior, he averaged 43.6 yards on 38 punts with 10 inside the 20-yard line ... Had 47 touchbacks on 54 kickoffs ... Converted 29 of 32 extra point attempts ... Made 11 of 20 field goals, long of 63 yards ... As a junior, he averaged 43.3 yards on 46 punts with nine inside the 20 ... 33 touchbacks on 40 kickoffs ... Converted all 13 PATs ... Made seven of 11 field goals, long of 43 yards ... Made 21 receptions for 295 yards and two touchdowns ... As a sophomore, he averaged 37 yards on 25 punts, with five inside the 20 ... 39 touchbacks on 59 kickoffs ... Made all 34 extra points ... Converted six of 14 field goals, long of 48 yards ... In his freshman season, he had 11 touchbacks on 70 kickoffs ... Made three of five field goal attempts (long of 41 yards) ... Earned three letters in soccer, as a defender, for coach Doug Evans ... Named All-Region in soccer his last three prep seasons ... As a junior, he was selected second-team All-State and Region Player of the Year.

**PERSONAL** - Full Name: Jeffrey Ryan Locke ... Born: September 27, 1989 in Frankfurt, Germany ... Parents: Bob and Boni Locke ... Has two brothers, Jason and Brian ... Lists NFL punter Daniel Sepulveda as the athlete he admires the most ... Hobbies include video games and hanging out with friends ... Athletic Director's Honor Roll in Fall 2008, Winter 2009, Spring 2009, Fall 2009, Winter 2010, Winter 2011, Spring 2011, Fall 2011, Winter 2012 ... Economics major.

PUNTING STATISTICS - J. LOCKE										
Year	No.	Yds	Avg	Lg	Tb	FC	120	50+	Blk	
2009	70	3,054	43.6	8	11	18	20	12	0	
2010	64	2,934	45.8	63	4	11	19	21	0	
2011	64	2,838	44.3	70	4	11	26	15	0	
Totals	198	8,826	44.6	81	19	40	65	48	0	



**UCLA** - Exciting young talent who showed great promise in practices last season and played well this past spring.

**2011** - Did not see game action in his first year in the program and has four seasons of eligibility remaining.

HIGH SCHOOL - Attended Crespi Carmelite High School in Encino, CA and played wide receiver for coaches Jon Mack, Jess Gardner and RusselWhite ... Member of PrepStar Dream Team (No. 97) ... Earned four stars from scout.com and rivals. com ... SuperPrep All-American ... Rated No. 28 receiver nationally by SuperPrep ... Ranked as No. 28 wide receiver in the nation by rivals.com and No. 44 by scout. com ... Rated as the No. 26 player in CA/HI/NV area by SuperPrep ... Rated No. 28 player in California by rivals.com ... Rated No. 190 national prospect by rivals.com ... Rated No. 284 national prospect by scout.com ... Member of Tacoma News-Tribune Western I00 ... Rated No. 5 receiver in West by scout.com ... GoldenStatePreps.com All-Southern California second team ... All-CIF Southern Section Pac-5 Division ... Made 71 receptions for 1,259 yards and 18 touchdowns as a senior ... Also lettered in track and field.

**PERSONAL** - Full Name: Devin Malcolm-Arthur Lucien ... Born: June 26, 1993 ... Parents: Darryl Lucien and Trina Matthews ... Has two sisters, Briana and Dominique, and one brother, Darryl, Jr. ... The famous athletes he most admires are the NFL's Larry Fitzgerald, Brandon Marshall, Terrell Owens, Calvin Johnson and Andre Johnson ... Hobbies include playing video games ... Has an interest in Sports Administration and Business ... Undeclared major.



### **#33 Steven Manfro**

Running Back RS-Fr./5-9/192 Castaic, CA/Valencia HS

**UCLA** - Hard-working, versatile running back who played well this past spring ... Can also return kicks and catch the ball out of the backfield.

**2011** - Did not see game action in his first year in the program and has four seasons of eligibility remaining ... Earned Charles Pike Memorial team award for Outstanding Offensive Scout Team Player.

HIGH SCHOOL - Earned two varsity letters as a tailback in football at Valencia, CA HS for coach Larry Muir ... PrepStar All-Region selection ... MaxPreps Div. I All-State first-team ... GoldenStatePreps.com All-Southern California first-team ... Earned two stars from rivals.com ... Named Most Valuable Player of the Daily News East v. West All-Star game ... Named to LA Times All-Star team ... Named All-CIF Southern Section Northern Division Player of the Year ... First-team Daily News All-Area team ... Earned Most Valuable Player as a senior and Offensive Player of the Year as a junior ... Led team to back-to-back Foothill League championships and a 24-3 record as a starter ... Ran for 2,553 yards and 29 scores while catching 41 passes for 844 yards and 10 receiving touchdowns as a senior ... Also returned 12 kickoffs for a 29.5 yard average ... Established 27 individual school records, including 2,553 rushing yards in a season, 41 touchdowns in a season, 11.3 yards per rush average for a season ... Had 2,498 all-purpose yards as a junior ... Scored 37 touchdowns ... Caught 41 balls for 755 yards and five touchdowns ... Was named Most Valuable Player as a freshman at West Ranch HS.

**PERSONAL** - Full Name: Steven Vincent Manfro ... Born: January 23, 1993 in New York ... Parents: Marc and Theresa Manfro ... Dad played semipro football ... Has an older brother, Marc ... His biggest thrill in sports was breaking the Santa Clarita Valley Foothill League single-game rushing record (420 yards on 15 carries) ... Lists the NFL's Maurice Jones-Drew and Danny Woodhead as his favorite athletes ... Hobbies include biking, running and bodybuilding ... Earned a spot on the Athletics Director's Honor Roll in Fall 2011 and Winter 2012 ... Undeclared major.



### **#99 Cassius Marsh**

Defensive End Jr./6-3/275 Simi Valley, CA/Oaks Christian HS

**UCLA** - Cassius plays with great leverage and has the ability to create havoc in an opponent's backfield ... Will compete for a starting spot at defensive end.

**2011** - Saw action in 12 games with eight starts ... Was second on the team with two sacks ... Made four tackles at Houston, including his first career sack ... Two tackles vs. San Jose State ... Made three stops, with a career-best 1.5 tackles for loss, against Texas ... Two stops at Oregon State and vs. Washington State ... Made two tackles at Arizona, with one sack ... Suspended for two games by the conference office after a film review of the skirmish at the Arizona game ... Made one tackle versus Colorado and had one at USC ... Started at Oregon ... Came off the bench at Illinois, but was not credited with a tackle.

**2010** - Saw action in 11 games and made four starts ... Named to Rivals.com Pac-10 All-Freshman team ... Made his first appearance in the Kansas State contest and had one tackle ... Also saw action versus Stanford and Houston ... Scooped up a first quarter fumble at Texas and returned it 26 yards to set up a Bruin field goal attempt ... Made two tackles versus WSU and one at Cal ... Credited with three stops at Oregon, 0.5 for loss ... Made a career-high six tackles (four solos) versus Arizona ... Made his first career start in the win over Oregon State and made one tackle ... Had one tackle at Washington ... Credited with two stops at Arizona State ... Against USC, he started and matched his career-high with six tackles ...Saw action against USC ... Defensive triwinner of UCLA's John Boncheff, Jr. Memorial Award for Rookie of the Year.

HIGH SCHOOL - Played three seasons at Westlake Village, CA Oaks Christian HS for coach Bill Reddel ... Member of PrepStar Dream Team (No. 37 national prospect) ... Rated No. 33 national prospect and No. 4 defensive tackle by rivals.com ... No. 77 on The Sporting News Top 100 ... Ranked No. 89 national prospect and No. 8 defensive tackle by scout.com ... Rated No. 22 defensive tackle nationally by Tom Lemming/MaxPreps ... Tom Lemming All-American (No. 225 prospect) ... SuperPrep All-American (No. 31 defensive lineman) ... Rated No. 6 player in California by rivals.com and No. 13 by scout.com ... Rated No. 16 player in the West by scout. com ... Rated No. 17 player in CA/NV/HI region by SuperPrep ... No. 33 defensive tackle (ESPN.com) ... Earned four stars from rivals.com and scout.com ... Member of Tacoma News-Tribune Western 100 ... Long Beach Press-Telegram Best in the West honorable mention ... GoldenStatePreps.comAll-State first team and All-SoCal team ... CIF-SS All-Northwest Division ... Named to L.A. Times All-Star team ... Named to L.A. Daily News All-Star team ... Played in the U.S.Army All-America Game ... Made 83 tackles, including 23 sacks, as a senior ... CIF-SSAII-Northwest Division co-Defensive Player of the Year as a junior ... Member of two CIF championship teams.

**PERSONAL** - Full Name: Cassius Lee Marsh ... Born: July 7, 1992 in Mission Hills, CA ... Parents: Curtis Marsh and Holly Ann LeBlanc ... Has three brothers -- Curtis, Joshua, Joseph ... Lists his biggest thrill in sports as playing in the Army All-America game ... Lists NFL lineman Julius Peppers as the athlete he admires the most ... Hobbies include listening to music ... Interested in Communications Studies ... History major.

#### Career Highs

Tackles - 6 vs. USC, 2010; vs. Arizona, 2010 Tackles for Loss - 1.5 vs. Texas, 2011 Sacks: 1.0 at Arizona, 2011; at Houston, 2011

### TACKLE STATISTICS - C. MARSH

Year	TT	T-AT	Sacks	TFL	INT (Td)
2010	23	18-5	0.0	0.5-2	0
2011	22	13-9	2.0-15	4.0-18	0
Totals	45	31-14	2.0-15	4.5-20	0



**UCLA** - A fierce competitor, Ricky has seen action in 24 games over the past two seasons ... He will compete for a spot in the wide receiver rotation.

**2011** - Saw action in 13 games as a wide receiver and on special teams ... Had one catch at Houston (11 yds) ... Caught one ball against Texas (4) and at Stanford (4) ... One catch against Washington State (9) ... Hauled in two passes at Arizona (13) and at Utah (9) ... Made one catch at USC (4) ... Had one reception at Oregon (3).

**2010** - Appeared in 11 games, with four starts ... Third on team in receptions ... Made his debut at Kansas State and his first career reception was a catch in the end zone for a 29-yard score to bring the Bruins to within two points, 24-22, with 1:19 remaining in the game ... Did not make a reception against Stanford ... Led team with three catches (34 yds) against Houston, one for 22 yards ... Made first career start and scored UCLA's first touchdown of game (one-yard catch) at Texas ... Made two receptions (30) against Washington State ... Led Bruins with five receptions at Cal (38) ...Added two catches at Oregon (9) ... Did not play against Arizona due to a suspension ... Made one grab (5) versus Oregon State ... Did not have a catch at Washington ... Caught three balls at Arizona State (24) ... Two catches (18) against USC and returned five kickoffs for 99 yards.

**2009** - Did not see game action in his first year in the program and has two years of eligibility remaining ... Offensive co-winner of UCLA's Charles Pike Memorial Award for Outstanding Scout Team Player.

HIGH SCHOOL - Lettered four seasons at Centennial HS in Corona, CA for coach Matt Logan ... Rated No. 37 prospect in California by rivals.com ... SuperPrep All-Far West (No. 45 prospect) ... Member of scout.com California 101 (No. 42) ... Scout.com West Hot 150 (No. 63) ... Earned three stars from scout.com and rivals.com ... Rated No. 49 wide receiver nationally and No. 9 in the West by scout. com ... Ranked No. 49 receiver by rivals.com ... Rated No. 55 receiver by ESPNU ... PrepStar All-West Region selection ... Named first-team All-State Division I first

team by MaxPreps ... CIF-Southern Section Inland Division first team ... CalHiSports. com All-State second team ... Named to GoldenStatePreps.com All-State third team and All-Southern California second team ... Helped his high school team win the CIF-SS Inland Division I championship and the Division I California State title while compiling a 15-0 record ... Made six receptions in the title win over Concord (CA) De La Salle HS ... On the year, he caught 71 balls for 1,256 yards and 13 touchdowns ... Set school records for single-season receiving yards and touchdowns ... Holds the career record at the school for most touchdown receptions (22) ... Named firstteam All-Big VIII League ... First-team All-Riverside County ... As a junior, he totaled 33 receptions for 753 yards and nine scores ... Named second-team All-Mountain View League and honorable mention All-Riverside County ... Also lettered three years in track and field.

**PERSONAL** - Full Name: Richard Joseph Marvray ... Born: April 20, 1991 in Riverside, CA ... Parents: Gerald Marvray and Shelia Goodwin ... It was his childhood dream to attend UCLA ... His biggest thrill in sports to date has been to win a California Division I State championship ... Lists NFL receiver Randy Moss as the athlete he admires the most ... Hobbies include playing video games ... Knows how to sew and crochet ... Afro-American Studies major.

#### **Career Highs**

Receptions - 5 at Cal, 2010 Receiving Yards - 38 at Cal, 2010 Touchdowns - 1 at Texas, 2010; at Kansas State, 2010

### **RECEIVING STATISTICS - R. MARVRAY**

Year	No	Yds	Avg	TD	Lg
2010	20	188	9.4	2	29
2011	10	57	5.7	0	11
Totals	31	245	7.9	2	29



30

### **#48 Kevin McDermott**

Long Snapper RS-Sr./6-4/234 Nashville, TN/Ensworth HS

**UCLA** - Kevin worked hard to put himself in position to handle the starting long snapping duties and performed well in that spot in 2011.

**2011** - Saw action in all 14 games ... Worked as the snapper on all kicks during the season ... Honorable mention Academic All-Pac-12 team.

 ${\bf 2010}$  - Did not see game action, but served as the back-up long snapper and a reserve tight end.

**2009** - Saw his first game action as a reserve tight end in the win at Washington State and served as the back-up long snapper during the season.

**2008** - Did not see game action in his first year in the program and has a year of eligibility remaining.

**HIGH SCHOOL** - Played four seasons at Ensworth HS in Nashville,TN for Ricky Bowers ... Was team captain his senior year and a three-time team captain for his basketball team ... Was the sixth-ranked long snapper in the 2008 class by ProKicker. com ... Was named to the TSSAA Basketball All-Region Tournament Team in 2008 ... Also played lacrosse for three seasons.

**PERSONAL** - Full Name: Kevin Patrick McDermott ... Born: January 12, 1990... Parents: Kevin and Deborah McDermott... Has one brother, Conor, who is also a member of the football team ... Has played the tuba since the fifth grade ... His biggest athletic thrill was winning the state semi-finals in both basketball and football his senior year of high school ... Hobbies include fishing and watching movies ... Athletic Director's Honor Roll in Spring and Fall 2011 ... Political Science major.



### **#7** Tevin McDonald

Defensive Safety RS-So./5-11/185 Fresno, CA/Edison HS

**UCLA** - Tevin moved into the starting lineup when Tony Dye went out due to injury in 2011 ... Played well and started 11 games ... Tied the school record with three interceptions in game against Cal.

**2011** - Appeared in 14 games, with 11 starts ... Tied for ninth in the Pac-12 in passes defensed (0.86) ... Started the last 11 games of the season ... Named freshman All-American by Yahoo!Sports (first team), cbssports.com (first team) and collegefootballnews.com (2nd team) ... Made three tackles at Houston ... Totaled five tackles, 0.5 for loss, in his first start at Oregon State ... Five tackles at Stanford ... Made seven tackles against Washington State, 1.0 for loss ... Five tackles at Arizona ... Tied the school record with three interceptions against Cal ... Had a career-best 11 stops against Arizona State ... Six tackles at Utah ... Had two tackles at USC ... Led the team with nine tackles at Oregon ... Recorded four tackles, two for loss, and had two pass defenses against Illinois.

**2010** - Did not see game action in his first year in the program and has three years of eligibility remaining.

**HIGH SCHOOL** - Played three seasons at Fresno, CA Edison HS for coach Tim McDonald, his dad ... Rated No. 17 safety (ESPN.com) ... No. 247 national prospect and No. 20 cornerback nationally according to scout.com ... No. 47 player in CA/NV/HI region by SuperPrep ... Rated No. 72 cornerback by rivals. com ... Scout.com's No. 33 player in California ... Earned four stars from scout. com and three stars from rivals.com ... Prep-Star All-Region selection ... Rated No. 60 player in West by scout.com ... Member of *Tacoma News-Tribune* Western 100 ... GoldenStatePreps.comAll-State third team and All-SoCal second team (all-purpose) ...As a senior, he made 68 tackles, including three sacks, and seven interceptions ... Made 36 receptions, on offense, for 524 yards and seven touchdowns.

**PERSONAL** - Full Name:Tevin William McDonald ... Born:July 17, 1992... Parents: Tim and Alycia McDonald... Has one brother,Tim, Jr., (who plays at USC) and one sister,Taryn ... Dad played football for USC (two-time All-American, 1985-86) and was a second-round selection of the Cardinals in the 1987 NFL draft ... His dad played in the NFL for the Cardinals (1987-92) and 49ers (1993-99) ... Lists NFL standouts Ed Reed and Sean Taylor as his favorite NFL athletes ... Hobbies include hanging out with friends and making music ... Undeclared major.

#### Career Highs

Tackles - 11 vs. Arizona State, 2011 Tackles for Loss - 2.0 vs. Illinois, 2011 Interceptions: 3 vs. Cal, 2011

TACKLE STATISTICS - T. McDONALD									
Year	TT	T-AT	Sacks	TFL	INT (Td)				
2011	56	43-13	0.0-0	4.5-14	3				



### #4 Stan McKay

Defensive Safety RS-Jr./6-1/205 Long Beach, CA/Long Beach Poly HS

**UCLA** - Stan gained valuable experience the last two seasons and will be one of several Bruins fighting for a spot in the secondary rotation at a safety position.

**2011** - Appeared in 13 games, with two starts (Cal, ASU) ... Saw action in the secondary and on special teams ... Had four tackles at Stanford ... Made two stops against Washington State ... Totaled five tackles at Arizona ... Made six tackles against Cal ... Had two stops at Utah ... Made five tackles, 0.5 for loss, at USC ... Made six tackles at Cregon ... Had two tackles against Illinois.

 ${\bf 2010}$  - Saw action in all 12 games, primarily on special teams units ... Credited with two tackles.

**2009** - Did not see game action in his first year in the program and has two years of eligibility remaining.

HIGH SCHOOL - Earned three letters at Long Beach (CA) Polytechnic HS for coach Raul Lara ... Member of the scout.com California 101 (No. 62) ... Rated as the No. 5 safety in California and No. 8 in the West by scout.com ... SuperPrep All-Far West (No. 71 prospect) ... Scout.com West Hot 150 (No. 96) ... Rated No. 51 safety nationally by ESPNU ... Rated No. 56 safety nationally by scout.com ... Earned three stars from scout.com and rivals.com ... Listed No. 59 safety by rivals.com ... PrepStar All-West Region selection ... CIF-SS Pac-5 Division first team ... Named to GoldenStatePreps.com All-State second team and All-Southern California second team ... CalHiSports.com All-State second team ... Named to the *LA. Times* All-Southland team ...As a senior, he was credited with 62 tackles and nine interceptions ... Helped to lead his team to the CIF-SS Pac-5 championship and a CIF-State Open Division runner-up finish ... Scored three touchdowns as a wide receiver ... Named first-team All-Moore League ... Won team's Iron Man award ... Also participated on the track and field team.

**PERSONAL** - Full Name: Stanjarivus McKay ... Born: April 24, 1990 in Jackson, MS ... Parents: Michael Reed and Quana McKay ... Has a sister, Quadatte ... Lists his greatest thrill in sports to date as picking off a pass which saved a touchdown in the Pac-5 Div. CIF Southern Section championship game against Tesoro ... Lists NFL standout safety Ed Reed as the athlete he admires the most ... Hobbies include football, writing poetry and going out with friends ... History major.

#### **Career Highs**

Tackles - 6 at Oregon, 2011; vs. Cal, 2011 Tackles for loss - 0.5 at USC, 2011

#### TACKLE STATISTICS - S. McKAY

Year	TT	T-AT	Sacks	TFL	INT (Td)
2010	2	1-1	0.0-0	0.0-0	0
2011	32	20-12	0.0-0	0.5-2	0
Totals	34	21-13	0.0-0	0.5-2	0



# **#77 Kevin McReynolds**

Nose Tackle RS-Fr./6-2/300 Silver Spring, MD/St. John's College HS

**UCLA** - Had a great year of development during his first year as a Bruin and will compete for playing time at nose tackle.

**2011** - Did not see game action in his initial year in the program and has four seasons of eligibility remaining ... Earned Charles Pike Memorial team award for Outstanding Defensive Scout Team Player.

**HIGH SCHOOL** - Played four years of football at St. John's College HS in Washington, D.C. for coach Joe Patterson ... Earned four stars from rivals.com, scout.com and ESPN.com ... Ranked No. 5 defensive tackle by Tom Lemming ... Rated No. 22 defensive tackle nationally by rivals.com ... Ranked No. 24 defensive tackle by scout.com and No. 26 by ESPN.com ... Ranked No. 2 prospect in the Washington, D.C. area by rivals.com ... SuperPrep All-American ... Rated No. 7 player in Mid-Atlantic area by SuperPrep ... PrepStar All-American ... Rated No. 7 player in Mid-Atlantic area by SuperPrep ... No. 231 prospect nationally according to rivals. com and No. 262 on scout.com list ... Played in the UnderArmour All-American game ... Played in five games as a senior due to a sprained ankle ... Also earned two letters in wrestling for coach Josh Waxmen ... Named All-District of Columbia and helped team to championship.

**PERSONAL** - Full Name: Kevin Christopher McReynolds ... Born: February 25, 1993 in Washington, D.C.... Parents: Kevin McReynolds, Jr. and Cynthia McReynolds ... Has no brothers and sisters ... Lists his biggest thrill in sports as being named to play in the Under Armour All-American game ... NFL defensive lineman Ndamukong Suh is the famous player he admires the most ... Hobbies include fishing and cooking ... Interested in a major in business and a career in the entertainment business ... Named to the Athletics Director's Honor Roll in Winter 2012 ... Pre-Business/ Economics major.



### #14 T.J. Millweard

Quarterback Fr./6-3/220 Colleyville, TX/All Saints HS

**UCLA** - T.J. enrolled in school for the 2012 Spring Quarter and participated in spring practice.

HIGH SCHOOL - Played his senior season at All Saint's HS in Fort Worth, TX for coach Aaron Beck ... Attended Nolan Catholic HS in Fort Worth, TX for three years ... Earned three letters in football during his prep career and served as a team captain ... Rated the nation's No. 91 player and No. 5 quarterback by ESPN; a four-star recruit ... A three-star recruit, rated the No. 31 guarterback in the nation according to scout.com ... Three-star recruit who was rated the No. 23-rated pro style quarterback in the country by rivals.com ... Considered the No. 90 prospect in the state of Texas by rivals.com ... Tom Lemming All-American ... Rated the No. III player in the state of Texas according to SuperPrep ... ESPN's No. 13 player in the state of Texas ... In his senior season, he completed 171 of 255 passes for 2,374 yards with 22 touchdowns and 11 interceptions ... He had three four-touchdown pass games ... Also served as the team's punter ... As a junior, he completed 127 of 209 passes for 1,621 yards for 11 touchdowns with nine interceptions ... Rushed for 464 yards on 86 carries and four touchdowns ... Earned four letters as a forward in basketball for coach Steve Prud'homme ... Served as team captain of the hoops team for three seasons..

**PERSONAL** - Full Name: Thomas Joseph Millweard ... Born: Nov. 13, 1992 in Dallas, TX ... Parents: Thomas and Cynthia Millweard ... Has one sister, Christy ... Lists former Bruin and NFL standout quarterback TroyAikman as the famous athlete he most admires ... Hobbies include golf, water skiing and basketball ... His career objective is to be an entrepreneur ... Pre-Business/Economics major.



**HIGH SCHOOL** - Played three varsity seasons at Loyola HS for coaches Mike Christiansen, Jeff Kearnin and Adam Guerra ... Earned three stars from rivals.com ... Ranked No. 28 among pro-style quarterbacks by rivals.com ... Earned two stars from scout.com ... Missed the second half of his senior season due to injury ... Played in four games and completed 47 of 80 passes (.588) for 590 yards with five touchdowns and two interceptions ...As a junior, he completed 117 of 190 passes (.616) for 1,621 yards with 13 touchdowns and seven interceptions.

**PERSONAL** - Full Name: Richard Gerald Neuheisel III ... Born:April 24, 1992 in Los Angeles, CA... Parents: Rick and Susan Neuheisel ... Has two brothers, Jack and Joe ... Dad was the Bruins' head football coach from 2008-2011 and played quarterback for the Bruins from 1981-1983 ... Lists his biggest thrill in sports as throwing for over 300 yards and three touchdowns in leading a successful comeback from a 22-point first quarter deficit in a game his junior year of high school ... Lists the NFL's Tom Brady as the athlete he admires the most ... Hobbies include playing other sports, staying active and going to the movies ... Made an appearance on Sports Center at age four after being able to name all current starting NFL quarterbacks ... His dad, mom and two aunts have also attended UCLA ... Undeclared major.



### **#94 Owamagbe Odighizuwa**

Defensive End Jr./6-3/270 Portland, OR/Douglas HS

**UCLA** - One of several defensive linemen who finished the season strong ... Figures to compete for a starting job at end, after compiling six starts over the last two seasons.

**2011** - Appeared in all 14 games and made one start ... Named to the honorable mention Pac-12 All-Academic team ... Had three stops at Houston ... One tackle vs. San Jose State ... Recorded four stops vs. Texas ... Had a tackle for loss at Oregon State ... One tackle at Stanford ... Blocked an extra point against Washington State ... Had three tackles at Arizona and two vs. Colorado ... Made his first start of the season at Oregon and made one stop ... Credited with four tackles, two for loss, in the bowl game vs. Illinois.

**2010** - Saw action in 10 games and made six starts ... Named to Rivals.com Pac-10 All-Freshman team ... Made 4.0 sacks on the year to rank No. 5 on the team in that category ... Made his first appearance in the Stanford contest and recorded one tackle ... Did not see action versus Houston ... Came off the bench at Texas and against

WSU ... Made his first career start at Cal and collected two tackles - both sacks ... Had one tackle assist in a start at Oregon ...Also started against Arizona and Oregon State ... Made a career-high four tackles, one for loss, at Washington ... Had one tackle assist at Arizona State ...Against USC, he was credited with one sack ... Defensive triwinner of UCLA's John Boncheff, Jr. Memorial Award for Rookie of the Year.

HIGH SCHOOL - Played four seasons at Portland, OR David Douglas HS for coach Dan Wood ... Parade Magazine All-American ... SuperPrep Elite 50 (No. 8) ... SuperPrep All-American (No. 4 defensive lineman) ... USA Today second-team All-American ... Rated No. 8 national prospect and No. 2 defensive end by rivals.com ... Member of ESPN 150 (No. 17) and The Sporting News Top 100 (No. 41) ... Rated No. 2 defensive end by ESPN.com ... Tom Lemming All-American (No. 41 player nationally) ... Rated No. 8 defensive end by Tom Lemming/MaxPreps ... EA Sports second-team All-American ... SuperPrep Far West Defensive Player of the Year ... Ranked No. 49 national prospect and No. 8 defensive end by scout.com ... Earned five stars from rivals.com and four stars from scout.com ... Played in the U.S.Army All-America Game ...As a senior, he made 90 tackles, including 10 sacks ... Credited with 96 tackles, 22 for loss, as a junior ... Also lettered in basketball (coach Chad Reeves) and track and field (coach Cross).

**PERSONAL** - Full Name: Owamagbe Odighizuwa ... Born: April 1, 1992 in Columbus, OH ... Parent: Abieyuwa Odighizuwa ... Has three brothers -- Ighodaro, Ihoghama and Osawaru ... Lists NBA star LeBron James as the famous athlete he admires the most ... Athletic Director's Honor Roll in Winter 2011 ... Philosophy major.

#### **Career Highs**

Tackles - 4 vs. Illinois, 2011; vs.Texas, 2011; at Washington, 2010 Tackles for loss - 2 vs. Illinois, 2011; vs. Cal, 2011 Sacks - 2.0 at Cal, 2010

### TACKLE STATISTICS - O. ODIGHIZUWA

Year	тт	T-AT	Sacks	TFL	INT (Td)
2010	10	5-5	3.0-9	4.0-12	0
2011	21	14-7	0.0-0	3.0-5	0
Totals	31	19-12	3.0-9	7.0-17	0



### #14 Aramide Olaniyan

Outside Linebacker RS-So./6-1/210 Bowie, MD/Woodberry Forest HS

**UCLA** - Will play an outside linebacker position after seeing action at defensive end in passing situations during the 2011 season ... Promising young player.

**2011** - Appeared in 13 games off the bench at linebacker, defensive end and on special teams ... Made a tackle for loss against Cal ... Recorded one stop against Colorado ... Honorable mention Academic All-Pac-12 team.

**2010** - Did not see game action in his first year in the program and has three years of eligibility remaining ... Special teams winner of UCLA's Charles Pike Memorial Award for Outstanding Scout Team Player.

**HIGH SCHOOL** - Played three seasons at Woodberry Forest HS in Woodberry, VA for coach Clinton Alexander ... Member of The Sporting News (No. 62) Top 100 and ESPN 150 (No. 127) ... Rated the No. 13 outside linebacker by ESPN.com ... Ranked No. 170 national prospect and No. 14 outside linebacker by scout.com

... Rated No. 21 outside linebacker (rivals.com) ... SuperPrep All-American (No. 58 defensive lineman) ... Rated No. 8 (scout.com), No. 10 (rivals.com) and No. 13 (SuperPrep) player in Virginia ... Earned four stars from rivals.com and scout.com ... PrepStar All-Region ... Three times first-team All-State ... Named All-Central Virginia Defensive Player of the Year by the Daily Progress ... Ranked as No. 1 team in the state his junior and senior seasons ... Led team as a senior with 60 tackles, including nine sacks and 16 tackles for loss ... Team captain ... In his junior season, he made 12 sacks, 27 TFL ... Also lettered one season in track and field for coach Ben Hale.

**PERSONAL** - Full Name: Aramide Oluwaseun Olaniyan ... Born: September 17, 1992 in Washington, D.C.... Parents: Richard and Kehinde Olaniyan ... Has a younger brother, Abiola, and a younger sister, Motunrayo ... Lists biggest thrills in sports as being recruited to play major college football and scoring his first touchdown ... Lists former Bruin linebacker Donnie Edwards as the athlete he admires ... Hobbies include weight lifting and listening to music ... Interested in a career in law ...Athletic Director's Honor Roll in Winter 2011 and Spring 2011 ... Undeclared major.

### Career Highs

Tackles - 1 vs. Colorado, 2011; vs. Cal, 2011 Tackles for loss - 1 vs. Cal, 2011

### TACKLE STATISTICS - A. OLANIYAN

Year	тт	T-AT	Sacks	TFL	INT (Td)
2011	2	2-0	0.0-0	1.0-4	0



**UCLA** - Used his first year on the team to help develop his technique and improve his strength ... Will compete at an offensive tackle slot.

**2011** - Did not see game action in his first year and has four seasons of eligibility remaining.

**HIGH SCHOOL** - Played football in Northern California at Heritage HS in Brentwood, CA for coaches Jeff Haagenson, Greg Milam and Kevin Brannan ... Named to All-Bay Valley Athletic League football team after playing every snap of his senior season ... His team led the area in offense and ran for over 3,000 yards in 2010 ... Yielded one sack in his senior season ... Has an 84-inch wingspan ...Also participated three seasons in wrestling for coach Tony Uchytil ...Three-time section qualifier in wrestling.

**PERSONAL** - Full Name: William Joseph Oliver II ... Born: March 29, 1993 in Antioch, CA ... Parents: William Oliver, Sr. and Kristi Donnell ... Stepfather John Donnell ... Has one brother, Kyree and two sisters, Amarra and Michelle ... Lists NFL offensive lineman Walter Jones as the athlete he admires the most ... Undeclared major.



# **#22 Sheldon Price**

Defensive Corner Sr./6-2/180 Chino, CA/Bishop Amat HS

**UCLA** - One of two returning starters at the cornerback positions ... Possesses great instincts and athleticism ... Owns 32 career starts.

**2011** - Appeared in 12 games, all starts ... Ranked tied for 17th in the Pac-12 in passes defensed (0.67) ... Had three tackles at Houston ... Made five tackles and had his first career interception against San Jose State (early fourth quarter which set up go-ahead field goal) ... Six tackles against Texas ... Three tackles and had two pass defenses at Oregon State ... Injured his knee late in the OSU game and did not see action in games at Stanford and against Washington State ... Made five tackles at Arizona ... Two tackles against Cal ... Had four tackles and forced a fumble vs. Arizona State ... Made two tackles vs. Utah ... Made one stop against Colorado and forced a fumble ... Tied for the team lead with eight tackles at USC ... Four tackles at Oregon ... Four tackles, one for loss, against Illinois.

**2010** - Appeared in and started nine games ... Credited with seven passes defensed ... Started in opener at Kansas State ... Made two stops and broke up a pass versus Stanford ... Had one tackle and one pass break up against Houston ... Made six tackles and broke up a pass at Texas ... Made two stops and broke up two passes versus WSU ... Credited with two tackles prior to spraining his right knee on the first defensive play of second half against Cal ... Sat out Oregon and Arizona games due to the injury and returned to practice during Oregon State week but did not play against the Beavers ... Returned to the starting lineup at Washington to make four tackles and break up one pass ... Totaled five tackles, one for loss, at Arizona State ... Made three tackles versus USC.

**2009** - Appeared in all 13 games with 11 starts at cornerback ... Ranked eighth on team with 48 tackles ... Named co-winner of UCLA's John Boncheff Jr. Memorial Award for Rookie of the Year ... Named to *The Sporting News*' Pac-10 All-Freshman team ... Made debut against San Diego St. ... Played on special teams at Tennessee ... Made first career start and totaled five tackles against Kansas St. ... Registered nine tackles at Stanford ... Two stops against Oregon ... One tackle against Cal ... Two tackles at Arizona ... Credited with six tackles at Oregon St. ... Led team with eight stops against Washington ... Tipped the pass that Rahim Moore intercepted with 54 seconds left to clinch win over the Huskies ... One tackle at Washington St. ... Two stops against Arizona St. ... Made eight tackles at USC ... Credited with four stops in bowl win over Temple.

UCLA TRACK & FIELD - Competed during the indoor season, as well as one meet outdoors in the sprint events in 2009-10.

HIGH SCHOOL - Lettered three seasons as a cornerback at La Puente (CA) BishopAmat HS for coach Steve Hagerty ... Rated No.21 California prospect by rivals. com ... Member of scout.com California 101 (No. 53) ... SuperPrep All-Far West (No. 57 prospect) ... Scout.com West Hot 150 (No.81) ... PrepStar All-America selection ... Earned four stars from rivals.com ... Rated No. 6 cornerback in California and No. 7 in the West by scout.com ... Awarded three stars from scout.com ... Rated No. 24 cornerback nationally by Tom Lemming ... No. 24 cornerback by rivals.com and No. 5 in coverage skills ... Ranked No. 41 cornerback by scout.com ... Rated No. 46 cornerback by ESPNU ... Ranked No. 209 nationally among all players by rivals.com ... Tacoma News-Tribune Western 100 ... CalHiSports.com All-State third team ... As a senior, he made 42 tackles, 12 pass breakups, and one interception in 11 games ... Returned a blocked field goal for a touchdown ... Named first-team All-Serra League, All-San Gabriel Valley and All-CIF (Pac-5) ... As a junior, he was selected first-team all-league and second-team All-San Gabriel Valley ... Recorded 32 tackles, 15 pass breakups and three interceptions ... Chosen to the second-team all-league squad as a sophomore after totaling 36 tackles and a sack ... Also earned four letters in track and field (sprints, jumps) for coach Dan Lodolo ... Won the 2009 CIF-SS Div. III long jump (23-2 1/2w) and finished second in the 100 (10.51) and 200 (21.19w) meters ... Named team MVP as a junior after being a CIF finalist in the  $4 \times 100$ relay and the long jump.

**PERSONAL** - Full Name: Sheldon Andrew Price ... Born: March 26, 1991 in Long Beach, CA ... Parents: Dennis and Letitia Price ... Has a sister, Kylie ... Both parents graduated from UCLA ... Dad played football at UCLA (1984-87) and was selected in the fifth round of the 1988 NFL Draft by the Raiders ... His grandfather, Bill Ellis, played basketball for Coach Wooden ... His cousin, Harold Ellis, was an assistant coach with the Detroit Pistons and a player on the L.A. Clippers ... Lists his biggest athletic thrill to date as playing Long Beach Poly in the 2008 playoffs and coming up just short of an upset win ... Medaled in the 100m and long jump at the USA Track and Field Youth Nationals in New York at age 12 ... Lists Deion Sanders, Michael Jordan and his dad as the athletes he admires the most ... Hobbies include playing basketball, listening to music, hanging out with friends ... Sociology major. **Career Highs** 

Tackles - 9 at Stanford, 2009

Tackles for loss - 1 vs. Illinois, 2011; at Arizona State, 2010

TACKL					
Year	TT	T-AT	Sacks	TFL	INT (Td)
2009	48	32-16	0.0-0	0.0-0	0
2010	26	21-5	0.0-0	1.0-1	0
2011	47	40-7	0.0-0	1.0-4	I
Totals	121	93-28	0.0-0	2.0-5	I



# **#4 Kevin Prince**

Quarterback RS-Sr./6-2/225 Los Angeles, CA/Crespi HS

**UCLA** - Kevin has started 26 games in his first three seasons on the field while battling injuries ... Possesses a strong arm and good mobility ... Has moved into the all-time career top 10 at UCLA in several categories (completions, passing yards, total offense).

2011 - Started 10 games overall, including the last eight of the season ... Threw for a personal best season mark of 12 touchdown passes ... Moved up among the Top 10 all-time at UCLA in pass completions (341-No. 8), passing yards (4,262-No. 9) and total offense (4,975-No. 8) ... Ran for 424 yards on the season which was the most by a Bruin quarterback since Jeff Dankworth racked up 815 in 1976 ... Made his 26th career start in the bowl game against Illinois ...Threw for 201 yards and a couple of touchdowns (38 to Nelson Rosario, 16 to Taylor Embree) ... Passed for 164 yards and two scores in the Pac-12 Championship game at Oregon; also ran for 31 yards on 15 carries ... Threw for 261 yards at USC and rushed for 34 yards on 17 carries ... Completed 15 of 19 passes against Colorado for 225 yards and four touchdowns while running 10 times for 84 yards ... It marked his first 300-yard total offense game since his freshman season ... The four scoring tosses were the most since Ben Olson had five in 2007 ... He passed for 146 yards at Utah and ran for 10 more ... Passed for 196 yards against Arizona State and ran for 61 yards ... Hooked up with Rosario on a career-long 76-yard scoring play ... Against Cal, he ran for 163 yards and threw for 92 ... The rushing total marked the first time a Bruin quarterback had rushed for at least 100 yards in a game since Dankworth in 1976 ... It was the most rushing yardage by a quarterback since John Sciarra totaled 178 versus Tennessee in 1974 ... At Arizona, he threw for 286 yards and a score ... Came off the bench to replace injured starter, Richard Brehaut, in the second quarter against Washington State and helped lead the team to a 28-25 win ... Completed eight of 13 passes for 173 yards and a couple of fourth quarter-scoring passes (nine yards to Josh Smith and seven yards to Shaq Evans) ... Did not see action in the first two conference games of the season ... Started against Texas, but suffered three first-quarter interceptions ... Did not see action against San Jose State ... Started the opener at Houston and completed his first three throws, but was injured (head) on a rushing attempt and forced to the sidelines ... Named to honorable mention All-Pac-12 All-Academic team.

**2010** - Season Captain ... Appeared in five games, all starts, before being sidelined with a knee injury ... Was lost for the remainder of the season after undergoing arthroscopic surgery and a microfracture procedure on right knee (Oct. 23) ... Missed most of Fall Camp with a muscle strain (oblique) ... Despite the missed practice time, started and played every snap in opener at Kansas State ... Scored UCLA's first touchdown (11-yd. run) of season to put the Bruins up 10-7 at K-State ... Connected with Ricky Marvray on 29-yard scoring pass play with 1:19 remaining in the contest to narrow the deficit to 24-22 ... Threw for 120 yards, one touchdown and two interceptions against Wildcats ... Ran 12 times for 31 net yards

... Completed six of 12 passes for 39 yards with one interception against Stanford ... Engineered five scoring drives (four tds, one fg) against Houston and helped the Bruins convert five of six third-down opportunities in first half ... Completed nine of 17 passes for 99 yards, one interception, for the game ... Ran for 60 net yards, including one of 24 yards and a two-yard scoring jaunt (159 yards of total offense)

... Ran for 50 net yards at Texas and engineered an 80-yard scoring drive to open the second half which handed Bruins 20-3 lead ... Scored untouched on 38-yard dash late in third quarter to give Bruins a 27-6 lead ... Completed five of eight passes (27 yds), including a one-yard touchdown toss to Ricky Marvray which staked UCLA to a 7-3 lead in second quarter ... Had two key third-down passes to help sustain an eight-plus minute fourth quarter drive ... His right knee was sore and swollen the week following the Texas game ... Did not see action against Washington State ... Returned to the lineup at Cal and completed 13 of 31 passes for 99 yards, one touchdown (six yards to Christian Ramirez), one interception ... Sat out the game at Oregon due to the injured knee and decided to have surgery.

2009 - Started all II games he played in ... Completed 173 of 308 passes for 2,050 yards with eight touchdowns and eight interceptions ... Second freshman quarterback in UCLA history to pass for over 300 yards three times in a season (Tommy Maddox, 1990); only two players in school history have more than three 300-yard games in a season ... Ranked seventh in Pac-10 in total offense (202.64) ... Eighth in conference in passing efficiency (115.45) and passing yards (186.36) ... Cooffensive winner of UCLA's John Boncheff Jr. Memorial Award for Rookie of the Year ... His 2,229 yards of total offense rank No. 14 on UCLA's single-season list (No. 2 among freshmen behind Maddox) ... His 179 completions rank T-11th (No. 2 among freshmen) ... His 2,050 passing yards rank No. 18 (No. 2 among freshmen) ... Finished fourth on team in rushing (179 yds) ... Just the second Bruin freshman (redshirt) guarterback to open a season under center and first to win a season-opener (San Diego St.) ... Completed 18 of 29 passes for 176 yards and one touchdown with two interceptions ... Hit 12 of 16 passes for 140 yards with one touchdown in first half of action ... Connected on 9 of 11 passes on first down and seven of 12 on third down ... Became the first UCLA freshman quarterback to win first road start (at Tennessee) since Drew Olson in 2003 ... Completed 11 of 23 passes for 101 yards, including 12-yard touchdown pass to Chane Moline; did not throw an interception ... An x-ray examination the day after the game (Sept. 13) indicated he had suffered a fractured jaw against the Vols ... His jaw was wired shut and he sat out the Kansas St. and Stanford games ... Returned to start against Oregon and completed 13 of 25 passes for 81 yards and one interception which was returned for a score ... Ran for 22 yards ... Completed 21 of 41 passes for 311 yards (No.7 on all-time freshman list at school) against Cal ... Had three completions of at least 29 yards, including 48-yard play to Logan Paulsen ... His 332 yards of total offense rank fourth among UCLA freshmen quarterbacks ... Passed for career-best 323 yards and two touchdowns at Oregon St. ... Completed 22 of 34 passes ... Led the team back from a 19-3 fourth quarter deficit to tie game at 19-each ... Engineered touchdown drives of 70 and 94 yards and threw scoring passes of 58 (Nelson Rosario with 8:06 to play) and seven yards (Taylor Embree on fourth-and- seven) with 2:06 remaining ... A pair of two-point conversion passes evened the score ... Completed 9 of 13 passes in the fourth quarter alone for 198 yards ... Against Washington, he completed 13 of 17 passes for 212 yards in first half of play with one touchdown (five passes of 15 yards or more) ... His scoring pass to Cory Harkey was on a fourth-and-goal from the one-yard line ... Was sidelined on a helmet-to-helmet hit about five minutes before the halftime break and did not return ... Recorded his third straight 300yard passing game at Washington St. ... Completed 27 of 40 attempts for 314 yards and one touchdown ... Also led team in rushing with 76 yards, including a 68-yard scamper for a touchdown ... It was longest run by a Bruin qb since John Sciarra had a 71-yard non-scoring dash against Tennessee in 1971 ... Threw 27-yard scoring pass to Taylor Embree on UCLA's first offensive play ... Three completions of at least 25 yards ... His 390 yards of total offense rank No. 2 among Bruin freshmen (Maddox had 445 v. USC, 1990) ... It ranks tied for No. 9 on single-game total offense list ... Completed 15 of 31 passes for 161 yards against Arizona St. ... Added 42 net yards rushing ... Completed 10 of 22 passes at USC for 90 yards and two interceptions prior to leaving game in the third quarter with sprained right shoulder ... Ran for 34 yards on seven attempts ... Completed 16 of 31 passes for 221 yards in bowl win over Temple ... Threw touchdown passes to Nelson Rosario(46) and Terrence Austin(32) on a fourth-down play.

**2008** - Competed throughout the season for a backup role at quarterback, but did not see game action and has one season of eligibility remaining ... Dressed for each game, including all five road trips ... Saw significant practice action with the #1 and #2 offensive units during the year, especially during bye-week practices.

HIGH SCHOOL - Earned three letters at Crespi Carmelite HS in Encino, CA for coach Jeremiah Ross ... Injured his knee in the first quarter of the first game of his senior season (2007) against Birmingham HS and missed the remainder of the year ... PrepStar All-Region selection ... Earned three stars from rivals.com ... Ranked No. 25 quarterback in the country by rivals.com ... Earned three stars from scout.com ... Rated the No. 6 quarterback in the West by scout.com ... Two-year team captain ... As a junior, he completed 112 of 197 passes for 1,422 yards, 12 touchdowns and five interceptions.

**PERSONAL** - Full Name: Kevin Christopher Prince ... Born: November 28, 1989 in Tarzana, CA ... Parents: Stephen and Meredith Prince ... Has three brothers, Adam, Michael, Austin ... His Dad and uncle attended UCLA ... Lists former NFL star Brett Favre and NBA standout Kobe Bryant as the athletes he admires the most ... Hobbies include playing golf and basketball ... Athletic Director's Honor Roll in Fall 2009, Spring 2010, Spring 2011, Winter 2012 ... History major.

#### **Career Highs**

Passing Yards - 323 at Oregon State, 2009 Completions - 27 at Washington State, 2009 Touchdown Passes - 4 vs. Colorado, 2011 Passing Attempts - 41 vs. California, 2009 Rushing Yards - 163 vs. Cal, 2011

#### **PASSING STATISTICS - K. PRINCE**

Year	Att	Comp	Int	Yds	TD	Lg
2009	308	173	8	2,050	8	58
2010	94	42	5	384	3	35
2011	224	126	8	1,828	12	76
Totals	626	341	21	4,262	23	76

### **RUSHING STATISTICS - K. PRINCE**

Year	тсв	Yds	YL	Net	Avg	TD	Lg
2009	68	313	134	179	2.6	I	68
2010	48	217	107	110	2.3	3	38
2011	120	619	195	424	3.5	I	32
Totals	236	1,149	436	713	3.0	5	68

#### Prince's 50-Yard-Plus Rushing Games

2011; Cal - 163, Arizona State - 61, Colorado - 84; 2010; Houston - 60, Texas - 50; 2009: Washington State - 76

2007. Washington State - 70						
2011 Passing	Att	Comp	Int	Yds	TD	LG
@ Houston*	3	3	0	58	0	29
San Jose State	DNP					
Texas*	7	3	3	26	0	15
@Oregon State	DNP					
@Stanford	DNP					
Washington State	13	8	1	173	2	58
@Arizona*	35	17	0	286	1	56
California*	18	9	Ō	92	0	19
Arizona State*	17	Ú.	õ	196	Ĩ	76
@ Utah*	24	12	2	146	0	32
Colorado*	19	15	ō	225	4	54
@USC*	33	21	i	261	0	29
	26	13	0	164	2	37
@Oregon*			I		2	
Illinois*	29	14		201		38
Totals	224	126	8	1,828	12	76
2010 Passing	Att	Comp	Int	Yds	TD	LG
@ Kansas St.*	26	9	2	120	I.	35
Stanford*	12	6	1	39	0	17
Houston*	17	9	I	99	0	22
@ Texas*	8	5	0	27	I.	10
Washington State	iniu	red-DNP	(knee)			
@ Cal*	31	13		99	1	19
@Oregon	iniu	red-DNP	(knee)			
Arizona		red-DNP				
Oregon State		red-DNP				
@Washington	•	ired-DNP	. ,			
@ Arizona State		ired-DNP				
USC		ired-DNP				
			· /	204	2	25
Totals	94	42	5	384	3	35
2009 Passing	Att	Comp	Int	Yds	TD	LG
San Diego State*	29	18	2	176		34
@Tennessee*	23	11	õ	101	i	14
Kansas State		ured-DNP	-	101		
@ Stanford		ired-DNP				
	25	13	(Javv)	81	0	11
Oregon* California*	41	21	i i	311	0	48
@ Arizona*	15	7	0	60	0	22
@ Oregon State*	34	22	0	323	2	58
Washington*	17	13		212	-	56
@Washington St.*	40	27	0	314	1	46
Arizona State*	31	15	0	161	0	35
@ USC*	22	10	2	90	0	17
Temple @ DC*	31	16	1	221	2	46
Totals	308	173	8	2,050	8	58

Bruin Freshmen 30	0-Yard Pa	assers (*	= true freshman)
Name	Year	Yds	Opponent
I.Tommy Maddox	1990	409	USC
2. Tommy Maddox	1990	353	Michigan
3. Tommy Maddox	1990	332	Oregon
Cory Paus	1999	332	Oregon
5. Kevin Prince	2009	323	Oregon State
6. Kevin Prince	2009	314	Washington State
7. Kevin Prince	2009	311	California
8. Cade McNown*	1995	306	Fresno State
	0.00		

UCLA Career lota	al Offense	Leaders		
Name	Year	Rush	Pass	Tot.Yards
I. Cade McNown	1995-98	577	10,708	11,285
7.Troy Aikman	1987-88	-4	5,298	5,294
8. Kevin Prince	2009-	713	4,262	4,975

#### **UCLA Career Passing Completions List**

	Years	Att	Comp	TD	Yds.	Pct
I. Cade McNown	1995-98	1,250	694	68	10,708	.555
7.Wayne Cook	1991-94	612	352	34	4,723	.575
8. Kevin Prince	2009-	626	341	23	4,262	.545

#### **UCLA Career Passing Yards List**

	Years	Att	Comp	TD	Yds.	Pct
I. Cade McNown	1995-98	1,250	694	68	10,708	.555
8. Dennis Dummit	1969-70	552	289	29	4,356	.524
9. Kevin Prince	2009-	626	341	23	4,262	.545

#### Bruin Freshmen QB 300-Yard Total Offense Performers

I.Tommy Maddox	1990	445	USC
2. Kevin Prince	2009	390	Washington State
3.Tommy Maddox	1990	356	Oregon
4. Kevin Prince	2009	332	California
5. Cory Paus	1999	324	Oregon
6.Tommy Maddox	1990	319	Michigan
7. Kevin Prince	2009	314	Oregon State
8. Cade McNown*	1995	301	Fresno State

#### UCLA Single-Season Total Offense Leaders

Name	Year	Rush	Pass	Tot.Yards
I. Cade McNown	1998	182	3,470	3,652
10.Troy Aikman	1987	-87	2,527	2,440
II. Kevin Craft	2008	20	2,341	2,361
12.Wayne Cook	1994	-145	2,501	2,356
13. Dennis Dummit	1970	-88	2,393	2,305
14. Kevin Prince	2009	179	2,050	2,229

UCLA Single-Season Freshman Class Total Off. Leaders								
Name	Year	Rush	Pass	Tot.Yards				
I.Tommy Maddox	1990	148	2,682	2,830				
2. Kevin Prince	2009	179	2,050	2,229				
3. Cade McNown	1995	311	1,698	2,009				

#### UCLA Single-Season Freshman Class Completion Leaders

I.Tommy Maddox	1990	182	Fr.R	
2. Kevin Prince	2009	173	Fr.R	
3. Bret Johnson	1989	145	Fr.R	
4. Cade McNown	1995	122	Fr.	

#### UCLA Single-Season Freshman Class Passing Yardage Leaders I.Tommy Maddox 1990 2,682 Fr.R

2. Kevin Prince 2009 2,050 Fr.R

Most 300-Yard Passing Games in a Season

I. Cade McNown (Sr.), 1998 -- 6 (one in bowl game) 2. Tom Ramsey (Sr.), 1982 -- 4

3. Kevin Prince (Fr.R), 2009 -- 3

Drew Olson (Sr.), 2005 -- 3 Cory Paus (So.R), 2000 -- 3

Tommy Maddox (Fr.R), 1990 -- 3 Troy Aikman (Sr.R), 1988 -- 3



### **#1 Dietrich Riley**

Defensive Safety Jr./6-0/190 Pasadena, CA/St. Francis HS

 $\mbox{UCLA}$  - Dietrich started five games in 2011 ... He played well in his opportunities, but was sent to the sidelines with an injury (neck) in the game against Cal ... Had surgery following 2012 spring ball and is expected to sit out the upcoming season.

**2011** - Saw action in 8 games, with five starts ... Played safety and on special teams ... Had two stops at Houston ... Three tackles against San Jose State ... Recorded four stops in his first career-start (strong safety) against Texas ... Six tackles in a start at Oregon State ... Had four tackles in starts at Stanford and against Washington State ... Had a career-high eight tackles, two for loss, in a start at Arizona ... Credited with five tackles against Cal, but suffered a neck injury and did not return to action.

**2010** - Saw action in 11 games off the bench and on special teams ... Did not see action in the opener at Kansas State ... Made his debut in game two versus Stanford and was credited with two tackles, one for loss ... Credited with one stop versus Houston ... Played on special teams at Texas ... Three tackles versus Washington State ... Totaled two stops at Cal ... Added two more stops at Oregon ... One tackle versus Arizona ... Made two stops in the win over Oregon State, including a bone-jarring hit that popped the helmet off Jacquizz Rodgers ... Played defense and special teams at Washington ... Made four tackles on defense and special teams at Arizona State ... Credited with three tackles versus USC ... Winner of UCLA's Ed Kezirian "Coach K" Award for Academic and Athletic Excellence.

HIGH SCHOOL - Played four varsity seasons at LaCanada, CA St. Francis HS for coach lim Bonds ... Tom Lemming All-American (No. 54 player nationally) ... Rated No. 5 athlete by Tom Lemming/Max Preps ... Rated No. 110 national prospect and No. 9 safety by rivals. com ... Member of PrepStar Dream Team (No. 123 national prospect) ... Ranked No. 152 national prospect and No. 16 safety by scout.com ... Member of the The Sporting News 100 (No. 51) and ESPN 150 (No. 108) ... Rated No. 10 safety by ESPN.com ... SuperPrep All-American (No. 25 defensive back) ... Rated No. 18 player in CA/NV/HI region by SuperPrep ... EA Sports honorable mention All-American ... Rated No. 16 (rivals.com) and No. 22 player (scout.com) in the country ... Earned four stars from scout.com and rivals.com ... Under Armour All-American ... Member of Tacoma News-Tribune Western 100 ... Long Beach Press Telegram Best in the West first team ... Rated No. 30 player in the West by scout.com ... GoldenStatePreps.comAll-State second team and All-SoCal first team (all-purpose) ... CIF-SS All-Western Division ... Named to L.A. Times All-Star team ... Named to L.A. Daily News All-Star team ... Finished his senior season with 899 yards on 125 carries and nine touchdowns ... Also had 29 receptions for 436 yards and five touchdowns and had 64 tackles, six breakups and three interceptions ... Four-time All-Mission League selection ... CIF-SS All-Western Division as a junior.

**PERSONAL** - Full Name: Dietrich Michael Riley ... Born: May 14, 1992 in Monterey Park, CA ... Parent: Marika McWhorter ... Has two older sisters, Kesha and Alexia ... Lists NBA standout Kobe Bryant as his favorite pro athlete ... Hobbies include giving back to the community and working with others to better their lives ... History major.

#### Career Highs

2

Tackles - 8 at Arizona, 2011 Tackles for Loss - 2.0 at Arizona, 2011

#### **TACKLE STATISTICS - D. RILEY**

Year	тт	T-AT	Sacks	TFL	INT (Td)
2010	21	17-4	0.0-0	1.0-2	0
2011	36	23-13	0.0-0	2.0-3	0
Totals	57	40-17	0.0-0	3.0-5	0



### **#9 Marcus Rios**

Defensive Corner Fr./6-0/180 Elk Grove, CA/Cosumnes Oak HS

**UCLA** - Marcus graduated early from high school and participated in 2012 spring practice.

HIGH SCHOOL - Coached by Ryan Gomez ... Four star recruit according to rivals. com and the No.21 cornerback in the nation ... No.32 recruit in California according to rivals.com ... Scout.com four-star recruit and the No. 19-ranked cornerback in the nation ... A SuperPrep All-American rated as the No. 32 defensive back in the nation ... Rated as the No. 29 prospect in the CA/NV/HI region by SuperPrep ... ESPN three-star recruit, No. 25 cornerback in the nation and No. 47 prospect in California ... Named first-team MaxPreps Sacramento-Joaquin Section team ... Firstteam All-Metro selection by Sacramento Bee ... As a senior, he ran 23 times for 136 yards, caught 11 passes for 118 yards and a touchdown ... Totaled 59 tackles, four interceptions, 16 passes defended ... Returned seven punts for 12.7 yard average ... As a junior, he made 47 tackles, one interception.

**PERSONAL** - Full name: Marcus Rios ... Born: October 25, 1994 in Merced, CA ... Parents: Richard and Ivy Rios ... Has seven brothers - Chris, Travionne, Giovanni Ernest, William, Trevaun and Hunter ... Has two sisters - Martina and Jessica ... Biggest athletic thrill was moving to varsity on his 15th birthday and running a kickoff back for a touchdown on his first play ... Famous athlete he admires is Muhammad Ali ... Hobbies include working out.



### **#2 Brandon Sermons**

Defensive Corner RS-Jr./6-0/195 Diamond Bar, Ca/Diamond Ranch HS

**UCLA** - Brandon is one of several players vying for a spot in the secondary ... Gained valuable experience in 2011 (12 games) after not playing in 2010 due to a fractured left femur he suffered during spring practice.

**2011** - Saw action in 12 games off the bench in the secondary and on special teams ... Had a career-best two tackles in the bowl game against Illinois ... Made one tackle in games against Cal, Arizona State and Utah.

2010 - Did not see game action due to his spring injury.

**2009** - Appeared in each of the last nine games of the season, primarily on special teams ... Played six snaps in secondary at Washington State and was credited with one tackle.

HIGH SCHOOL - Attended Diamond Ranch HS in Pomona, CA for two years ... Rated No.28 prospect in California by rivals.com ... Member of scout.com California 101 (No. 35 prospect) ... SuperPrep All-Far West (No. 39 prospect) ... Scout.com West Hot 150 (No. 48) ... Earned four stars from rivals.com ... Awarded three stars from scout.com ... Rated No. 33 cornerback nationally by both ESPNU and rivals. com ... Ranked No. 34 cornerback nationally and No. 4 in the West by scout.com ... PrepStar All-West Region selection ... *Tacoma News-Tribune* Western 100 ... Named All-State Division II first team by MaxPreps ... Named to the GoldenStatePreps. com All-State third team and All-Southern California second team ... CalHiSports. com All-State third team ... CIF-Southern Section Southeast Division first team ... Led his high school to the Southeast Division title game ... As a senior, he recorded 51 tackles in 12 games ... Also participated in track and field.

**PERSONAL** - Full Name: Brandon William Sermons ... Born: June 1, 1991 in Bellflower, CA ... Parents: William and Joyce Sermons ... Has a brother, Rodney, and three sisters, Thaiese, Tori and Brittany ... Director's Honor Roll in Fall 2009 ... History major.

**Career Highs** 

36

Tackles - 2 vs. Illinois, 2011

### TACKLE STATISTICS - B. SERMONS

Year	TT	T-AT	Sacks	TFL	INT (Td)	
2009	1	I-0	0.0-0	0.0-0	0	
2011	5	2-3	0.0-0	0.0-0	0	
Totals	6	3-3	0.0-0	0.0-0	0	



### #56 Xavier Su'a-Filo

Offensive Tackle So./6-4/295 Pleasant Grove, UT/Timpview HS

**UCLA** - Xavier returns to UCLA after serving a two-year Mormon mission in Alabama and Florida ... Re-enrolled in school for the 2012 Winter Quarter and was back in action on the field this past spring ... Was a starter at left tackle in his freshman season of 2009.

**2009** - Started all 13 games at left tackle ... Most starts by a Bruin true freshman at any non-kicking position ... Became the first Bruin true freshman to start a season-opener on the offensive side of the ball ... Earned Honorable Mention All-Pac-10 honors ... Named second-team Freshman All-American by Phil Steele and third-team by colllegefootballnews.com ... Sporting News Pac-10 All-Freshman team selection ... Co-winner of UCLA's John Boncheff, Jr. Memorial team award for Rookie of the Year.

HIGH SCHOOL - Started for three seasons at Provo (UT) Timpview HS for coach Louis Wong ... Parade Magazine first team All-American ... EA Sports first-team All-American ... PrepStar All-America selection ... Selected to play in the Under Armour All-America game ... SuperPrep No. 11 offensive lineman ... Rated No. 1 offensive guard in West by scout.com ... No. 35 prospect and No. 3 offensive tackle nationally by ESPNU ... Ranked No. 63 among all prep players by rivals.com ... Rated No. 78 prospect by The Sporting News ... No. 7 offensive tackle according to rivals.com ... Scout.com West Hot 150 (No.8) ... Earned four stars from scout.com and rivals.com

... Selected second-team All-America and first-team Medium Schools All-American by MaxPreps ... Long Beach Press-Telegram Best in the West selection ... Ranked No. I player in the state of Utah by rivals.com ... Named Utah State 4A Offensive Player of the Year in 2008 ... Utah 4A first-team All-State in 2007 and 2008 ... Helped to lead his high school team to the state championships in 2006, 2007 and 2008 ... His teams set a state record for most consecutive wins (36).

**PERSONAL** - Full Name: Xavier Filoitumua Su'a-Filo ... Born: January I, 1991 in American Fork, UT ... Parents: Paul and Candida Su'a-Filo ... Has two sisters, Hayley and Natasha, and a brother, Wilson ... Lists his biggest athletic thrill to date as blocking a punt in the 2008 State Championship game which led to a momentum-shifting score ... Hobbies include video games and hanging out with friends ... He is an Eagle Scout. ... Undeclared major.



**UCLA** - Tai graduated early from high school and enrolled at UCLA in 2011 Winter Quarter ... Used his first season as one of development, both in technique and in strength ... Figures to add depth along the line and compete at defensive end.

**2011** - Did not see game action in his first year in the program and has four seasons of eligibility remaining.

**HIGH SCHOOL** - Rated No. 42 player in the CA/HI/NV area by SuperPrep ... Earned three stars from scout.com ... Ranked No. 61 among defensive ends by scout.com ... Earned three stars from ESPN.com ... Led his team to an 11-2 record and earned All-State and All-Region honors ... Made 70 tackles, including 15 sacks, despite playing just eight games due to a foot injury ... Saw action at defensive end, tight end and quarterback ... Had three sacks in the final five minutes of the Sunrise Region semifinals ... Team won the Southeast Division title ... As a junior, he made 40 tackles, including six sacks, passed for 588 yards and three touchdowns and ran for 119 yards and five scores.

**PERSONAL** - Full Name: Samuela Latu Tai ... Born:August 16, 1992 in Aurora, CO ... Parents: Taani and Debbie Tai ... Has one sister, Kiana, and two brothers, Albert and Toa ... Hobbies include listening to music ... Admires his cousins Haloti Ngata of the Baltimore Ravens and Fui Vakapuna of the Cincinnati Bengals ...Goal is to become a lawyer ... Undeclared major.



### **#96 luta Tepa**

Defensive End RS-Jr./6-2/255 Long Beach, CA/Long Beach Poly HS

**UCLA** - luta figures to compete for playing time at defensive end ... Possesses good quickness and gained valuable experience in 2011, his first full season of action.

**2011** - Appeared in 13 games off the bench ... Made one stop and had a fumble recovery at Houston ... Had two stops against San Jose State, 0.5 for loss, and one versus Texas ... Made two tackles, one for loss, at Oregon State ... Totaled two tackles each in games against Utah (one sack), Arizona and Washington State ... Made three tackles against Colorado, with one for loss ... One stop at USC ... Credited with two tackles at Oregon, one for loss ... Did not record a tackle against Illinois.

**2010** - Saw action off the bench in the first three games of the season, before injuring his shoulder (torn pectoral muscle) ... Sat out the remainder of the season following surgery and has been granted a substitute season of eligibility ... Had two tackles each in games against Kansas State (0.5 sack) and Stanford ... Played against Houston, but was not credited with a tackle before being injured.

**2009** - Saw action off the bench in five games ... Did not play in the first four games of the season ... Credited with one tackle in his first game against Oregon ... Appeared for limited action against Cal, at Oregon St. and Washington, but did not record a tackle ... On the field for 11 snaps at Washington State.

HIGH SCHOOL - Played four seasons at Long Beach (CA) Polytechnic HS for coach Raul Lara ... Rated No. 3 defensive end in the state of California and No. 5 in the West by scout.com ... Ranked No. 40 nationally among defensive ends by scout. com ... Rated No. 78 defensive end by ESPNU ... Member of scout.com California 101 (no. 44) ... SuperPrep All-Far West No. 51 prospect ... Scout.com West Hot 150 (No.68) ... Rated No.63 California prospect by rivals.com ... Earned three stars from scout.com and rivals.com ... Rated No. 39 strongside defensive end by rivals.com ... Selected first-team All-America by MaxPreps ... PrepStar All-West Region selection ... Named All-State Division I first team by MaxPreps ... CalHiSports.com All-State first team ... Named to GoldenStatePreps.com All-State first team and All-Southern California first team ... CIF-SS Pac-5 Division first team ... Named L.A.Times Lineman of the Year ... As a senior, he made 107 tackles, including 16 sacks and 19 tackles for loss while serving as team captain ... Named Moore League Defensive Lineman of the Year ... First-team all-league selection ... Helped his high school team win the CIF-SS Pac-5 title and reach California State Open Division title game ... Also played one season of volleyball.

**PERSONAL** - Full Name: luta Tepa, Jr. ... Born: April 22, 1991 in Long Beach, CA ... Parents: luta and Alameda Tepa ... Has a brother, Josh, and a sister, Kathy ... Lists his biggest athletic thrill to date as stopping Orange Lutheran on a last-minute scoring opportunity in a 2007 Pac-5 CIF semi-final win ... Lists NFL defensive linemen Jared Allen and Julius Peppers as the athletes he admires the most ... Hobbies include football, basketball, volleyball; listening to music; hanging out with friends ... Director's Honor Roll in Winter 2010 ... Sociology major.

#### **Career Highs**

Tackles - 3 vs. Colorado, 2011 Tackles for loss - 1.0, 4 times, last 1.0 at Oregon, 2011 Sacks - 1.0 at Utah, 2011

#### **TACKLE STATISTICS - I.TEPA**

Year	TT	T-AT	Sacks	TFL	INT (Td)
2009	1	I-0	0.0-0	0.0-0	0
2010	4	2-2	0.5-3	0.5-3	0
2011	19	12-7	1.0-6	4.5-16	0
Totals	24	15-9	1.5-9	5.0-19	0



### **#25 Damien Thigpen**

Running Back RS-Jr./5-8/178 Gainesville, VA/Stonewall Jackson HS

**UCLA** - Damien is a versatile all-around performer who possesses outstanding speed ... Gained valuable experience his first two seasons and could develop into a big-play threat ... Will look to take advantage of his open-field ability ... Could also contribute as a kick returner.

2011 - Did not see game action and has two seasons of eligibility remaining.

**2010** - Appeared in eight games, contributing as a special teams performer and f-back ... Also practiced in the secondary on defense ... Caught one pass for nine yards against Houston ... Had one rush for 22 yards against Houston ... Returned nine kickoffs for a 21.3 average ... Credited with five tackles on special teams, with a best of two stops in the game at Cal ... Injured his shoulder against Arizona (game eight) and sat out the remainder of the season.

**2009** - Appeared in all 13 games ... Saw special teams duty in 13 contests and was credited with 11 tackles and one forced fumble ... Had 62 yards net rushing on 26 carries ... Caught seven passes for 41 yards ... Returned four kickoffs for an 18.0 average ... Carried six times in the opener against San Diego St. for four yards ... Had two kickoff returns against Kansas St. for 45 yards, one of 28 ... Carried three times for 28 yards at Stanford, including a 13-yard burst ... Had six rushes for 14 yards against Oregon and caught two passes(12) ... Ran three times for 10 yards against Cal and made two catches(10) ... Carried once for four yards at Arizona ... Carried once and made a special teams tackle at Oregon St. ... Netted six yards on three carries versus Washington ... Carried twice for one yard at Washington St. ... Caused a fumble on special teams against Arizona St. that led to a field goal ... Made two special teams tackles at USC ... Had one carry and one tackle in the bowl win over Temple.

HIGH SCHOOL - Earned four letters for football at Stonewall Jackson HS in Manassas, VA for coach Loren Johnson ... Ranked No. 24 nationally among "athletes" by ESPNU ... Rated No. 25 athlete by rivals.com ... Rated No. 33 running back by scout.com ... Rated No. 13 prospect in Virginia by rivals.com ... Rated No. 2 running back in the state of Virginia by scout.com ... Earned four stars from scout.com and rivals.com ... SuperPrep All-Mid Atlantic Region and rated No. 29 prospect in Virginia ... PrepStar All-Atlantic Region as a defensive back ... Played just five games as a senior due to a shoulder injury ... Rushed for 806 yards and 16 touchdowns on 123 carries ... Two-year team captain and four-year varsity starter ... Named All-District and All-Region for four years ... Carried 79 times for 632 yards as a junior and scored seven touchdowns in the six games he played ... As a sophomore, he rushed 60 times for 600 yards and seven touchdowns in 10 games ... Also earned four letters in track and field for coach Deon Taylor ... Served as team captain for four seasons ... Earned All-State, All-Region and All-District for all four years in the 55 meter dash, 200 meter dash and 300 meter hurdles ... Named a track All-American in the 300m hurdles ... Had best times of 6.33 in 55 meters and 34.54 in the 300m.

**PERSONAL** - Full Name: Damien Hunter Thigpen ... Born: July 9, 1991 in Mississippi ... Parents: Douglas and Tracy Thigpen ... Has one brother, Dylan ... Dad played football at Southern Mississippi (1987-89) ... His uncle, Gene Lang, played football for LSU and for seven seasons in the NFL with the Denver Broncos and Atlanta Falcons ... Lists his biggest athletic thrill to date as winning the Virginia State Championship in the 300 meter hurdles as both a sophomore and junior ... Former NFL standout Walter Payton is the athlete he admires the most ... He lists drawing as a hobby ... Named to the Athletics Director's Honor Roll in Winter 2012 ...Afro-American Studies major.

#### Career Highs

Rushing Yards - 28 at Stanford, 2009

Rushing Attempts - 6 vs. San Diego State, 2009; at Stanford, 2009 Receptions - 2 vs. Cal, 2009; vs. Oregon, 2009

Receiving Yards - 12 vs. Oregon, 2009

### **RUSHING STATISTICS - D.THIGPEN**

Year	тсв	Yds	YL	Net	Avg	TD	Lg
2009	26	81	19	62	2.4	0	13
2010	1	22	0	22	22.0	0	22
Totals	27	103	19	84	3.1	0	22

RECEIVING STATISTICS - D.THIGPEN						
Year	No	Yds	Avg	TD	Lg	
2009	7	41	5.9	0	8	
2010	I	9	9.0	0	9	
Totals	8	50	6.3	0	9	



# #95 Brandon Tuliaupupu

Nose Tackle RS-Fr./6-1/315 La Verne, CA/Claremont HS

**UCLA** - Used his first season to improve his technique and strength and is ready to compete at nose tackle.

**2011** - Did not see game action in his first year in the program and has four seasons of eligibility remaining.

**HIGH SCHOOL** - Lettered three seasons as a right guard and defensive tackle at Claremont, CA HS for coach Mike Collins ... PrepStar All-Region selection ... Earned three stars from rivals.com, scout.com and ESPN.com ... Rated among the top 100 players in California (No. 90) by rivals.com ... Ranked No. 52 nationally among defensive tackles by rivals.com and No. 77 by ESPN.com ... Rated No. 113 player in CA/HI/NV area by SuperPrep ... Named 1st team All-Inland Valley in 2011 ... Served as senior team captain ... First-team All-Sierra League ... Named team Lineman of the Year in all three seasons ... Had 63 tackles, 4 sacks as a senior ... Recorded 41 tackles and two sacks as a junior ... Also lettered three years in track and field (shot and discus) for coach Veronica Amarasekara.

**PERSONAL** - Full Name: Brandon Petoni Tuliaupupu ... Born: November 4, 1993 in Los Angeles, CA ... Parents: Tumusa and Tofoipupu Tuliaupupu ... Has two older brothers, Roketi and Taylor, and three older sisters, Olympia, Cierra and Tafaifa ... His uncle, Jesse Sapolu, played 13 seasons in the NFL for the 49ers ... Two uncles and an aunt attended UCLA ... Lists his biggest thrill in sports as a come-from-behind upset win over Chino Hills HS in his senior season ... Lists NFL lineman Haloti Ngata as the athlete he admires the most ... Hobbies include spending time with family and friends, watching movies and playing video games ... Enjoys watching the Food Channel and likes to cook ... Undeclared major.



# **#12 Aaron Wallace**

Outside Linebacker RS-Fr./6-2/230 San Diego, CA/Rancho Bernardo HS

**UCLA** - Aaron graduated early from high school and enrolled at UCLA for 2011 Winter Quarter ... Looked good in his second Spring practice ... Will compete at outside linebacker.

 ${\bf 2011}$  - Did not see game action in his first year in the program and has four seasons of eligibility remaining.

HIGH SCHOOL - Played football under coach Brad Elrod at Rancho Bernardo, CA HS ... Earned three stars from rivals.com and scout.com ... Ranked No. 34 among outside linebackers by scout.com ... Rated No. 61 player in CA/HI/NV area by Super Prep ... PrepStar All-Region selection ... Member of the *Tacoma News Tribune* Western 100 ... Earned three stars from ESPN.com ... Also rated No. 62 among all linebackers by rivals.com ... Rated No. 88 player in California by rivals.com ... Missed his entire senior high school season due to a torn ligament in his ankle ... Made 65 tackles as a junior ... Also participated in track and field at Rancho Bernardo.

**PERSONAL** - Full Name: Aaron Jon Wallace, Jr. ... Born July 8, 1993 in Los Angeles, CA ... Parents: Aaron Wallace Sr. and Sandra Broussard ... Father was a three-time All-Southwest Conference linebacker at Texas A&M (1986-89) ... He was a Lombardi semifinalist in 1989 ... Dad was selected in the second round of the 1990 NFL draft by the Raiders and went on to play eight seasons in the NFL ... Hobbies include playing video games ... Wallace is one-quarter Chinese ... Undeclared major.



# **#75 Chris Ward**

Offensive Guard Jr./6-4/305 Huntington Beach, CA/Mater Dei HS

 $\mbox{UCLA}$  - Chris gained valuable starting experience in 2011 and will hope to get back into the mix during the Fall.

**2011** - Made his first career start in the opener at Houston ...Also started against San Jose State ... Came off the bench against Texas and at Arizona ... Started at Oregon State and at Stanford ... Missed the balance of the season due to a knee injury and underwent surgery on Dec. 13 ... Named to honorable mention All-Pac-12 Academic team.

**2010** - Made his debut in the fourth quarter of the win at Texas, taking over at right guard when Eddie Williams was forced from the game due to dehydration/cramps. He played in three games, including most of the second half against USC.

**HIGH SCHOOL** - Played three seasons of football at Santa Ana, CA Mater Dei HS for coach Bruce Rollinson ... Played left tackle as a senior and junior; left guard as a sophomore ... *Parade Magazine* All-American ... PrepStar Dream Team selection (No. 77 national prospect) ... Ranked No. 240 national prospect and No. 8 offensive guard by scout.com ... Rated No. 10 offensive guard by rivals.com ... Rated No. 14 center/guard nationally by Tom Lemming ... Rated No. 15 offensive guard by ESPN. com ... Rated No. 44 player in the West by scout.com ... EA Sports honorable mention All-American ... Member of *Tacoma News Tribune* Western 100 ... Golden State Preps. com All-State third team and All-SoCal second team ... Earned four stars from both scout.com and rivals.com ... As a senior, he was named first-team All-CIF-SSAII-Pac-5 Division ... Trinity League Most Valuable Lineman ... First-team All-State ... Served as team captain ... Named to *LA. Times* All-Star team ... As a sophomore, she earned All-State underclass honors.

**PERSONAL** - Full Name: Chris James Ward ... Born: September 22, 1991... Parents: Perry and Liz Ward ... Has an older brother, Erik, and an older sister, Jennifer (played volleyball at Georgetown) ... Lists his biggest thrill in sports as beating Servite HS at Angel Stadium of Anaheim during his sophomore season ... Lists NBA standout LeBron James as the athlete he admires the most ... Hobbies include playing basketball ... Originally went to Mater Dei intent on playing basketball after being in a club program for eight years ... Athletic Director's Honor Roll in Winter 2011 ... Pre-Political Science major.



# **#77 Torian White**

Offensive Tackle RS-Fr./6-5/285 Inglewood, CA/Lakewood HS

**UCLA** - Promising young player who used his first year in the program to develop his strength and technique ...Will compete at an offensive tackle position.

**2011** - Did not see action in this first year in the program and has four seasons of eligibility remaining.

**HIGH SCHOOL** - Played at Lakewood HS for coach Thadd MacNeal ... Ranked the nation's No. 43 offensive tackle by scout.com ... Rated No. 5 offensive tackle in the West by scout.com ... PrepStar All-Region selection ... Rated No. 47 player in CA/HI/NV area by SuperPrep ... Earned three stars from ESPN.com, rivals.com and scout.com ... Member of Tacoma News-Tribune Western 100 ... GoldenStatePreps. com All-Aouthern California second team ... Played in Offense/Defense All-Star game ... White's 2009 Lancer team snapped Long Beach Poly's 80-game league win streak and captured the school's first league title in 26 years ... The team advanced to CIF Pac-5 Division semifinals in 2008 and 2009 and finshed with a 10-2 record in 2010 ... Also earned letters in volleyball and basketball.

**PERSONAL** - Full Name:Torian Joseph White ... Born:April 28, 1993 in Inglewood, CA ... Parents: Joe and Doreen White ... Has one younger brother, Jason ... Lists NFL standout Troy Palamalu as the athlete he admires the most ... Hobbies include watching movies ... Interested in a Psychology major and a career as a therapist ... Named to the Athletics Director's Honor Roll in Winter 2012 ... Pre-Psychology major.

# **RETURNING BRUINS**



## **#92 Brandon Willis**

Nose Tackle RS-So./6-2/280 Duncan, SC/Byrnes HS/North Carolina

**UCLA** - This talented youngster transferred back to UCLA in August of 2011 from the University of North Carolina and joined the Bruins for Fall practice ... He originally enrolled out of high school at North Carolina in January of 2010 before transferring, for the first time, to UCLA ... He returned to Carolina in May, 2011 and attended summer school, before he transferred back to UCLA in August, 2011... Was on the scout team in practice during the Bruins' 2011 season.

**2011** - Transferred back to UCLA in August, 2011 after returning to North Carolina in time to enroll in summer school classes, which began in May, 2011 ... Did not see game action at UCLA, as he had to sit out per transfer rules, and has three seasons of eligibility remaining.

**2010** - Transferred from the University of North Carolina where he had enrolled in January of 2010 ... He left UNC football fall camp in early August, 2010 and transferred to UCLA for family reasons ... He had attended classes at UNC in the 2010 spring semester and two sessions of summer school ... Transferred to UCLA two weeks into Carolina's fall training camp on Aug. 19 ... He attended classes in UCLA's Fall and Winter quarters and then transferred back to UNC ... Did not see game action in his first year at UCLA.

HIGH SCHOOL - Attended James F. Byrnes High School in Duncan, SC ... Played in the U.S. Army All-America game ... Considered the No. 6 defensive tackle in the nation and the 69th-best player in the nation by rivals.com ... Member of the rivals 100 team and ranked as the No. 3 player in South Carolina by rivals.com and the No. 4 player in South Carolina by the Charlotte Observer ... Rated the No. 8 defensive tackle in the country by scout.com ... Ranked as the nation's No. 5 defensive tackle by Tom Lemming ... Earned first-team all-state, all-region and all-conference honors in his final two prep seasons ... Named conference defensive lineman of the year as a senior ... Credited with 127 tackles, including 13 sacks as a senior ... Made 144 stops, including 24 tackles for loss and 13 sacks in his junior season.

**PERSONAL** - Full Name: Brandon Willis ... Born: August 5, 1991 ... Parents: Gary and Wanda Willis ... Pre-History major.



# #55 Ben Wysocki

Offensive Guard RS-Fr./6-4/295 Seal Beach, CA/Los Alamitos HS

**UCLA** - Worked on developing his strength and technique during his first year in the program and will compete at a guard position.

**2011** - Did not see game action in his first year in the program and has four seasons of eligibility remaining.

**HIGH SCHOOL** - Played three seasons at Los Alamitos, CA HS for coach John Barnes as an offensive tackle ... Starter in 22 varsity games ... National Football Foundation and College Hall of Fame Scholar Athlete award winner ... Rated as the nation's No. 40 offensive guard by ESPN.com ... Ranked No. 45 among guard prospects by scout.com ... Rated No. 34 player in CA/HI/NV area by SuperPrep ... PrepStar All-Region selection ... Rated No. 10 offensive guard in the West by scout. com ... Earned three stars from scout.com and rivals.com ... Member of Tacoma News Tribune Western 100 ... GoldenStatePreps.com All-Southern California first team ... SectionSports.com All-Southern Section first team ... All-Orange County second team ... First-team all-league as a senior ...Team Offensive Player of the Year award winner ... 1,200-pound Lifting Club member ... School won Sunset League championship in 2010 and 2008.

**PERSONAL** - Full Name: Benjamin David Wysocki ... Born:May 12, 1992 in Seal Beach,CA... Parents:David and LisaWysocki... Has one brother,Joe,and two sisters, Ryan and Emma ... His biggest thrill to date was to defeat Edison to win the league title as a senior ... Lists NFL standout Jake Long as the athlete he most admires ... Hobbies include snowboarding, surfing and bike rides ... Named to the Athletics Director's Honor Roll in Winter 2012 ... Undeclared major.



## #85 John Young

Y Receiver RS-So./6-3/255 Redondo Beach, CA/Loyola HS

**UCLA** - Young, who worked at tight end the last two seasons, will compete at the y receiver position.

2011 - Did not see game action.

 ${\bf 2010}$  - Sidelined all year due to summer shoulder surgery and has three seasons of eligibility remaining.

HIGH SCHOOL - Played three seasons at Los Angeles Loyola HS for coaches Jeff Kearin and Adam Guerra ... Saw action at tight end and defensive line ... Rated No. 25 tight end nationally by scout.com ... Ranked No. 29 tight end by rivals.com ... No. 93 player in California (rivals.com) ... No. 106 player in CA/NV/HI region (Super Prep) ... Earned three stars from both rivals.com and scout.com ... Rated No. 69 tight end by ESPN.com ... No. 81 player in California (scout.com) ... PrepStar All-Region selection ... Made 27 receptions in his career for 360 yards in a runoriented attack ... Named all-league tight end as a junior and senior ...Also lettered three seasons in basketball for coach Jamal Adams and averaged 7.5 points and 8.0 rebounds per game.

**PERSONAL** - Full Name: John Harding Young ... Born: May 21, 1992 in Torrance, CA... Parents: Harding and Kimberly Young ... Mom was a UCLA song girl ... Has a younger brother, Matthew, and a younger sister, Hailey ... Lists his biggest thrill in sports as scoring the winning touchdown against Chaminade HS in his junior year ... Lists NFL tight end Antonio Gates as the athlete he admires the most ... Member of the Monogram Club and African-American Association ... Athletic Director's Honor Roll in Winter 2011, Spring 2011, Winter 2012 ... Undeclared major.



**UCLA** - Jordan ranked third on the team in tackles in 2011 and tied for second in tackles for loss ... Has a bright future at outside linebacker.

**2011** - Appeared in 13 games and made four starts ... Finished third on the team in tackles with 60 ... Tied for second on the team with 6.0 tackles for loss ... Came off the bench at Houston to make five tackles, one for loss ... Started against San Jose State and totaled five tackles ... Came off the bench against Texas and made eight stops ... Four tackles, 1.5 for loss at Oregon State ... Collected four tackles, 1.0 for loss, in a start at Stanford ... One stop vs. Washington State ... Made two stops at Arizona ... Three tackles in start against Cal ... Had one tackle vs. Colorado ... Four tackles at USC, 0.5 for loss ... Made eight tackles in Pac-12 Championship game at Oregon ... Tied for team lead with 10 tackles, two for loss, in start vs. Illinois ...Also made his first career interception.

**2010** - Appeared in 11 games and made four starts ... Named to rivals.com Pac-10 All-Freshman team ... Made his debut versus Stanford ... Saw action against Houston and made one sack ... Played at Texas ... Credited with two tackles versus WSU and at Cal ... Came off the bench versus Arizona following Steve Sloan's injury to make six tackles, one sack ... Made his first career start versus Oregon State and led the Bruins with nine tackles, including a 13-yard sack ... Made five tackles at Washington ...Totaled five stops at Arizona State ... Credited with two tackles versus USC before being sidelined with concussion-like symptoms ... Defensive tri-winner of UCLA's John Boncheff, Jr. Memorial Award for Rookie of the Year.

HIGH SCHOOL - Played four seasons at Huntington Beach, CA Edison HS for coach Dave White ... EA Sports second-team All-American ... Rated No. 4 inside linebacker and No. 205 national prospect by rivals.com ... Ranked No. 267 national prospect and No. 9 middle linebacker by scout.com ... Earned four stars from rivals.com and scout.com ... PrepStar All-Region selection ... Rated No. 29 player in California by rivals and No. 38 by scout ... Rated No. 43 player in CA/NV/HI region by SuperPrep ... Rated No. 51 player in West by scout.com ... Member of *Tacoma News-Tribune* Western 100 ... *Long Beach Press-Telegram* Best in the West honorable

# **RETURNING BRUINS**

mention ... MaxPreps All-California first team ... GoldenStatePreps.com SoCal Defensive Player of the Year ... GoldenStatePreps.com All-State first team and All-SoCal first team ... Orange County Register Defensive Player of the Year ... CIF-SS Pac-5 Division Defensive Player of the Year ... Named to *L.A.Times* All-Star team ... Two-time Defensive MVP of the Sunset League ... Made 164 tackles as a senior, including 3.5 sacks and 10 tackles for loss ... Also lettered two seasons in basketball for coach Rich Boyce and one year in wrestling for coach Luis Renteria.

**PERSONAL** - Full Name: Jordan Dean Zumwalt ... Born: October 13, 1991 in LaHabra, CA... Parents: Rick and Nanette Zumwalt ... Dad played football at Arizona State (1986-87) ... Mom was a three-sport athlete in high school ... Has a brother; Erick, and two sisters, Deidre and Olivia ... Lists his biggest thrill in sports as receiving a football scholarship ... Lists NFL linebacker Ray Lewis as the athlete he admires the most ... Hobbies include weight lifting, hiking, watching movies and listening to music ... Has an interest in creating and running his own business ... Pre-Business/Economics major.

### **Career Highs**

Tackles - 10 vs. Illinois, 2011 Sacks - 1.0 vs. Houston: vs. Oregon State, 2010:

Sacks - 1.0 vs. Houston; vs. Oregon State, 2010; vs. Arizona, 2010 Tackles for Loss: 2.0 vs. Illinois, 2011

### TACKLE STATISTICS - J. ZUMWALT

Year	тт	T-AT	Sacks	TFL	INT (Td)
2010	32	20-12	3.0-22	3.0-22	0
2011	60	38-22	0.0-0	6.0-12	I
Totals	92	58-34	3.0-22	9.0-34	I



DS/RS-So.R/5-7/161

Los Angeles, CA

Loyola HS



**#89 Jordan Barrett** Y Receiver/RS-Jr./6-2/255 Oak Park, CA Notre Dame HS/UNLV



#27 Christoph Bo WR/RS-Fr./6-1/162 Palo Alto, CA Palo Alto HS



#45 Alek Cusick FB/RS-Jr./6-0/215 Orem, UT Orem HS



**#22 Roosevelt Davis** F Receiver/RS-Fr./5-6/155 Lancaster, CA Paraclete HS



Hesperia HS



**#18 Mike Fafaul** QB/Fr./6-2/200 Cockeysville, MD Fork Union Acad.



**#49 Luke Gane** FB/RS-So./6-1/242 Huntington Beach, CA Edison HS



**#5 I Tre Hale** C/RS-So./6-2/275 Rancho Cucamonga, CA Damien HS



**#32 Sam Handler** WR/Fr./6-1/195 Barrington, IL Barrington HS



**#45 Peter Hajimihalis** LS/RS-Fr./5-6/180 Hunt Valley, MD St. Paul's HS



**#53 Christopher Longo** LS/RS-Fr./6-3/200 La Canada, CA St. Francis HS



**#47 Ryan Medina** LB/RS-Sr./6-1/230 Oxnard, CA St. Bonaventure HS



**#67 Michael Padovese** OT/RS-Fr./6-5/322 Marin, CA Marin Catholic HS



**#39 Dylan Price** DS/RS-So./5-10/190 Mission Viejo, CA Mater Dei HS



**#88 Jerry Rice, Jr.** WR/RS-Jr./5-11/185 Atherton, CA Menlo School



#44 Phillip Ruhl FB/RS-So./6-0/235 Stockton, CA Lincoln HS



**#81 Tyler Scott** WR/RS-Fr./6-2/205 Novato, CA Marin Catholic HS



**#86 Logan Sweet** WR/RS-Fr./6-0/185 Mission Viejo, CA Santa Margarita HS



**#29 Erick Zumwalt** DC/RS-Fr./5-10/165 Huntington Beach, CA Edison HS





## **#24 Ishmael Adams**

Defensive Corner Fr./5-8/186 Woodland Hills, CA/Oaks Christian HS

HIGH SCHOOL - Played at Westlake Village, CA Oaks Christian HS for coach Bill Redell ... Ranked the No. 7 cornerback in the nation by scout.com and a four-star recruit ... No. 117 prospect in the nation, No. 10 cornerback and the No. 20 recruit in California according to rivals.com ... Rated the No. 10 cornerback in the nation and the No. 14 player in California by ESPN and a four-star recruit ... Selected for the U.S. Army All-Ámerican Bowl (made an interception) ... As a senior, he carried 89 times for 717 yards and nine touchdowns ... He caught 29 passes for 476 yards and four touchdowns ... Credited with 34 tackles, one sack and two interceptions ... Returned six punts for a 13.3 yard average and three kickoffs for a 22.0 yard average ... Named All-CIF Northern Division at defensive back ... Rated No. 9 defensive back in the nation, No. 11 player in CA/NV/HI region and a Super Prep All-American ... Tom Lemming All-American ... Named to All-Ventura County team All-Southland selection by Los Angeles Times and Daily News ... As a junior, he had 52 tackles and four interceptions, two of which were returned for touchdowns ... Rushed for 1,006 yards and scored 11 touchdowns ... Made 13 receptions for 194 yards and two touchdowns ... Also lettered in track and field (100m, 4 x100 relay, long jump, 4 x 400 relay, 200m) and basketball.

**PERSONAL** - Full Name:Ishmael LeeAdams ... Born:January 21, 1994 in Inglewood, CA... Parents: Stefon and Febe Adams ... Dad was drafted in the third round of the 1985 NFL Draft and played defensive back (1986-90) with the Raiders, Browns and Dolphins ... Has one brother, Blake, who plays football at Tennessee Tech ... Lists his biggest thrills in sports as playing in the Army All-American Game and winning the state 4 x 100 relay team ... Lists Kobe Bryant, Floyd Mayweather, Darrelle Revis and Michael Jordan as the athletes he admires the most ... Hobbies include watching movies, playing sports, competing and hanging out with friends ... Interested in a career in dentistry.



# **#20 Justin Combs**

Defensive Corner Fr./5-7/162 Mount Vernon, NY/Iona Prep

**HIGH SCHOOL** - Played at Iona Prep for coach Victor Quinlo ... A two-star recruit according to scout.com and the No. 132 cornerback in the nation ... Twostars according to rivals.com ... Ranked No. 5 prospect in the state of New York by SuperPrep ... Three-star recruit according to ESPN and the No. 7 prospect in New York ... Looked upon as a cornerback in college, but was the starting quarterback as a senior ... Completed 46 of 74 passes for 614 yards and four touchdowns with four interceptions ... Rushed 61 times for 196 yards and four touchdowns ... Had 45 tackles and made one interception ... Was an all-league, all-city, all-state and All-American performer in high school.

**PERSONAL** - Full Name: Justin Dior Combs ... Born: December 30, 1993 in Mount Vernon, NY ... Father is music mogul and entrepeneur Sean Combs ... Mother is Taneika Hooten ... Has two brothers - Niko Brim and Christian Combs ... Has four sisters - Madison Brim, Jessie Combs, D'lila Combs and Chance Combs ... His biggest athletic thrill was socring a game-winning touchdown ...Admires Philadelphia Eagles quarterback Michael Vick ... Likes to dance ... Chose UCLA because he loved the program, campus and tradition ... Interested in majoring in Business Marketing.



# #10 Jeremy Castro

Linebacker Fr./6-2/250 San Diego, CA/Vista Murrieta HS

**HIGH SCHOOL** - Played at Vista Murrieta HS for coach Coley Candaele ... Fourstar recruit according to scout.com ... Four-stars according to rivals.com ... No. 17 weak side defensive end in the nation and No. 40 prospect in the state of California according to rivals.com ... Nation's No. 21 outside linebacker according to scout. com ... MaxPreps Div.1All-State selection ... Rated No. 45 defensive lineman in the nation, No. 26 player in CA/NV/HI region and a SuperPrep All-American ... ESPN's No.88 player in California and No. 104 defensive end ... NorthValleyTimes All-Area pick ... All-Riverside County selection ... All-Inland Division Defensive Player of the Year ... Made 106 tackles, 11 sacks in helping team win CIF-SS Inland Division title as a senior ... As a junior, he recorded 118 tackles, 13 sacks and three fumbles caused.

**PERSONAL** - Full Name: Jeremy Castro ... Born: March 16, 1994 in San Diego, CA... Parent: Floretta Crenshaw ... Has two brothers, Joe and Juan ... Lists his biggest thrill in sports as being able to play at UCLA ... Lists the NFL's Terrell Suggs as the athlete he admires the most ... Hobbies include playing games.



# **#58 Colby Cyburt**

Offensive Line Fr./6-4/265 San Juan Capistrano, CA/Mission Viejo HS

41

**HIGH SCHOOL** - Played three varsity seasons at Mission Viejo HS for coach Bob Johnson as a left tackle ...A three-star recruit according to scout.com ... Rated as scout.com's No. 50 offensive tackle in the nation ... Three-star rivals.com recruit who is ranked as the No. 48 offensive tackle in the country ... No. 57 prospect in California according to rivals.com ... SuperPrep's No. 49 recruit in the CA/NV/HI region ... ESPN three-star performer who is the No. 79 prospect in California and No. 89 offensive tackle in the nation ... A National Football Foundation and College Hall of Fame Scholar-Athlete ... As a senior, he served as team captain ... Named ESPN All-Western United States first team ...All-CIF Pac-5 Division performer at offensive line ... Named to MaxPrep's Division I All-State team ... Earned Player of the Game honors in LaQuinta, Tesoro, Santa Margarita games ...All-South Coast League selection at offensive line who helped team advance to the CIF-SS Pac-5 title game and an unbeaten league record as a junior ... Named to the Principal's Honor Roll all four years.

**PERSONAL** - Full Name: Colby Michael Cyburt ... Born: July 10, 1993 in Laguna Hills, CA... Parents: Phil Cyburt, Ron Schreiber and Darla Schreiber ... Dad, Phil, was selected in the 1977 MLB player draft by the Pittsburgh Pirates ... Step-dad, Ron, played in the World Football League ... Lists his biggest thrill in sports as playing for the CIF Championship in Angels Stadium of Anaheim ... Lists the NFL's Joe Thomas as the athlete he admires the most ... Hobbies include lifting weights, playing basketball and hanging out with friends ... Interested in a business or economics major and a possible career in real estate.



## #15 Ka'imi Fairbairn

Kicker Fr./6-0/171 Kailua, HI/Punahou HS

HIGH SCHOOL - Ka'imi (Kah-ee-me) saw action as a kicker and punter at Punahou HS for coach Kale Ane ... Two-star recruit according to rivals.com and scout.com ... No. 9 prospect in the state of Hawaii according to ESPN ... ESPN two-star recruit ... As a senior, he put 95 percent of his kickoffs into the end zone, and hit 13 of 18 field goal tries, including one from 55 yards ... Named first-team all-state as a senior and junior and to the All-ILH Division Team ... Earned second-team all-state honors as a sophomore ... Three-year winner of the Special Team MVP Award ... Also played soccer (central defender) for coach Dave Trifonovitch ... Named first-team all-state as a senior and junior for the two-time State champs ... ILH Defensive Player of the Year his last two seasons.

**PERSONAL** - Full Name: John Christian Ka'iminoeauloameka'ikeokekumupa'a Fairbairn ... Born:Jan.29, 1994 in Kailua, HI... Parents:John and Rochelle Fairbairn... Has one younger brother, Kona, and one younger sister Kiara .... Lists his biggest thrill in sports as getting the chance to meet so many people from all over the country ... Lists the NFL's Billy Cundiff as the athlete he admires the most ... Hobbies include playing golf.



# **#3 Randall Goforth**

Defensive Corner Fr./5-10/173 Long Beach, CA/Long Beach Poly HS

HIGH SCHOOL - Played four seasons at Long Beach Poly HS for coach Raul Lara ... Three-star ranking according to scout.com ... Nation's No. 25 cornerback ... Three-star rivals.com ranking ... No. 37 cornerback in the nation and No. 71 prospect in the state of California according to rivals.com ... Rated as No. 37 player in CA/NV/HI region by SuperPrep ... Four-star recruit according to ESPN ... ESPN's No. 45 wide receiver and the No. 39 prospect in California ... As a senior, made 12 catches for 161 yards and two touchdowns ... Credited with 79 tackles, four interceptions and one fumble recovery ... As a junior, recorded 14 receptions for 245 yards and one touchdown ... Also served as a kick returner.

**PERSONAL** - Full Name: Randall Jordan Goforth ... Born: Jan. 27, 1994 in Long Beach, CA... Parents: Ronnie and Aileen Goforth... Has four brothers -- Patrick, Ronnie, Ryan, Ralen .... Lists his biggest thrill in sports as playing varsity football with his older brother Ryan ... Lists the NFL's Alterraun Verner as the athlete he admires the most ... Hobbies include playing basketball and spending time with friends and family.



42

# **#2 Devin Fuller**

Quarterback Fr./6-0/195 Norwood, NJ/Northern Valley Regional HS

HIGH SCHOOL - Played four varsity seasons at Northern Valley Regional HS for coach Brian Dunn as a quarterback, defensive back ... Four-star ranking according to scout.com and the nation's No.3 quarterback ... Nation's No.3 Athlete according to rivals.com ... Four-star ranking by rivals.com ... Ranked as rivals.com's No.37 player in the nation and the No. 2 player in the state of New Jersey ... No. 7 quarterback according to ESPN and a four-star recruit ... ESPN's No. I-rated prospect in New Jersey and No. 39 national recruit ... Played in the U.S.Army All-America Bowl ... Tom Lemming All-American ... Maxwell Award finalist ... SuperPrep All-American and the No. 4 quarterback in the nation ... As a senior, he completed 127 of 195 passes for 2,247 yards and 20 touchdowns, nine interceptions ... Had 120 rushes for 1,326 yards and 17 touchdowns ... As a junior, he completed 95 of 143 passes for 1,886 yards and 20 touchdowns, five interceptions ... Ran for 2,306 yards and 32 touchdowns ... Finished his career with over 10,000 yards of total offense (6,148 passing, 4,589 rushing) and 118 touchdowns (58 passing, 60 rushing) ... Made 40 tackles and two interceptions as a defensive back ... Also earned four letters in track (100-10.7, 200-21.6 and 400m-48.0) for coach Peter Dunn ... Earned one letter in basketball.

**PERSONAL** - Full Name: Devin Lewis Fuller ... Born: January 29, 1994 in Englewood, NJ... Parents: Bart and Cynthia Fuller ... Has one younger brother, Jordan, and a younger sister, Jasmine ... Lists his biggest thrill in sports as throwing a touchdown pass in the state championship game with 23 seconds left ... Lists the NFL's Michael Vick as the athlete he admires the most ... Hobbies include music and staying active ... Enjoys singing ... Interested in a business management major and a possible broadcasting career.



## **#70 Simon Goines**

Offensive Line Fr./6-7/314 Keller, TX/Keller Central HS

**HIGH SCHOOL** - Played four seasons at Keller, TX Central HS for coach Bart Helsley ...Three-star ranking according to scout.com ... Nation's No. 37 offensive tackle ... Three-stars according to rivals.com ... Rivals.com No. 55 offensive tackle and No.71 prospect in the state of Texas ... ESPN three-star ranking and the No.56 offensive tackle in the nation ... Rated No.77 player in Texas by ESPN ... Considered the No. 47 player in Texas by SuperPrep ... As a senior, he made 11 pancake blocks ... Had two tackles, both sacks... Also lettered in track and field and in basketball ... Advanced to regionals in track and was the leading scorer on his AAU basketball team in Dallas.

**PERSONAL** - Full Name:Simon Goines ... Born:Jan.8, 1994 in Chicago,IL... Parents: Walter and Cheryl Goines ... Has one brother, Ryan, and four sisters - Lynette, Pollette, Renee, Michell ... Lists his biggest thrill in sports as going to the playoffs in high school footbal ... Lists the NFL's Tyron Smith as the athlete he admires the most ... Hobbies include listening to music and being with friends ... The NFL's Tiki and Ronde Barber are his cousins.



## **#26 Ahmaad Harris**

Wide Receiver Fr./5-6/155 Atlanta, GA/Peachtree Ridge HS

**HIGH SCHOOL** - Played at Peachtree Ridge HS for coach Mark Fleetwood ... A two-star recruit according to scout.com ... As a senior, he made 41 catches for 495 yards and two touchdowns ... He had one rushing attempt which went for a 76-yard touchdown ... Earned first-team all-county honors ... Also named second-team all-state ... Was the offensive team captain and offensive MVP ... Also competed in track and field for his high school.

**PERSONAL** - Full name: Ahmaad RaShaun Harris ... Born December 27, 1993 in Newport News, VA ... Parents: Anthony Harris and Suzette Hardy ... Chose to come to UCLA because of its great tradition and to get a great education ... Lists his biggest athletic thrill as scoring his first touchdown in a varsity game ... Derek Jeter is the athlete he admires most ... Hobbies include shopping and hanging out with friends.



## **#89 Nate lese**

Linebacker Fr./6-4/237 Elk Grove, CA/Sheldon HS

HIGH SCHOOL - Lettered two seasons at Sheldon HS for coach Josh Crabtree ...Three-star ranking according to scout.com ... The nation's No. 61 defensive end according to scout.com ... Three-star ranking by rivals.com ... Rated as the No. 84 player in the CA/NV/HI region by SuperPrep ... ESPN three-star recruit ... Ranked No. 97 prospect in California and No. 119 defensive end by ESPN ... As a senior, he had 50 tackles, 8.5 tackle for loss, 1.5 sacks, two fumbles caused, three fumbles recovered ... Named second-team MaxPreps All-Sac.-Joaquin ... Also played tight end and made 42 receptions for 522 yards and seven touchdowns ... First-team All-Metro tight end and first-team All-Section as defensive end ... As a junior, he registered 50 tackles, three sacks, two interceptions and two fumbles caused ... Also lettered in basketball for coach Joey Rawlins.

**PERSONAL** - Full Name: Nathaniel lese ... Born: September 25, 1994 in Modesto, CA... Parents: Okesene and April lese ... Has one brother, Joseph and five sisters - Nicole, Naomi, Nahamani, Naarah, Noel ... Cousin of current Bruin Seali'i Epenesa ... Lists his biggest thrill in sports as winning sections, NorCal championship and going to State in basketball ... Lists the NFL's Troy Polamalu as the athlete he admires the most ... Hobbies include drums, piano, guitar, ukulele, singing, basketball ... Also likes to write songs.



# **#52 Carl Hulick**

Offensive Line Fr./6-2/300 Yorba Linda, CA/Esperanza HS

HIGH SCHOOL - Played three varsity seasons at Esperanza HS for coach Greg Kemp ... Three-star recruit according to rivals.com ... The No. 14 center prospect in the nation and the No. 95 recruit in California according to rivals.com ... A three-star recruit according to scout.com ... Scout's No. 15 center in the nation ... Listed as the No. 145 prospect in the CA/NV/HI region by SuperPrep ... ESPN two-star recruit ... Named All-CIF Southwest Division at offensive line ... As a senior, he was first-team All-CIF and second-team All-County ... Had 26.5 decleats .. Served as team captain as a senior and junior ... Named his high school's athlete of the year as a senior ... Had 20 tackles on defense ... Totaled 48 tackles, with one sack, as a junior, and added 20 decleats ... Earned 2011-12 National Football Hall of Fame Scholar Athlete Award ... Also lettered four seasons as a wrestler in high school (named team  $\mathsf{MVP}$  and won league championship as a senior and advanced to the State meet) and one year in track and field ... Named 2012 CIF Southern Section Most OutstandingWrestler in "upper weights" and was CIF Southern Section heavyweight champion ... Two-time State wrestling meet qualifier (finished ninth and fourth in state) ... Spent four years on the All-Academic Football and Wrestling teams.

**PERSONAL** - Full Name: Carl Webster Hulick II ... Born:April 7, 1993 in Fullerton, CA ... Parents: Carl and Julianna Hulick ... His father was a state wrestling finalist at San Marino HS and also wrestled for Cal Poly SLO and played one year of football there ... He also finished his education at Cal State Bakersfield where he wrestled while competing for a spot on the 1984 Olympic team ... Has an older sister, Christina, who is a senior at Cal Poly SLO and a younger brother, Frank ... Hobbies include spearfishing, hunting, mountain biking, skate boarding and fishing ... Was a competitive mountain bike racer ...Also played roller hockey and water polo growing up, as well as little league baseball for 11 years ... Relatives that are UCLA alums include Martha Jane Leonard ('34), David Huntsman ('92) and Amy Hulick ('96) ... Biggest thrill in sports was pinning a wrestling opponent, when it was the only way to advance to State as a high school junior ... Lists the NFL's Joe Hawley and Brett Keisel as the athlete he most admires ... Interested in a Geology major and a career in the oil industry.



## **#28 Taylor Lagace**

Defensive Safety Fr./6-1/200 Arcadia, CA/Arcadia HS

HIGH SCHOOL - Played four seasons as a safety, wide receiver and return man at Arcadia HS for coach Jon Dimalante ...Three-star recruit according to rivals.com and scout.com ... Scout.com's No. 46 safety in the nation ... Rated No. 82 prospect in CA/NV/HI by Super Prep ... Three-star recruit according to ESPN ... Rated No. 69 prospect in the state of California by ESPN and the No. 95 wide receiver ... As a senior, he made 63 catches for 875 yards and five touchdowns ... Credited with 45 tackles, 1.5 sacks, one interception and one fumble caused ... All-CIF Southeast Division performer at wide receiver ... Named team MVP ... Served as team captain ... As a junior, he had 53 receptions for 650 yards, 11 TDs ... Totaled 1,045 return yards ... Made 50 tackles, caused three fumbles and made four interceptions ... Earned first-team All-CIF,All-Area,All-League honors ... Pacific League Player of the Year and team MVP ... As a sophomore, earned co-team MVP honors, first-team All-Area ... Also lettered in track for coach Chris Schultz and basketball for coach Ben Cordeiro ... Named basketball team MVP as a senior ... Earned second-team all-league honors as a sophomore.

**PERSONAL** - Full Name:Taylor Steven Lagace ... Born: March 5, 1994 in Pasadena, CA ... Parents: Robert and Ruth Lagace ... Has one older brother, Brent, and one older sister, Stephanie ... Lists his biggest thrill in sports as delivering the big hit in a game ... Hobbies include basketball, working out, mini golf and being with family and friends ... Also likes to cook.



## **#93 Ellis McCarthy**

Defensive Line Fr./6-5/330 Monrovia, CA/Monrovia HS

HIGH SCHOOL - Played at Monrovia, CA HS for coach Ryan Maddox ... A five-star recruit according to scout.com and the nation's No. 2 defensive tackle ... Played in the U.S. Army All-American Bowl ... Named to the first-team USA Today All-American squad ... Named No. 10 defensive lineman in the nation according to SuperPrep and the No. 8 player in the CA/NV/HI region ... No. 21 recruit in the nation and No. 2 recruit in California according to rivals.com ... Rated as the nation's No. 4 defensive tackle by rivals.com ... Rated the No. 43 player in the country by ESPN and a four-star recruit ... Tom Lemming All-American ... All-CIF Mid-Valley Division at defensive line ... Team posted 23-5 record over his senior and junior seasons ... Pasadena Star-News Two-time Defensive Player of the Year ... Made 55 tackles, five sacks, three fumble recoveries as a senior ... Named U.S. Air Force Medium Schools second-team All-American ... As a junior, he was credited with 69 tackles and 11 sacks.

**PERSONAL** - Full Name: Ellis Lamar McCarthy ... Born: July 13, 1994 in Monrovia, CA... Parents: Edward McCarthy and Libbie Adams ... Has one younger sister, Elise ... Lists his biggest thrill in sports as getting a chance to play at UCLA ... Lists the NFL's Julius Peppers as the athlete he admires the most ... Hobbies include playing video games.



## **#30 Fabian Moreau**

Running Back Fr./6-0/180 Sunrise, FL/Western HS

HIGH SCHOOL - Lettered two seasons at Western HS for coach Rashad West ... Played running back and wide receiver ... Three-star recruit according to rivals.com ... A three-star recruit according to scout.com and the nation's No. 121 running back ... ESPN two-star recruit ... As a senior, he ran 149 times for 889 yards and 11 touchdowns ... Also caught 21 passes for 416 yards and seven touchdowns ... Played in the South Florida All-Star game ... Named first-team All-County by *Sun* Sentinel and *Miami Herald* ... Team captain ... Named team MVP ... Honorable mention All-State selection.

**PERSONAL** - Full Name: Fabian Moreau ... Born: April 9, 1994 in Ft. Lauderdale, FL... Parents: Berg and Guerly Moreau ... Has two sisters, Faby and Fabriana ... Lists the NBA's Michael Jordan and the NFL's LaMichael James as the athletes he admires the most ... Hobbies include working out and playing basketball ... Interested in a sports management major.



44

# **#68 Conor McDermott**

Offensive Line Fr./6-8/247 Nashville, TN/Ensworth HS

**HIGH SCHOOL** - Played four varsity seasons of football at tight end, offensive and defensive tackle for Ensworth, HS in Nashville, TN ... His teams posted a 39-8 record in those four seasons ... Earned two stars from rivals.com ... Named to the 2010TennesseeAll-Conf. team ... Team won the 2010 State HS football championship ... Reached the state semifinals in 2007 and 2008 ... Team advanced to State HS quarterfinals in 2009 ... Also played basketball for three seasons ... Team was ranked #1 in the state in 2011 and he averaged 15.2 ppg, 8.5 rpg, 1.8 spg in his senior season ... Finalist for the McDonald's All-America team ... Named Tennessee's Mr. Basketball for Div. II-AA ... All-Mid-State first team selection by *Nashville Tennessean* ... Team won the state basketball championship in 2009 (17 points, 13 rebounds) ... Was the team captain for his football team in 2009 and 2011.

**PERSONAL** - Full Name: Conor Francis McDermott ... Born: October 19, 1992 in Nashville, TN ... Parents: Kevin and Deborah McDermott ... Has one brother, Kevin, a senior long snapper on the UCLA team ... Lists his biggest athletic thrill as winning the state champioship in football and basketball his senior year, as well as earning the Mr. Basketball Award for Tennessee ...Admires New York Knicks player Amare Stoudamire ... Dad played basketball for South Dakota State.



# **#23 Kenny Orjioke**

Defensive Back Fr./6-4/222 <u>Marie</u>tta, GA/Lassiter HS

**HIGH SCHOOL** - Played his senior season at Lassister HS for coach Jep Irwin ... A three-star recruit according to scout.com and scout's No. 53-ranked outside linebacker in the nation ... A three-star recruit according to rivals.com and rated No. 65 in the nation in the list of prospects at the athlete position ... Rivals.com's No. 64 rated player in the state of Georgia ... SuperPrep's No. 39 prospect in the state of Georgia ... SuperPrep's No. 39 prospect in Georgia ... Seven interceptions, 25 pass break ups and blocked one punt ... Was named All-City, All-Region, All-County and All-State ... Moved to Georgia after growing up in southern California ... Helped his team finish 10-4 as a senior, losing in the 5A semifinals ... Was on the Sectional 4x4 championship relay which finished eighth in the state ... Was a 43-5 long jump.

**PERSONAL** - Full Name: Kenechukwu Orjioke (Or-Gee-Okay) ... Born: June 23, 1995 in Nigeria... Parents: Job and Ngozi Orjioke ... Mom is a doctor ... Has three younger brothers, Ozi, Chinonso, Nnamdi and one older sister, Uju ... Lists his biggest thrill in sports as being selected All-State for football ... Lists the NFL's Ed Reed as the athlete he admires the most ... Hobbies include working out, going out with friends and checking out the latest on YouTube ... Lived for five years in Australia ... Has an interest in a law career.



# #10 Jordan Payton

Wide Receiver Fr./6-2/214 Santa Monica, CA/Oaks Christian HS

HIGH SCHOOL - Played four varsity seasons at Oaks Christian HS for coach Bill Redell ... A four-star recruit according to scout.com and the nation's No. 15 wide receiver ... Selected to play in the 2012 U.S.Army All-American Bowl game ... Fourstar recruit according to rivals.com and the No. 15 wide receiver ... No. 93 prospect in the nation and the No. 19 recruit in the state of California ... SuperPrep's No. 16 recruit in CA/NV/HI region ... In his senior season, he made 61 catches for 769 yards and 10 touchdowns ... He gained 150 yards on the ground on seven carries and one touchdown ... Made 40 tackles and had two interceptions ... Named school's Offensive Player of the Year in 2009, 2010, 2011 ... All-CIF and All-Tri-Valley League selection ... Scored 10 touchdowns as a junior ...As a sophomore, he caught 45 passes for 1,088 yards and 18 touchdowns (a new school record total) ... Started on varsity as a freshman and scored seven touchdowns.

**PERSONAL** - Full Name: Jordan Joseph Payton ... Born: September 1, 1993 in Torrance, CA... Parents: Jerry and Kathy Payton ... Has one older brother, Michael and one older sister, Tiffany ... Lists his biggest thrill in sports as winning two CIF championships ...Admires the NBA's Kobe Bryant for his work ethic ... Hobbies include reading and playing basketball ... Started his own clothing line at age 17 ... Interested in an economics major and a career in business.



## **#30 Aaron Porter**

Linebacker Fr./6-1/230 La Habra, CA/La Habra HS

HIGH SCHOOL - Earned four letters at La Habra HS for coach Frank Mazzotta as a linebacker, running back and wide receiver ... Four-star recruit according to rivals. com and the No. 22 outside linebacker in the nation ... No. 34 recruit in California according to rivals.com ... A four-star recruit according to scout.com and the No. II-ranked middle linebacker in the nation ... A SuperPrep All-American rated as the No. 33 linebacker in nation ... Rated No. 30 player in CA/NV/HI ... Four-star recruit by ESPN and the No. 16 player in the state of California ... Tom Lemming All-American ... Cal-Hi Sports All-State selection ... 2012 Freeway League Athlete of the Year ... As a senior, he totaled 172 tackles, 23 tackles for loss, 12 sacks, five fumbles caused and two interceptions ... Ran for 923 yards and 23 touchdowns on offense ... All-CIF Southwest Division Defensive Player of the Year ... Named All-CIF Southwest Division on both offense (rb) and defense (lb) ... Named U.S.Air Force Medium Schools All-American ... Orange County Register Defensive Player of the Year ... As a junior, he recorded 156 tackles, 21 tackles for loss, 11 sacks and two interceptions ... Also an outstanding baseball player ... Earned three letters in baseball for coach Paul Caffrey as an outfielder and pitcher ... Batted .494 as a senior with nine home runs and 35 runs batted in while being named the league MVP ... As a junior, he hit .464 with four homers and 25 runs batted in.

**PERSONAL** - Full Name:Aaron Michael Porter ... Born: May 20, 1994 in Bellflower, CA ... Parents: Tony and Sandy Porter ... Mom, played in the softball College World Series for Cal State Long Beach and has been inducted into the school's Hall of Fame ... Has one older sister, Jennifer ... Lists his biggest thrill in sports as recording 23 tackles in the CIF Championship game at Angels Stadium of Anaheim, helping his team to CIF title ... Lists the NFL's Brian Urlacher as the athlete he admires the most ... Hobbies include ping pong, hanging out, lifting weights and going to the river.



# **#24 Paul Perkins**

Running Back Fr./5-11/192 Queen Creek, AZ/Chandler HS

**HIGH SCHOOL** - Earned three varsity letters as a running back and safety at Chandler HS for coach Shaun Aguano ...A three-star recruit according to scout.com and the No. 85 cornerback prospect in the nation ... Three-star recruit according to rivals.com and the No. 40 prospect at the athlete position in the nation ... ESPN two-star recruit and the No. 25 prospect in Arizona ... SuperPrep's No. 11 recruit in the state of Arizona ... Named first-team all-state in his senior season after rushing for 1,297 yards and 20 touchdowns ... Also caught 11 passes for 105 yards and a touchdown ... Made 11 catches for 100 yards ... Recorded 31 tackles and made one interception ...Awarded four letters on the track team (coach Eric Richardson) ... 2011 MVP of the track team ... Placed second in the state 300m hurdle event as a senior ... Set a school record in the 300m hurdles (37.35) ... His school captured the state championship in track in 2010 and 2012.

**PERSONAL** - Full Name: Paul Kerry Perkins II ... Born: Nov. 16, 1994 in Mesa, AZ... Parents: Paul and Ore Perkins ... Dad (a.k.a. Bruce) played football at Arizona State and in the NFL with Tampa Bay (1990) and Indianapolis (1991) as a fullback ... His uncle, Don Perkins played eight seasons as a running back for the Cowboys ... Has a younger brother, Bryce ... Lists his biggest thrills in sports as rushing for 266 yards against the State championship team and winning the state meet in track ... Lists his dad as the athlete he admires the most ... Hobbies include working out, cooking and playing video games.



# #87 Ian Taubler

Y Receiver Fr./6-4/250 Fresno, CA/Bullard HS

**HIGH SCHOOL** - Played four varsity seasons at Bullard HS for coach Don Arax ... Saw action at tight end and defensive end ... Three-star recruit according to rivals.com and the No. 29 tight end in the nation ... No. 81 recruit in the state of California according to rivals.com ... A three-star recruit according to scout.com and the No. 25-ranked tight end in the nation ... Rated as No. 73 prospect in the CA/NV/HI by SuperPrep ... ESPN three-star recruit ... Rated as the No. 75 tight end in the nation according to ESPN ... Named second-team MaxPreps All-State ... All-Fresno Bee ... As a senior, he made 12 catches for 187 yards and three touchdowns for a team which finished as CIF Central Section Div. I runners up ... Earned All-State ,All-League,All-City honors following his senior season ... Served as team captain ... Named All-State in 2009 and won CIF Central Section Div. I Valley Championship ... Earned two letters in baseball for coach ChadThornhill as a pitcher and outfielder.

**PERSONAL** - Full Name: Ian Michael Taubler ... Born: August 21, 1993 in Royal Oak, NJ... Parents: Brian and Laura Taubler ... Has a brother, Kerr, who plays football at Yale ... Lists his biggest thrill in sports as winning the Central Section Div. I Valley Championship in 2009 ... Lists the NFL's Rob Gronkowski as the athlete he admires the most.



## **#21 Kenny Walker**

Wide Receiver Fr./5-9/171 Richmond, CA/Kennedy HS

**HIGH SCHOOL** - Played two varsity seasons at Kennedy HS for coach Mack Carminer ...Also attended Freedom HS in Oakley, CA ...Saw action at running back, receiver, punter, kick returner and quarterback during his prep career ...Three-star ranking according to scout.com ... Scout's No. 38 running back in the nation ... Three-star rivals.com recruit ... Rated as the nation's No. 71 wide receiver and the No.59 prospect in the state of California ...Three-star ESPN recruit ... SuperPrep's No. 54 recruit in the CA/NV/HI region ... Saw limited action as a senior ... Had one rush for a 53-yard touchdown and made two receptions for 65 yards and one touchdown ...Set a school record with six touchdowns in one game ...Also lettered in track ...Was a state finalist in the hurdles in grades 10-12 ... Best track times - 110H 13.73, 100m 10.84, 300mH 38.01.

**PERSONAL** - Full Name: Kenneth Walker III ... Born: April 1, 1994 in Brookside, CA... Parents: Kenneth Walker and Patricia Jones ... Has two brothers, Marcel and Louis, and one sister, Mariah ... Lists former NFL standout Jerry Rice and Philadelphia Eagles wideout Deshawn Jackson as the athletes he admires the most ... Hobbies include drawing, basketball, soccer, dancing and rapping ... Likes to write poetry ... Hopes to major in Psychology.



## **#82 Javon Williams**

Wide Receiver Fr./6-5/180 San Francisco, CA/Chandler HS

HIGH SCHOOL - Played at Chandler HS for coach Shaun Aguano ...A three-star recruit according to scout.com and the No. 53 wide receiver in the nation ... A four-star recruit according to rivals.com and the No. 36 wide receiver in the nation ... A four-star recruit according to rivals.com and the No. 36 wide receiver in the nation ... Considered the No. 227 recruit in the nation and the No. 5 prospect in the state of Arizona ... SuperPrep's No. 8 recruit in the state of Arizona .... Tom Lemming All-American ... In his senior season, he made 33 catches for 923 yards and nine touchdowns ... As a junior, he caught 30 passes for 664 yards and eight touchdowns ... Also competed in track and field where he was an all-state and all-city honoree ... He was named the Comeback Athlete of the Year for track in 2011 and was the MVP in 2012 ... Had top sprint times of 46.91 in the 400m, 21.83 in the 200m and 10.81 in the 100m ...Was an all-state and all-region honoree in basketball, averaging 12.6 points per game and 2.1 blocks per game ... Earned Most Improved honors for basketball in 2011.

**PERSONAL** - Full Name: Javon Xavier Williams ... Born: April 6, 1994 in San Francisco, CA ... Mother is Twavida Plummer and Godmother is Norine Houton-Richardson ... Has three brothers - Andre, Devin and Derrick ... Has one sister - Derrian ...Admires NFL players Randy Moss and Jerry Rice ... Hobbies include playing basketball and hanging with his family ... Plans on majoring in Sociology.

# **ALPHABETICAL ROSTER**

								_		
<b>No.</b> 26 ***	Name	Pos	Ht 5-11	Wt	Age	DOB	Yr	Exp	Hometown	High School/Last School
26 4	Abbott, Andrew	DS DB	5-11	200 190	22 18	05/23/90 01/21/94	Sr.* Fr.	4V HS	Long Beach, CA	Mater Dei Oaks Christian
41 ***	Adams, Ishmael Allen, David**	FB	6-2	224	22	03/10/90	Sr.*	пз 3V	Woodland Hills, CA South Pasadena, CA	South Pasadena/Tulane
60 ***	Baca, Jeff	OL	6-4	305	22	01/10/90	Sr.*	4V	Mission Viejo, CA	Mission Viejo
31 *	Barocio, Librado **	DS	5-9	175	21	07/26/91	So.*	2V	Los Angeles, CA	Loyola
**	Barr, Anthony	OLB	6-4	238	20	03/18/92	Jr.	2 V 2 V	San Pedro, CA	Loyola
89 *	Barrett, Jordan **	Y	6-3	257	21	09/22/90	Jr.*	2V	Oak Park, CA	Notre Dame HS/UNLV
<b>⊢</b> 3 *	Bell, Darius	Y	6-0	230	22	05/26/90	Jr.*	2 V 2 V	San Francisco, CA	Archbishop Riordan HS/CCSF
27	Bono, Christoph**	WR	6-1	162	19	10/06/92	Fr.*	IV	Palo Alto, CA	Palo Alto
25 **	Bowens, Isaiah	ILB	6-2	235	21	04/23/91	Jr.*	3V	La Verne, CA	Bishop Amat
12 ***	Brehaut, Richard	QB	6-2	225	21	06/10/91	Sr.	3V	Alta Loma, CA	Los Osos
54	Brendel, Jake	C	6-5	292	19	09/10/92	Fr.*	IV	Plano, TX	East
64 **	Capella, Greg	C/G	6-4	310	20	09/16/91	Jr.*	3V	Visalia, CA	El Diamante
90 **	Carter, Donovan	DT	6-2	313	23	08/12/89	Sr.*	4V	North Hills, CA	Birmingham
10	Castro, Jeremy	LB	6-3	253	18	03/16/94	Fr.	HS	San Diego, CA	Vista Murrieta
76	Ceachir, Alexandru	ŌG	6-5	305	21	10/16/90	So.	TR	Santa Monica, CA	Santa Monica College
72 *	Cid, Alberto	OG	6-4	305	21	01/10/91	]r.*	IV	West Covina, CA	Covina/Citrus College
20	Combs, Justin	DC	5-9	170	18	12/30/93	Fr.	HS	Mount Vernon, NY	Iona Prep
45	Cusick, Alek**	FB	6-1	235	23	06/27/89	Jr.*	IV	Orem, UT	Orem
58	Cyburt, Colby	OL	6-4	265	19	07/10/93	Fr.	HS	San Juan Capistrano, CA	
22	Davis, Roosevelt**	WR	5-7	162	18	05/05/93	Fr.*	IV	Lancaster, CA	Paraclete
78 *	Downey, Brett	OT	6-7	305	22	03/07/90	Sr.*	3V	Altaville, CA	Bret Harte
20	Emesibe, Melvin**	RB	5-11	200	20	02/23/92	Fr.*	IV	Nashville, TN	Hesperia
98 **	Epenesa, Seali'i	DT	6-2	323	20	03/25/92	Jr.	2V	Walpahu, HI	lolani
*	Evans, Shaquelle	WR	6-1	205	21	03/07/91	Jr.*	IV	Inglewood, CA	Inglewood, CA/U.Notre Dame
18	Fafaul, Mike**	QB	6-3	215	19	11/24/92	Fr.	HS	Cockeysville, MD	Loyola Blakefield/Fork Union
15	Fairbairn, Ka'imi	PK	6-0	171	18	01/29/94	Fr.	HS	Kailua, HI	Punahou
8 **	Fauria, Joseph	Y	6-7	258	22	01/16/90	Sr.*	3V	Encino, CA	Notre Dame/Crespi
23 ***	Franklin, Johnathan	RB	5-10	205	22	10/23/89	Sr.*	4V	Los Angeles, CA	Dorsey
2	Fuller, Devin	QB	6-0	195	18	01/29/94	Fr.	HS	Norwood, NJ	Northern Valley Regional
49 *	Gane, Luke **	FB	6-1	247	20	10/08/91	So.*	2V	Huntington Beach, CA	Edison
3	Goforth, Randall	DB	6-0	180	18	01/27/94	Fr.	HS	Long Beach, CA	Long Beach Poly
70	Goines, Simon	OL	6-6	314	18	01/08/94	Fr.	HS	Keller, TX	Keller Central
55 *	Golper, Todd	ILB	6-1	240	22	05/31/90	Jr.*	3V	Arcadia, CA	Arcadia
<b>59</b> **	Graham, Keenan	OLB	6-3	252	21	03/18/91	Jr.*	3V	Las Vegas, NV	Silverado
45	Hajimihalis, Peter**	LS	5-9	195	19	09/11/92	Fr.*	IV	Hunt Valley, MD	St. Paul's
51 *	Hale, Tre **	С	6-2	308	19	10/28/92	So.*	2V	Rancho Cucamonga, CA	Damien
32	Handler, Sam**	WR	6-0	190	18	09/05/93	Fr.	HS	Barrington, IL	Barrington
26	Harris, Ahmaad	WR	5-8	170	18	12/27/93	Fr.	HS	Atlanta, GA	Peachtree Ridge
21 **	Hester, Aaron	CB	6-1	205	22	03/01/90	Sr.*	4V	Compton, CA	Dominguez
19 ***	Hilliard, Dalton	DS	6-0	205	22	08/01/90	Sr.	3V	Mililani, HI	Punahou
33	Hofmeister, Ryan	ILB	6-2	220	20	07/16/92	So.*	IV	Riverside, CA	Vista Murrieta/Riverside CC
43 ***	Holmes, Damien	OLB	6-4	260	21	10/12/90	Sr.*	4V	Grand Terrace, CA	Colton
52	Hulick, Carl	OL	6-2	296	19	04/07/93	Fr.	HS	Yorba Linda, CA	Esperanza
17	Hundley, Brett	QB	6-4	225	19	06/15/93	Fr.*	IV	Chandler, AZ	Chandler
89	lese, Nate	LB	6-4	240	17	09/25/94	Fr.	HS	Elk Grove, CA	Sheldon
63	Innes, Kody	С	6-4	285	20	10/15/91	So.*	2V	Scottsdale,AZ	Saguaro
6 *	James, Jordon	F	5-11	200	21	09/18/91		IV	Corona, CA	Corona
8	Jefferson, Anthony	DC	6-1	190	20	05/11/92	So.*	IV	Los Angeles, CA	Cathedral
9 *	Johnson, Jerry	WR	6-4	218	22	08/01/90	Sr.*	4V	Venice, CA	Venice
56 ***	Jones, Datone	DE	6-5	280	22	07/24/90	Sr.*	4V	Compton, CA	Compton
28 **	Jones, Malcolm	RB	6-0	227	20	08/02/92	Jr.	2V	Agoura Hills, CA	Oaks Christian
6 *	Kendricks, Eric	ILB	6-2	230	20	02/29/92	So.*	2V	Fresno, CA	Hoover
42 ***	Larimore, Patrick	ILB	6-3	253	22	02/27/90	Sr.*	4V	Santa Clarita, CA	Hart
28	Lagace, Taylor	S	6-1	205	18	03/05/94	Fr.	HS	Arcadia, CA	Arcadia
18 ***	Locke, Jeff	P/PK	6-1	210	22	09/27/89	Sr.*	4V	Glendale, AZ	Mountain Ridge
53	Longo, Christopher **	LS	6-4	203	19	05/05/93	Fr.*	IV	La Canada, CA	St. Francis
15	Lucien, Devin	WR	6-1	192	19	06/26/93	Fr.*	IV	Encino, CA	Crespi
33	Manfro, Steven	RB	5-11	195	19	01/23/93	Fr.*	IV	Castaic, CA	Valencia
99 **	Marsh, Cassius	DE	6-4	295	20	07/07/92	Jr.	2V	Simi Valley, CA	Oaks Christian
7 **	Marvray, Ricky	F	6-0	190	21	04/20/91	Jr.*	3V	Victorville, CA	Centennial
93	McCarthy, Ellis	DT	6-5	326	18	07/13/94	Fr.	HS	Monrovia, CA	Monrovia

# **ALPHABETICAL ROSTER**

68	McDermott, Conor	OL	6-9	250	19	10/19/92	Fr.	HS	Nashville, TN	Ensworth
48 **	McDermott, Kevin**	LS	6-5	250	22	01/12/90	Sr.*	4V	Nashville, TN	Ensworth
7 *	McDonald, Tevin	DS	6-0	202	20	07/17/92	So.*	2V	Fresno, CA	Edison
4 **	McKay, Stan	DS	6-1	205	22	04/24/90	Jr.*	3V	Long Beach, CA	Poly
77	McReyolds, Kevin	DT	6-3	310	19	02/25/93	Fr.*	IV	Silver Spring, MD	St. John's College HS
47 *	Medina, Ryan**	OLB	6-3	235	22	07/10/90	Sr.*	4V	Oxnard, CA	St. Bonaventure
14	Millweard, T.J.	QB	6-4	230	19	11/13/92	Fr.	HS	Colleyville,TX	All Saints
30	Moreau, Fabian	WR	6-0	185	18	04/09/94	Fr.	HS	Sunrise, FL	Western
11	Neuheisel, Jerry	QB	6-2	190	20	04/24/92	Fr.	HS	Los Angeles, CA	Loyola
94 **	Odighizuwa, Owamagbe	DE	6-5	278	20	04/01/92	Jr.	2V	Portland, OR	Douglas
4 *	Olaniyan, Aramide	OLB	6-2	220	19	09/17/92	So.*	2V	Bowie, MD	Woodberry Forest
73	Oliver, Will	OT	6-7	305	19	03/29/93	Fr.*	IV	Brentwood, CA	Heritage
23	Orjioke, Kenny	DB	6-4	225	17	06/23/95	Fr.	HS	Marietta, GA	Lassiter
67	Padovese, Michael**	OT	6-5	322	19	05/04/93	Fr.*	IV	Marin, CA	Marin Catholic
10	Payton, Jordan	WR	6-2	205	19	09/01/93	Fr.	HS	Westlake Village, CA	Oaks Christian
24	Perkins, Paul	RB	6-0	195	17	/ 6/94	Fr.	HS	Queen Creek, AZ	Chandler
30	Porter, Aaron	LB	6-2	230	18	05/20/94	Fr.	HS	La Habra, CA	La Habra
39	Price, Dylan **	DS	5-10	206	20	04/30/92	So.*	2V	Mission Viejo, CA	Mater Dei
22 ***	Price, Sheldon	DC	6-2	185	21	03/26/91	Sr.	3V	Chino Hills, CA	Bishop Amat
4 ***	Prince, Kevin	QB	6-2	230	22	11/28/89	Sr.*	4V	Los Angeles, CA	Crespi
88 *	Rice, Jr., Jerry**	WR	6-0	182	21	07/27/91	]r.*	3V	Atherton, CA	Menlo
**	Riley, Dietrich	DS	6-1	205	20	05/14/92	Jr.	2V	Pasadena, CA	St. Francis
9	Rios, Marcus	DC	6-0	185	17	10/25/94	Fr.	HS	Elk Grove, CA	Cosumnes Oaks
44 *	Ruhl, Phillip**	FB	6-0	225	20	05/11/92	So.*	2V	Stockton, CA	Lincoln
81	Scott, Tyler**	WR	6-2	214	19	05/16/93	Fr.*	IV	Novato, CA	Marin Catholic
2 *	Sermons, Brandon	DC	6-0	185	21	06/01/91	]r.*	2V	Diamond Bar, CA	Diamond Ranch
56 *	Su'a-Filo, Xavier	OT	6-4	310	21	01/01/91	So.	IV	Pleasant Grove, UT	Timpview
86	Sweet, Logan**	WR	6-1	185	20	07/17/92	Fr.*	IV	Mission Viejo, CA	Santa Margarita
91	Tai, Sam	DE	6-4	275	20	08/16/92	Fr.*	IV	Henderson, NV	Liberty
87	Taubler, Ian	Y	6-5	250	19	08/21/93	Fr.	HS	Fresno, CA	Bullard
96 **	Tepa, luta	DE	6-2	268	21	04/22/91	r.*	3V	Long Beach, CA	Poly
25 **	Thigpen, Damien	RB	5-9	185	21	07/09/91	Jr.*	3V	Gainesville, VA	Stonewall Jackson
95	Tuliaupupu, Brandon	DT	6-2	331	19	11/03/93	Fr.*	IV	LaVerne, CA	Claremont
21	Walker, Kenny	WR	6-0	175	18	04/01/94	Fr.	HS	Richmond, CA	Kennedy
12	Wallace, Aaron	OLB	6-4	235	19	07/08/93	Fr.*	IV	San Diego, CA	Rancho Bernardo
75 **	Ward, Chris	OG	6-4	318	21	09/22/91	Jr.	2V	Huntington Beach, CA	Mater Dei
77	White, Torian	OT	6-6	295	19	04/28/93	Fr.*	IV	Inglewood, CA	Lakewood
82	Williams, Javon	WR	6-5	190	18	04/06/94	Fr.	HS	San Francisco, CA	Chandler
92	Willis, Brandon	DT	6-3	275	21	08/05/91	So.*	IV	Duncan, SC	Byrnes/U North Carolina
55	Wysocki, Ben	OG	6-4	306	20	05/12/92	Fr.*	IV	Seal Beach, CA	Los Alamitos
85	Young, John	Y	6-5	280	20	05/21/92	So.*	2V	Redondo Beach, CA	Loyola
29	Zumwalt, Erick**	СВ	5-10	170	19	06/22/93	Fr.*	IV	Huntington Beach, CA	Edison
35 **	Zumwalt, Jordan	OLB	6-4	235	20	10/13/91	Jr.	2V	Huntington Beach, CA	

(Ages as of first game - 9/1/12; \*\* after name indicates non-scholarship player; \*under class indicates has used redshirt year; \*\*under class indicates sixth season; \*next to uniform number indicates letters won; ### not eligible this season; #### transfer, not eligible this season, @@ injured, out for season)

## **BRUIN IN-SEASON BIRTHDAYS**

### September

- I Jordan Payton (19)
- 5 Sam Handler (19)
- 10 Jake Brendel (20)
- II Peter Hajimihalis (20)
- 16 Greg Capella (21)
- 17 Aramide Olaniyan (20) 18 Jordon James (20)
- 22 Chris Ward (21) 22 - Jordan Barrett (22)
- 25 Nate lesa (18)
- 27 Jeff Locke (23)

### October

- 6 Christoph Bono (20)
- 8 Luke Gane (21)
- 12 Damien Holmes (22)
- 13 Jordan Zumwalt (21)
- 15 Kody Innes (22)
- 16 Alexandru Ceachir (22)
- 29 Conor McDermott (19)
- 23 Johnathan Franklin (23)
- 25 Marcus Rios (18)
- 28 Tre Hale (20)

## November

- 3 Brandon Tuliaupupu (19)
- 13 T.J. Millweard (20)
- 16 Paul Perkins (18)
- 24 Mike Fafaul (20)
- 28 Kevin Prince (23)

### December 23 - Ahmaad Harris (19)

30 - Justin Combs (19)

**BRUIN FOOTBALL - THEN... NOW... FOREVER** 

# NUMERICAL ROSTER

Na	Name	Dee	14		A = 5	DOR	<b>V</b>	Euro	Hamataum	Link Sahaal/Last Sahaal
No.	Name Evans, Shaquelle	Pos WR	Ht 6-1	<b>Wt</b> 205	Age 21	<b>DOB</b> 03/07/91	Yr Jr.*	Exp IV	Hometown Inglewood, CA	High School/Last School
**	Riley, Dietrich	DS	6-1 6-1	205	20	05/14/92	]r.	2V	Pasadena, CA	Inglewood, CA/U.Notre Dame St. Francis
2	Fuller, Devin	QB	6-0	195	18	01/29/94	Fr.	HS	Norwood, NJ	Northern Valley Regional
2 *	Sermons, Brandon	DC	6-0	185	21	06/01/91	]r.*	2V	Diamond Bar, CA	Diamond Ranch
3 *	Bell, Darius	Y	6-0	230	22	05/26/90	Jr.*	2V	San Francisco, CA	Archbishop Riordan HS/CCSF
3	Goforth, Randall	DB	6-0	180	18	01/27/94	Fr.	HS	Long Beach, CA	Long Beach Poly
4 ***	Prince, Kevin	QB	6-2	230	22	11/28/89	Sr.*	4V	Los Angeles, CA	Crespi
4 **	McKay, Stan	DS	6-1	205	22	04/24/90	Jr.*	3V	Long Beach, CA	Poly
6 *	James, Jordon	F	5-11	200	21	09/18/91	So.*	IV	Corona, CA	Corona
6 *	Kendricks, Eric	ILB	6-2	230	20	02/29/92	So.*	2V	Fresno, CA	Hoover
7 **	Marvray, Ricky	F	6-0	190	21	04/20/91	Jr.*	3V	Victorville, CA	Centennial
7 *	McDonald, Tevin	DS	6-0	202	20	07/17/92	So.*	2V	Fresno, CA	Edison
8 **	Fauria, Joseph	Y	6-7	258	22	01/16/90	Sr.*	3V	Encino, CA	Notre Dame/Crespi
8	Jefferson, Anthony	DC	6-1	190	20	05/11/92	So.*	IV	Los Angeles, CA	Cathedral
9 *	Johnson, Jerry	WR	6-4	218	22	08/01/90	Sr.*	4V	Venice, CA	Venice
9	Rios, Marcus	DC	6-0	185	17	10/25/94	Fr.	HS	Elk Grove, CA	Cosumnes Oaks
10	Castro, Jeremy	LB	6-3	253	18	03/16/94	Fr.	HS	San Diego, CA	Vista Murrieta Oaks Christian
10 11 **	Payton, Jordan Barr, Anthony	WR OLB	6-2 6-4	205 238	19 20	09/01/93 03/18/92	Fr. Jr.	HS 2V	Westlake Village, CA San Pedro, CA	Loyola
	Neuheisel, Jerry	QB	6-2	190	20	03/18/92	Jr. Fr.	HS		Loyola
12 ***	Brehaut, Richard	QB	6-2	225	20	04/24/92	Sr.	пз 3V	Los Angeles, CA Alta Loma, CA	Los Osos
12	Wallace, Aaron	OLB	6-4	235	19	07/08/93	Fr.*	IV	San Diego, CA	Rancho Bernardo
14	Millweard, T.J.	QB	6-4	230	19	11/13/92	Fr.	HS	Colleyville, TX	All Saints
14 *	Olaniyan, Aramide	OLB	6-2	220	19	09/17/92	So.*	2V	Bowie, MD	Woodberry Forest
15	Fairbairn, Ka'imi	PK	6-0	171	18	01/29/94	Fr.	HS	Kailua, HI	Punahou
15	Lucien, Devin	WR	6-1	192	19	06/26/93	Fr.*	IV	Encino, CA	Crespi
17	Hundley, Brett	QB	6-4	225	19	06/15/93	Fr.*	IV	Chandler, AZ	Chandler
18	Fafaul, Mike**	QB	6-3	215	19	11/24/92	Fr.	HS	Cockeysville, MD	Loyola Blakefield/Fork Union
18 ***	Locke, Jeff	P/PK	6-1	210	22	09/27/89	Sr.*	4V	Glendale, AZ	Mountain Ridge
19 ***	Hilliard, Dalton	DS	6-0	205	22	08/01/90	Sr.	3V	Mililani, HI	Punahou
20	Combs, Justin	DC	5-9	170	18	12/30/93	Fr.	HS	Mount Vernon, NY	Iona Prep
20	Emesibe, Melvin**	RB	5-11	200	20	02/23/92	Fr.*	IV	Nashville,TN	Hesperia
21 **	Hester, Aaron	CB	6-1	205	22	03/01/90	Sr.*	4V	Compton, CA	Dominguez
21	Walker, Kenny	WR	6-0	175	18	04/01/94	Fr.	HS	Richmond, CA	Kennedy
22 22 ***	Davis, Roosevelt**	WR DC	5-7 6-2	162 185	18 21	05/05/93 03/26/91	Fr.* Sr.	IV 3V	Lancaster, CA Chino Hills, CA	Paraclete
23 ***	Price, Sheldon Franklin, Johnathan	RB	5-10	205	22	10/23/89	Sr.*	4V	Los Angeles, CA	Bishop Amat Dorsey
23	Orjioke, Kenny	DB	6-4	205	17	06/23/95	Fr.	HS	Marietta, GA	Lassiter
24	Adams, Ishmael	DB	5-10	190	18	01/21/94	Fr.	HS	Woodland Hills, CA	Oaks Christian
24	Perkins, Paul	RB	6-0	195	17	11/16/94	Fr.	HS	Queen Creek, AZ	Chandler
25 **	Thigpen, Damien	RB	5-9	185	21	07/09/91	Jr.*	3V	Gainesville, VA	Stonewall Jackson
25 **	Bowens, Isaiah	ILB	6-2	235	21	04/23/91	Jr.*	3V	La Verne, CA	Bishop Amat
26 ***	Abbott, Andrew	DS	5-11	200	22	05/23/90	Sr.*	4V	Long Beach, CA	Mater Dei
26	Harris, Ahmaad	WR	5-8	170	18	12/27/93	Fr.	HS	Suwanee, GA	Peachtree Ridge
27	Bono, Christoph**	WR	6-1	162	19	10/06/92	Fr.*	IV	Palo Alto, CA	Palo Alto
28 **	Jones, Malcolm	RB	6-0	227	20	08/02/92	Jr.	2V	Agoura Hills, CA	Oaks Christian
28	Lagace, Taylor	S	6-1	205	18	03/05/94	Fr.	HS	Arcadia, CA	Arcadia
29	Zumwalt, Erick**	DC	5-10	170	19	06/22/93	Fr.*	IV	0 /	Edison
30	Moreau, Fabian	WR	6-0	185	18	04/09/94	Fr.	HS	Sunrise, FL	Western
30 31 *	Porter, Aaron	LB	6-2	230	18	05/20/94	Fr.	HS	La Habra, CA	La Habra
<b>U</b> 1	Barocio, Librado **		5-9	175	21	07/26/91	So.*		Los Angeles, CA	Loyola
32	Handler, Sam**	WR	6-0 6-2	190	18	09/05/93	Fr.	HS	Barrington, IL	Barrington
33 33	Hofmeister, Ryan Manfro, Steven	ILB RB	6-2 5-11	220 195	20 19	07/16/92 01/23/93	So.* Fr.*	IV IV	Riverside, CA Castaic, CA	Vista Murrieta/Riverside CC Valencia
35 **	Zumwalt, Jordan	OLB	6-4	235	20	10/13/91	Jr.	2V	Huntington Beach, CA	
39	Price, Dylan **	DS	5-10	206	20	04/30/92	So.*		Mission Viejo, CA	Mater Dei
41 ***	Allen, David**	FB	6-2	224	22	03/10/90	Sr.*	3V	South Pasadena, CA	South Pasadena/Tulane
42 ***	Larimore, Patrick	ILB	6-3	253	22	02/27/90	Sr.*	4V	Santa Clarita, CA	Hart
43 ***	Holmes, Damien	OLB	6-4	260	21	10/12/90	Sr.*	4V	Grand Terrace, CA	Colton
44 *	Ruhl, Phillip**	FB	6-0	225	20	05/11/92	So.*	2V	Stockton, CA	Lincoln
45	Cusick, Alek**	FB	6-I	235	23	06/27/89	Jr.*	IV	Orem, UT	Orem
45	Hajimihalis, Peter**	LS	5-9	195	19	09/11/92	Fr.*	IV	Hunt Valley, MD	St. Paul's

# NUMERICAL ROSTER

47	* Medina, Ryan**	OLB	6-3	235	22	07/10/90	Sr.*	4V	Oxnard, CA	St. Bonaventure
48 *	* McDermott, Kevin**	LS	6-5	250	22	01/12/90	Sr.*	4V	Nashville, TN	Ensworth
49	* Gane, Luke **	FB	6-1	247	20	10/08/91	So.*	2V	Huntington Beach, CA	Edison
51	* Hale, Tre **	С	6-2	308	19	10/28/92	So.*	2V	Rancho Cucamonga, C.	A Damien
52	Hulick, Carl	OL	6-2	296	19	04/07/93	Fr.	HS	Yorba Linda, CA	Esperanza
53	Longo, Christopher **	LS	6-4	203	19	05/05/93	Fr.*	IV	La Canada, CA	St. Francis
54	Brendel, Jake	С	6-5	292	19	09/10/92	Fr.*	IV	Plano,TX	East
55	* Golper, Todd	ILB	6-1	240	22	05/31/90	]r.*	3V	Arcadia, CA	Arcadia
55	Wysocki, Ben	OG	6-4	306	20	05/12/92	Fr.*	IV	Seal Beach, CA	Los Alamitos
56 **	* Jones, Datone	DE	6-5	280	22	07/24/90	Sr.*	4V	Compton, CA	Compton
56	* Su'a-Filo, Xavier	OT	6-4	310	21	01/01/91	So.	IV	Pleasant Grove, UT	Timpview
58	Cyburt, Colby	OL	6-4	265	19	07/10/93	Fr.	HS	San Juan Capistrano, CA	
<b>59</b> *	, ,	OLB	6-3	252	21	03/18/91	r.*	3V	Las Vegas, NV	Silverado
60 **		OL	6-4	305	22	01/10/90	Sr.*	4V	Mission Viejo, CA	Mission Viejo
63	Innes, Kody	С	6-4	285	20	10/15/91	So.*	2V	Scottsdale,AZ	Saguaro
64 *		C/G	6-4	310	20	09/16/91	r.*	3V	Visalia, CA	El Diamante
67	Padovese, Michael**	OT	6-5	322	19	05/04/93	Fr.*	IV	Marin, CA	Marin Catholic
68	McDermott, Conor	OL	6-9	250	19	10/19/92	Fr.	HS	Nashville, TN	Ensworth
70	Goines, Simon	OL	6-6	314	18	01/08/94	Fr.	HS	Keller, TX	Keller Central
	* Cid.Alberto	OG	6-4	305	21	01/10/91	Jr.*	IV	West Covina, CA	Covina/Citrus College
73	Oliver, Will	OT	6-7	305	19	03/29/93	Fr.*	IV	Brentwood, CA	Heritage
75 *		OG	6-4	318	21	09/22/91	lr.	2V	Huntington Beach, CA	Mater Dei
76	Ceachir, Alexandru	OG	6-5	305	21	10/16/90	So.	TR	Santa Monica, CA	Santa Monica College
77	McReyolds, Kevin	DT	6-3	310	19	02/25/93	Fr.*	IV	Silver Spring, MD	St. John's College HS
77	White, Torian	OT	6-6	295	19	04/28/93	Fr.*	IV	Inglewood, CA	Lakewood
	* Downey, Brett	OT	6-7	305	22	03/07/90	Sr.*	3V	Altaville, CA	Bret Harte
81	Scott, Tyler**	WR	6-2	214	19	05/16/93	Fr.*	IV	Novato, CA	Marin Catholic
82	Williams, Javon	WR	6-5	190	18	04/06/94	Fr.	HS	San Francisco, CA	Chandler
85	Young, John	Y	6-5	280	20	05/21/92	So.*	2V	Redondo Beach, CA	Loyola
86	Sweet, Logan**	WR	6-1	185	20	07/17/92	Fr.*	IV	Mission Viejo, CA	Santa Margarita
87	Taubler, Ian	Y	6-5	250	19	08/21/93	Fr.	HS	Fresno, CA	Bullard
	* Rice, Jr., Jerry**	WR	6-0	182	21	07/27/91	Jr.*	3V	Atherton, CA	Menlo
	<ul> <li>* Barrett, Jordan **</li> </ul>	Y	6-3	257	21	09/22/90	Jr.*	2V	Oak Park, CA	Notre Dame HS/UNLV
89	lese, Nate	LB	6-4	240	17	09/25/94	Fr.	HS	Elk Grove, CA	Sheldon
	* Carter, Donovan	DT	6-2	313	23	08/12/89	Sr.*	4V	North Hills, CA	Birmingham
91	Tai, Sam	DE	6-4	275	20	08/16/92	Fr.*	IV	Henderson, NV	Liberty
92	Willis, Brandon	DT	6-3	275	21	08/05/91	So.*	IV	Duncan, SC	Byrnes/U North Carolina
93	McCarthy, Ellis	DT	6-5	326	18	07/13/94	Fr.	HS	Monrovia, CA	Monrovia
	<ul> <li>* Odighizuwa, Owamagbe</li> </ul>		6-5	278	20	04/01/92	Ir.	2V	Portland, OR	Douglas
95	Tuliaupupu, Brandon	DT	6-2	331	19	11/03/93	Fr.*	ĪV	LaVerne, CA	Claremont
96 *		DE	6-2	268	21	04/22/91	lr.*	3V	Long Beach, CA	Poly
98 *		DT	6-2	323	20	03/25/92	]r.	2V	Walpahu, HI	Iolani
99 *	•	DE	6-4	295	20	07/07/92	]r.	2V	Simi Valley, CA	Oaks Christian
	. Iar Sil, Cassids	22	5.	275	20	5770777Z	J.,	<u> </u>		

(Ages as of first game - 8/30/12; \*\* after name indicates non-scholarship player; \*under class indicates has used redshirt year; \*\*under class indicates sixth season; \*next to uniform number indicates letters won; ### not eligible this season; #### transfer, not eligible this season, @@ injured, out for season)

### Coaches

Noel Mazzone — muh-ZONE-ee Demetrice Martin — deh-MEE-tris Marques Tuiasosopo — two-WEE-ah-so-SO-po Jeff Ulbrich — UL-brick

### Players

24 Ishmael Adams — ISH-mail 60 Jeff Baca — BOCK-uh 31 Librado Barocio — la-BRAUD-oh bar-OH-see-oh 12 Richard Brehaut — BREE-ho 54 Jake Brendel — BREN-dul 76 Alexandru Ceachir — CHEE-chur, like "teacher" 20 Melvin Emesibe — E-mess-si-bay

## **PRONUNCIATION GUIDE**

98 Seali'i Epenesa — say-ah-LEE-ee epp-n-ESS-uh I Shaq Evans — shack 18 Mike Fafaul — FAY-full IS Ka'imi Fairbairn — kah-EE-me Fair-bairn 8 Joseph Fauria — FOUR-ee-aa 49 Luke Gane — like "gain" 45 Peter Hajimihalis — HAH-gee-muh-hal-liss 52 Carl Hulick — HEW-lick 89 Nate lese — ee-YES-eh 56 Datone Jones — DAY-tone 28 Taylor Lagace — LAG-a-say 15 Devin Lucien — LOU-see-un 7 Ricky Marvray — MAR-vray 47 Ryan Medina — meh-DEAN-uh 14 T.J. Millweard — MILL-word I Jerry Neuheisel — new-HIGH-zell
94 Owamagbe Odighizuwa — Oh-wah-MAHbay Oh-DIGGY-zoo-wah
14 Aramide Olaniyan — Are-ME-day Oh-lay-KNEE-an
23 Kenny Orjioke — Or-gee-OKAY
67 Michael Padovese — pad-oh-VEE-see
I Dietrich Riley — D-trick
44 Phillip Ruhl — like "rule"
56 Xavier Su'a-Filo — sue-uh-FEE-low
91 Sam Tai — like "tie"
96 Iuta Tepa — YOU-tuh TEH-puh
25 Damien Thigpen — THIG-pen
95 Brandon Tuliaupupu — too-lee-AHH-oo'-pooh-pooh
29 Erick/ 35 Jordan Zumwalt — ZUM-walt

OFFEN	ISE	
X(receiver)		Jerry Johnson (6-4, 218, Sr.**) or
, ,	15	Devin Lucien (6-1, 192, Fr.**)
	32	Sam Handler (6-0, 200, Fr.)
LT	56	Xavier Su'a-Filo (6-4, 310, So.)
	67	Michael Padovese (6-5, 322, Fr.**)
LG	76	Alexandru Ceachir (6-5, 305, So.)
	55	Ben Wysocki (6-4, 306, Fr.**)
с		
C	64 54	Greg Capella (6-3, 292, Jr.**) (1 at C, 13 at OG) or Jake Brendel (6-5, 295, Fr.**)
	51	Tre Hale (6-2, 308, So.**)
	63	Kody Innes (6-4, 291, Fr.**)
	05	
RG	60	Jeff Baca (6-4, 305, Sr.**) (12, 11 at OT, 1 at OG)
	72	Alberto Cid (6-4, 305, Jr**) (6)
	75	Chris Ward (6-4, 330, Jr.) (4)
RT	77	Torian White (6-6, 295, Fr.**)
	73	Will Oliver (6-7, 305, Fr.**)
	78	Brett Downey (6-7, 290, Sr.**)
X	~	
Y(receiver)		Joseph Fauria (6-8, 252, Sr.**) or
	3 85	Darius Bell (6-0, 230, Jr.*) John Young (6-4, 246, Fr.**)
		Jordan Barrett (6-3, 235, So.**)
	07	Joidan Barrett (0-5, 255, 50. **)
F(receiver)	7	Ricky Marvray (6-0, 190, Jr.**)
- ()	6	Jordon James (5-11, 200, So.**) (3)
	22	Roosevelt Davis (5-7, 162, Fr.**)
QB	this po	sition listed in numerical order
-	4	Kevin Prince (6-2, 223, Sr.**) (10)
	11	Jerry Neuheisel (6-2, 190, Fr.)
	12	Richard Brehaut (6-2, 226, Sr.) (4)
		T.J. Millweard (6-4, 230, Fr.)
	17	Brett Hundley (6-3, 210, Fr.)
	18	Mike Fafaul (6-3, 215, Fr.)
FB	41	David Allan (6.2.221 Sr**)
ΓD	45	David Allen (6-2, 224, Sr.**) Alek Cusick (6-1, 235, Jr.**)
	49	Luke Gane (6-1, 247, So.**)
	44	Phillip Ruhl (6-0, 225, So. **)
TD	22	

- TB Johnathan Franklin (5-10, 205, Sr.\*\*) (14) 23
  - Malcolm Jones (6-0, 227, Jr.) Steven Manfro (5-11, 195, Fr.\*\*) 28
  - 33
  - Damien Thigpen (5-9, 185, Jr.\*\*) 25
  - Melvin Emesibe (5-11, 200, Fr.\*\*) 20

Shaquelle Evans (6-1, 205, Jr.\*\*) (6) Z(receiver) Jerry Rice, Jr. (5-10, 182, Jr.\*\*) Logan Sweet (6-1, 185, Fr.\*\*) 88 86

- 81 Tyler Scott (6-2, 214, Fr.\*\*)
- **SPECIALISTS**

РК

н

- KO 18 Jeff Locke (6-1, 210, Sr.\*\*) (14)
- Ρ 18 Jeff Locke (6-1, 210, Sr.\*\*) (14)
- LS 48 Kevin McDermott (6-5, 247, Sr.\*\*) (others listed numerically) 45 Peter Hajimihalis (5-9, 195, Fr.\*\*)
  - 53 Christopher Longo (6-4, 203, Fr.\*\*)
  - 18 Jeff Locke (6-1, 210, Sr.\*\*)

### DEFENSE

- LE 56 Datone Jones (6-5, 280, Sr.\*\*) (14) or 94 Owamagbe Odighizuwa (6-4, 278, Jr.) (1)
  - 91 Sam Tai (6-4, 275, Fr.\*\*)
- Brandon Willis (6-3, 275, So.) NT 92
  - Donovan Carter (6-2, 313, Sr.\*\*) (1) 90
  - Seali'i Epenesa (6-2, 323, Jr.) 98
  - 77 Kevin McReynolds (6-3, 310, Fr.\*\*)
  - 95 Brandon Tuliaupupu (6-2, 331, Fr.\*\*)
- RE 99 Cassius Marsh (6-4, 295, Jr.) (8) or
  - 94 Owamagbe Odighizuwa (6-5, 278, Jr.) (1)
  - 96 luta Tepa (6-2, 268, Jr.\*\*)
- **LOLB** 35 Jordan Zumwalt (6-4, 235, Jr.) (4) or 59 Keenan Graham (6-3, 252, Jr.\*\*) (1, at def. end) 14 Aramide Olaniyan (6-2, 220, So.\*\*) 47 Ryan Medina (6-3, 235, Sr.\*\*)
- **LILB** 42 Patrick Larimore (6-3, 253, Sr.\*\*) (13) 55 Todd Golper (6-1, 240, Jr.\*\*)
- RILB 6 Eric Kendricks (6-2, 230, So.\*\*) (3) Ryan Hofmeister (6-2, 220, So.\*\*) 33
- ROLB 43 Damien Holmes (6-4, 260, Sr.\*\*) (14, at def. end) 12 Aaron Wallace (6-4, 235, Fr.\*\*) Anthony Barr (6-5, 238, Jr.) (7, at f back) 11
- LCB 22 Sheldon Price (6-2, 185, Sr.) (12) 8 Anthony Jefferson (6-1, 190, So.\*\*) 29 Erick Zumwalt (5-10, 170, Fr.\*\*)
- SS Andrew Abbott (5-11, 200, Sr.\*\*) (7) 26 Dalton Hilliard (6-0, 200, Sr.) (5) 19 Dylan Price (5-10, 206, So.\*\*) 39
- 7 FS Tevin McDonald (6-0, 195, So.\*\*) (11) 4 Stan McKay (6-1, 205, Jr.\*\*) (2)
- RCB Aaron Hester (6-1, 205, Sr.\*\*) (12) 21 Brandon Sermons (6-0, 185, |r.\*\*) 2 9 Marcus Rios (6-0, 185, Fr.)

## Punt/Kickoff Return (listed in numerical order)

- Shaquelle Evans (6-1, 205, Jr.\*\*)
- Jordon James (5-11, 200, So.\*\*) 6
- Ricky Marvray (6-0, 190, Jr.\*\*) Dalton Hilliard (6-0, 205, Sr.) 7 19
- Damien Thigpen (5-9, 185, Jr.\*\*) 25
- 28 Malcolm Jones (6-0, 227, Jr.)
- 33 Steven Manfro (5-11, 195, Fr.\*\*)

() indicates number of games started in 2010 season \*indicates utilized redshirt year italics indicates non-scholarship player

# **STATUS OF PLAYERS**

## 2011 LETTERMEN RETURNING (46)

***	Andrew Abbott, DS
***	David Allen, FB
***	Jeff Baca, OL
*	Librado Barocio, DC
**	Anthony Barr, LB
*	Jordan Barrett,Y
**	Isaiah Bowens, ILB
***	Richard Brehaut, QB
**	Greg Capella, C
**	Donovan Carter, NT
*	Alberto Cid, OL
*	Brett Downey, OL
**	Seali'i Epenesa, NT
*	Shaquelle Evans,WR
**	Joseph Fauria,Y
***	Johnathan Franklin, RB
*	Luke Gane, FB
*	Todd Golper, ILB
**	Keenan Graham, OLB
*	Tre Hale, DE
**	Aaron Hester, DC
***	Dalton Hilliard, RB
***	Damien Holmes, OLB
*	Jordon James, RB
***	Datone Jones, DE
**	Malcolm Jones, RB

Eric Kendricks, LB Patrick Larimore, ILB \*\*\* Jeff Locke, P/PK \*\* Cassius Marsh, DE Ricky Marvray, WR Kevin McDermott, LS Tevin McDonald, DS Stan McKay, DS Ryan Medina, ILB \*\* Ówamagbe Odighizuwa, DE Aramide Olaniyan, ILB Sheldon Price, DC \*\*\* Kevin Prince, QB \* Jerry Rice, Jr., WR Dietrich Riley, DS Phillip Ruhl, FB \*\* Brandon Sermons, DC \*\* luta Tepa, DE Chris Ward, OL Jordan Zumwalt, ILB

### **OTHER RETURNING PLAYERS (30)**

Darius Bell,Y Christoph Bono, WR Jake Brendel, OL Alek Cusick, FB Roosevelt Davis, WR Melvin Emesibe, RB Peter Hajimihalis, LS Ryan Hofmeister, LB Brett Hundley, QB Kody Innes, C Anthony Jefferson, DC Jerry Johnson, WR Christopher Longo, LS Devin Lucien, WR Steven Manfro, RB Kevin McReynolds, DL

Will Oliver, OL Michael Padovese, OL Dylan Price, DC Tyler Scott, WR Logan Sweet, WR Sam Tai, DE Damien Thigpen, WR Brandon Tuliaupupu, NT Aaron Wallace, OLB Torian White, OL Brandon Willis, DL Ben Wysocki, OL John Young, Y Erick Zumwalt, DC

### 2011 LETTERMEN NOT RETURNING (23)

*	Connor Bradford, OL	*
***	Randall Carroll, WR	*
****	Nate Chandler, DL	****
****	Derrick Coleman, RB	**
*	Jeff Dickmann, DB	**
****	Tony Dye, DB	*
****	Justin Edison, DL	****
****	Taylor Embree, WR	**
*	Tyler Gonzalez, PK	**
*	Jamie Graham, DB	****
****	Cory Harkey, TE	*
****	Mike Harris, ÓL	

Austin Hill,TE
Jared Koster, LB
Glenn Love, LB
Kai Maiava, OL
Alex Mascarenas, DB
Mike Orloff (LB)
Nelson Rosario,WR
Sean Sheller, OL
Josh Smith,WR
Sean Westgate, LB
Wade Yandall, OL

- 2009 LETTERMEN RETURNING (I)
  - \* Xavier Su'a-Filo, OT

## **MID-YEAR ENROLLEES (5)**

Alexandru Ceachir, OL (JC) Mike Fafaul, QB Sam Handler, WR T.J. Millweard, QB Marcus Rios, DB



# **2012 OPPONENT INFO**

		GENERAL INFORMATION	FOOTBALL INFORMATION	SPORTS INFORMATION
1		Location: Houston, TX Home Stadium: Rice Stadium (47,000)	Head Coach: David Bailiff (Texas St. '81) Best Time To Reach Coach: contact SID	Football SID: Chuck Pool Phone: (713) 348-5775
	TK	Stadium Surface: Field Turf	Bailiff's All-Time RU Record: 23-38, 6th yr.	Email: cpool@rice.edu
		Conference: Conference USA	2011 Record (Conf.): 4-8 (3-5, 4th West)	Asst. SID: Ron Mears
-		Nickname: Owls Colors: Blue and Gray	Returning Lettermen: 44 Returning Starters: 10	Email: rmears@rice.edu Website: www. riceowls.com
2	at RICE	President: David W. Leebron	UCLA All-Time vs. Rice: 4-0	vebsite. www.neeowis.com
	30 - 4:30 pm PT	Athletics Director: Rick Greenspan	Bailiff vs. UCLA: 0-0	
	ouston, tx		Jim Mora vs. Rice: 0-0 Last UCLA Win: 26-16, 2006 (Rose Bowl)	
			Last RU Win: na	
		GENERAL INFORMATION	FOOTBALL INFORMATION	SPORTS INFORMATION
		Location: Lincoln, NE	Head Coach: Bo Pelini (Ohio State '90)	Football SID: Keith Mann
		Home Stadium: Memorial Stadium (81,091) Stadium Surface: FieldTurf	Best Time To Reach Coach: contact SID Pelli's All-Time NU Record: 39-16, 5th year	SID Phone: (402) 540-0274 SID Email: kmann@huskers.com
		Conference: Big Ten	2011 Record (Conf.): 9-4 (5-3, 3rd Legends Div.)	Asst. SID: Matt Smith
		Nickname: Cornhuskers	Returning Lettermen: 57	SID Email: msmith@huskers.com
NF	BRASKA	Colors: Scarlet and Cream Chancellor: Harvey S. Perlman, J.D.	Returning Starters: 17 UCLA All-Time vs. Nebraska: 4-6	Website: www.huskers.com
	nber 8- 4:30 pm	Athletics Director: Tom Osborne	Pelini vs. UCLA: 0-0	
	e rose bowl		Jim Mora vs. Nebraska: 0-0	
			Last UCLA Win: 41-28, 1988 (Rose Bowl) Last Nebraska Win: 49-21, 1994 (Lincoln)	
		GENERAL INFORMATION	FOOTBALL INFORMATION	SPORTS INFORMATION
2		Location: Houston, TX	Head Coach: Tony Levine (Minnesota '96)	Football SIDs: Dave Reiter, Jeff Conrad
5		Home Stadium: Robertson Stadium (32,000) Stadium Surface: Grass	Best Time To Reach Coach: contact SID Levine's All-Time UH Record: first season	Phone: (713) 743-9404 Email: dmreiter@central.uh.edu,
		Conference: Conference USA	2011 Record (Conf.): 13-1 (8-0, 1st West)	jaconrad@central.uh.edu
		Nickname: Cougars Colors: Scarlet and White	Returning Lettermen: 47	Website: www. uhcougars.com
H	OUSTON	President: Dr. Renu Khator	Returning Starters: 17 UCLA All-Time vs. Houston: 3-3	
septemi	ber 15 - 7:30 pm	Athletics Director: Mack Rhoades	Levine vs. UCLA: 0-0	
the	rose bowl		Jim Mora vs. Houston: 0-0	
			Last UCLA Win: 31-13, 2010 (Rose Bowl) Last UH Win: 38-34, 2011 (Houston)	
		GENERAL INFORMATION	FOOTBALL INFORMATION	SPORTS INFORMATION
	The Cal	Location: Corvallis, OR 97331	Head Coach: Mike Riley (Alabama '75) Best Time To Reach Coach: contact SID	Football SID: Steve Fenk Phone: (541) 737-3720
4	Bearers	Home Stadium: Reser Stadium (45,674) Stadium Surface: FieldTurf	Riley's All-Time OSU Record: 72-63 (11 years)	Email: steve.fenk@orst.edu
	4	Conference: Pac-12	2011 Record (Conf.): 3-9 (3-6, 5th North)	Assistant SID FB: Jason Amberg
		Nickname: Beavers	Returning Lettermen: 54	Phone: (541) 737-7469
-		Colors: Orange and Black		Email: lason amberg(())oregonstate edu
	GON STATE	Colors: Orange and Black President: Dr. Edward Ray	Returning Starters: 16 UCLA All-Time vs. OSU: 41-15-4	Email: jason.amberg@oregonstate.edu Press Box Number: (541) 737-2410
	mber 22 - tbd		UCLA All-Time vs. OSU: 41-15-4 Riley vs. UCLA: 2-7	
the		President: Dr. Edward Ray	UCLA Alī-Time vs. OSU: 41-15-4 Riley vs. UCLA: 2-7 Jim Mora vs. OSU: 0-0	Press Box Number: (541) 737-2410
the	mber 22 - tbd	President: Dr. Edward Ray	UCLA All-Time vs. OSU: 41-15-4 Riley vs. UCLA: 2-7	Press Box Number: (541) 737-2410
the	mber 22 - tbd	President: Dr. Edward Ray	UCLA AlĪ-Time vs. OSU: 41-15-4 Riley vs. UCLA: 2-7 Jim Mora vs. OSU: 0-0 Last UCLA Win: 27-19, 2011 (Corvallis)	Press Box Number: (541) 737-2410
the	mber 22 - tbd	President: Dr. Edward Ray	UCLA AlĪ-Time vs. OSU: 41-15-4 Riley vs. UCLA: 2-7 Jim Mora vs. OSU: 0-0 Last UCLA Win: 27-19, 2011 (Corvallis) Last OSU Win: 26-19, 2009 (Corvallis)	Press Box Number: (541) 737-2410
the	mber 22 - tbd	President: Dr. Edward Ray Athletics Director: Bob De Carolis GENERAL INFORMATION Location: Boulder, CO 80309	UCLA AlĪ-Time vs. OSU: 41-15-4 Riley vs. UCLA: 2-7 Jim Mora vs. OSU: 0-0 Last UCLA Win: 27-19, 2011 (Corvallis) Last OSU Win: 26-19, 2009 (Corvallis) FOOTBALL INFORMATION Head Coach: Jon Embree (Colorado '87)	Press Box Number: (541) 737-2410 Website: www.osubeavers.com SPORTS INFORMATION Assoc.AD/SID: David Plati
the 5	mber 22 - tbd	President: Dr. Edward Ray Athletics Director: Bob De Carolis GENERAL INFORMATION Location: Boulder, CO 80309 Home Stadium: Folsom Field Stadium (53,613)	UCLA Alī-Time vs. OSU: 41-15-4 Riley vs. UCLA: 2-7 Jim Mora vs. OSU: 0-0 Last UCLA Win: 27-19, 2011 (Corvallis) Last OSU Win: 26-19, 2009 (Corvallis) FOOTBALL INFORMATION Head Coach: Jon Embree (Colorado '87) Best Time To Reach Coach: contact SID	Press Box Number: (541) 737-2410 Website: www.osubeavers.com SPORTS INFORMATION Assoc. AD/SID: David Plati Phone: (303) 492-5626
the 5	mber 22 - tbd	President: Dr. Edward Ray Athletics Director: Bob De Carolis GENERAL INFORMATION Location: Boulder, CO 80309 Home Stadium: Folsom Field Stadium (53,613) Stadium Surface: Natural Grass Conference: Pac-12	UCLA Alī-Time vs. OSU: 41-15-4 Riley vs. UCLA: 2-7 Jim Mora vs. OSU: 0-0 Last UCLA Win: 27-19, 2011 (Corvallis) Last OSU Win: 26-19, 2009 (Corvallis) FOOTBALL INFORMATION Head Coach: Jon Embree (Colorado '87) Best Time To Reach Coach: contact SID Embree's All-Time CU Record: 3-10 2011 Record : 3-10 (2-7, T5th South)	Press Box Number: (541) 737-2410 Website: www.osubeavers.com <b>SPORTS INFORMATION</b> Assoc.AD/SID: David Plati Phone: (303) 492-5626 Email: david.plati@colorado.edu Assoc. SID: Curtis Snyder
5	mber 22 - tbd	President: Dr. Edward Ray Athletics Director: Bob De Carolis GENERAL INFORMATION Location: Boulder, CO 80309 Home Stadium: Folsom Field Stadium (53,613) Stadium Surface: Natural Grass Conference: Pac-12 Nickname: Buffaloes	UCLA Alī-Time vs. OSU: 41-15-4 Riley vs. UCLA: 2-7 Jim Mora vs. OSU: 0-0 Last UCLA Win: 27-19, 2011 (Corvallis) Last OSU Win: 26-19, 2009 (Corvallis) FOOTBALL INFORMATION Head Coach: Jon Embree (Colorado '87) Best Time To Reach Coach: contact SID Embree's All-Time CU Record: 3-10 2011 Record : 3-10 (2-7, T5th South) Returning Lettermen: 50	Press Box Number: (541) 737-2410 Website: www.osubeavers.com SPORTS INFORMATION Assoc. AD/SID: David Plati Phone: (303) 492-5626 Email: david.plati@colorado.edu Assoc. SID: Curtis Snyder Phone: (303) 492-5626
<b>5</b> at C	mber 22 - tbd rose bowl	President: Dr. Edward Ray Athletics Director: Bob De Carolis GENERAL INFORMATION Location: Boulder, CO 80309 Home Stadium: Folsom Field Stadium (53,613) Stadium Surface: Natural Grass Conference: Pac-12	UCLA Alī-Time vs. OSU: 41-15-4 Riley vs. UCLA: 2-7 Jim Mora vs. OSU: 0-0 Last UCLA Win: 27-19, 2011 (Corvallis) Last OSU Win: 26-19, 2009 (Corvallis) <b>FOOTBALL INFORMATION</b> Head Coach: Jon Embree (Colorado '87) Best Time To Reach Coach: contact SID Embree's All-Time CU Record: 3-10 2011 Record : 3-10 (2-7, T5th South) Returning Lettermen: 50 Returning Starters: 17	Press Box Number: (541) 737-2410 Website: www.osubeavers.com SPORTS INFORMATION Assoc. AD/SID: David Plati Phone: (303) 492-5626 Email: david.plati@colorado.edu Assoc. SID: Curtis Snyder Phone: (303) 492-5626 Email: curtis.snyder@colorado.edu
5 at C septer	mber 22 - tbd rose bowl	President: Dr. Edward Ray Athletics Director: Bob De Carolis GENERAL INFORMATION Location: Boulder, CO 80309 Home Stadium: Folsom Field Stadium (53,613) Stadium Surface: Natural Grass Conference: Pac-12 Nickname: Buffaloes Colors: Silver, Gold and Black President: Bruce D. Benson Chancellor: Dr. Philip P. DiStefano	UCLA AlĪ-Time vs. OSU: 41-15-4 Riley vs. UCLA: 2-7 Jim Mora vs. OSU: 0-0 Last UCLA Win: 27-19, 2011 (Corvallis) Last OSU Win: 26-19, 2009 (Corvallis) <b>FOOTBALL INFORMATION</b> Head Coach: Jon Embree (Colorado '87) Best Time To Reach Coach: contact SID Embree's All-Time CU Record: 3-10 2011 Record : 3-10 (2-7, T5th South) Returning Lettermen: 50 Returning Starters: 17 UCLA All-Time vs. Colorado: 5-2 Embree vs. UCLA: 0-1	Press Box Number: (541) 737-2410 Website: www.osubeavers.com SPORTS INFORMATION Assoc. AD/SID: David Plati Phone: (303) 492-5626 Email: david.plati@colorado.edu Assoc. SID: Curtis Snyder Phone: (303) 492-5626
5 at C septer	mber 22 - tbd rose bowl	President: Dr. Edward Ray Athletics Director: Bob De Carolis GENERAL INFORMATION Location: Boulder, CO 80309 Home Stadium: Folsom Field Stadium (53,613) Stadium Surface: Natural Grass Conference: Pac-12 Nickname: Buffaloes Colors: Silver, Gold and Black President: Bruce D. Benson	UCLA Alī-Time vs. OSU: 41-15-4 Riley vs. UCLA: 2-7 Jim Mora vs. OSU: 0-0 Last UCLA Win: 27-19, 2011 (Corvallis) Last OSU Win: 26-19, 2009 (Corvallis) <b>FOOTBALL INFORMATION</b> Head Coach: Jon Embree (Colorado '87) Best Time To Reach Coach: contact SID Embree's All-Time CU Record: 3-10 2011 Record : 3-10 (2-7, T5th South) Returning Lettermen: 50 Returning Starters: 17 UCLA All-Time vs. Colorado: 5-2 Embree vs. UCLA: 0-1 Jim Mora vs. Colorado: 0-0	Press Box Number: (541) 737-2410 Website: www.osubeavers.com SPORTS INFORMATION Assoc. AD/SID: David Plati Phone: (303) 492-5626 Email: david.plati@colorado.edu Assoc. SID: Curtis Snyder Phone: (303) 492-5626 Email: curtis.snyder@colorado.edu Press Box Number: (303)
5 at C septer	mber 22 - tbd rose bowl	President: Dr. Edward Ray Athletics Director: Bob De Carolis GENERAL INFORMATION Location: Boulder, CO 80309 Home Stadium: Folsom Field Stadium (53,613) Stadium Surface: Natural Grass Conference: Pac-12 Nickname: Buffaloes Colors: Silver, Gold and Black President: Bruce D. Benson Chancellor: Dr. Philip P. DiStefano	UCLA AlĪ-Time vs. OSU: 41-15-4 Riley vs. UCLA: 2-7 Jim Mora vs. OSU: 0-0 Last UCLA Win: 27-19, 2011 (Corvallis) Last OSU Win: 26-19, 2009 (Corvallis) <b>FOOTBALL INFORMATION</b> Head Coach: Jon Embree (Colorado '87) Best Time To Reach Coach: contact SID Embree's All-Time CU Record: 3-10 2011 Record : 3-10 (2-7, T5th South) Returning Lettermen: 50 Returning Starters: 17 UCLA All-Time vs. Colorado: 5-2 Embree vs. UCLA: 0-1	Press Box Number: (541) 737-2410 Website: www.osubeavers.com SPORTS INFORMATION Assoc. AD/SID: David Plati Phone: (303) 492-5626 Email: david.plati@colorado.edu Assoc. SID: Curtis Snyder Phone: (303) 492-5626 Email: curtis.snyder@colorado.edu Press Box Number: (303)
5 at C septer	mber 22 - tbd rose bowl	President: Dr. Edward Ray Athletics Director: Bob De Carolis GENERAL INFORMATION Location: Boulder, CO 80309 Home Stadium: Folsom Field Stadium (53,613) Stadium Surface: Natural Grass Conference: Pac-12 Nickname: Buffaloes Colors: Silver, Gold and Black President: Bruce D. Benson Chancellor: Dr. Philip P. DiStefano	UCLA Alī-Time vs. OSU: 41-15-4 Riley vs. UCLA: 2-7 Jim Mora vs. OSU: 0-0 Last UCLA Win: 27-19, 2011 (Corvallis) Last OSU Win: 26-19, 2009 (Corvallis) <b>FOOTBALL INFORMATION</b> Head Coach: Jon Embree (Colorado '87) Best Time To Reach Coach: contact SID Embree's All-Time CU Record: 3-10 2011 Record : 3-10 (2-7, T5th South) Returning Lettermen: 50 Returning Starters: 17 UCLA All-Time vs. Colorado: 5-2 Embree vs. UCLA: 0-1 Jim Mora vs. Colorado: 0-0 Last UCLA Win: 45-6, 2011 (Rose Bowl)	Press Box Number: (541) 737-2410 Website: www.osubeavers.com SPORTS INFORMATION Assoc. AD/SID: David Plati Phone: (303) 492-5626 Email: david.plati@colorado.edu Assoc. SID: Curtis Snyder Phone: (303) 492-5626 Email: curtis.snyder@colorado.edu Press Box Number: (303)
5 at C septer	mber 22 - tbd rose bowl	President: Dr. Edward Ray Athletics Director: Bob De Carolis GENERAL INFORMATION Location: Boulder, CO 80309 Home Stadium: Folsom Field Stadium (53,613) Stadium Surface: Natural Grass Conference: Pac-12 Nickname: Buffaloes Colors: Silver, Gold and Black President: Bruce D. Benson Chancellor: Dr. Philip P. DiStefano Athletics Director: Mike Bohn	UCLA Alī-Time vs. OSU: 41-15-4 Riley vs. UCLA: 2-7 Jim Mora vs. OSU: 0-0 Last UCLA Win: 27-19, 2011 (Corvallis) Last OSU Win: 26-19, 2009 (Corvallis) <b>FOOTBALL INFORMATION</b> Head Coach: Jon Embree (Colorado '87) Best Time To Reach Coach: contact SID Embree's All-Time CU Record: 3-10 2011 Record : 3-10 (2-7, T5th South) Returning Lettermen: 50 Returning Starters: 17 UCLA All-Time vs. Colorado: 5-2 Embree vs. UCLA: 0-1 Jim Mora vs. Colorado: 0-0 Last UCLA Win: 45-6, 2011 (Rose Bowl) Last CU Win: 16-14, 2003 (Boulder)	Press Box Number: (541) 737-2410 Website: www.osubeavers.com Assoc.AD/SID: David Plati Phone: (303) 492-5626 Email: david.plati@colorado.edu Assoc. SID: Curtis Snyder Phone: (303) 492-5626 Email: curtis.snyder@colorado.edu Press Box Number: (303) Website: www.CUBuffs.com
5 at C septer	mber 22 - tbd rose bowl	President: Dr. Edward Ray Athletics Director: Bob De Carolis GENERAL INFORMATION Location: Boulder, CO 80309 Home Stadium: Folsom Field Stadium (53,613) Stadium Surface: Natural Grass Conference: Pac-12 Nickname: Buffaloes Colors: Silver, Gold and Black President: Bruce D. Benson Chancellor: Dr. Philip P. DiStefano Athletics Director: Mike Bohn GENERAL INFORMATION	UCLA Alī-Time vs. OSU: 41-15-4 Riley vs. UCLA: 2-7 Jim Mora vs. OSU: 0-0 Last UCLA Win: 27-19, 2011 (Corvallis) Last OSU Win: 26-19, 2009 (Corvallis) <b>FOOTBALL INFORMATION</b> Head Coach: Jon Embree (Colorado '87) Best Time To Reach Coach: contact SID Embree's All-Time CU Record: 3-10 2011 Record : 3-10 (2-7, T5th South) Returning Lettermen: 50 Returning Starters: 17 UCLA All-Time vs. Colorado: 5-2 Embree vs. UCLA: 0-1 Jim Mora vs. Colorado: 0-0 Last UCLAWin: 45-6, 2011 (Rose Bowl) Last CU Win: 16-14, 2003 (Boulder)	Press Box Number: (541) 737-2410 Website: www.osubeavers.com <b>SPORTS INFORMATION</b> Assoc. AD/SID: David Plati Phone: (303) 492-5626 Email: david.plati@colorado.edu Assoc. SID: Curtis Snyder Phone: (303) 492-5626 Email: curtis.snyder@colorado.edu Press Box Number: (303) Website: www.CUBuffs.com <b>SPORTS INFORMATION</b>
5 at C septer	mber 22 - tbd rose bowl	President: Dr. Edward Ray Athletics Director: Bob De Carolis	UCLA Alī-Time vs. OSU: 41-15-4 Riley vs. UCLA: 2-7 Jim Mora vs. OSU: 0-0 Last UCLA Win: 27-19, 2011 (Corvallis) Last OSU Win: 26-19, 2009 (Corvallis) <b>FOOTBALL INFORMATION</b> Head Coach: Jon Embree (Colorado '87) Best Time To Reach Coach: contact SID Embree's All-Time CU Record: 3-10 2011 Record : 3-10 (2-7, T5th South) Returning Lettermen: 50 Returning Starters: 17 UCLA All-Time vs. Colorado: 5-2 Embree vs. UCLA: 0-1 Jim Mora vs. Colorado: 0-0 Last UCLA Win: 45-6, 2011 (Rose Bowl) Last CU Win: 16-14, 2003 (Boulder) <b>FOOTBALL INFORMATION</b> Head Coach: Jeff Tedford (Fresno St. '83) Best Time To Reach Coach: contact SID	Press Box Number: (541) 737-2410 Website: www.osubeavers.com Assoc.AD/SID: David Plati Phone: (303) 492-5626 Email: david.plati@colorado.edu Assoc. SID: Curtis Snyder Phone: (303) 492-5626 Email: curtis.snyder@colorado.edu Press Box Number: (303) Website: www.CUBuffs.com SPORTS INFORMATION Football SID: Kyle McRae Phone: (510) 219-9340
5 at C septer	mber 22 - tbd rose bowl	President: Dr. Edward Ray Athletics Director: Bob De Carolis	UCLA Alī-Time vs. OSU: 41-15-4 Riley vs. UCLA: 2-7 Jim Mora vs. OSU: 0-0 Last UCLA Win: 27-19, 2011 (Corvallis) Last OSU Win: 26-19, 2009 (Corvallis) <b>FOOTBALL INFORMATION</b> Head Coach: Jon Embree (Colorado '87) Best Time To Reach Coach: contact SID Embree's All-Time CU Record: 3-10 2011 Record : 3-10 (2-7, T5th South) Returning Lettermen: 50 Returning Starters: 17 UCLA All-Time vs. Colorado: 5-2 Embree vs. UCLA: 0-1 Jim Mora vs. Colorado: 0-0 Last UCLA Win: 45-6, 2011 (Rose Bowl) Last CU Win: 16-14, 2003 (Boulder) <b>FOOTBALL INFORMATION</b> Head Coach: Jeff Tedford (Fresno St. '83) Best Time To Reach Coach: contact SID Tedford's All-Time Cal Record: 79-48,10 years	Press Box Number: (541) 737-2410 Website: www.osubeavers.com Assoc.AD/SID: David Plati Phone: (303) 492-5626 Email: david.plati@colorado.edu Assoc. SID: Curtis Snyder Phone: (303) 492-5626 Email: curtis.snyder@colorado.edu Press Box Number: (303) Website: www.CUBuffs.com SPORTS INFORMATION Football SID: Kyle McRae Phone: (510) 219-9340 Email: mcrae@berkeley.edu
5 at C septer	mber 22 - tbd rose bowl	President: Dr. Edward Ray Athletics Director: Bob De Carolis	UCLA Alī-Time vs. OSU: 41-15-4 Riley vs. UCLA: 2-7 Jim Mora vs. OSU: 0-0 Last UCLA Win: 27-19, 2011 (Corvallis) Last OSU Win: 26-19, 2009 (Corvallis) <b>FOOTBALL INFORMATION</b> Head Coach: Jon Embree (Colorado '87) Best Time To Reach Coach: contact SID Embree's All-Time CU Record: 3-10 2011 Record : 3-10 (2-7, T5th South) Returning Lettermen: 50 Returning Starters: 17 UCLA All-Time vs. Colorado: 5-2 Embree vs. UCLA: 0-1 Jim Mora vs. Colorado: 0-0 Last UCLA Win: 45-6, 2011 (Rose Bowl) Last CU Win: 16-14, 2003 (Boulder) <b>FOOTBALL INFORMATION</b> Head Coach: Jeff Tedford (Fresno St. '83) Best Time To Reach Coach: contact SID Tedford's All-Time Cal Record: 79-48, 10 years 2011 Record (Conf.): 7-6 (4-5, 4th North)	Press Box Number: (541) 737-2410 Website: www.osubeavers.com Assoc.AD/SID: David Plati Phone: (303) 492-5626 Email: david.plati@colorado.edu Assoc. SID: Curtis Snyder Phone: (303) 492-5626 Email: curtis.snyder@colorado.edu Press Box Number: (303) Website: www.CUBuffs.com SPORTS INFORMATION Football SID: Kyle McRae Phone: (510) 219-9340
5 at C septer bo	mber 22 - tbd rose bowl	President: Dr. Edward Ray Athletics Director: Bob De Carolis	UCLA AlĪ-Time vs. OSU: 41-15-4 Riley vs. UCLA: 2-7 Jim Mora vs. OSU: 0-0 Last UCLA Win: 27-19, 2011 (Corvallis) Last OSU Win: 26-19, 2009 (Corvallis) <b>FOOTBALL INFORMATION</b> Head Coach: Jon Embree (Colorado '87) Best Time To Reach Coach: contact SID Embree's All-Time CU Record: 3-10 2011 Record : 3-10 (2-7, T5th South) Returning Lettermen: 50 Returning Starters: 17 UCLA All-Time vs. Colorado: 5-2 Embree vs. UCLA: 0-1 Jim Mora vs. Colorado: 0-0 Last UCLA Win: 45-6, 2011 (Rose Bowl) Last CU Win: 16-14, 2003 (Boulder) <b>FOOTBALL INFORMATION</b> Head Coach: Jeff Tedford (Fresno St. '83) Best Time To Reach Coach: contact SID Tedford's All-Time Cal Record: 79-48, 10 years 2011 Record (Conf.): 7-6 (4-5, 4th North) Returning Lettermen: 49 Returning Starters: 12	Press Box Number: (541) 737-2410 Website: www.osubeavers.com Assoc.AD/SID: David Plati Phone: (303) 492-5626 Email: david.plati@colorado.edu Assoc. SID: Curtis Snyder Phone: (303) 492-5626 Email: curtis.snyder@colorado.edu Press Box Number: (303) Website: www.CUBuffs.com SPORTS INFORMATION Football SID: Kyle McRae Phone: (510) 219-9340 Email: mcrae@berkeley.edu Press Box Number: (510) 642-3098
5 at C septer bo 6 at C	mber 22 - tbd rose bowl COLORADO mber 29 - tbd builder, co	President: Dr. Edward Ray Athletics Director: Bob De Carolis	UCLA AlĪ-Time vs. OSU: 41-15-4 Riley vs. UCLA: 2-7 Jim Mora vs. OSU: 0-0 Last UCLA Win: 27-19, 2011 (Corvallis) Last OSU Win: 26-19, 2009 (Corvallis) <b>FOOTBALL INFORMATION</b> Head Coach: Jon Embree (Colorado '87) Best Time To Reach Coach: contact SID Embree's All-Time CU Record: 3-10 2011 Record : 3-10 (2-7, T5th South) Returning Lettermen: 50 Returning Starters: 17 UCLA All-Time vs. Colorado: 5-2 Embree vs. UCLA: 0-1 Jim Mora vs. Colorado: 0-0 Last UCLA Win: 45-6, 2011 (Rose Bowl) Last CU Win: 16-14, 2003 (Boulder) <b>FOOTBALL INFORMATION</b> Head Coach: Jeff Tedford (Fresno St. '83) Best Time To Reach Coach: contact SID Tedford's All-Time Cal Record: 79-48, 10 years 2011 Record (Conf.): 7-6 (4-5, 4th North) Returning Lettermen: 49 Returning Starters: 12 UCLA All-Time vs. Cal: 50-31-1	Press Box Number: (541) 737-2410 Website: www.osubeavers.com Assoc.AD/SID: David Plati Phone: (303) 492-5626 Email: david.plati@colorado.edu Assoc. SID: Curtis Snyder Phone: (303) 492-5626 Email: curtis.snyder@colorado.edu Press Box Number: (303) Website: www.CUBuffs.com SPORTS INFORMATION Football SID: Kyle McRae Phone: (510) 219-9340 Email: mcrae@berkeley.edu Press Box Number: (510) 642-3098
5 at C septer bo 6 at C oct	mber 22 - tbd rose bowl	President: Dr. Edward Ray Athletics Director: Bob De Carolis	UCLA Alī-Time vs. OSU: 41-15-4 Riley vs. UCLA: 2-7 Jim Mora vs. OSU: 0-0 Last UCLA Win: 27-19, 2011 (Corvallis) Last OSU Win: 26-19, 2009 (Corvallis) <b>FOOTBALL INFORMATION</b> Head Coach: Jon Embree (Colorado '87) Best Time To Reach Coach: contact SID Embree's All-Time CU Record: 3-10 2011 Record : 3-10 (2-7, T5th South) Returning Lettermen: 50 Returning Starters: 17 UCLA All-Time vs. Colorado: 5-2 Embree vs. UCLA: 0-1 Jim Mora vs. Colorado: 0-0 Last UCLA Win: 45-6, 2011 (Rose Bowl) Last CU Win: 16-14, 2003 (Boulder) <b>FOOTBALL INFORMATION</b> Head Coach: Jeff Tedford (Fresno St. '83) Best Time To Reach Coach: contact SID Tedford's All-Time Cal Record: 79-48,10 years 2011 Record (Conf.): 7-6 (4-5, 4th North) Returning Starters: 12 UCLA All-Time vs. Cal: 50-31-1 Tedford vs. UCLA: 6-4	Press Box Number: (541) 737-2410 Website: www.osubeavers.com Assoc.AD/SID: David Plati Phone: (303) 492-5626 Email: david.plati@colorado.edu Assoc. SID: Curtis Snyder Phone: (303) 492-5626 Email: curtis.snyder@colorado.edu Press Box Number: (303) Website: www.CUBuffs.com SPORTS INFORMATION Football SID: Kyle McRae Phone: (510) 219-9340 Email: mcrae@berkeley.edu Press Box Number: (510) 642-3098
5 at C septer bo 6 at C oct	mber 22 - tbd rose bowl COLORADO mber 29 - tbd builder, co CALIFORNIA ober 6- tbd	President: Dr. Edward Ray Athletics Director: Bob De Carolis	UCLA Alī-Time vs. OSU: 41-15-4 Riley vs. UCLA: 2-7 Jim Mora vs. OSU: 0-0 Last UCLA Win: 27-19, 2011 (Corvallis) Last OSU Win: 26-19, 2009 (Corvallis) <b>FOOTBALL INFORMATION</b> Head Coach: Jon Embree (Colorado '87) Best Time To Reach Coach: contact SID Embree's All-Time CU Record: 3-10 2011 Record : 3-10 (2-7, T5th South) Returning Lettermen: 50 Returning Starters: 17 UCLA All-Time vs. Colorado: 5-2 Embree vs. UCLA: 0-1 Jim Mora vs. Colorado: 0-0 Last UCLA Win: 45-6, 2011 (Rose Bowl) Last CU Win: 16-14, 2003 (Boulder) <b>FOOTBALL INFORMATION</b> Head Coach: Jeff Tedford (Fresno St. '83) Best Time To Reach Coach: contact SID Tedford's All-Time Cal Record: 79-48, 10 years 2011 Record (Conf.): 7-6 (4-5, 4th North) Returning Lettermen: 49 Returning Starters: 12 UCLA All-Time vs. Cal: 50-31-1 Tedford vs. UCLA: 6-4 Jim Mora vs. Cal: 0-0 Last UCLA Win: 31-14, 2011 (Rose Bowl)	Press Box Number: (541) 737-2410 Website: www.osubeavers.com Assoc.AD/SID: David Plati Phone: (303) 492-5626 Email: david.plati@colorado.edu Assoc. SID: Curtis Snyder Phone: (303) 492-5626 Email: curtis.snyder@colorado.edu Press Box Number: (303) Website: www.CUBuffs.com SPORTS INFORMATION Football SID: Kyle McRae Phone: (510) 219-9340 Email: mcrae@berkeley.edu Press Box Number: (510) 642-3098
5 at C septer bo 6 at C oct	mber 22 - tbd rose bowl COLORADO mber 29 - tbd builder, co CALIFORNIA ober 6- tbd	President: Dr. Edward Ray Athletics Director: Bob De Carolis	UCLA Alī-Time vs. OSU: 41-15-4 Riley vs. UCLA: 2-7 Jim Mora vs. OSU: 0-0 Last UCLA Win: 27-19, 2011 (Corvallis) Last OSU Win: 26-19, 2009 (Corvallis) <b>FOOTBALL INFORMATION</b> Head Coach: Jon Embree (Colorado '87) Best Time To Reach Coach: contact SID Embree's All-Time CU Record: 3-10 2011 Record : 3-10 (2-7, T5th South) Returning Lettermen: 50 Returning Starters: 17 UCLA All-Time vs. Colorado: 5-2 Embree vs. UCLA: 0-1 Jim Mora vs. Colorado: 0-0 Last UCLA Win: 45-6, 2011 (Rose Bowl) Last CU Win: 16-14, 2003 (Boulder) <b>FOOTBALL INFORMATION</b> Head Coach: Jeff Tedford (Fresno St. '83) Best Time To Reach Coach: contact SID Tedford's All-Time Cal Record: 79-48,10 years 2011 Record (Conf.): 7-6 (4-5, 4th North) Returning Lettermen: 49 Returning Starters: 12 UCLA All-Time vs. Cal: 50-31-1 Tedford vs. UCLA: 6-4 Jim Mora vs. Cal: 0-0	Press Box Number: (541) 737-2410 Website: www.osubeavers.com Assoc.AD/SID: David Plati Phone: (303) 492-5626 Email: david.plati@colorado.edu Assoc. SID: Curtis Snyder Phone: (303) 492-5626 Email: curtis.snyder@colorado.edu Press Box Number: (303) Website: www.CUBuffs.com SPORTS INFORMATION Football SID: Kyle McRae Phone: (510) 219-9340 Email: mcrae@berkeley.edu Press Box Number: (510) 642-3098

# BRUIN FOOTBALL - THEN... NOW... FOREVER

# 2012 OPPONENT INFO

		GENERAL INFORMATION Location: Salt Lake City, UT 84112	FOOTBALL INFORMATION Head Coach: Kyle Whittingham (BYU '84)	SPORTS INFORMATION Assoc. AD/ SID: Liz Abel
7		Home Stadium: Rice-Eccles Stadium (45,017)	Best Time To Reach Coach: contact SID	Phone: (801) 581-3511
		Stadium Surface: FieldTurf Conference: Pac-12	Whittingham's All-Time Utah Record: 66-25 (7 years)	Email: label@huntsman.utah.edu
	V*	Nickname: Utes	2011 Record: 8-5 (4-5,T3rd South) Returning Lettermen: 58	Sports Info Fax: (801) 581-4358
		Colors: Red and White	Returning Starters: 18	Press Box Number: (801) 581-4783
	UTAH	Interim President: A. Lorris Betz, M.D., Ph.D.	UCLA All-Time vs. Utah: 8-2 Whittingham vs. UCLA: 2-1	Website: www.UtahUtes.com
	ber 13 - tbd rose bowl	Athletics Director: Dr. Chris Hill	Jim Mora vs. Utah: 0-0	
uie	TOSE DOWN		Last UCLA Win: 31-10, 2006 (Rose Bowl)	
			Last Utah Win: 31-6, 2011 (Salt Lake City)	
		GENERAL INFORMATION Location: Tempe, AZ 85287-2505	FOOTBALL INFORMATION Head Coach: Todd Graham (East Central '87)	SPORTS INFORMATION Football SID: Mark Brand
Q	WACH	Home Stadium: Sun Devil Stadium (71,706)	Best Time To Reach Coach: contact SID	Phone: (480) 965-6592
	ADO	Stadium Surface: Natural Grass Conference: Pac-12	Grahams's All-Time Record: 49-29 6 years 2011 Record (Conf.): 6-7 (4-5,T3rd South)	Email: mark.brand@asu.edu Dir. Media Relations: Doug Tammaro
	1	Nickname: Sun Devils	Returning Lettermen: 48	Phone: (480) 965-6592
1.40		Colors: Maroon and Gold	Returning Starters: 9	Email: tammaro@asu.edu
	IZONA STATE	President: Michael Crow Athletics Director: Steve Patterson	UCLA All-Time vs.ASU: 17-10-1 Graham vs. UCLA: 0-1; 0-0 at ASU	Assistant SID FB: Randy Policar Phone: (480) 965-6592
	ober 27 - tbd empe, az		Jim Mora vs.ASU: 0-0	Email: randy.policar@asu.edu
			Last UCLA Win: 29-28, 2011 (Rose Bowl) Last ASU Win: 55-34, 2010 (Tempe)	Press Box Number: (480) 965-6207 Website: www.thesundevils.com
			Last 750 Will. 55-54, 2010 (Tempe)	
		GENERAL INFORMATION	FOOTBALL INFORMATION	SPORTS INFORMATION
		Location:Tucson,AZ 85719 Home Stadium:Arizona Stadium (59,920)	Head Coach: Rich Rodriguez (West Virgina '86) Best Time To Reach Coach: WedTh. I-2 pm	Football SID:Tom Duddleston Phone: (520) 621-4163
		Stadium Stadium: Arizona Stadium (59,920) Stadium Surface: Natural Grass	Rodriguez's All-Time Record: 120-84-2 (18 years)	Email: tduddles@arizona.edu
	ركالك	Conference: Pac-12	2011 Record (Conf.): 4-8 (2-7, T5th South)	Assistant FB SID: Blair Willis
		Nickname:Wildcats Colors: Cardinal and Navy	Returning Lettermen: 55 Returning Starters: 14	Phone: (520) 621-0914 Email: bmw23@email.arizona.edu
A	RIZONA	President: Dr. Robert Shelton	UCLA All-Time vs. UA: 19-15-2	Press Box Number: (520) 621-2801
	mber 3 - tbd	Athletics Director: Greg Byrne	Rodriguez vs. UCLA: 0-0	Website: www.arizonaathletics.edu
the	rose bowl		Jim Mora vs. UA: 0-0 Last UCLA Win: 27-7, 2006 (Rose Bowl)	
			Last UA Win: 48-12, 2011 (Tucson)	
	· · //			
		GENERAL INFORMATION	FOOTBALL INFORMATION	SPORTS INFORMATION
40	10			
10	AC	Location: Pullman, WA 99164-1602 Home Stadium: Martin Stadium (35,117)	Head Coach: Mike Leach (BYU '83) Best Time To Reach Coach: contact SID	Football SID: Bill Stevens Phone: (509) 335-COUG
10	A.	Location: Pullman, WA 99164-1602 Home Stadium: Martin Stadium (35,117) Stadium Surface: FieldTurf	Head Coach: Mike Leach (BYU '83) Best Time To Reach Coach: contact SID Leach's All-Time Record: 84-43 (10 years)	Football SID: Bill Stevens Phone: (509) 335-COUG Email: wsstevens@wsu.edu
10	A.C.	Location: Pullman, WA 99164-1602 Home Stadium: Martin Stadium (35,117) Stadium Surface: FieldTurf Conference: Pac-12	Head Coach: Mike Leach (BYU '83) Best Time To Reach Coach: contact SID Leach's All-Time Record: 84-43 (10 years) 2011 Record (Conf.): 4-8 (2-7, 6th North)	Football SID: Bill Stevens Phone: (509) 335-COUG Email: wsstevens@wsu.edu Assistant SID FB: Bobby Alworth
10 at WASH		Location: Pullman, WA 99164-1602 Home Stadium: Martin Stadium (35,117) Stadium Surface: FieldTurf Conference: Pac-12 Nickname: Cougars Colors: Crimson and Gray	Head Coach: Mike Leach (BYU '83) Best Time To Reach Coach: contact SID Leach's All-Time Record: 84-43 (10 years) 2011 Record (Conf.): 4-8 (2-7, 6th North) Returning Lettermen: 46 Returning Starters: 15	Football SID: Bill Stevens Phone: (509) 335-COUG Email: wsstevens@wsu.edu Assistant SID FB: Bobby Alworth Email: bobby.alworth@wsu.edu Press Box Number: (509) 335-COUG
	INGTON STATE	Location: Pullman, WA 99164-1602 Home Stadium: Martin Stadium (35,117) Stadium Surface: FieldTurf Conference: Pac-12 Nickname: Cougars Colors: Crimson and Gray President: Elson S. Floyd	Head Coach: Mike Leach (BYU '83) Best Time To Reach Coach: contact SID Leach's All-Time Record: 84-43 (10 years) 2011 Record (Conf.): 4-8 (2-7, 6th North) Returning Lettermen: 46 Returning Starters: 15 UCLA All-Time vs.WSU: 39-18-1	Football SID: Bill Stevens Phone: (509) 335-COUG Email: wsstevens@wsu.edu Assistant SID FB: Bobby Alworth Email: bobby.alworth@wsu.edu
nover		Location: Pullman, WA 99164-1602 Home Stadium: Martin Stadium (35,117) Stadium Surface: FieldTurf Conference: Pac-12 Nickname: Cougars Colors: Crimson and Gray	Head Coach: Mike Leach (BYU '83) Best Time To Reach Coach: contact SID Leach's All-Time Record: 84-43 (10 years) 2011 Record (Conf.): 4-8 (2-7, 6th North) Returning Lettermen: 46 Returning Starters: 15	Football SID: Bill Stevens Phone: (509) 335-COUG Email: wsstevens@wsu.edu Assistant SID FB: Bobby Alworth Email: bobby.alworth@wsu.edu Press Box Number: (509) 335-COUG
nover	mber 10 - tbd	Location: Pullman, WA 99164-1602 Home Stadium: Martin Stadium (35,117) Stadium Surface: FieldTurf Conference: Pac-12 Nickname: Cougars Colors: Crimson and Gray President: Elson S. Floyd	Head Coach: Mike Leach (BYU '83) Best Time To Reach Coach: contact SID Leach's All-Time Record: 84-43 (10 years) 2011 Record (Conf.): 4-8 (2-7, 6th North) Returning Lettermen: 46 Returning Starters: 15 UCLA All-Time vs.WSU: 39-18-1 Leach vs. UCLA: 0-0 Jim Mora vs.WSU: 0-0 Last UCLA Win: 28-25, 2011 (Rose Bowl)	Football SID: Bill Stevens Phone: (509) 335-COUG Email: wsstevens@wsu.edu Assistant SID FB: Bobby Alworth Email: bobby.alworth@wsu.edu Press Box Number: (509) 335-COUG
nover	mber 10 - tbd	Location: Pullman, WA 99164-1602 Home Stadium: Martin Stadium (35,117) Stadium Surface: FieldTurf Conference: Pac-12 Nickname: Cougars Colors: Crimson and Gray President: Elson S. Floyd	Head Coach: Mike Leach (BYU '83) Best Time To Reach Coach: contact SID Leach's All-Time Record: 84-43 (10 years) 2011 Record (Conf.): 4-8 (2-7, 6th North) Returning Lettermen: 46 Returning Starters: 15 UCLA All-Time vs.WSU: 39-18-1 Leach vs. UCLA: 0-0 Jim Mora vs.WSU: 0-0	Football SID: Bill Stevens Phone: (509) 335-COUG Email: wsstevens@wsu.edu Assistant SID FB: Bobby Alworth Email: bobby.alworth@wsu.edu Press Box Number: (509) 335-COUG
nover	mber 10 - tbd	Location: Pullman, WA 99164-1602 Home Stadium: Martin Stadium (35,117) Stadium Surface: FieldTurf Conference: Pac-12 Nickname: Cougars Colors: Crimson and Gray President: Elson S. Floyd	Head Coach: Mike Leach (BYU '83) Best Time To Reach Coach: contact SID Leach's All-Time Record: 84-43 (10 years) 2011 Record (Conf.): 4-8 (2-7, 6th North) Returning Lettermen: 46 Returning Starters: 15 UCLA All-Time vs.WSU: 39-18-1 Leach vs. UCLA: 0-0 Jim Mora vs.WSU: 0-0 Last UCLA Win: 28-25, 2011 (Rose Bowl)	Football SID: Bill Stevens Phone: (509) 335-COUG Email: wsstevens@wsu.edu Assistant SID FB: Bobby Alworth Email: bobby.alworth@wsu.edu Press Box Number: (509) 335-COUG
nover	mber 10 - tbd	Location: Pullman, WA 99164-1602 Home Stadium: Martin Stadium (35,117) Stadium Surface: FieldTurf Conference: Pac-12 Nickname: Cougars Colors: Crimson and Gray President: Elson S. Floyd Athletics Director: Bill Moos <b>GENERAL INFORMATION</b> Location: Los Angeles, CA 90089	Head Coach: Mike Leach (BYU '83) Best Time To Reach Coach: contact SID Leach's All-Time Record: 84-43 (10 years) 2011 Record (Conf.): 4-8 (2-7, 6th North) Returning Lettermen: 46 Returning Starters: 15 UCLA All-Time vs.WSU: 39-18-1 Leach vs. UCLA: 0-0 Jim Mora vs.WSU: 0-0 Last UCLA Win: 28-25, 2011 (Rose Bowl) Last WSU Win: 27-7, 2007 (Pullman) FOOTBALL INFORMATION Head Coach: Lane Kiffin (Fresno St. '98)	Football SID: Bill Stevens Phone: (509) 335-COUG Email: wsstevens@wsu.edu Assistant SID FB: Bobby Alworth Email: bobby.alworth@wsu.edu Press Box Number: (509) 335-COUG Website: www.wsucougars.com
nover	mber 10 - tbd	Location: Pullman, WA 99164-1602 Home Stadium: Martin Stadium (35,117) Stadium Surface: FieldTurf Conference: Pac-12 Nickname: Cougars Colors: Crimson and Gray President: Elson S. Floyd Athletics Director: Bill Moos GENERAL INFORMATION Location: Los Angeles, CA 90089 Home Stadium: Memorial Coliseum (93,607)	Head Coach: Mike Leach (BYU '83) Best Time To Reach Coach: contact SID Leach's All-Time Record: 84-43 (10 years) 2011 Record (Conf.): 4-8 (2-7, 6th North) Returning Lettermen: 46 Returning Starters: 15 UCLA All-Time vs.WSU: 39-18-1 Leach vs. UCLA: 0-0 Jim Mora vs.WSU: 0-0 Last UCLA Win: 28-25, 2011 (Rose Bowl) Last WSU Win: 27-7, 2007 (Pullman) FOOTBALL INFORMATION Head Coach: Lane Kiffin (Fresno St. '98) Best Time To Reach Coach: contact SID	Football SID: Bill Stevens Phone: (509) 335-COUG Email: wsstevens@wsu.edu Assistant SID FB: Bobby Alworth Email: bobby.alworth@wsu.edu Press Box Number: (509) 335-COUG Website: www.wsucougars.com SPORTS INFORMATION Football SID: Tim Tessalone Phone: (213) 740-8480
nover	mber 10 - tbd	Location: Pullman, WA 99164-1602 Home Stadium: Martin Stadium (35,117) Stadium Surface: FieldTurf Conference: Pac-12 Nickname: Cougars Colors: Crimson and Gray President: Elson S. Floyd Athletics Director: Bill Moos	Head Coach: Mike Leach (BYU '83) Best Time To Reach Coach: contact SID Leach's All-Time Record: 84-43 (10 years) 2011 Record (Conf.): 4-8 (2-7, 6th North) Returning Lettermen: 46 Returning Starters: 15 UCLA All-Time vs.WSU: 39-18-1 Leach vs. UCLA: 0-0 Jim Mora vs.WSU: 0-0 Last UCLA Win: 28-25, 2011 (Rose Bowl) Last WSU Win: 27-7, 2007 (Pullman) FOOTBALL INFORMATION Head Coach: Lane Kiffin (Fresno St. '98) Best Time To Reach Coach: contact SID Kiffin's All-Time Record: 25-13 (3 years) 2011 Record (Conf.): 10-2 (7-2, ineligible)	Football SID: Bill Stevens Phone: (509) 335-COUG Email: wsstevens@wsu.edu Assistant SID FB: Bobby Alworth Email: bobby.alworth@wsu.edu Press Box Number: (509) 335-COUG Website: www.wsucougars.com SPORTS INFORMATION Football SID:Tim Tessalone Phone: (213) 740-8480 Email: tessalon@usc.edu Assistant SID FB: Paul Goldberg
nover	mber 10 - tbd	Location: Pullman, WA 99164-1602 Home Stadium: Martin Stadium (35,117) Stadium Surface: FieldTurf Conference: Pac-12 Nickname: Cougars Colors: Crimson and Gray President: Elson S. Floyd Athletics Director: Bill Moos	Head Coach: Mike Leach (BYU '83) Best Time To Reach Coach: contact SID Leach's All-Time Record: 84-43 (10 years) 2011 Record (Conf.): 4-8 (2-7, 6th North) Returning Lettermen: 46 Returning Starters: 15 UCLA All-Time vs.WSU: 39-18-1 Leach vs. UCLA: 0-0 Jim Mora vs.WSU: 0-0 Last UCLA Win: 28-25, 2011 (Rose Bowl) Last WSU Win: 27-7, 2007 (Pullman) FOOTBALL INFORMATION Head Coach: Lane Kiffin (Fresno St. '98) Best Time To Reach Coach: contact SID Kiffin's All-Time Record: 25-13 (3 years) 2011 Record (Conf.): 10-2 (7-2, ineligible) Returning Lettermen: 36	Football SID: Bill Stevens Phone: (509) 335-COUG Email: wsstevens@wsu.edu Assistant SID FB: Bobby Alworth Email: bobby.alworth@wsu.edu Press Box Number: (509) 335-COUG Website: www.wsucougars.com Website: www.wsucougars.com SPORTS INFORMATION Football SID:Tim Tessalone Phone: (213) 740-8480 Email: tessalon@usc.edu Assistant SID FB: Paul Goldberg Phone: (213) 740-3805
nover put	mber 10 - tbd	Location: Pullman, WA 99164-1602 Home Stadium: Martin Stadium (35,117) Stadium Surface: FieldTurf Conference: Pac-12 Nickname: Cougars Colors: Crimson and Gray President: Elson S. Floyd Athletics Director: Bill Moos	Head Coach: Mike Leach (BYU '83) Best Time To Reach Coach: contact SID Leach's All-Time Record: 84-43 (10 years) 2011 Record (Conf.): 4-8 (2-7, 6th North) Returning Lettermen: 46 Returning Starters: 15 UCLA All-Time vs.WSU: 39-18-1 Leach vs. UCLA: 0-0 Jim Mora vs.WSU: 0-0 Last UCLA Win: 28-25, 2011 (Rose Bowl) Last WSU Win: 27-7, 2007 (Pullman) FOOTBALL INFORMATION Head Coach: Lane Kiffin (Fresno St. '98) Best Time To Reach Coach: contact SID Kiffin's All-Time Record: 25-13 (3 years) 2011 Record (Conf.): 10-2 (7-2, ineligible)	Football SID: Bill Stevens Phone: (509) 335-COUG Email: wsstevens@wsu.edu Assistant SID FB: Bobby Alworth Email: bobby.alworth@wsu.edu Press Box Number: (509) 335-COUG Website: www.wsucougars.com SPORTS INFORMATION Football SID:Tim Tessalone Phone: (213) 740-8480 Email: tessalon@usc.edu Assistant SID FB: Paul Goldberg
nover pul 11 nover	mber 10 - tbd Ilman, wa USC mber 17 - tbd	Location: Pullman, WA 99164-1602 Home Stadium: Martin Stadium (35,117) Stadium Surface: FieldTurf Conference: Pac-12 Nickname: Cougars Colors: Crimson and Gray President: Elson S. Floyd Athletics Director: Bill Moos	Head Coach: Mike Leach (BYU '83) Best Time To Reach Coach: contact SID Leach's All-Time Record: 84-43 (10 years) 2011 Record (Conf.): 4-8 (2-7, 6th North) Returning Lettermen: 46 Returning Starters: 15 UCLA All-Time vs.WSU: 39-18-1 Leach vs. UCLA: 0-0 Jim Mora vs.WSU: 0-0 Last UCLA Win: 28-25, 2011 (Rose Bowl) Last UCLA Win: 28-25, 2011 (Rose Bowl) Last WSU Win: 27-7, 2007 (Pullman) FOOTBALL INFORMATION Head Coach: Lane Kiffin (Fresno St. '98) Best Time To Reach Coach: contact SID Kiffin's All-Time Record: 25-13 (3 years) 2011 Record (Conf.): 10-2 (7-2, ineligible) Returning Lettermen: 36 Returning Starters: 19 UCLA All-Time vs. USC: 28-46-7 Kiffin vs. UCLA: 2-1	Football SID: Bill Stevens Phone: (509) 335-COUG Email: wsstevens@wsu.edu Assistant SID FB: Bobby Alworth Email: bobby.alworth@wsu.edu Press Box Number: (509) 335-COUG Website: www.wsucougars.com <b>SPORTS INFORMATION</b> Football SID: Tim Tessalone Phone: (213) 740-8480 Email: tessalon@usc.edu Assistant SID FB: Paul Goldberg Phone: (213) 740-3805 Email: pgoldber@usc.edu
nover pul 11 nover	mber 10 - tbd Ilman, wa	Location: Pullman, WA 99164-1602 Home Stadium: Martin Stadium (35,117) Stadium Surface: FieldTurf Conference: Pac-12 Nickname: Cougars Colors: Crimson and Gray President: Elson S. Floyd Athletics Director: Bill Moos	Head Coach: Mike Leach (BYU '83) Best Time To Reach Coach: contact SID Leach's All-Time Record: 84-43 (10 years) 2011 Record (Conf.): 4-8 (2-7, 6th North) Returning Lettermen: 46 Returning Starters: 15 UCLA All-Time vs.WSU: 39-18-1 Leach vs. UCLA: 0-0 Jim Mora vs.WSU: 0-0 Last UCLA Win: 28-25, 2011 (Rose Bowl) Last UCLA Win: 28-25, 2011 (Rose Bowl) Last WSU Win: 27-7, 2007 (Pullman) FOOTBALL INFORMATION Head Coach: Lane Kiffin (Fresno St. '98) Best Time To Reach Coach: contact SID Kiffin's All-Time Record: 25-13 (3 years) 2011 Record (Conf.): 10-2 (7-2, ineligible) Returning Lettermen: 36 Returning Starters: 19 UCLA All-Time vs. USC: 28-46-7 Kiffin vs. UCLA: 2-1 Jim Mora vs. USC: 0-0	Football SID: Bill Stevens Phone: (509) 335-COUG Email: wsstevens@wsu.edu Assistant SID FB: Bobby Alworth Email: bobby.alworth@wsu.edu Press Box Number: (509) 335-COUG Website: www.wsucougars.com <b>SPORTS INFORMATION</b> Football SID: Tim Tessalone Phone: (213) 740-8480 Email: tessalon@usc.edu Assistant SID FB: Paul Goldberg Phone: (213) 740-3805 Email: pgoldber@usc.edu Press Box Number: (213) 741-1341
nover pul 11 nover	mber 10 - tbd Ilman, wa USC mber 17 - tbd	Location: Pullman, WA 99164-1602 Home Stadium: Martin Stadium (35,117) Stadium Surface: FieldTurf Conference: Pac-12 Nickname: Cougars Colors: Crimson and Gray President: Elson S. Floyd Athletics Director: Bill Moos	Head Coach: Mike Leach (BYU '83) Best Time To Reach Coach: contact SID Leach's All-Time Record: 84-43 (10 years) 2011 Record (Conf.): 4-8 (2-7, 6th North) Returning Lettermen: 46 Returning Starters: 15 UCLA All-Time vs.WSU: 39-18-1 Leach vs. UCLA: 0-0 Jim Mora vs.WSU: 0-0 Last UCLA Win: 28-25, 2011 (Rose Bowl) Last UCLA Win: 28-25, 2011 (Rose Bowl) Last WSU Win: 27-7, 2007 (Pullman) FOOTBALL INFORMATION Head Coach: Lane Kiffin (Fresno St. '98) Best Time To Reach Coach: contact SID Kiffin's All-Time Record: 25-13 (3 years) 2011 Record (Conf.): 10-2 (7-2, ineligible) Returning Lettermen: 36 Returning Starters: 19 UCLA All-Time vs. USC: 28-46-7 Kiffin vs. UCLA: 2-1	Football SID: Bill Stevens Phone: (509) 335-COUG Email: wsstevens@wsu.edu Assistant SID FB: Bobby Alworth Email: bobby.alworth@wsu.edu Press Box Number: (509) 335-COUG Website: www.wsucougars.com <b>SPORTS INFORMATION</b> Football SID: Tim Tessalone Phone: (213) 740-8480 Email: tessalon@usc.edu Assistant SID FB: Paul Goldberg Phone: (213) 740-3805 Email: pgoldber@usc.edu Press Box Number: (213) 741-1341
nover pul 11 nover	mber 10 - tbd Ilman, wa USC mber 17 - tbd	Location: Pullman, WA 99164-1602 Home Stadium: Martin Stadium (35,117) Stadium Surface: FieldTurf Conference: Pac-12 Nickname: Cougars Colors: Crimson and Gray President: Elson S. Floyd Athletics Director: Bill Moos	Head Coach: Mike Leach (BYU '83) Best Time To Reach Coach: contact SID Leach's All-Time Record: 84-43 (10 years) 2011 Record (Conf.): 4-8 (2-7, 6th North) Returning Lettermen: 46 Returning Starters: 15 UCLA All-Time vs.WSU: 39-18-1 Leach vs. UCLA: 0-0 Jim Mora vs.WSU: 0-0 Last UCLA Win: 28-25, 2011 (Rose Bowl) Last WSU Win: 27-7, 2007 (Pullman) FOOTBALL INFORMATION Head Coach: Lane Kiffin (Fresno St. '98) Best Time To Reach Coach: contact SID Kiffin's All-Time Record: 25-13 (3 years) 2011 Record (Conf.): 10-2 (7-2, ineligible) Returning Starters: 19 UCLA All-Time vs. USC: 28-46-7 Kiffin vs. UCLA: 2-1 Jim Mora vs. USC: 0-0 Last UCLA Win: 13-9, 2006 (Rose Bowl)	Football SID: Bill Stevens Phone: (509) 335-COUG Email: wsstevens@wsu.edu Assistant SID FB: Bobby Alworth Email: bobby.alworth@wsu.edu Press Box Number: (509) 335-COUG Website: www.wsucougars.com <b>SPORTS INFORMATION</b> Football SID: Tim Tessalone Phone: (213) 740-8480 Email: tessalon@usc.edu Assistant SID FB: Paul Goldberg Phone: (213) 740-3805 Email: pgoldber@usc.edu Press Box Number: (213) 741-1341
nover pul 11 nover	mber 10 - tbd Ilman, wa USC mber 17 - tbd	Location: Pullman, WA 99164-1602 Home Stadium: Martin Stadium (35,117) Stadium Surface: FieldTurf Conference: Pac-12 Nickname: Cougars Colors: Crimson and Gray President: Elson S. Floyd Athletics Director: Bill Moos	Head Coach: Mike Leach (BYU '83) Best Time To Reach Coach: contact SID Leach's All-Time Record: 84-43 (10 years) 2011 Record (Conf.): 4-8 (2-7, 6th North) Returning Lettermen: 46 Returning Starters: 15 UCLA All-Time vs.WSU: 39-18-1 Leach vs. UCLA: 0-0 Jim Mora vs.WSU: 0-0 Last UCLA Win: 28-25, 2011 (Rose Bowl) Last WSU Win: 27-7, 2007 (Pullman) FOOTBALL INFORMATION Head Coach: Lane Kiffin (Fresno St. '98) Best Time To Reach Coach: contact SID Kiffin's All-Time Record: 25-13 (3 years) 2011 Record (Conf.): 10-2 (7-2, ineligible) Returning Starters: 19 UCLA All-Time vs. USC: 28-46-7 Kiffin vs. UCLA: 2-1 Jim Mora vs. USC: 0-0 Last UCLA Win: 13-9, 2006 (Rose Bowl)	Football SID: Bill Stevens Phone: (509) 335-COUG Email: wsstevens@wsu.edu Assistant SID FB: Bobby Alworth Email: bobby.alworth@wsu.edu Press Box Number: (509) 335-COUG Website: www.wsucougars.com <b>SPORTS INFORMATION</b> Football SID: Tim Tessalone Phone: (213) 740-8480 Email: tessalon@usc.edu Assistant SID FB: Paul Goldberg Phone: (213) 740-3805 Email: pgoldber@usc.edu Press Box Number: (213) 741-1341
nover pul 11 nover	mber 10 - tbd Ilman, wa USC mber 17 - tbd	Location: Pullman, WA 99164-1602 Home Stadium: Martin Stadium (35,117) Stadium Surface: FieldTurf Conference: Pac-12 Nickname: Cougars Colors: Crimson and Gray President: Elson S. Floyd Athletics Director: Bill Moos	Head Coach: Mike Leach (BYU '83) Best Time To Reach Coach: contact SID Leach's All-Time Record: 84-43 (10 years) 2011 Record (Conf.): 4-8 (2-7, 6th North) Returning Lettermen: 46 Returning Starters: 15 UCLA All-Time vs.WSU: 39-18-1 Leach vs. UCLA: 0-0 Jim Mora vs.WSU: 0-0 Last UCLA Win: 28-25, 2011 (Rose Bowl) Last WSU Win: 27-7, 2007 (Pullman) FOOTBALL INFORMATION Head Coach: Lane Kiffin (Fresno St. '98) Best Time To Reach Coach: contact SID Kiffin's All-Time Record: 25-13 (3 years) 2011 Record (Conf.): 10-2 (7-2, ineligible) Returning Starters: 19 UCLA All-Time vs. USC: 28-46-7 Kiffin vs. UCLA: 2-1 Jim Mora vs. USC: 0-0 Last UCLA Win: 13-9, 2006 (Rose Bowl) Last USC Win: 50-0, 2011 (Coliseum) FOOTBALL INFORMATION Head Coach: David Shaw (Stanford '94)	Football SID: Bill Stevens Phone: (509) 335-COUG Email: wsstevens@wsu.edu Assistant SID FB: Bobby Alworth Email: bobby.alworth@wsu.edu Press Box Number: (509) 335-COUG Website: www.wsucougars.com SPORTS INFORMATION Football SID: Tim Tessalone Phone: (213) 740-8480 Email: tessalon@usc.edu Assistant SID FB: Paul Goldberg Phone: (213) 740-3805 Email: pgoldber@usc.edu Press Box Number: (213) 741-1341 Website: www.usctrojans.com SPORTS INFORMATION Football SID: Jim Young
nover put 11 nover	mber 10 - tbd Ilman, wa USC mber 17 - tbd	Location: Pullman, WA 99164-1602 Home Stadium: Martin Stadium (35,117) Stadium Surface: FieldTurf Conference: Pac-12 Nickname: Cougars Colors: Crimson and Gray President: Elson S. Floyd Athletics Director: Bill Moos	Head Coach: Mike Leach (BYU '83) Best Time To Reach Coach: contact SID Leach's All-Time Record: 84-43 (10 years) 2011 Record (Conf.): 4-8 (2-7, 6th North) Returning Lettermen: 46 Returning Starters: 15 UCLA All-Time vs.WSU: 39-18-1 Leach vs. UCLA: 0-0 Jim Mora vs.WSU: 0-0 Last UCLA Win: 28-25, 2011 (Rose Bowl) Last UCLA Win: 28-25, 2011 (Rose Bowl) Last WSU Win: 27-7, 2007 (Pullman) FOOTBALL INFORMATION Head Coach: Lane Kiffin (Fresno St. '98) Best Time To Reach Coach: contact SID Kiffin's All-Time Record: 25-13 (3 years) 2011 Record (Conf.): 10-2 (7-2, ineligible) Returning Lettermen: 36 Returning Starters: 19 UCLA All-Time vs. USC: 28-46-7 Kiffin vs. UCLA: 2-1 Jim Mora vs. USC: 0-0 Last UCLA Win: 13-9, 2006 (Rose Bowl) Last USC Win: 50-0, 2011 (Coliseum) FOOTBALL INFORMATION Head Coach: David Shaw (Stanford '94) Best Time To Reach Coach: contact SID	Football SID: Bill Stevens Phone: (509) 335-COUG Email: wsstevens@wsu.edu Assistant SID FB: Bobby Alworth Email: bobby.alworth@wsu.edu Press Box Number: (509) 335-COUG Website: www.wsucougars.com SPORTS INFORMATION Football SID: Tim Tessalone Phone: (213) 740-8480 Email: tessalon@usc.edu Assistant SID FB: Paul Goldberg Phone: (213) 740-8480 Email: pgoldber@usc.edu Press Box Number: (213) 741-1341 Website: www.usctrojans.com SPORTS INFORMATION Football SID: Jim Young SID Phone: (650) 721-1989
nover put 11 nover	mber 10 - tbd Ilman, wa USC mber 17 - tbd	Location: Pullman, WA 99164-1602 Home Stadium: Martin Stadium (35,117) Stadium Surface: FieldTurf Conference: Pac-12 Nickname: Cougars Colors: Crimson and Gray President: Elson S. Floyd Athletics Director: Bill Moos	Head Coach: Mike Leach (BYU '83) Best Time To Reach Coach: contact SID Leach's All-Time Record: 84-43 (10 years) 2011 Record (Conf.): 4-8 (2-7, 6th North) Returning Lettermen: 46 Returning Starters: 15 UCLA All-Time vs.WSU: 39-18-1 Leach vs. UCLA: 0-0 Jim Mora vs.WSU: 0-0 Last UCLA Win: 28-25, 2011 (Rose Bowl) Last WSU Win: 27-7, 2007 (Pullman) FOOTBALL INFORMATION Head Coach: Lane Kiffin (Fresno St. '98) Best Time To Reach Coach: contact SID Kiffin's All-Time Record: 25-13 (3 years) 2011 Record (Conf.): 10-2 (7-2, ineligible) Returning Starters: 19 UCLA All-Time vs. USC: 28-46-7 Kiffin vs. UCLA: 2-1 Jim Mora vs. USC: 0-0 Last UCLA Win: 13-9, 2006 (Rose Bowl) Last USC Win: 50-0, 2011 (Coliseum) FOOTBALL INFORMATION Head Coach: David Shaw (Stanford '94)	Football SID: Bill Stevens Phone: (509) 335-COUG Email: wsstevens@wsu.edu Assistant SID FB: Bobby Alworth Email: bobby.alworth@wsu.edu Press Box Number: (509) 335-COUG Website: www.wsucougars.com SPORTS INFORMATION Football SID: Tim Tessalone Phone: (213) 740-8480 Email: tessalon@usc.edu Assistant SID FB: Paul Goldberg Phone: (213) 740-8480 Email: pgoldber@usc.edu Press Box Number: (213) 741-1341 Website: www.usctrojans.com SPORTS INFORMATION Football SID: Jim Young SID Phone: (650) 721-1989
nover put 11 nover	mber 10 - tbd Ilman, wa USC mber 17 - tbd	Location: Pullman, WA 99164-1602 Home Stadium: Martin Stadium (35,117) Stadium Surface: FieldTurf Conference: Pac-12 Nickname: Cougars Colors: Crimson and Gray President: Elson S. Floyd Athletics Director: Bill Moos	Head Coach: Mike Leach (BYU '83) Best Time To Reach Coach: contact SID Leach's All-Time Record: 84-43 (10 years) 2011 Record (Conf.): 4-8 (2-7, 6th North) Returning Lettermen: 46 Returning Starters: 15 UCLA All-Time vs.WSU: 39-18-1 Leach vs. UCLA: 0-0 Jim Mora vs.WSU: 0-0 Last UCLA Win: 28-25, 2011 (Rose Bowl) Last UCLA Win: 28-25, 2011 (Rose Bowl) Last WSU Win: 27-7, 2007 (Pullman) FOOTBALL INFORMATION Head Coach: Lane Kiffin (Fresno St. '98) Best Time To Reach Coach: contact SID Kiffin's All-Time vs. USC: 28-146-7 Kiffin vs. UCLA: 2-1 Jim Mora vs. USC: 0-0 Last UCLA Win: 13-9, 2006 (Rose Bowl) Last USC Win: 50-0, 2011 (Coliseum) FOOTBALL INFORMATION Head Coach: David Shaw (Stanford '94) Best Time To Reach Coach: contact SID Shaw's All-Time Record: 11-2 (second year) 2011 Record (Conf.): 11-2 (8-1,T1st North) Returning Lettermen: 50	Football SID: Bill Stevens Phone: (509) 335-COUG Email: wsstevens@wsu.edu Assistant SID FB: Bobby Alworth Email: bobby.alworth@wsu.edu Press Box Number: (509) 335-COUG Website: www.wsucougars.com <b>SPORTS INFORMATION</b> Football SID: Tim Tessalone Phone: (213) 740-8480 Email: tessalon@usc.edu Assistant SID FB: Paul Goldberg Phone: (213) 740-8480 Email: tessalon@usc.edu Assistant SID FB: Paul Goldberg Phone: (213) 740-3805 Email: goldber@usc.edu Press Box Number: (213) 741-1341 Website: www.usctrojans.com <b>SPORTS INFORMATION</b> Football SID: Jim Young SID Phone: (650) 721-1989 SID Email: jfyoung@stanford.edu
nover put 11 nover the 12	mber 10 - tbd Ilman, wa USC mber 17 - tbd	Location: Pullman, WA 99164-1602 Home Stadium: Martin Stadium (35,117) Stadium Surface: FieldTurf Conference: Pac-12 Nickname: Cougars Colors: Crimson and Gray President: Elson S. Floyd Athletics Director: Bill Moos	Head Coach: Mike Leach (BYU '83) Best Time To Reach Coach: contact SID Leach's All-Time Record: 84-43 (10 years) 2011 Record (Conf.): 4-8 (2-7, 6th North) Returning Lettermen: 46 Returning Starters: 15 UCLA All-Time vs.WSU: 39-18-1 Leach vs. UCLA: 0-0 Jim Mora vs.WSU: 0-0 Last UCLA Win: 28-25, 2011 (Rose Bowl) Last WSU Win: 27-7, 2007 (Pullman) FOOTBALL INFORMATION Head Coach: Lane Kiffin (Fresno St. '98) Best Time To Reach Coach: contact SID Kiffin's All-Time Record: 25-13 (3 years) 2011 Record (Conf.): 10-2 (7-2, ineligible) Returning Lettermen: 36 Returning Starters: 19 UCLA All-Time vs. USC: 28-46-7 Kiffin vs. UCLA: 2-1 Jim Mora vs. USC: 0-0 Last UCLA Win: 13-9, 2006 (Rose Bowl) Last USC Win: 50-0, 2011 (Coliseum) FOOTBALL INFORMATION Head Coach: David Shaw (Stanford '94) Best Time To Reach Coach: contact SID Shaw's All-Time Record: 11-2 (second year) 2011 Record (Conf.): 11-2 (8-1,T1st North) Returning Lettermen: 50 Returning Starters: 15	Football SID: Bill Stevens Phone: (509) 335-COUG Email: wsstevens@wsu.edu Assistant SID FB: Bobby Alworth Email: bobby.alworth@wsu.edu Press Box Number: (509) 335-COUG Website: www.wsucougars.com <b>SPORTS INFORMATION</b> Football SID:Tim Tessalone Phone: (213) 740-8480 Email: tessalon@usc.edu Assistant SID FB: Paul Goldberg Phone: (213) 740-8480 Email: tessalon@usc.edu Assistant SID FB: Paul Goldberg Phone: (213) 740-3805 Email: pgoldber@usc.edu Press Box Number: (213) 741-1341 Website: www.usctrojans.com <b>SPORTS INFORMATION</b> Football SID: Jim Young SID Phone: (650) 721-1989 SID Email: jfyoung@stanford.edu Press Box Number: (650) 723-4418
nover put 11 nover the 12 ST	mber 10 - tbd Ilman, wa USC mber 17 - tbd rose bowl IANFORD mber 24 - tbd	Location: Pullman, WA 99164-1602 Home Stadium: Martin Stadium (35,117) Stadium Surface: FieldTurf Conference: Pac-12 Nickname: Cougars Colors: Crimson and Gray President: Elson S. Floyd Athletics Director: Bill Moos	Head Coach: Mike Leach (BYU '83) Best Time To Reach Coach: contact SID Leach's All-Time Record: 84-43 (10 years) 2011 Record (Conf.): 4-8 (2-7, 6th North) Returning Lettermen: 46 Returning Starters: 15 UCLA All-Time vs.WSU: 39-18-1 Leach vs. UCLA: 0-0 Jim Mora vs.WSU: 0-0 Last UCLA Win: 28-25, 2011 (Rose Bowl) Last UCLA Win: 28-25, 2011 (Rose Bowl) Last WSU Win: 27-7, 2007 (Pullman) <b>FOOTBALL INFORMATION</b> Head Coach: Lane Kiffin (Fresno St. '98) Best Time To Reach Coach: contact SID Kiffin's All-Time Record: 25-13 (3 years) 2011 Record (Conf.): 10-2 (7-2, ineligible) Returning Starters: 19 UCLA All-Time vs. USC: 28-46-7 Kiffin vs. UCLA: 2-1 Jim Mora vs. USC: 0-0 Last UCLA Win: 13-9, 2006 (Rose Bowl) Last USC Win: 50-0, 2011 (Coliseum) <b>FOOTBALL INFORMATION</b> Head Coach: David Shaw (Stanford '94) Best Time To Reach Coach: contact SID Shaw's All-Time Record: 11-2 (second year) 2011 Record (Conf.): 11-2 (8-1, T1st North) Returning Lettermen: 50 Returning Starters: 15 UCLA All-Time vs. Stanford: 45-34-3 Shaw vs. UCLA: 1-0	Football SID: Bill Stevens Phone: (509) 335-COUG Email: wsstevens@wsu.edu Assistant SID FB: Bobby Alworth Email: bobby.alworth@wsu.edu Press Box Number: (509) 335-COUG Website: www.wsucougars.com <b>SPORTS INFORMATION</b> Football SID:Tim Tessalone Phone: (213) 740-8480 Email: tessalon@usc.edu Assistant SID FB: Paul Goldberg Phone: (213) 740-8480 Email: tessalon@usc.edu Assistant SID FB: Paul Goldberg Phone: (213) 740-3805 Email: pgoldber@usc.edu Press Box Number: (213) 741-1341 Website: www.usctrojans.com <b>SPORTS INFORMATION</b> Football SID: Jim Young SID Phone: (650) 721-1989 SID Email: jfyoung@stanford.edu Press Box Number: (650) 723-4418
nover put 11 nover the 12 ST	mber 10 - tbd Ilman, wa USC mber 17 - tbd rose bowl	Location: Pullman, WA 99164-1602 Home Stadium: Martin Stadium (35,117) Stadium Surface: FieldTurf Conference: Pac-12 Nickname: Cougars Colors: Crimson and Gray President: Elson S. Floyd Athletics Director: Bill Moos	Head Coach: Mike Leach (BYU '83) Best Time To Reach Coach: contact SID Leach's All-Time Record: 84-43 (10 years) 2011 Record (Conf.): 4-8 (2-7, 6th North) Returning Lettermen: 46 Returning Starters: 15 UCLA All-Time vs.WSU: 39-18-1 Leach vs. UCLA: 0-0 Jim Mora vs.WSU: 0-0 Last UCLA Win: 28-25, 2011 (Rose Bowl) Last UCLA Win: 28-25, 2011 (Rose Bowl) Last WSU Win: 27-7, 2007 (Pullman) FOOTBALL INFORMATION Head Coach: Lane Kiffin (Fresno St. '98) Best Time To Reach Coach: contact SID Kiffin's All-Time Record: 25-13 (3 years) 2011 Record (Conf.): 10-2 (7-2, ineligible) Returning Starters: 19 UCLA All-Time vs. USC: 28-46-7 Kiffin vs. UCLA: 2-1 Jim Mora vs. USC: 0-0 Last UCLA Win: 13-9, 2006 (Rose Bowl) Last USC Win: 50-0, 2011 (Coliseum) FOOTBALL INFORMATION Head Coach: David Shaw (Stanford '94) Best Time To Reach Coach: contact SID Shaw's All-Time Record: 11-2 (second year) 2011 Record (Conf.): 11-2 (8-1,T1st North) Returning Lettermen: 50 Returning Starters: 15 UCLA All-Time vs. Stanford: 45-34-3 Shaw vs. UCLA: 1-0 Jim Mora vs. Stanford: 0-0	Football SID: Bill Stevens Phone: (509) 335-COUG Email: wsstevens@wsu.edu Assistant SID FB: Bobby Alworth Email: bobby.alworth@wsu.edu Press Box Number: (509) 335-COUG Website: www.wsucougars.com <b>SPORTS INFORMATION</b> Football SID:Tim Tessalone Phone: (213) 740-8480 Email: tessalon@usc.edu Assistant SID FB: Paul Goldberg Phone: (213) 740-8480 Email: tessalon@usc.edu Assistant SID FB: Paul Goldberg Phone: (213) 740-3805 Email: pgoldber@usc.edu Press Box Number: (213) 741-1341 Website: www.usctrojans.com <b>SPORTS INFORMATION</b> Football SID: Jim Young SID Phone: (650) 721-1989 SID Email: jfyoung@stanford.edu Press Box Number: (650) 723-4418
nover put 11 nover the 12 ST	mber 10 - tbd Ilman, wa USC mber 17 - tbd rose bowl IANFORD mber 24 - tbd	Location: Pullman, WA 99164-1602 Home Stadium: Martin Stadium (35,117) Stadium Surface: FieldTurf Conference: Pac-12 Nickname: Cougars Colors: Crimson and Gray President: Elson S. Floyd Athletics Director: Bill Moos	Head Coach: Mike Leach (BYU '83) Best Time To Reach Coach: contact SID Leach's All-Time Record: 84-43 (10 years) 2011 Record (Conf.): 4-8 (2-7, 6th North) Returning Lettermen: 46 Returning Starters: 15 UCLA All-Time vs.WSU: 39-18-1 Leach vs. UCLA: 0-0 Jim Mora vs.WSU: 0-0 Last UCLA Win: 28-25, 2011 (Rose Bowl) Last UCLA Win: 28-25, 2011 (Rose Bowl) Last WSU Win: 27-7, 2007 (Pullman) <b>FOOTBALL INFORMATION</b> Head Coach: Lane Kiffin (Fresno St. '98) Best Time To Reach Coach: contact SID Kiffin's All-Time Record: 25-13 (3 years) 2011 Record (Conf.): 10-2 (7-2, ineligible) Returning Starters: 19 UCLA All-Time vs. USC: 28-46-7 Kiffin vs. UCLA: 2-1 Jim Mora vs. USC: 0-0 Last UCLA Win: 13-9, 2006 (Rose Bowl) Last USC Win: 50-0, 2011 (Coliseum) <b>FOOTBALL INFORMATION</b> Head Coach: David Shaw (Stanford '94) Best Time To Reach Coach: contact SID Shaw's All-Time Record: 11-2 (second year) 2011 Record (Conf.): 11-2 (8-1, T1st North) Returning Lettermen: 50 Returning Starters: 15 UCLA All-Time vs. Stanford: 45-34-3 Shaw vs. UCLA: 1-0	Football SID: Bill Stevens Phone: (509) 335-COUG Email: wsstevens@wsu.edu Assistant SID FB: Bobby Alworth Email: bobby.alworth@wsu.edu Press Box Number: (509) 335-COUG Website: www.wsucougars.com <b>SPORTS INFORMATION</b> Football SID:Tim Tessalone Phone: (213) 740-8480 Email: tessalon@usc.edu Assistant SID FB: Paul Goldberg Phone: (213) 740-8480 Email: tessalon@usc.edu Assistant SID FB: Paul Goldberg Phone: (213) 740-3805 Email: pgoldber@usc.edu Press Box Number: (213) 741-1341 Website: www.usctrojans.com <b>SPORTS INFORMATION</b> Football SID: Jim Young SID Phone: (650) 721-1989 SID Email: jfyoung@stanford.edu Press Box Number: (650) 723-4418

# **2012 OPPONENT INFO**

DATE	RICE	NEBRASKA	HOUSTON	OREGON STATE	COLORADO	CALIFORNIA	UTAH	ARIZONA State	ARIZONA	WASHINGTON STATE	USC	STANFORD
SEPT. 1	Aug. 30 UCLA	SOUTHERN MISSISSIPPI	TEXAS STATE	NICHOLLS STATE	COLORADO ST. (Denver)	NEVADA	NO. COLORADO Aug. 30	NORTHERN ARIZONA Aug. 30	TOLEDO	at BYU <sub>Aug.</sub> 30	HAWAI'I	SAN JOSE ST. Aug. 31
SEPT. 8	at Kansas	at UCLA	LOUISIANA TECH	WISCONSIN	SACRAMENTO State	UNLV	at UTAH STATE	ILLINOIS	OKLAHOMA State	EASTERN WASHINGTON	at SYRACUSE (New York)	DUKE
SEPT. 15	at Lovisiana Tech	ARKANSAS State	at UCLA	Bye	at FRESNO ST.	at OHIO STATE	BYU	at MISSOURI	SO. CAROLINA State	at UNLV	at STANFORD	USC
SEPT. 22	MARSHALL	IDAHO State	Bye	UCLA	at WASH. STATE	Bye	at ARIZONA STATE	UTAH	at OREGON	COLORADO	CAL	Bye
SEPT. 29	HOUSTON	WISCONSIN	at Rice	at ARIZONA	UCLA	ARIZONA State	Bye	at CAL	OREGON STATE	OREGON	Bye	at WASHINGTON
OCT. 6	at Memphis	at OHIO STATE	NORTH TEXAS	WASHINGTON State	Bye	at UCLA	Oct. 4 USC	Bye	at STANFORD	at OREGON STATE	Oct. 4 at UTAH	ARIZONA
OCT. 13	TEXAS San Antonio	Bye	UAB	at BYU	Oct. 11 ARIZ. STATE	at WASH. ST.	at UCLA	Oct. 11 at COLORADO	at OREGON	at PITTSBURGH	at WASHINGTON	at NOTRE DAME
OCT. 20	at Tulsa	at Northwestern	Oct. 18 at SMU	UTAH	at USC	STANFORD	at OREGON ST.	Oct. 18 OREGON	WASHINGTON	at CALIFORNIA	COLORADO	at CAL
OCT. 27	SOUTHERN MISSISSIPPI	MICHIGAN	UTEP	at WASHINGTON	at OREGON	at UTAH	CAL	UCLA	USC	at STANFORD	at ARIZONA	WASHINGTON STATE
NOV. 3	at Tulane	at Michigan State	at East Carolina	ARIZONA State	STANFORD	Nov. 2 WASHINGTON	WASH. ST.	at OREGON STATE	at UCLA	at UTAH	OREGON	at COLORADO
NOV. 10	Bye	PENN STATE	TULSA	at STANFORD	at ARIZONA	OREGON	at WASHINGTON	at USC	COLORADO	UCLA	ARIZONA ST.	OREGON State
NOV. 17	SMU	MINNESOTA	at MARSHALL	CAL	WASHINGTON	at OREGON STATE	ARIZONA	WASHINGTON STATE	at UTAH	at ARIZONA ST.	at UCLA	at OREGON
NOV. 24	at UTEP	Nov. 23 at Iowa	TULANE	OREGON	Nov. 23 UTAH	Bye	Nov. 23 at COLORADO	Nov. 23 at ARIZONA	Nov. 23 ARIZ. STATE	Nov. 23 WASHINGTON	NOTRE DAME	at UCLA

## 2012 PAC-12 CONFERENCE FOOTBALL SCHEDULE

Thurs., Aug. 30 UCLA at Rice Northern Colorado at Utah Washington State at BYU

Fri., Aug. 31 San Jose State at Stanford

### Sat., Sept. I

Toledo at Arizona Northern Arizona at Arizona State Hawai'i at USC Nevada at California Arkansas State at Oregon Nicholls State at Oregon State San Diego State at Washington Colorado vs. Colorado State (Denver)

Sat., Sept. 8 Nebraska at UCLA Oklahoma State at Arizona Illinois at Arizona State USC vs. Syracuse (New York) Duke at Stanford Fresno State at Oregon Wisconsin at Oregon State Washington at LSU Eastern Washington at Washington State Sacramento State at Colorado Utah at Utah State Sat., Sept. 15 Houston at UCLA South Carolina State at Arizona Arizona State at Missouri USC at Stanford California at Ohio State Tennessee Tech at Oregon Portland State at Washington Washington State at UNLV Colorado at Fresno State BYU at Utah

Sat., Sept. 22 Oregon State at UCLA Arizona at Oregon Utah at Arizona State California at USC Oregon State at UCLA Colorado at Washington State

**Thurs., Sept. 27** Stanford at Washington

Sat., Sept. 29 UCLA at Colorado Oregon State at Arizona Arizona State at California Oregon at Washington State

**Thurs., Oct. 4** USC at Utah Sat., Oct. 6 UCLA at California Arizona at Stanford Washington at Oregon Washington State at Oregon State Thurs., Oct. 11 Arizona State at Colorado Sat., Oct. 13 Utah at UCLA USC at Washington California at Washington State Stanford at Notre Dame Oregon State at BYU

Thurs., Oct. 18 Oregon at Arizona State

Sat., Oct. 20 Washington at Arizona Colorado at USC Stanford at California Utah at Oregon State

Sat., Oct. 27 UCLA at Arizona State USC at Arizona California at Utah Washington State at Stanford Colorado at Oregon Oregon State at Washington

Fri., Nov. 2 Washington at California Sat., Nov. 3 Arizona at UCLA Arizona State at Oregon State Oregon at USC Stanford at Colorado Washington State at Utah

Sat., Nov. 10 UCLA at Washington State Colorado at Arizona Arizona State at USC Oregon at California Oregon State at Stanford Utah at Washington

Sat., Nov. 17 USC at UCLA Arizona at Utah Washington State at Arizona State California at Oregon State Stanford at Oregon Washington at Colorado

Fri., Nov. 23 Arizona State at Arizona Washington at Washington State Utah at Colorado

Sat., Nov. 24 Stanford at UCLA Notre Dame at USC Oregon at Oregon State



AIR FORCE (6-4-1)											
		_	C:4.	Deale							
Year	W/L	Score	Site	Rank							
1976	W	40-7	н	5/-							
1975	Т	20-20	А	10/-							
1966	W	38-13	Н	3/ -							
1965	W	10-0	А								
1964	L	15-24	Н								
1963	L	21-48	А								
1962	L	11-17	Н								
1961	W	19-6	A								
1960	W	22-0	Н	11/-							
1959	L	7-20	Н								
1957	W	47-0	Н								
		ALL DE LE									
ALAB	AMA (2-	1) 🥨									
Year	W/L	Score	Site	Rank							
2001	W	20-17	А	15/25							
2000	W	35-24	Н	-/3							
1976	L	6-36	1	7/16							
1 – 197	6 Liberty	Bowl									

## ARIZONA (19-15-2) 🕂

UCLA Leads: 19-15-2 (lost last five) UCLA Record: In Los Angeles, 11-4-2; At Rose Bowl, 8-4-1 (lost last two); At Coliseum, 3-0-1; At Tucson, 8-11 (lost last four). Jim Mora vs. Arizona, 0-0; Rich Rodriguez vs. UCLA, 0-0.

Year	W/L	Score	Site	Rank
2011	L	12-48	Α	
2010	L	21-29	Н	-/15
2009	L	13-27	Α	
2008	L	10-31	Н	
2007	L	27-34	Α	
2006	W	27-7	Н	
2005	L	14-52	A	7/-
2004	W	37-17	Н	
2003	W	24-21	A	
2002	W	37-7	A	
2000	W	27-24	Α	-/24
1999	L	7-33	Н	
1998	W	52-28	Α	3/10
1997	W	40-27	Н	24/-
1996	L	17-35	A	
1995	W	17-10	Н	
1994	L	24-34	Α	-/14
1993	W	37-17	Н	15/7
1992	L	3-20	Α	11/-
1991	W	54-14	Н	
1990	L	21-28	Н	-/25
1989	L	7-42	Α	22/-
1988	W	24-3	Α	1/-
1987	W	34-24	Н	13/-
1986	W	32-25	Н	-/11
1985	W	24-19	A	14/-
1983	L	24-27	Α	
1982	Т	24-24	Н	8/-
1981	W	35-18	A	12/-
1980	L	17-23	Α	2/-
1978	W	24-14	Н	10/-
1976	W	37-9	Н	5/-
1972	W	42-31	Н	14/-
1971	W	28-12	A	
1928	Т	7-7	Н	
1927	L	13-16	A	

ARIZOI	NA STA	TE (17-10-	I) WASU	J	Cal con	t'd			
UCLA Lea	ads: 17-10	)-1 (won last o	ne)		2008	L	20-41	А	
UCLA Red	cord: In Lo	os Angeles, 10-	-5-1; At Ros	e Bowl, 8-5-1	2007	W	30-21	Н	-/10
(won last	two); At	Coliseum, 2-0;	At Tempe,	7-5 (lost last	2006	L	24-38	А	-/10
two). Jim	Mora vs.	Arizona State:	0-0.Todd (	Graham vs.	2005	W	47-40	Н	20/10
UCLA, 0-0	) at ASU, (	0-1 at Rice.			2004	L	28-45	А	-/9
Year	W/L	Score	Site	Rank	2003	W	23-20(ot)	Н	
2011	W	29-28	Н	-/20	2002	L	12-17	A	
2010	L	34-55	A		2001	W	56-17	Н	4/-
2009	W	23-13	н		2000	L	38-46(3ot)	A	13/-
2008	L	9-34	A	10	1999	L	0-17	H	2/
2007	L	20-24	н	-/9	1998	W	28-16	A H	2/-
2006	W	24-12	A	14/	1997	W	35-17		13/-
2005	W	45-35	Н	14/-	1996 1995	W W	38-29 33-16	A H	24/-
2004	L	42-48	A	-/21	1995	L	7-26	A	24/-
2003	W W	20-13	H H		1994	L	25-27	H	
2001 2000	W	52-42 38-31	н	15/-	1993	L	12-48	A	
1999	L	27-28	A	13/-	1991	L	24-27	Н	24/18
1996	L	34-42	Ĥ	-/4	1990	L	31-38	A	24/10
1995	L	33-37	A	22/-	1989	Ŵ	24-6	Н	
1994	Ŵ	59-23	A	221	1988	W	38-21	A	2/-
1993	L	3-9	Н	10/-	1987	W	42-18	Н	8/-
1992	L	0-20	н	10/	1986	W	36-10	A	19/-
1991	Ŵ	21-16	A		1985	W	34-7	Н	17/-
1989	W	33-14	Н	25/-	1984	W	17-14	А	
1987	W	31-23	A	7/-	1983	W	20-16	Н	
1986	L	9-16	Н	15/16	1982	W	47-31	А	11/-
1985	W	40-17	Н		1981	W	34-6	Н	
1984	W	21-13	А		1980	W	32-9	А	3/-
1983	Т	26-26	Н		1979	W	28-27	Н	
1981	W	34-24	Н	18/9	1978	W	45-0	А	10/-
1980	W	23-14	Α	17/-	1977	W	21-19	Н	-/15
1979	W	31-28	Н		1976	W	35-19	А	4/-
1976	W	28-10	Α	17/3	1975	W	28-14	Н	19/-
			<b>.</b>		1974	W	28-3	А	-/20
ARKAN	ISAS (1	-0-1) 🍤	A.		1973	W	61-21	Н	13/-
Year	W/L	Score	Site	Rank	1972	W	49-13	A	11/-
1988	W	17-3	1	9/8	1971	L	24-31	Н	
1978	Т	10-10	2	15/8	1970	W	24-21	A	19/-
1 – 1989					1969	W	32-0	Н	8/-
2 – 1978	8 Fiesta B	Bowl			1968	L	15-39	A	
					1967	W	37-14	H	4/-
BOISE	STATE (		ſ		1966	W W	28-15	A H	3/-
Year	W/L	Score	Site	Rank	1965 1964	W	56-3 25-21	A	
1999	W	38-7	Н	17/-	1963	L	0-25	H	
					1962	W	26-16	A	
		UNG (7-3)	Y	-	1961	Ŵ	35-15	Н	
Year	W/L	Score	Site	Rank	1960	Ŵ	28-0	A	15/-
2008	L	0-59	A	-/18	1959	W	19-12	Н	107
2007	L	16-17	2	-/19	1958	L	17-20	A	
2007	W	27-17	н	13/-	1957	Ŵ	16-14	Н	
1995	W	23-9	A	12/-	1956	W	34-20	A	
1993	W	68-14	н	25/19	1955	W	47-0	Н	6/-
1992	W	17-10	A	15/-	1954	W	27-6	А	3/-
1991	W	27-23	H	23/25	1953	W	20-7	Н	10/-
1986	W	31-10	1	15/-	1952	W	28-7	А	7/11
1985 1983	W L	27-24	A H	20/8	1951	W	21-7	Н	-/9
		35-37 m Pourl	п		1950	L	0-35	А	19/6
1 - 1986		r Las Vegas B	owl		1949	L	21-35	Н	20/-
2 - 2007	Pioneei	Las vegas b	owi		1948	L	13-28	А	-/5
		50-31-1)	Cal		1947	L	0-6	Н	19/14
					1946	W	13-6	А	4/-
		-1 (won last o os Angeles, 28-		Se Bowl 11 4	1945	L	0-6	Α	12/-
		Coliseum, 17-8			1945	W	13-0	Н	
		Aora vs. Califor			1944	W	7-0	Н	
UCLA, 6-4			nia, 0-0. Jel	rieuloiu vs.	1944	L	0-6	А	
Year	•. W/L	Score	Site	Rank	1943	L	6-13	A	
2011	W	31-14	H	Marik	1943	L	0-13	н	
2010	L	7-35	A		1942	W	21-0	A	
2009	L	26-45	Н		1941	L	7-27	H	
					1940	L	7-9	A	10/
					1939	W	20-7	Н	19/-

Cal cor	nt'd			
1938	L	7-20	А	
	L		Н	
1937	-	14-27		
1936	W	17-6	A	
1935	L	2-14	н	
1934	L	0-3	А	
1933	Т	0-0	Н	
1755		00		
CALCT			ESS 7	
		RTON (1-0)	Ser Contraction	
Year	W/L	Score	Site	Rank
1992	W	37-14	Н	16/-
		-		
COLO	RADO (5-	2)		
	eads: 5-2 (wo			
		Angeles, 3-1;		
		m, 2-0; At Bou		
Jim Mor	a vs. Colora	do, 0-0; Jon Er	nbree vs. U	CLA, 0-1.
Year	W/L	Score	Site	Rank
2011	W	45-6	н	
2003	L	14-16	А	-/24
		17-31	Н	20/-
2002	L			
1984	W	33-16	Α	17/-
1982	W	34-6	A	9/-
1981	W	27-7	н	16/-
1980	W	56-14	Н	
		ATE (2 A)	R0 00	
	RADO ST	. ,	000	
Year	W/L	Score	Site	Rank
2002	W	30-19	Н	- /19
1962	W	35-7	Н	
DRAK	E (0-1)	Desta		
		Score	C:4-	Daula
Year	W/L		Site	Rank
1925	L	6-25	Н	
DUKE	(1-0)	2		
		Score	Site	Rank
Year	W/L	Score	Site	<b>Rank</b>
		<b>Score</b> 27-6	Site H	<b>Rank</b> -/10
<b>Year</b> 1960	W/L W	27-6		
Year 1960 FLORI	W/L W DA (3-2)	27-6	Н	-/10
<b>Year</b> 1960	W/L W	27-6		-/10 <b>Rank</b>
Year 1960 FLORI	W/L W DA (3-2)	27-6	Н	-/10
Year 1960 FLORI Year	W/L W DA (3-2) W/L	27-6 Score	H	-/10 <b>Rank</b>
<b>Year</b> 1960 <b>FLORI</b> Year 1987 1958	W/L W DA (3-2) W/L W	27-6 Score 20-16 14-21	H Site 1	-/10 <b>Rank</b>
Year 1960 FLORI Year 1987 1958 1941	W/L W DA (3-2) W/L W L W	27-6 Score 20-16 14-21 30-27	H Site 1 H A	-/10 <b>Rank</b>
Year 1960 FLORI Year 1987 1958 1941 1932	W/L W DA (3-2) W/L W L W L	27-6 Score 20-16 14-21 30-27 2-12	H Site 1 H A A	-/10 <b>Rank</b>
Year 1960 FLORI Year 1987 1958 1941 1932 1931	W/L W DA (3-2) W/L W L W L W W	27-6 Score 20-16 14-21 30-27 2-12 13-0	H Site 1 H A	-/10 <b>Rank</b>
Year 1960 FLORI Year 1987 1958 1941 1932 1931	W/L W DA (3-2) W/L W L W L	27-6 Score 20-16 14-21 30-27 2-12 13-0	H Site 1 H A A	-/10 <b>Rank</b>
Year 1960 FLORI Year 1987 1958 1941 1932 1931	W/L W DA (3-2) W/L W L W L W W	27-6 Score 20-16 14-21 30-27 2-12 13-0	H Site 1 H A A	-/10 <b>Rank</b>
Year 1960 FLORI Year 1987 1958 1941 1932 1931 1 - 198	W/L W DA (3-2) W/L W L W L W W	27-6 Score 20-16 14-21 30-27 2-12 13-0 wwl	H Site 1 H A A	-/10 <b>Rank</b>
Year 1960 FLORI Year 1987 1958 1941 1932 1931 1 – 198 FLORI	W/L W DA (3-2) W/L W L W 7 Aloha Bc	27-6 Score 20-16 14-21 30-27 2-12 13-0 Sowl E (0-1)	H Site 1 H A A H	-/10 <b>Rank</b> 10/-
Year 1960 FLORI Year 1987 1958 1941 1932 1931 1 – 198 FLORI Year	W/L W DA (3-2) W/L W L W 7 Aloha Bc DA STAT	27-6 Score 20-16 14-21 30-27 2-12 13-0 Score E (0-1) Score	H Site 1 H A A H Site	-/10 <b>Rank</b>
Year 1960 FLORI Year 1987 1958 1941 1932 1931 1 – 198 FLORI Year 2006	W/L W DA (3-2) W/L W L W 7 Aloha Bc DA STATI W/L L	27-6 Score 20-16 14-21 30-27 2-12 13-0 wl E (0-1) Score 27-44	H Site 1 H A A H	-/10 <b>Rank</b> 10/-
Year 1960 FLORI Year 1987 1958 1941 1932 1931 1 – 198 FLORI Year 2006	W/L W DA (3-2) W/L W L W 7 Aloha Bc DA STAT	27-6 Score 20-16 14-21 30-27 2-12 13-0 wl E (0-1) Score 27-44	H Site 1 H A A H Site	-/10 <b>Rank</b> 10/-
Year 1960 FLORI Year 1987 1958 1941 1932 1931 1 - 198 FLORI Year 2006 1 - 200	W/L W DA (3-2) W/L W L W 7 Aloha Bc DA STAT W/L L 6 Emerald	27-6 Score 20-16 14-21 30-27 2-12 13-0 wl E (0-1) Score 27-44 Bowl	H Site 1 H A A H Site	-/10 <b>Rank</b> 10/-
Year 1960 FLORI Year 1987 1958 1941 1932 1931 1 - 198 FLORI Year 2006 1 - 200	W/L W DA (3-2) W/L W L W 7 Aloha Bc DA STATE 6 Emerald	27-6 Score 20-16 14-21 30-27 2-12 13-0 wl E (0-1) Score 27-44 Bowl (6-2)	H Site 1 H A A H Site	-/10 <b>Rank</b> 10/-
Year 1960 FLORI Year 1987 1958 1941 1932 1931 1 - 198 FLORI Year 2006 1 - 200	W/L W DA (3-2) W/L W L W 7 Aloha Bc DA STAT W/L L 6 Emerald	27-6 Score 20-16 14-21 30-27 2-12 13-0 wl E (0-1) Score 27-44 Bowl	H Site 1 H A A H Site	-/10 <b>Rank</b> 10/-
Year 1960 FLORI Year 1987 1958 1941 1932 1931 1 – 198 FLORI Year 2006 1 – 200 FRESN	W/L W DA (3-2) W/L W L W 7 Aloha Bc DA STATE 6 Emerald	27-6 Score 20-16 14-21 30-27 2-12 13-0 wl E (0-1) Score 27-44 Bowl (6-2)	H Site 1 H A A H Site 1	-/10 Rank 10/-
Year 1960 FLORI Year 1987 1958 1941 1932 1931 1 – 198 FLORI Year 2006 1 – 200 FRESN Year 2008	W/L W DA (3-2) W/L W L W 7 Aloha Bc DA STATI W/L L 6 Emerald IO STATE W/L L	27-6 Score 20-16 14-21 30-27 2-12 13-0 wl E (0-1) Score 27-44 Bowl (6-2) Score 31-36	H Site 1 H A A H Site 1 Site H	-/10 Rank 10/- Rank Rank
Year 1960 FLORI Year 1987 1958 1941 1932 1931 1 - 198 FLORI Year 2006 1 - 200 FRESN Year 2008 2003	W/L W UA (3-2) W/L W Z Aloha Bo DA STATI W/L L 6 Emerald IO STATE W/L L L	27-6 Score 20-16 14-21 30-27 2-12 13-0 wl E (0-1) Score 27-44 Bowl (6-2) Score 31-36 9-17	H Site 1 H A A H Site 1 Site H 1	-/10 Rank 10/- Rank -/25
Year 1960 FLORI Year 1987 1958 1941 1932 1931 1 - 198 FLORI Year 2006 1 - 200 FRESN Year 2008 2003 2000	W/L W U W U W 7 Aloha Bc DA STATI W/L L 6 Emerald IO STATE W/L L L W	27-6 Score 20-16 14-21 30-27 2-12 13-0 wl E (0-1) Score 27-44 Bowl (6-2) Score 31-36 9-17 24-21	H Site 1 H A A H Site 1 Site H 1 H	-/10 Rank 10/- Rank Rank -/25 24/-
Year 1960 FLORI Year 1987 1958 1941 1932 1931 1 - 198 FLORI Year 2006 1 - 200 FRESN Year 2008 2003 2000 1999	W/L W U W U W 7 Aloha Bo DA STATI W/L L 6 Emerald IO STATE W/L L 6 Emerald	27-6 Score 20-16 14-21 30-27 2-12 13-0 Score 27-44 Bowl (6-2) Score 31-36 9-17 24-21 35-21	H Site 1 H A A H Site 1 Site H 1 H H	-/10 Rank 10/- Rank -/25
Year 1960 FLORI Year 1987 1958 1941 1932 1931 1 – 198 FLORI Year 2006 1 – 200 FRESN Year 2008 2003 2000 1999 1995	W/L W DA (3-2) W/L W U 7 Aloha Bc DA STATI L 6 Emerald IO STATE W/L L L U STATE W/L L U W W W	27-6 Score 20-16 14-21 30-27 2-12 13-0 Score 27-44 Bowl (6-2) Score 31-36 9-17 24-21 35-21 45-21	H Site 1 H A A H Site 1 Site H 1 H H	-/10 Rank 10/- Rank -/25 24/- 21/-
Year 1960 FLORI Year 1987 1958 1941 1932 1931 1 – 198 FLORI Year 2006 1 – 200 FRESN Year 2008 2003 2000 1999 1995 1987	W/L W DA (3-2) W/L W U 7 Aloha Bc DA STATI U C 6 Emerald IO STATE W/L L L U U W W W W W W W	27-6 Score 20-16 14-21 30-27 2-12 13-0 wl E (0-1) Score 27-44 Bowl (6-2) Score 31-36 9-17 24-21 35-21 45-21 17-0	H Site 1 H A A H Site 1 Site H 1 H H H	-/10 Rank 10/- Rank Rank -/25 24/-
Year 1960 FLORI Year 1987 1958 1941 1932 1931 1 – 198 FLORI Year 2006 1 – 200 FRESN Year 2008 2003 2000 1999 1995	W/L W DA (3-2) W/L W U 7 Aloha Bc DA STATI L 6 Emerald IO STATE W/L L L U STATE W/L L U W W W	27-6 Score 20-16 14-21 30-27 2-12 13-0 Score 27-44 Bowl (6-2) Score 31-36 9-17 24-21 35-21 45-21	H Site 1 H A A H Site 1 Site H 1 H H	-/10 Rank 10/- Rank -/25 24/- 21/-
Year 1960 FLORI Year 1987 1958 1941 1932 1931 1 – 198 FLORI Year 2006 1 – 200 FRESN Year 2008 2003 2000 1999 1995 1987	W/L W DA (3-2) W/L W U 7 Aloha Bc DA STATI U C 6 Emerald IO STATE W/L L L U U W W W W W W W	27-6 Score 20-16 14-21 30-27 2-12 13-0 wl E (0-1) Score 27-44 Bowl (6-2) Score 31-36 9-17 24-21 35-21 45-21 17-0	H Site 1 H A A H Site 1 Site H 1 H H H	-/10 Rank 10/- Rank -/25 24/- 21/-
Year 1960 FLORI Year 1987 1958 1941 1932 1931 1 – 198 FLORI Year 2006 1 – 200 FRESN Year 2008 2003 2000 1999 1995 1987 1929 1927	W/L W DA (3-2) W/L W U V 7 Aloha Bc DA STATE W/L L 6 Emerald O STATE W/L L L W W W W W W W W W	27-6 Score 20-16 14-21 30-27 2-12 13-0 wl E (0-1) Score 27-44 Bowl (6-2) Score 31-36 9-17 24-21 35-21 45-21 17-0 56-6	H Site 1 A A H Site 1 Site H H H H H H H	-/10 Rank 10/- Rank -/25 24/- 21/-
Year 1960 FLORI Year 1987 1958 1941 1932 1931 1 – 198 FLORI Year 2006 1 – 200 FRESN Year 2008 2003 2000 1999 1995 1987 1929 1927	W/L W DA (3-2) W/L W U V 7 Aloha Bc DA STATE W/L L 6 Emerald O STATE W/L L L W W W W W W W W W	27-6 Score 20-16 14-21 30-27 2-12 13-0 wl E (0-1) Score 27-44 Bowl (6-2) Score 31-36 9-17 24-21 35-21 45-21 17-0 56-6 7-0	H Site 1 A A H Site 1 Site H H H H H H H	-/10 Rank 10/- Rank -/25 24/- 21/-
Year 1960 FLORI Year 1987 1958 1941 1932 1931 1 – 198 FLORI Year 2006 1 – 200 FRESN Year 2008 2003 2000 1999 1995 1987 1929 1927 1 – 200	W/L W DA (3-2) W/L W L W 7 Aloha Bc DA STATE W/L L 6 Emerald IO STATE W/L L L W W W W W W W W W W S SILICON V	27-6 Score 20-16 14-21 30-27 2-12 13-0 wl E (0-1) Score 27-44 Bowl (6-2) Score 31-36 9-17 24-21 35-21 45-21 17-0 56-6 7-0 alley Footba	H Site 1 A A H Site 1 Site H H H H H H H	-/10 Rank 10/- Rank -/25 24/- 21/-
Year 1960 FLORI Year 1987 1958 1941 1932 1931 1 – 198 FLORI Year 2006 1 – 200 FRESN Year 2006 1 – 200 FRESN Year 2003 2000 1999 1995 1987 1929 1927 1 – 200 GEOR	W/L W DA (3-2) W/L W U V 7 Aloha Bc DA STATE W/L L 6 Emerald IO STATE W/L L L W W W W W W W W S SIlicon V GIA (0-2)	27-6 Score 20-16 14-21 30-27 2-12 13-0 wwl E (0-1) Score 27-44 Bowl (6-2) Score 31-36 9-17 24-21 35-21 45-21 17-0 56-6 7-0 alley Footba	H Site 1 A A H Site 1 Site 1 H H H H H H H H H H H H H H H H H	-/10 Rank 10/- Rank -/25 24/- 21/- 13/-
Year 1960 FLORI Year 1987 1958 1941 1932 1931 1 – 198 FLORI Year 2006 1 – 200 FRESN Year 2008 2003 2000 1999 1995 1987 1929 1927 1 – 200 GEOR Year	W/L W DA (3-2) W/L W U V 7 Aloha Bc DA STATI W/L L 6 Emerald IO STATE W/L L L U W W W W W W W W W W W W W W W W	27-6 Score 20-16 14-21 30-27 2-12 13-0 Score 27-44 Bowl (6-2) Score 31-36 9-17 24-21 35-21 45-21 17-0 56-6 7-0 alley Footba	H Site 1 H A A H Site 1 Site H H H H H H H H H H H H Site	-/10 Rank 10/- Rank -/25 24/- 21/- 13/- Rank
Year 1960 FLORI Year 1987 1958 1941 1932 1931 1 – 198 FLORI Year 2006 1 – 200 FRESN Year 2008 2003 2000 1999 1995 1987 1929 1927 1 – 200 GEOR Year	W/L W DA (3-2) W/L W L W 7 Aloha Bc DA STATI W/L L 6 Emerald NO STATE W/L L L W W W W W W W S SIlicon V GIA (0-2) W/L L	27-6 Score 20-16 14-21 30-27 2-12 13-0 Score 27-44 Bowl (6-2) Score 31-36 9-17 24-21 35-21 45-21 17-0 56-6 7-0 alley Footba Score 8-19	H Site 1 H A A H Site 1 Site H H H H H H H H H H H H H A Site	-/10 Rank 10/- Rank -/25 24/- 21/- 13/- 13/-
Year 1960 FLORI Year 1987 1958 1941 1932 1931 1 – 198 FLORI Year 2006 1 – 200 FRESN Year 2008 2003 2000 1999 1995 1987 1929 1927 1 – 200 GEOR Year 1983 1942	W/L W DA (3-2) W/L W L W 7 Aloha Bc DA STATI W/L L 6 Emerald NO STATE W/L L L W W W W W W 3 Silicon V GIA (0-2) W/L L L	27-6 Score 20-16 14-21 30-27 2-12 13-0 Score 27-44 Bowl (6-2) Score 31-36 9-17 24-21 35-21 45-21 17-0 56-6 7-0 alley Footba Score 8-19 0-9	H Site 1 H A A H Site 1 Site H H H H H H H H H H H H Site	-/10 Rank 10/- Rank -/25 24/- 21/- 13/- Rank
Year 1960 FLORI Year 1987 1958 1941 1932 1931 1 – 198 FLORI Year 2006 1 – 200 FRESN Year 2008 2003 2000 1999 1995 1987 1929 1927 1 – 200 GEOR Year 1983 1942	W/L W DA (3-2) W/L W L W 7 Aloha Bc DA STATI W/L L 6 Emerald NO STATE W/L L L W W W W W W W S SIlicon V GIA (0-2) W/L L	27-6 Score 20-16 14-21 30-27 2-12 13-0 Score 27-44 Bowl (6-2) Score 31-36 9-17 24-21 35-21 45-21 17-0 56-6 7-0 alley Footba Score 8-19 0-9	H Site 1 H A A H Site 1 Site H H H H H H H H H H H H H A Site	-/10 Rank 10/- Rank -/25 24/- 21/- 13/- 13/-

HAWA	l'I (2-0)			
Year	W/L	Score	Site	Rank
1938 1935	W	32-7 19-6	A H	
1755	**			
HOUS	TON (3-3	3) 4		
Year	W/L	Score	Site	Rank
2011	L	34-38	A	(2.2
2010 1998	W W	31-13 42-24	H A	-/23 4/ -
1997	Ŵ	66-10	Н	22/-
1979	L	16-24	Н	- /16
1977	L	13-17	A	11/14
		adal		
IDAHO Year	W/L	Score	Site	Rank
1948	W	28-12	Н	nunk
1942	W	40-13	н	13/-
1938	W	33-0	Н	
1935	W	13-6	Н	
1932 1930	W	6-0 20-6	H H	
1928	L	6-20	A	
	DIS (6-6)	<u>ntimois</u>		
Year	W/L	Score	Site	Rank
2011 2004	L W	14-20 35-17	1 A	
2004	Ŵ	6-3	H	
1991	W	6-3	2	22/-
1983	W	45-9	3	-/ 4
1964	L	7-26	A	1.4
1963 1958	L W	12-18 18-14	H A	-/ 4
1957	Ŵ	16-6	Н	
1951	L	13-27	А	-/ 10
1950	L	6-14	Н	
1946		14-45 ht Hunger B	4	4/ -
	1 Hancoc		50001	
	4 Rose Bo			
4 – 194	7 Rose Bo	wl		
	(7-2)			
Year	W/L	Score	Site	Rank
1985	W	45-28	1	13/4
1981	L	7-20	А	6/-
1977	W	34-16	Н	10/
1974 1973	L W	10-21 55-18	A H	12/- 18/-
1955	Ŵ	33-13	н	7/-
1949	W	41-25	А	
1947	W	22-7	Н	
1938	W 6 Rose Bo	27-3	Н	
1 - 190	O NOSE DO			
IOWA	STATE (			
Year	W/L	Score	Site	Rank
1975 1926	W L	37-21 0-20	H H	16/-
	_			
	AS (5-2)	24		
<b>Year</b> 2001	W/L W	<b>Score</b> 41-17	Site A	<b>Rank</b> 14/-
2001 1995	L	30-51	A 1	-/11
1978	L	24-28	A	8/-
1977	W	17-7	Н	14/-
1956	W	13-0	Н	
1954 1953	W W	32-7 19-7	A H	8/- 4/-
	ha Bowl	19-7	П	4/-

KANS	AS STAT	'E (1-1) 🧖	1	
Year	W/L	Score	Site	Rank
2010	L	22-31	А	
2009	W	23-9	Н	
			The second	
LONG	BEACH	<b>STATE (4-0)</b>	1B	
Year	W/L	Score	Site	Rank
1988	W	56-3	Н	2/-
1986	W	41-23	Н	16/-
1984	W	23-17	Н	7/-
1982	W	41-10	Н	18/-
		ONROE (1-0)		Devil
<b>Year</b> 1996	W/L W	<b>Score</b> 44-0	Site H	Rank
1996	VV	44-0	п	
	LAND ( W/L	20 m 20 -	<b>C</b>	Devil
Year	-	Score	Site	Rank
1955 1954	L W	0-7 12-7	A H	1/5 4/6
1954	vv	12-7	п	4/0
МІАМ	1/2 1)			
Year	W/L	Score	Site	Rank
1998	L	45-49	A	3/-
1998	W	31-8	H	15/12
1995	Ŵ	39-37	1	14/13
	5 Fiesta E		1	17/15
1 170	JICSUL			
MICH	GAN (3-	-8)		
Year	W/L	Score	Site	Rank
2000	W	23-20	Н	14/3
1996	L	9-38	Α	-/6
1990	L	15-38	А	-/7
1989	L	23-24	Н	24/5
1983	W	24-14	1	5/19
1982	W	31-27	A	12/20
1981	L	14-33	2	19/16
1972	L	9-26	Н	6/12
1971	L	0-38	A	-/4
1961	L	6-29	A	9/-
1956	L	13-42	A	-/13
	3 Rose Bo			
2 - 190	i biuebo	nnet Bowl	_	
місні	GAN ST	ATE (3-3)	7	
Year	W/L	Score	Site	Rank
1974	W	56-14	Н	nunn
1973	W	34-21	A	17/-
1965	W	14-12	1	5/1
1965	L	3-13	А	
1955	L	14-17	2	4/-
1953	L	20-28	3	5/8
1 – 196	6 Rose Bo	owl		
2 – 195	6 Rose Bo	lwc		
3 – 195	4 Rose Bo	lwc		
		~~~		
	ESOTA (	-	1	
Year	W/L	Score	Site	Rank
1978	W	17-3	Н	18/-
1977	L	13-27	A	18/-
1961	L 2 Page Pr	3-21	1	
1 – 196	2 Rose Bo	JWI		
MICC	)URI (2-	0-1)		
Year	W/L	Score	Site	Rank
redi	W	24-15	H	2/-
1966		2713		2/-
1966 1965		14-14	A	
1965	Т	14-14 13-0	A H	
		14-14 13-0		
1965	Т			

										-	cont'd			
MONT	TANA (7-	0) 🎆			OKLA	IOMA	STATE (1-1)			1931	L	6-13	Н	
Year	W/L	Score	Site	Rank	Year	W/L	Score	Site	Rank	1930	L	0-7	A	
1946	W	61-7	Н	4/-	2004	L	20-31	Н		1929	L	0-27	A	
1941	W	14-7	Н		2002	W	38-24	A		1928	L	6-26	Н	
1939	W	20-6	Н				0			I - Port	and, OR			
1936	W	30-0	н			ON (39-				0056			E	
1934	W	16-0	н				6 (lost last four)					Е (41-15-4		
1932	W	32-0	н				os Angeles, 22-1					-4 (won last ty		
1929	W	14-0	Н				eum, 16-6; At Eu					s Angeles, 23		
NEDD							. Oregon, 0-0. Ch							allis/Portland,
	ASKA (4		<b>C</b> 14 -	Develo	Year	W/L	Score	Site	Rank			Mike Riley vs.		). Jim Mora vs.
<b>Year</b> 1994	W/L	<b>Score</b> 21-49	Site	<b>Rank</b> 13/2	2011 2010	L	31-49	A	-/8 -/1	Year	W/L	Score	Site	Rank
1994	L	13-14	A H	-/8	2010	L	13-60 10-24	A H	-/13	2011	W	27-19	A	nunk
1988	Ŵ	41-28	Н	5/2	2009	L	24-31	A	/15	2010	W	17-14	Н	
1987	L	33-42	A	3/2	2000	Ŵ	16-0	Н	-/9	2009	L	19-26	А	
1984	L	3-42	Н	8/1	2006	L	20-30	A	-/18	2008	L	6-34	Н	
1983	L	10-42	A	-/ 1	2004	W	34-26	A		2007	W	40-14	А	
1973	L	13-40	А	10/4	2003	L	13-31	Н		2006	W	25-7	Н	
1972	W	20-17	Н	-/1	2002	L	30-31	Н	-/7	2005	W	51-28	Н	8/-
1948	W	27-15	А		2001	L	20-21	Н	17/7	2002	W	43-35	A	12/10
1946	W	18-0	Н	4/-	2000	L	10-29	А	6/-	2001 2000	W L	38-7 38-44	A H	12/19 23/19
		(1) BA			1999	W	34-29	Н		1999	L	7-55	A	23/19
NEW I	MEXICO	(1-0) 🥨			1998	W	41-38 (ot)	Н	2/11	1998	Ŵ	41-34	A	3/-
Year	W/L	Score	Site	Rank	1997	W	39-31	А	18/-	1997	Ŵ	34-10	Ĥ	17/-
2002	W	27-13	1		1996	W	41-22	A		1994	L	14-23	Н	
1 - 2002	2 Las Vega	as Bowl			1995	L	31-38	Н	12/20	1993	W	20-17	А	19/-
					1992	W	9-6	A		1992	W	26-14	Н	
NORTH	I CAROLI	NA STATE (2	2-0) 運		1991	W	16-7	н	(22	1991	W	44-7	А	
Year	W/L	Score	Site	Rank	1990	L	24-28	A	-/22	1990	W	26-17	Н	
1960	W	7-0	Н		1989 1988	L W	20-38	H A	61	1989	L	17-18	A	
1959	W	21-12	Н		1988	W	16-6 41-10	H	6/- 9/16	1988	W	38-21	H	2/-
					1987	L	18-20	Н	9/10	1987 1986	W	52-17 49-0	A 2	7/- 15/-
		RN (3-3)			1983	Ŵ	24-13	A		1985	Ŵ	49-0 41-0	2 H	13/-
Year	W/L	Score	Site	Rank	1982	Ŵ	40-12	Н	11/-	1984	Ŵ	26-17	Н	15/
2005	W	50-38	N		1981	Ŵ	28-11	A		1980	Ŵ	34-3	1	14/-
1970	W	12-7	Н	15/-	1980	L	14-20	Н	8/-	1978	L	13-15	A	9/-
1969	W	36-0	A	11/-	1979	Ŵ	35-0	A	_,	1977	W	48-18	Н	
1948 1947	L	0-19 26-27	H A		1978	W	23-21	Н	9/-	1976	W	45-14	А	2/-
1947	L	0-19	A		1977	W	21-3	А		1975	W	31-9	Н	19/-
1951	L	0-19	~		1976	W	46-0	Н	3/-	1974	W	33-14	A	
NOTR	E DAME	(0-4)			1975	W	50-17	А		1973	W	56-14	Н	8/-
Year	W/L	Score	Site	Rank	1974	W	21-0	Н		1972	W	37-7	A	14/-
2007	L	6-20	H	Marik	1973	W	27-7	А	9/-	1971 1970	L W	17-34 14-9	H A	18/-
2007	L	17-20	A	-/10	1972	W	65-20	Н	15/-	1970	Ŵ	37-0	H	17/-
1964	L	0-24	A	-/4	1970	L	40-41	Н	15/-	1968	L	21-45	A	-/15
1963	L	12-27	A	, -	1969	W	13-10	A	7/-	1967	T	16-16	Н	2/-
		_			1958	w	7-3	H		1958	L	0-14	А	
OHIO	STATE (4	I-4-1) 🔞	in:		1957	L	0-21 6-0	1		1957	W	27-7	Н	-/7
Year	W/L	Score	Site	Rank	1956 1954	W W	41-0	H H	1/-	1956	L	7-21	А	
2001	W	13-6	Н	14/21	1954	W	41-0 12-0	A	5/-	1955	W	38-0	Н	7/-
1999	L	20-42	А	13/14	1952	Ŵ	13-6	Ĥ	18/-	1954	W	61-0	A	3/-
1980	W	17-0	Α	11/2	1951	Ŵ	41-0	н	10/	1953	W	41-0	Н	4/-
1979	L	13-17	Н	17/14	1950	W	28-0	н		1952 1951	W W	57-0 7-0	H 2	5/-
1976	Т	10-10	A	4/8	1949	W	35-27	А		1950	Ŵ	20-13	H	19/-
1975	W	23-10	1	11/1	1948	L	7-26	Н	-/16	1949	Ŵ	35-13	н	1.57
1975	L	20-41	н	13/2	1947	W	24-7	Н		1948	L	0-28	Н	
1962	W	9-7	н	-/1	1946	W	14-0	1	4/-	1947	W	27-7	2	
1961	L	3-13	A	-/8	1945	W	12-0	Н		1946	W	50-7	Н	
1-19/6	Rose Bow	-			1942	L	7-14	Α	10/-	1942	W	30-7	Н	
		1-3) 🕖			1941	W	14-7	Н	-/16	1941	L	0-19	A	
	HOMA (		Ci4-	Damle	1940	L	0-18	A		1940	L	0-7	Н	45.4
<b>Year</b> 2005	W/L W	<b>Score</b> 41-24	Site	Rank	1939	W	16-6	н		1939	T	13-13	Н	13/-
2005	L	41-24 24-59	H A	-/21 -/1	1938	L	12-14	A		1938	T	6-6 7 7	H	
2003 1990	L	24-59 14-34	H	-/1	1937	W	26-13	H		1937 1936	T W	7-7 22-13	A H	
1990	L	3-38	A	4/1	1936	W	7-0	1		1935	W	22-13	2	
	-	5.55	~	1/ 1	1935 1934	W	33-6 3-26	H		1935	Ŵ	25-7	H	
					1934	L	3-26 0-7	1 H		1930	Ľ	0-19	Н	
					1933	W	12-7	1		1 = Japa				
					1952		127			2 = Port	land, OR			

DACIE	IC (4-1)				San Die	no Sta	te cont'd		
Year	W/L	Score	Site	Rank	1992	W	35-7	н	11/21
1957	W	21-0	A	Nalik	1991	Ŵ	37-12	A	11/21
1957	W		A	5/-	1990	Ŵ	45-31	Н	
	W	34-0	H	5/-	1990	W	28-25	A	20 -
1945	W	50-0	Н		1988	Ŵ	59-6	Н	5/-
1944		54-7			1988	W	47-14	Н	3-
1943	L	7-19	Н			W	47-14 45-14	A	
					1986				19/-
	STATE (	100000000000000000000000000000000000000	ta.		1985	W	34-16	Н	12/-
Year	W/L	Score	Site	Rank	1984	W	18-15	A	4/-
1968	L	6-21	Н	-/3	1934	W	20-0	Н	
1967	W	17-15	A	3/-	1933	W	13-0	Н	
1966	W	49-11	Н	4/-	1926	W	42-7	Н	
1965	W	24-22	A		1925	W	7-0	Н	
1964	W	21-14	Н		1924	Т	13-13	A	
1963	L	14-17	A		1923	W	12-0	Н	
					1922	W	24-6	A	
PITTS	BURGH	(9-5) 🎹						2	
Year	W/L	Score	Site	Rank	SAN JO		ATE (1-0)  🕅	JOSE	
1972	W	38-28	А	8/-	Year	W/L	Score	Site	Rank
1971	L	25-29	Н	15/-	2011	W	27-17	Н	
1970	W	24-15	А	16/-					
1969	W	42-8	н	17/-	SANTA	CLAR	A (3-3-1) 📲		
1968	W	63-7	Н	16/-	Year	W/L	Score	Site	Rank
1967	W	40-8	A	6/-	1951	W	44-17	Н	
1966	Ŵ	57-14	Н	4/-	1949	L	0-14	Н	13/-
1964	W	17-12	A	.,	1946	W	33-7	н	5/ -
1963	L	0-20	Н		1942	W	14-6	Н	14/9
1962	L	6-8	A		1941	L	13-31	Н	, 2
1961	Ŵ	20-6	Н		1940	Ĺ	6-9	Н	
1960	Ŵ	8-7	Н	-/7	1939	T	0-0	Н	11/14
1959	L	21-25	A	//		•	0.0		Trojano
1958	L	6-27	Н	-/19	SOUTH		CALIFORNIA	128-16	
1950	L	0-27		-/19			6-7 (lost last five)	(20-40	-7) 🔁
	UF (2 A	21					Rose Bowl, 8-7-0	(last last	tu(a). At
	UE (3-0-		<b></b>						
Year	W/L	Score	Site	Rank			7 (5-9-1 since leav		
1980	W	23-14	A	-			a vs. USC, 0-0. Land	e Kimin V	S. UCLA, 2-1
1979	W	31-21	н	-/5	overall, 2			<b>C</b> '4 -	Devil
1960	Т	27-27	A	8/-	Year	W/L	Score	Site	Rank
1959	Т	0-0	Н	-/11	2011	L	0-50	A	-/10
1950	W	20-6	Α	18/-	2010	L	14-28	Н	10.4
	70	1			2009	L	7-28	A	-/24
RICE (4	4-0) 👖				2008	L	7-28	н	-/5
Year	W/L	Score	Site	Rank	2007	L	7-24	A	-/8
2006	W	26-16	Н		2006	W	13-9	Н	-/2
2005	W	63-21	Н		2005	L	19-66	A	11/1
1966	W	27-24	Α	2/-	2004	L	24-29	Н	-/1
1952	W	20-0	Н	11/-	2003	L	22-47	A	-/2
		-	-		2002	L	21-52	Н	25/17
SAINT	MARY'	S (7-5) S			2001	L	0-27	А	20/-
Year	W/L	Score	Site	Rank	2000	L	35-38	Н	
1946	Ŵ	46-20	Н	4/-	1999	L	7-17	A	
1945	W	13-0	Н		1998	W	34-17	Н	3/-
1944	W	39-0	Н		1997	W	31-24	A	7/-
1943	W	19-7	Н		1996	W	48-41(2ot)	Н	
1935	W	13-7	А		1995	W	24-20	Α	-/11
1934	W	6-0	Н		1994	W	31-19	Н	-/13
1933	L	14-22	Н		1993	W	27-21	А	16/22
1932	L	7-14	Н		1992	W	38-37	Н	-/15
1931	Ŵ	12-0	Н		1991	W	24-21	А	25/-
1930	L	6-21	н		1990	L	42-45	Н	-/19
1930	L	0-21	Н		1989	Т	10-10	А	-/8
1925	L	0-24	A		1988	L	22-31	н	6/2
1725	L	5 20	/		1987	L	13-17	А	5/-
		TATE (21-0-	1)	-	1986	W	45-25	н	18/10
				Dank	1985	L	13-17	А	8/-
Year	W/L	Score	Site	Rank	1984	W	29-10	Н	-/7
2009	W	33-14	Н		1983	W	27-17	А	
2005	W	44-21	A		1982	W	20-19	Н	11/15
2004	W	33-10	н		1981	L	21-22	A	15/10
2003	W	20-10	Н		1980	W	20-17	Н	18/12
2002	W	43-7	A		1979	L	14-49	A	-/4
1993	W	52-13	A		1978	L	10-17	Н	14/5

USC co		27.20	^	17/
1977 1976	L	27-29 14-24	A H	17/- 2/3
1970	W	25-22	A	14/-
1974	L	9-34	Н	-/8
1973	L	13-23	A	8/9
1972	L	7-24	Н	14/1
1971	Т	7-7	А	-/15
1970	W	45-20	Н	
1969	L	12-14	Α	6/5
1968	L	16-28	Н	-/1
1967	L	20-21	Α	1/4
1966	W	14-7	Н	8/7
1965	W	20-16	A	7/6
1964	L	13-34	Н	
1963	L	6-26 3-14	A	/1
1962 1961	W	3-14 10-7	H A	-/1
1960	L	6-17	Ĥ	11/-
1959	Ŵ	10-3	A	-/4
1958	т	15-15	Н	<i>,</i> .
1957	W	20-9	A	
1956	L	7-10	Н	
1955	W	17-7	Α	5/-
1954	W	34-0	Н	2/7
1953	W	13-0	Α	5/9
1952	L	12-14	Н	3/4
1951	W	21-7	A	18/11
1950	W	39-0	н	
1949	L	7-21	A	
1948	L	13-20	Н	10/4
1947 1946	L W	0-6 13-6	A H	18/4 4/10
1946	L	15-26	A	4/10 -/16
1945	L	6-13	Ĥ	-/10
1944	L	13-40	н	-/8
1944	T	13-13	A	, 0
1943	L	13-26	А	
1943	L	0-20	Н	
1942	W	14-7	Α	13/-
1941	Т	7-7	Н	
1940	L	12-28	A	
1939	Т	0-0	Н	9/3
1938	L	7-42	A	-/14
1937	L	13-19	Н	
1936	Т	7-7	A	
1930 1929	L	0-52 0-76	H H	
1929	L	0-70		
SOUTH	IERN ME	HODIST (1-4	4) 🔀	
Year	W/L	Score	Site	Rank
1994	W	17-10	Н	13/-
1947	L	0-7	Н	16/12
1940	L	6-9	Н	
1937	L	13-26	Н	
1935	L	0-21	Н	
STAN	FORD (4	5-34-3) 🔚		
		I-3 (lost last th	ree)	
		os Angeles, 26-		ose Bowl, 10-5
(lost las	t one); At C	Coliseum, 16-9-	1; At Stanf	ord, 19-20-2
(lost las	t two). Jim	Mora vs. Stanf	ord, 0-0. Da	avid Shaw vs.
UCLA, 1				
Year	W/L	Score	Site	Rank
2011	L	19-45	A	-/6

Year	W/L	Score	Site	Rank
2011	L	19-45	Α	-/6
2010	L	0-35	Н	-/25
2009	L	16-24	А	
2008	W	23-20	Н	
2007	W	45-17	А	14/-
2006	W	31-0	Н	
2005	W	30-27 ot	А	8/-
2004	W	21-0	Н	
2003	L	14-21	А	

					61/D 1 4						
Stanf 2002	ord cont'e W	<b>d</b> 28-18	Н			USE (2-		Cite	Dauk	Utah co 1956	w
2002	L	28-38	A	4/20	<b>Year</b> 1968	W/L	<b>Score</b> 7-20	Site A	<b>Rank</b> 9/-	1930	W
2000	Ŵ	37-35	Н	1720	1967	L	14-32	Н	2/-	1955	
1999	L	32-42	А	18/-	1966	W	31-12	A	2/-	UTAH	STATE (
1998	W	28-24	Н	2/-	1965	W	24-14	Н		Year	W/L
1997	W	27-7	А	12/-	1964	L	0-39	А		1935	W
1996	L	20-21	н	(2.2	1963	L	7-29	Н			
1995 1994	W	42-28	A	-/23	1962	L	7-12	н	17/1		ERBILT (
1994	W W	31-30 28-25	H A	-/17	1959	L	8-36	Н	17/1	Year	W/L
1993	L	7-19	Ĥ	19/11	темрі	LE (1-0)	(C)			1961	W
1991	Ĺ	10-27	A	22/-	Year	W/L	Score	Site	Rank	WACH	INGTO
1990	W	32-31	Н		2009	W	30-21	1	nunk		ads: 38-30
1989	L	14-17	А				ank Bowl	•			cord: In Lo
1988	W	27-17	Н	6/-		5					n last sev
1987	W	49-0	A	11/-	TENNE	ESSEE (6	5-7-2)				lost last c
1986	L	23-28	Н	12/-	Year	W/L	Score	Site	Rank	Sarkisiar	vs. UCLA
1985 1984	W L	34-9 21-23	A H	17/-	2009	W	19-15	A		Year	W/L
1983	Ŵ	39-21	A	17/-	2008	W	27-24	н	-/18	2010	L
1982	Ŵ	38-35	Н	12/-	1997	L	24-30	H	-/3	2009	W
1981	L	23-26	A	17/-	1996	L W	20-35 25-23	A	-/2 14/13	2008	W
1980	W	35-21	Н	5/16	1994 1991	L	25-25 16-30	H A	21/11	2007 2006	W L
1979	L	24-27	А		1989	L	6-24	Ĥ	6/-	2000	W
1978	W	27-26	Н	16/17	1985	T	26-26	A	10/-	2003	Ŵ
1977	L	28-32	А		1978	Ŵ	13-0	A	9/-	2003	Ŵ
1976	W	38-20	Н	5/-	1975	W	34-28	Н	12/10	2002	W
1975	W	31-21	A		1974	Т	17-17	А	12/16	2001	W
1974	Т	13-13	Н		1970	L	17-28	Α	-/5	2000	L
1973	W	59-13	A	15/-	1968	L	18-42	А	-/5	1999	W
1972	W	28-23	H A	8/-	1967	W	20-16	Н	8/9	1998	W
1971 1970	L	9-20 7-9	A H	-/12 16/8	1965	L	34-37	A	5/7	1997	W
1970	Т	20-20	A	6/19		-				1996	L
1968	Ŵ	20-20	H	0/12	TEXAS		T			1995	L
1967	Ŵ	21-16	A	3/-	Year	W/L	Score	Site	Rank	1994	L
1966	W	10-0	Н	8/-	2011	L	20-49	н	-/24	1993	W
1965	W	30-13	А	7/-	2010	W	34-12	A	-/7	1990 1989	W L
1964	W	27-20	Н		1998 1997	W	49-31 66-3	H A	6/23 -/11	1988	W
1963	W	10-9	А		1997	L	10-28	Ĥ	-/3	1987	Ŵ
1962	L	7-17	Н		1970	L	17-20	A	13/2	1986	т
1961	W	20-0	A			_				1985	L
1960	W	26-8	Н	19/-	TEXAS	A&M (	2-2) A M			1983	W
1959	W	55-13	A		Year	W/L	Score	Site	Rank	1982	L
1958	L	19-21	Н		1997	W	29-23	1	5/19	1981	W
1957 1956	L W	6-20 14-13	A H	-/10	1955	W	21-0	Н	1/-	1979	L
1955	Ŵ	21-13	A	9/-	1951	L	14-21	Н	-/6	1978	W
1955	Ŵ	72-0	Ĥ	3/-	1940	L	0-7	Н		1977	W
1953	L	20-21	A	4/-	1 – 199	8 Cotton	Bowl			1976	W
1952	W	24-14	н	10/13				-		1975 1974	L L
1951	L	7-21	А	-/19			TIAN (3-1)	TUU		1974	W
1950	W	21-7	Н	-/6	Year	W/L	Score	Site	Rank	1972	L
1949	W	14-7	Α	18/-	1961	W	28-7	н	10/	1971	L
1948	L	14-34	Н		1952 1942	W	14-0 6-7	H H	18/-	1970	L
1947	W	39-6	A	19/-	1942	L W	6-2	Н		1969	W
1946	W	26-6	н	5/7	1959	vv				1968	L
1942	W	20-7	H	11/-	ΠΤΔΗ	(8-2) 🖉	U			1967	W
1941 1940	L	0-33 14-20	A H	-/6			ost last two)			1966	L
1940	L T	14-20	A	-/0			os Angeles (we	on last one	), 5-0; At	1965	W
1939	Ŵ	6-0	Ĥ				on last one); At			1964	L
1937	L	7-12	A				last two). Jim			1963	W
1936	L	6-19	H		Whitting	jham vs. U	ICLA, 2-1.			1962 1061	L
1935	W	7-6	A		Year	W/L	Score	Site	Rank	1961 1960	L
1934	L	0-27	Н		2011	L	6-31	Α		1960 1959	L
1933	L	0-3	А		2007	L	6-44	A	11/-	1959	W
1932	W	13-6	Н		2006	W	31-10	н		1958	W
1931	L	6-12	А		1974	W	27-14	A	201	1956	W
1930	L	0-20	Н		1973	W	66-16	H	16/	1955	W
1929	L	0-57	Н		1962 1960	W W	14-11 16-9	A A		1954	W
1928	L	7-45	A		1960	W	21-6	H	20/-	1953	W
1925	L	0-82	A						_0,		

Utah cont'd								
1956	W	13-7	Н	17/-				
1933	W	22-0	Н					
UTAH	STATE (	(1-0) 💵						
Year	W/L	Score	Site	Rank				
1935	W	39-0	Н					
		-						
	ERBILT	(1-0) 🎽						
Year	W/L	Score	Site	Rank				
1961	W	28-21						
			TAT					
		N (38-30-2)	W					
		0-2 (lost last on		<b>.</b> .				
		os Angeles, 24-						
		/en); At Coliseur						
		one). Jim Mora v	/5. Washing	gion, 0-0. Sieve				
Year	n vs. UCLA <b>W/L</b>	Score	Site	Rank				
2010	L	7-24	A	Marik				
2009	Ŵ	24-23	Н					
2008	Ŵ	27-7	A					
2007	W	44-31	Н					
2006	L	19-29	А					
2005	W	21-17	Н	20/-				
2004	W	37-31	А					
2003	W	46-16	Н	-/18				
2002	W	34-24	Α					
2001	W	35-13	Н	7/10				
2000	L	28-35	A	-/7				
1999	W	23-20(ot)	Н	-/23				
1998	W	36-24	A	3/-				
1997	W L	52-28	H A	9/13				
1996 1995	L	21-41 14-38	H	-/25 -/23				
1995	L	14-38	A	-/23				
1993	Ŵ	39-25	Ĥ	22/12				
1990	W	25-22	A	-/2				
1989	L	27-28	Н	. –				
1988	W	24-17	А	2/16				
1987	W	47-14	Н	5/-				
1986	Т	17-17	Α	19/10				
1985	L	14-21	A	13/-				
1983	W	27-24	Н	-/11				
1982	L	7-10	A	9/10				
1981	W	31-0	Н	-/16				
1979 1978	L W	14-34 10-7	H A	-/20				
1978	W	20-12	Ĥ	12/11				
1976	Ŵ	30-21	A	3/-				
1975	L	13-17	Н	13/-				
1974	L	9-31	А	18/-				
1973	W	62-13	Н	10/-				
1972	L	21-30	Α	8/-				
1971	L	12-23	Н					
1970	L	20-61	A	17/-				
1969	W	57-14	Н	9/-				
1968	L	0-6	A					
1967	W	48-0	H	4/-				
1966 1965	L W	3-16 28-24	А ц	3/- 8/-				
1965 1964	VV L	28-24 20-22	H A	8/-				
1964 1963	W	14-0	H					
1962	L	0-30	A					
1961	L	13-17	Н					
1960	L	8-10	A	15/13				
1959	L	7-23	Н	-/17				
1059	14/	20.0	۸					

A H

A H

A H

19/-

4/-

2/-

7/-

20-0

19-0

13-9

19-7

21-20 22-6

Washin	Washington cont'd								
1952	W	23-7	А						
1951	Т	20-20	Н						
1950	L	20-21	А						
1949	W	47-26	Н						
1948	L	6-27	А						
1947	W	34-7	Н						
1946	W	39-13	А						
1942	W	14-10	Н						
1941	L	7-14	A						
1940	L	0-41	Н						
1939	W	14-7	Α						
1938	W	13-0	Н						
1937	L	0-26	Α						
1936	L	0-14	Н						
1933	L	0-10	Α						
1932	L	0-19	Н						

14/-18/-13/10

18/--/13

# WASHINGTON STATE (39-18-1)

UCLA Leads: 39-18-1 (won last four) UCLA Record: In Los Angeles, 23-9; At Rose Bowl, 9-5 (won last three); At Coliseum, 14-4; At Pullman/Spokane, 16-9-1 (won last one). Jim Mora vs. Washington State, 0-0. Mike Leach vs. UCLA.0-0.

Leach v	s. UCLA, 0-			
Year	W/L	Score	Site	Rank
2011	W	28-25	Н	
2010	W	42-28	Н	
2009	W	43-7	А	
2008	W	28-3	Н	
2007	L	7-27	А	
2006	L	15-37	Н	
2005	W	44-41 ot	А	12/-
2004	L	29-31	Н	,
2003	L	13-31	A	-/12
2002	Ĺ	27-48	Н	-/7
2002	L	14-20	A	9/16
1998	Ŵ	49-17	Н	4/-
1997	L	34-37	A	7/
1996	Ŵ	38-14	Н	
1990	L	15-24	A	16/-
1995	L	0-21	H	18/22
	Ŵ			
1993		40-27	A	12/-
1992	L	17-30	A	-/22
1991	W	44-3	н	23/-
1990	W	30-20	A	
1988	L	30-34	Н	1/-
1986	W	54-16	Н	17/-
1985	W	31-30	A	18/-
1984	W	27-24	Н	
1983	W	24-14	A	
1982	W	42-17	Н	12/-
1981	Т	17-17	А	-/18
1979	L	14-17	A	
1978	W	45-31	Н	14/-
1977	W	27-16	1	
1976	W	62-3	Н	4/-
1975	W	37-23	1	18/-
1974	W	17-13	Н	
1973	W	24-13	1	13/-
1972	W	35-20	Н	9/-
1971	W	34-21	1	
1970	W	54-9	Н	19/-
1969	W	46-14	А	11/-
1968	W	31-21	Н	8/-
1967	W	51-23	1	4/-
1958	L	20-38	Н	
1957	W	19-13	1	
1956	W	28-20	Н	
1955	W	55-0	A	7/-
1953	W	44-7	Н	12/-
1950	Ŵ	42-0	Н	. 2/
1949	Ŵ	27-20	A	
1949	Ŵ	48-26	Ĥ	
1940	vv	40-20	11	

c
C
/

RECORDS VS.
MAJOR CONFERENCES
Atlantic Coast (6-3-0)
Duke1-0-0
Florida State0-1-0 Maryland1-1-0
Miami 2-1-0
North Carolina State
Big East (12-11-0)
Pittsburgh9-5-0 Syracuse2-6-0
Temple 1-0-0
Big Ten (45-40-3)
Illinois
lowa 7-2-0 Michigan 3-8-0
Michigan State 3-3-0
Minnesota 1-2-0
Nebraska 4-6-0 Northwestern 3-3-0
Ohio State 4-4-1
Penn State4-2-0
Purdue 3-0-2 Wisconsin 7-4-0
Big Twelve (15-12-0) Iowa State 1-1-0
Kansas 5-2-0
Kansas State1-1-0
Oklahoma 1-3-0 Oklahoma State 1-1-0
Texas Christian
Texas 3-3-0
Conference USA (8-7-0)
Houston3-3-0 Rice4-0-0
SMU 1-4-0
Mountain West (31-5-2)
Air Force 6-4-1
Boise State 1-0-0 Colorado State 2-0-0
New Mexico 1-0-0
San Diego State21-0-1
Wyoming0-1-0
Southeastern (17-14-4) Alabama 2-1-0
Arkansas 1-0-1
Florida 3-2-0
Georgia 0-2-0
Missouri 2-0-1 Tennessee 6-7-2
Texas A&M 2-2-0
Vanderbilt 1-0-0
Western Athletic (16-3-0)
Fresno State 6-2-0 Hawai'i 2-0-0
Idaho6-1-0
San Jose State 1-0-0
Utah State1-0-0 (Based on 2012 alignment)

# **2011 STATISTICS/RESULTS**

## TEAM STATISTICS

I LAN STATISTICS	UCLA	OPP
SCORING	323	439
Points Per Game	23.1	31.4
FIRST DOWNS	261	31.4
Rushing	119	138
Passing	119	150
Penalty	23	23
RUSHING YARDAGE	2,497	2,668
Yards gained rushing	2,477	2,886
Yards lost rushing	344	2,000
Rushing Attempts	552	518
Average Per Rush	4.5	5.2
Average Per Game	178.4	190.6
TDs Rushing	23	26
PASSING YARDAGE	2,776	3,172
Att-Comp-Int	193-346-9	298-471-14
Average Per Pass	8.0	6.7
Average Per Catch	14.4	10.6
Average Per Game	198.3	226.6
TDs Passing	18	28
TOTAL OFFENSE	5,273	5,840
Total Plays	898	989
Average Per Play	5.9	5.9
Average Per Game	376.6	417.1
KICK RETURNS: #-YARDS	63-1,317	38-914
PUNT RETURNS: #-YARDS	16-49	31-283
INT RETURNS: #-YARDS	14-140	9-155
KICK RETURN AVERAGE	20.9	24.1
PUNT RETURN AVERAGE	3.1	9.3
INT RETURN AVERAGE	10.0	17.2
FUMBLES-LOST	32-17	15-7
PENALTIES-YARDS	92-826	80-762
Average Per Game	59.0	54.4
PUNTS-YARDS	64-2,838	49-2,237
Average Per Punt	44.3	45.7
Net punt average	38.7	41.8
TIME OF POSSESSION/GAME	29:37	30:23
3RD-DOWN CONVERSIONS	65/179	96/202
3rd-Down Pct	36%	48%
4TH-DOWN CONVERSIONS	10/23	15/28
4th-Down Pct	43%	54%
SACKS BY-YARDS	14-82	29-159
MISC YARDS	0	0
TOUCHDOWNS SCORED	42	57
FIELD GOALS-ATTEMPTS	11-17	14-196
ON-SIDE KICKS	0-4	0-0
RED-ZONE SCORES	43-57 75%	47-53 89%
RED-ZONE TOUCHDOWNS	35-57 61%	35-53 66%
PAT-ATTEMPTS	34-39 87%	53-55 96%
ATTENDANCE	339,861	370,443
Games/Avg Per Game	6/56,644	7/52,920
Neutral Site Games	0/0	1/29,878

## INDIVIDUAL STATISTICS RUSHING

	ATT	YG	YL	NYG	AVG	TDs	LG	
Johnathan Franklin-r	b166	1,003	27	976	5.9	5	40	
Derrick Coleman-rb	152	794	29	765	5.0	11	42	
Kevin Prince-qb	120	619	195	424	3.5	1	32	
Richard Brehaut-qb	44	203	34	169	3.8	2	21	
Malcolm Jones-rb	25	103	0	103	4.I	1	9	
Jordon James-fback	20	68	14	54	2.7	I	14	
Josh Smith-wr	5	26	0	26	5.2	I.	7	
Anthony Barr-fback	9	25	0	25	2.8	I	10	
Team	11	0	45	-45	-4. I	0	-5.6	
Total	552	2,841	344	2,497	4.5	23	42	
Opponents	518	2,886	218	2,668	5.2	26	73	

## PASSING

	ATT	COMP	INT	РСТ	YDs	TDs	LG	EFF.
Kevin Prince-qb	224	126	8	56.2	1,828	12	76	135.34
Richard Brehaut-	qb   2	67	I.	55.4	948	6	62	135.4
Josh Smith-wr	Ì I	0	0	0.0	0	0	0	0.0
Total	246	193	9	55.8	2,776	18	76	135.14
Opponents	471	298	14	63.3	3,172	28	60	
(Sacks: UCLA 14-82; Prince - 25-143 Brehaut - 4-16 Opponents - 29-159)								

## RECEIVING

	G	NO	YDs	AVG	TDs	LG	
Nelson Rosario-wr	14	64	1,161	18.1	5	76	
Joseph Fauria-te	14	39	481	12.3	6	32	
Taylor Embree-wr	13	20	228	11.4	2	25	
Shaquelle Evans-wr	13	19	309	16.3	2	56	
Josh Smith-wr	14	11	243	22.1	I	62	
Ricky Marvray-wr	13	10	57	5.7	0	11	
Johnathan Franklin-rb	14	9	74	8.2	I	24	
Jordon James-fback	14	7	122	17.4	0	40	
Derrick Coleman-rb	14	5	24	4.8	0	8	
Randall Carroll-wr	11	3	34	11.3	0	14	
Anthony Barr-fback	12	3	16	5.3	I	11	
Jerry Rice, Jrwr	2	2	17	8.5	0	10	
Cory Harkey-te	14	I.	10	10.0	0	10	
Total	14	193	2,276	14.4	18	76	
Opponents	14	298	3,172	10.6	28	60	

## SCORE BY QUARTERS

	1	2	3	4	от	Tot
UCLA	58	103	57	105	0	323
Opponents	100	145	120	74	0	439

## 2011 RESULTS (6-8, 5-4 Pac-12 South Champion)

Date	Score	Site	Attendance
Sept. 3	Houston 38, UCLA 34	Houston,TX	31,144
Sept. 10	UCLA 27, San Jose State 17	Rose Bowl	42,685
Sept. 17	Texas 49, UCLA 20	Rose Bowl	54,583
Sept. 24	UCLA 27, Oregon State 19	Corvallis, OR	44,352
Oct. I	Stanford 45, UCLA 19	Palo Alto, CA	50,360
Oct. 8	UCLA 28, Washington State 25	Rose Bowl	64,217
Oct. 20	Arizona 48, UCLA 12	Tucson, AZ	46,565
Oct. 29	UCLA 31, Cal 14	Rose Bowl	55,604
Nov. 5	UCLA 29, Arizona State 28	Rose Bowl	65,438
Nov. 12	Utah 31, UCLA 6	Salt Lake City,	UT 45,039
Nov. 19	UCLA 45, Colorado 6	Rose Bowl	57,334
Nov. 26	USC 50, UCLA 0	Los Angeles, C.	A 93,607
Dec. 2	Oregon 49, UCLA 31 (Pac-12 Champ.)	Eugene, OR	59,376
Dec. 31	Illinois 20, UCLA 14 (Kraft Fight Hunger Bowl)	San Francisco,	CA 29,878



# **2011 STATISTICS/RESULTS**

## SCORING

1	ΓDs	FG-A	XP-A	2XP	DXP	SAF	PTS
Derrick Coleman-rb	11	-	-	-	-	-	66
Tyler Gonzalez-pk	-	7-11	21-22	-	-	-	42
Johnathan Franklin-rb	6	-	-	-	-	-	36
Joseph Fauria-te	6	-	-	-	-	-	36
Nelson Rosario-wr	5	-	-	1	-	-	32
Kip Smith-pk	-	2-3	7-8	-	-	-	13
Anthony Barr-fbck	2	-	-	-	-	-	12
Shaq Evans-wr	2	-	-	-	-	-	12
Taylor Embree-wr	2	-	-	-	-	-	12
Jeff Locke-pk	-	2-3	6-9	-	-	-	12
Josh Smith-wr	2	-	-	-	-	-	12
Richard Brehaut-qb	2	-	-	-	-	-	12
Jordon James-fbck	1	-	-	-	-	-	6
Patrick Larimore-lb	1	-	-	-	-	-	6
Malcolm Jones-rb	I.	-	-	-	-	-	6
Kevin Prince-qb	1	-	-	-	-	-	6
Glenn Love-Ib	-	-	-	-	-	I	2
Total	42	11-17	34-39	1	-	I	323
Opponents	57	14-19	53-55	1	-	0	439

## **FIELD GOALS**

Kip Smith: at Houston: 32NG; San Jose St. 38G, 20G

Jeff Locke: Texas: 51G, 49G; at Oregon State: 39NG

Tyler Gonzalez: <u>at Stanford:</u> n/a; <u>Washington State</u>: n/a; <u>at Arizona</u>: 39NG, 42G; <u>Cal:</u> 32G; <u>Arizona State</u>: 43G; <u>at Utah</u>: 30G, 47NG, 35G; <u>Colorado</u>: 25NG, 22G; <u>at USC</u> n/a; <u>at Oregon</u>: 44G; <u>Illinois(bowl</u>): 34NG.

Numbers indicate field goal attempt length in yards.

G = Field Goal Made NG = Field Goal Not Made

Kip Smith FGM-FGA	Pct	01-19	20-29	30-39	40-49	50+	Lg	Blk
2-3	66.7	0-0	1-1	1-2	0-0	0-0	38	0
Jeff Locke								
FGM-FGA	Pct	01-19	20-29	30-39	40-49	50+	Lg	Blk
2-3	66.7	0-0	0-0	0-I	1-1	1-1	51	I
Tyler Gonzalez								

30-39

3-5

40-49

3-4

50+

0-0

Blk

0

Lg

44

ALL-P	URPOS	EYARDS

.636 0-0

01-19

20-29

1-2

FGM-FGA Pct

7-11

	G	RUSH	RECV	PR	KR	INT	тот	
Josh Smith-wr	124	26	243	0	1,132	0	1,401	
Nelson Rosario-wr	14	0	1,161	0	0	0	1,161	
Johnathan Franklin-rb	14	976	74	0	0	0	1,050	
Derrick Coleman-rb	14	765	24	0	73	0	862	
Joseph Fauria-te	14	0	481	0	0	0	481	
Kevin Prince-qb	11	424	0	0	0	0	424	
Shaq Evans-wr	13	0	309	0	0	0	309	
Taylor Embree-wr	13	0	228	57	0	0	285	
Jordon James-fbck	14	54	122	4	56	0	236	
Richard Brehaut-qb	7	169	0	0	0	0	169	
Malcolm Jones-rb	12	103	0	0	0	0	103	
Ricky Marvray-wr	13	0	57	0	34	0	91	
Anthony Barr-fbck	12	25	16	0	0	0	41	
Patrick Larimore-lb	13	0	0	0	0	35	35	
Randall Carroll-wr/db	12	0	34	0	0	0	34	
Tevin McDonald-db	14	0	0	0	0	30	30	
Sean Westgate-Ib	11	0	0	0	0	28	28	
Andrew Abbott-db	13	0	0	-12	0	37	25	
Phillip Ruhl-Ib	12	0	0	0	18	0	18	
Jerry Rice, Jrwr	2	0	17	0	0	0	17	
Jordan Zumwalt-Ib	13	0	0	0	0	10	10	
Cory Harkey-te	14	0	10	0	0	0	10	
Ryan Medina-dl	14	0	0	0	4	0	4	
Team	8	-45	0	0	0	0	-45	
Total	14	2,497	2,776	49	1,317	140	6,779	
Opponents	14	2,668	3,172	283	914	155	7,192	

## PUNTING

	NO	YDs	AVG	Lg	120	BLKD
Jeff Locke	64	2,838	44.3	70	26	0
Total	64	2,838	44.3	70	26	0
Opponents	49	2,237	45.7	64	14	0

## **PUNT RETURNS**

	NO	YDs	AVG	TDs	LG
Taylor Embree-wr	12	57	4.8	0	20
Jordon James-fback	2	4	2.0	0	3
Shaquelle Evans-wr	I	0	0.0	0	0
Andrew Abbott-db	1	-12	-12.0	0	0
Total	16	49	3.1	0	20
Opponents	31	283	9.1	1	85

## **KICKOFF RETURNS**

	NO	YDs	AVG	TDs	LG	
Josh Smith-wr	49	1,123	23.I	0	78	
Derrick Coleman-rb	5	73	14.6	0	20	
Jordon James-fback	3	56	18.7	0	22	
Phillip Ruhl-Ib	3	18	6.0	0	15	
Ricky Marvray-wr	2	34	17.0	0	30	
Ryan Medina-dl	I	4	4.0	0	4	
Total	63	1,317	20.9	0	78	
Opponents	38	914	24.1	0	55	

## **INTERCEPTION RETURNS**

	NO	YDs	AVG	TDs	LG
Andrew Abbott-db	4	37	9.2	0	28
Sean Westgate-lb	3	28	9.3	0	24
Tevin McDonald-db	3	30	10.0	0	15
Patrick Larimore-lb	I	35	35.0	I	35
Jordan Zumwalt-Ib	I.	10	10.0	0	0
Aaron Hester-db	1	0	0.0	0	0
Sheldon Price-db	I	0	0.0	0	0
Total	14	140	10.0	I	35
Opponents	9	155	17.2	2	67

## **TOTAL OFFENSE**

	G	PLAYS	RUSH	PASS	TOTAL	AVG/G
Kevin Prince-qb	П	344	424	1,828	2,252	204.7
Richard Brehaut-qb	7	165	169	948	1,117	159.6
Johnathan Franklin-rb	14	166	976	0	976	69.7
Derrick Coleman-rb	14	152	765	0	765	54.6
Malcolm Jones-rb	12	25	103	0	103	9.4
Jordon James-fback	14	20	54	0	54	3.9
Josh Smith-wr	14	6	26	0	26	2.0
Anthony Barr-fback	12	9	25	0	25	2.3
Team	8	11	-45	0	-45	-5.6
Total	14	898	2,497	2,776	5,273	376.6
Opponents	14	989	2,668	3,172	5,840	417.1

# **2011 STATISTICS/RESULTS**

					TFL/	Sks/							
Player	G	UT	AT	TT	Yds	Yds	INT	PB	QBH	FR	FF	BK	SAF 6
Patrick Larimore-Ib	13	50	31	81	2.0-9	1.0-6	1-35	4	-	1-0	1	-	-
Eric Kendricks-lb	14	52	25	77	4.5-16	2.0-9	-	3	2	-	-	-	- COCH
Jordan Zumwalt-Ib	13	38	22	60	6.0-12	-	1-10	1	1	-	-	-	
Aaron Hester-db	14	41	16	57	2.0-4	-	1-0	7	-	-	-	-	
Tevin McDonald-db	14	43	13	56	4.5-14	-	3-30	9	-	-	1	-	
Dalton Hilliard-db	14	32	18	50	1.0-2	-	-	1	-	-	-	-	-
Sheldon Price-db	12	40	7	47	1.0-4	-	-	1-0	7	-	-	2	-
Sean Westgate-lb	11	21	25	46	1.5-2	-	3-28	-	-	-	-	-	
Andrew Abbott-db	13	37	7	44	2.0-13	-	4-37	3	-	-	-	-	
Datone Jones-dl	14	23	18	41	6.5-16	3.0-7	-	2	-	-	-	-	
Glenn Love-lb	11	23	16	39	4.5-25	1.0-15	-	-	-	-	1	-	1
Dietrich Riley-db	8	23	13	36	2.0-3	-	-	3	-	1-0	1	-	-
Donovan Carter-dl	14	16	20	36	3.5-9	-	-	-	-	1-0	-	-	-
Stan McKay-db	13	20	12	32	0.5-2	-	-	2	-	-	-	-	
Damien Holmes-dl	14	20	12	32	6.0-11	1.0-2	-	2	1	-	-	-	
Tony Dye-db	5	10	13	23	0.5-0	-	-	-	-	-	-	-	
Cassius Marsh-dl	12	13	9	22	4.0-18	2.0-15	-	-	-	-	-	-	-
Alex Mascarenas-db	4	12	9	21	-	-	-	2	-	-	-	-	-
Owamagbe Odighizuwa	a-dl14	14	7	21	3.0-5	-	-	-	-	-	-	1	-
Keenan Graham-dl	14	12	8	20	2.5-16	1.0-7	-	-	1	1-5	-	-	-
luta Tepa-dl	13	12	7	19	4.5-16	1.0-6	-	-	-	1-0	-	-	-
Nate Chandler-dl	14	11	5	16	2.5-14	1.0-9	-	1	-	-	-	-	
Justin Edison-dl	12	4	5	9	0.5-1	-	-	-	-	-	-	-	
Isaiah Bowens-Ib	12	6	3	9	-	-	-	-	-	2-0	-	-	- PATRICK LARIMORE
Seali'i Epenesa-dl	8	6	1	7	1.0-3	-	-	-	-	-	-	-	- 200
Derrick Coleman-rb	14	6	1	7	-	-	-	-	-	-	-	-	- 🔊
Johnathan Franklin-rb	14	4	2	6	-	-	-	-	-	-	-	-	-
Brandon Sermons-db	12	2	3	5	-	-	-	-	-	-	-	-	-
David Allen-lb	11	4	1	5	-	-	-	-	-	-	-	-	
Jamie Graham-db	2	1	2	3	-	-	-	-	-	-	-	-	
Team	8	3	-	3	3.0-12	1.0-6	-	-	-	-	-	-	ERIC KENDRICKS
Aramide Olaniyan-lb	13	2	-	2	1.0-4	-	-	-	-	-	-	-	
Shaquelle Evans-wr	13	2	-	2	-	-	-	-	-	-	-	-	-
Randall Carroll-wr/db	12	2	-	2	-	-	-	-	-	-	-	-	-
Todd Golper-Ib	12	1	1	2	-	-	-	-	-	-	-	-	-
Jeff Locke-p/ko	14	-	1	1	-	-	-	-	-	-	-	-	
Ricky Marvray-wr	13	-	1	1	-	-	-	-	-	-	-	-	
Nelson Rosario-wr	14	1	-	1	-	-	-	-	-	-	-	-	
Librado Barocio-db	5	1	-	1	-	-	-	-	-	-	-	-	-
Malcolm Jones-rb	12	1	-	1	-	-	-	-	-	-	-	-	
Jared Koster-Ib	3	-	1	1	-	-	-	-	-	-	-	-	-
Total	14	610	336	946	70-231	14-82	14-140	47	5	7-5	7	1	
Opponents	14	555	342	891	81-286	29-159	9-155	55	9	17-4	18	3	-

UT—Unassisted Tackle; AT—Tackle Assist; TT—Total Tackles; TFL—Tackles for Loss; Sks—Sacks; FF—Fumbles Forced; FR—Fumbles Recovered; BK—Blocked Kicks; PB—Passes Broken Up; Int—Interceptions

# GAME-BY-GAME TEAM STATISTICS

	1 Jeans				<b>9</b> 2	
		UCLA Offense			UCLA Defense	
	Rushing	Passing	Total Offense	Rushing	Passing	Total Offense
Game	TC-YDS-TD	PA-PC-I-YDS-TD	Plays-YDS-TD	TC-YDS-TD	PA-PC-I-YDS-TD	Plays-YDS-TD
HOUSTON	42-232-3	20-29-0-322-2	71-554-5	31-159-3	30-40-0-310-2	71-469-5
SAN JOSE STATE	42-272-2	12-23-0-145-1	65-417-3	29-202-2	16-34-2-115-0	63-317-2
TEXAS	34-141-2	11-26-3-176-0	60-317-2	50-284-4	16-20-0-204-3	70-488-7
OREGON STATE	49-211-3	7-12-0-146-1	61-357-4	29-88-0	24-40-1-287-1	69-375-I
STANFORD	29-141-1	18-33-0-202	62-343-3	41-202-3	24-28-0-240-3	69-442-6
WASHINGTON STATE	35-170-2	12-20-1-201-2	55-371-4	40-154-0	28-40-1-235-2	80-389-2
ARIZONA	25-37-0	17-35-0-286-1	60-323-I	46-254-3	28-44-1-319-3	90-573-5
CAL	52-294-4	9-18-0-92-0	70-386-4	33-134-2	14-30-4-199-0	63-333-2
ARIZONA STATE	48-220-3	- 7-0- 96-	65-416-4	38-201-2	22-39-0-264-2	77-465-4
UTAH	43-149-0	12-24-2-146-0	67-295-0	41-224-2	5-13-0-67-1	54-291-3
COLORADO	44-328-2	15-19-0-225-4	63-553-6	28-87-0	17-32-3-142-1	60-229-1
USC	36-124-0	21-33-1-261-0	69-385-0	19-149-1	35-42-0-423-6	61-572-7
OREGON	43-160-1	14-28-1-177-2	71-337-3	50-352-4	20-36-1-219-3	86-571-7
ILLINOIS	30-18-0	14-29-1-201-2	59-219-2	43-178-0	19-33-1-148-1	76-326-1

# **2011 GAME-BY-GAME STATISTICS**

Passing	Brehaut	Crissman	Prince
Game	PA-PC-I-Yds-TD	PA-PC-I-Yds-TD	PA-PC-I-Yds-TD
Houston	26-17-0-264-2	DNP	3-3-0-58-0
San Jose State	23-12-0-145-1	DNP	DNP
Texas	19-8-0-150-0	DNP	7-3-3-26-0
Oregon State	-7-0- 46-	DNP	DNP
Stanford	33-18-0-202-2	DNP	DNP
Washington State	4-1-0-28-0	DNP	13-8-1-173-2
Arizona	Inj-DNP	DNP	35-17-0-286-1
Cal	Inj-DNP	DNP	18-9-0-92-0
Arizona State	Inj-DNP	DNP	17-11-0-196-1
Utah	Inj-DNP	DNP	24-12-2-146-0
Colorado	DNP	0-0-0-0	19-15-0-225-4
USC	DNP	DNP	33-21-1-261-0
Oregon	2-1-1-13-0	DNP	26-13-0-164-2
Illinois	DNP	DNP	29-14-1-201-2

Rushing	Barr	Brehaut	Coleman	Franklin	James	M. Jones	Prince
Game	TC-Yds-TD						
Houston	0-0-0	3-87-	7-17-1	16-128-1	2-1-0	1-6-0	2-8-0
San Jose State	2-12-0	7-44-0	14-135-1	16-81-1	I-0-0	0-0-0	DNP
Texas	1-2-0	6-(-1)-0	7-47-2	15-58-0	1-3-0	0-0-0	3-26-0
Oregon State	- -	8-10-1	20-100-0	6-36-0	3-29-1	9-38-0	DNP
Stanford	Inj-DNP	8-18-0	4-4-0	12-96-0	3-9-0	1-7-0	DNP
Washington State	Inj-DNP	2-11-0	11-27-2	12-110-0	3-(-4)-0	0-0-0	4-25-0
Arizona	Inj-DNP	Inj-DNP	5-13-0	6-11-0	I-0-0	0-0-0	3- 3-0
Cal	0-0-0	Inj-DNP	16-80-3	3-45-	1-2-0	0-0-0	19-163-0
Arizona State	0-0-0	Inj-DNP	17-119-2	3-4 -	I-0-0	0-0-0	15-61-0
Utah	2-7-0	Inj-DNP	12-43-0	17-89-0	0-0-0	0-0-0	12-10-0
Colorado	1-0-0	DNP	11-54-0	15-162-1	2-15-0	5-13-1	10-84-0
USC	1-1-0	DNP	3-4-0	8-55-0	0-0-0	7-30-0	17-34-0
Oregon	1-2-0	0-0-0	16-83-0	9-35-0	0-0-0	2-9-0	5-3 -
Illinois	0-0-0	DNP	9-39-0	8-29-0	2-(-6)-0	0-0-0	10-(-31)-0

Receiving	Barr	Carroll	Coleman	Embree	Evans	Fauria	Franklin
Game	PC-Yds-TD						
Houston	-  -	0-0-0	I-7-0	5-60-0	1-19-0	6-110-1	2-17-0
San Jose State	0-0-0	0-0-0	0-0-0	2-23-0	3-32-0	- 4-	2-2-0
Texas	0-0-0	1-13-0	0-0-0	0-0-0	1-16-0	2-29-0	I-6-0
Oregon State	0-0-0	0-0-0	0-0-0	1-22-1	0-0-0	0-0-0	0-0-0
Stanford	Inj-DNP	0-0-0	0-0-0	1-8-0	2-26-0	3-43-2	1-7-0
Washington State	Inj-DNP	2-21-0	0-0-0	1-8-0	-7-	0-0-0	0-0-0
Arizona	Inj-DNP	0-0-0	0-0-0	0-0-0	3-64-0	3-20-0	2-40-1
Cal	0-0-0	DNP	0-0-0	DNP	DNP	1-15-0	0-0-0
Arizona State	1-3-0	0-0-0	0-0-0	2-16-0	1-14-0	2-12-0	0-0-0
Utah	0-0-0	0-0-0	0-0-0	1-15-0	3-35-0	4-64-0	0-0-0
Colorado	0-0-0	0-0-0	0-0-0	2-13-0	1-54-1	5-49-2	0-0-0
USC	0-0-0	0-0-0	2-6-0	3-29-0	2-13-0	3-39-0	1-2-0
Oregon	1-2-0	0-0-0	1-6-0	1-18-0	0-0-0	4-50-0	0-0-0
Illinois	0-0-0	0-0-0	1-5-0	1-16-1	1-29-0	5-36-0	0-0-0

Game	Harkey PC-Yds-TD	James PC-Yds-TD	Marvray PC-Yds-TD	Rice, Jr. PC-Yds-TD	Rosario PC-Yds-TD	Smith PC-Yds-TD
Houston	0-0-0	0-0-0	1-11-0	DNP	3-87-0	0-0-0
San Jose State	0-0-0	0-0-0	0-0-0	DNP	4-74-0	0-0-0
Texas	0-0-0	I-40-0	I-4-0	DNP	4-68-0	0-0-0
Oregon State	0-0-0	0-0-0	0-0-0	DNP	4-48-0	2-76-0
Stanford	1-10-0	1-21-0	I-4-0	DNP	8-83-0	0-0-0
Washington State	0-0-0	2-16-0	1-9-0	DNP	3-120-0	2-20-1
Arizona	0-0-0	1-9-0	2-13	DNP	4-78-0	2-62-0
Cal	0-0-0	0-0-0	DNP	2-17-0	5-56-0	1-4-0
Arizona State	0-0-0	0-0-0	0-0-0	0-0-0	5-151-1	0-0-0
Utah	0-0-0	0-0-0	2-9-0	DNP	2-23-0	0-0-0
Colorado	0-0-0	I-7-0	0-0-0	DNP	6-102-1	0-0-0
USC	0-0-0	1-29-0	1-4-0	DNP	7-118-0	1-21-0
Oregon	0-0-0	0-0-0	1-3-0	DNP	6-98-2	0-0-0
Illinois	0-0-0	0-0-0	0-0-0	DNP	3-55-1	3-60-0

# **2011 GAME-BY-GAME STATISTICS**

Defense	Abbott	Allen	Barocio	Bowens	Carroll	Carter	Chandler
Game	PT-AT-TT-TFL	PT-AT-TT-TFL	PT-AT-TT-TFL	PT-AT-TT-TFL	PT-AT-TT-TFL	PT-AT-TT-TFL	PT-AT-TT-TFL
Houston	1-0-1-0.0	0-0-0-0.0	DNP	0-0-0-0.0	DNP	1-1-2-0.0	0-0-0-0.0
San Jose State	1-1-2-0.0	0-0-0-0.0	DNP	0-1-1-0.0	0-0-0-0.0	0-0-0-0.0	1-1-2-0.0
Texas	1-1-2-0.0 Inj-DNP	0-0-0-0.0 0-0-0-0.0	DNP DNP	0-0-0-0.0 0-0-0-0.0	0-0-0-0.0 0-0-0-0.0	1-2-3-0.0 0-2-2-0.0	1-0-1-0.0
Oregon State Stanford	4-1-5-0.0	1-0-1-0.0	0-0-0-0.0	0-0-0-0.0	0-0-0-0.0	2-3-5-0.0	0-1-1-0.0
Washington State	3-0-3-0.0	Inj-DNP	0-0-0-0.0	0-0-0-0.0	0-0-0-0.0	5-1-6-0.0	2-1-3-1.0
Arizona	4-0-4-0.0	Inj-DNP	DNP	3-0-3-0.0	0-0-0-0.0	1-3-4-0.0	1-0-1-0.0
Cal	2-0-2-1.0	Inj-DNP	0-0-0-0.0	1-0-1-0.0	DNP	0-1-1-0.0	0-0-0-0.0
Arizona State	5-1-6-1.0	1-0-1-0.0	DNP	1-0-1-0.0	1-0-1-0.0	2-1-3-0.0	2-0-2-1.0
Utah	2-0-2-0.0	1-1-2-0.0	DNP	0-0-0-0.0	0-0-0-0.0	1-4-5-1.0	0-0-0-0.0
Colorado	3-2-5-0.0	1-0-1-0.0	1-0-1-0.0	Inj-DNP	0-0-0-0.0	1-0-1-1.0	3-0-3-0.0
USC	5-1-6-0.0	0-0-0-0.0	DNP	1-1-2-0.0	0-0-0-0.0	0-1-1-0.5	0-1-1-0.5
Oregon	3-0-3-0.0 3-0-3-0.0	0-0-0-0.0 0-0-0-0.0	DNP 0-0-0-0.0	0-1-1-0.0 DNP	1-0-1-0.0 0-0-0-0.0	2-1-3-1.0 0-0-0-0.0	0-0-0-0.0
Illinois							
~	Dye	Edison	Epenesa	Golper	J. Graham	K. Graham	Hester
Game	PT-AT-TT-TFL	PT-AT-TT-TFL	PT-AT-TT-TFL	PT-AT-TT-TFL	PT-AT-TT-TFL	PT-AT-TT-TFL	PT-AT-TT-TFL
Houston	5-5-10-0.0	0-1-1-0.0	DNP	Inj-DNP 0-0-0-0.0	Inj-DNP Inj-DNP	0-0-0-0.0	2-3-5-0.0
San Jose State Texas	2-1-3-0.0 2-4-6-0.5	2-0-2-0.0	DNP DNP	0-0-0-0.0	Inj-DNP	0-0-0.0	2-1-3-0.0 3-1-4-0.0
Oregon State	Inj-DNP	0-0-0-0.0	0-1-1-0.0	0-0-0-0.0	Inj-DNP	0-0-0-0.0	7-4-11-0.0
Stanford	Inj-DNP	0-1-1-0.0	3-0-3-0.0	Inj-DNP	1-2-2-0.0	0-0-0-0.0	4-0-4-0.0
Washington State	Inj-DNP	Inj-DNP	2-0-2-1.0	0-0-0-0.0	0-1-1-0.0	1-0-1-0.0	7-2-9-1.0
Arizona	Inj-DNP	1-0-1-0.0	1-0-1-0.0	0-0-0-0.0	Inj-DNP	0-1-1-0.5	5-1-6-1.0
Cal	Inj-DNP	0-0-0-0.0	0-0-0.0	0-0-0-0.0	Inj-DNP	2-1-3-1.0	1-0-1-0.0
Arizona State	Inj-DNP	0-0-0-0.0	0-0-0.0	0-0-0-0.0	Inj-DNP	0-0-0-0.0	4-0-4-0.0
Utah	Inj-DNP	0-0-0-0.0	0-0-0-0.0	0-0-0-0.0	Inj-DNP	0-0-0-0.0	0-2-2-0.0
Colorado	1-1-2-0.0	0-0-0-0.0	DNP	0-0-0-0.0	Inj-DNP	4-0-4-1.0	1-0-1-0.0
USC	0-2-2-0.0	0-0-0-0.0 DNP	DNP DNP	<u> </u>	Inj-DNP Inj-DNP	0-2-2-0.0	2-1-3-0.0
Oregon Illinois	Inj-DNP Inj-DNP	0-3-3-0.5	0-0-0-0.0	0-0-0-0.0	Inj-DNP	4-2-6-0.0	0-0-0-0.0 3-1-4-0.0
minois	•				'		
<b>C</b>	Hilliard	Holmes	D. Jones	Kendricks	Koster	Larimore	Love
Game Houston	PT-AT-TT-TFL 2-1-3-0.0	PT-AT-TT-TFL  -2-3- .5	PT-AT-TT-TFL  - -2-0.0	PT-AT-TT-TFL 1-1-2-0.0	PT-AT-TT-TFL 0-1-1-0.0	PT-AT-TT-TFL 2-7-9-0.0	PT-AT-TT-TFL
San Jose State	1-1-2-0.5	0-0-0-0.0	2-1-3-0.0	5-2-7-1.0	0-0-0-0.0	3-0-3-0.0	<u> </u>
Texas	1-2-3-0.0	4-1-5-0.0	1-0-1-1.0	4-0-4-0.0	Inj-DNP	7-2-9-0.0	1-0-1-0.0
Oregon State	2-2-4-0.0	0-2-2-0.0	0-0-0-0.0	3-4-7-0.0	Inj-DNP	4-2-6-1.0	1-1-2-1.0
Stanford	0-0-0-0.0	2-1-3-0.0	0-0-0-0.0	3-3-6-0.0	0-0-0.0	8-3-11-0.0	Inj-DNP
Washington State	6-3-9-0.0	1-0-1-1.0	4-0-4-1.0	5-3-8-1.0	Inj-DNP	3-3-6-0.0	Inj-DNP
Arizona	1-0-1-0.0	0-0-0.0	2-3-5-0.5	2-2-4-0.0	Inj-DNP	0-2-2-0.0	4-0-4-1.0
Cal	1-0-1-0.0	1-0-1-0.0	3-3-6-2.0	5-0-5-1.0	Inj-DNP	2-1-3-0.0	3-0-3-0.0
Arizona State	7-2-9-0.0	3-0-3-0.0	3-1-3-0.0	3-0-3-0.0	Inj-DNP	7-1-8-0.0	0-0-0-0.0
Utah Colorado	2-4-6-0.0	<u>2-4-6-1.5</u> 2-1-3-1.5	0-3-3-0.0	1-2-3-0.0 5-0-5-1.0	Inj-DNP Inj-DNP	2-4-6-0.0	4-7-11-0.0
USC	3-0-3-0.0	0-1-1-0.0	3-0-3-1.0	4-3-7-0.0	Inj-DNP	<u>3-1-4-0.0</u> 5-3-8-1.0	0-1-1-0.0
Oregon	0-0-0-0.0	2-0-2-0.0	3-3-6-1.0	4-1-5-0.0	Inj-DNP	4-2-6-0.0	3-3-6-0.5
Illinois	5-2-7-0.0	2-0-2-1.0	1-1-2-0.0	7-3-10-0.5	Inj-DNP	Inj-DNP	5-3-8-2.0
	Marsh	Mascarenas	McDonald	МсКау	Odighizuwa	Olaniyan	S. Price
Game	PT-AT-TT-TFL	PT-AT-TT-TFL	PT-AT-TT-TFL	PT-AT-TT-TFL	PT-AT-TT-TFL	PT-AT-TT-TFL	PT-AT-TT-TFL
Houston	2-2-4-1.0	3-6-9-0.0	0-3-3-0.0	DNP	1-2-3-0.0	DNP	3-0-3-0.0
San Jose State	1-1-2-0.0	3-1-4-0.0	0-0-0-0.0	0-0-0-0.0	0-1-1-0.0	0-0-0-0.0	4-1-5-0.0
Texas	2-1-3-1.5	2-0-2-0.0	0-0-0-0.0	0-0-0-0.0	2-2-4-0.0	0-0-0-0.0	6-0-6-0.0
Oregon State	1-1-2-0.0	4-2-6-0.0	3-2-5-0.5	0-0-0-0.0	1-0-1-1.0	0-0-0-0.0	1-2-3-0.0
Stanford	2-0-2-0.0	Inj-DNP	4-1-5-0.0	1-3-4-0.0	0-1-1-0.0	0-0-0-0.0	Inj-DNP
Washington State	2-0-2-0.0	Inj-DNP	6-1-7-1.0	0-2-2-0.0	1-0-1-0.0	0-0-0-0.0	Inj-DNP
Arizona	I-I-2-I.0 DNP	Inj-DNP Inj-DNP	5-0-5-0.0 3-0-3-0.0	4-1-5-0.0 5-1-6-0.0	3-0-3-0.0 0-0-0-0.0	0-0-0-0.0	4-1-5-0.0
Cal Arizona State	DNP	Inj-DNP	9-2-11-0.0	0-0-0-0.0	0-0-0-0.0	0-0-0-0.0	2-0-2-0.0 4-0-4-0.0
Utah	0-0-0-0.0	Inj-DNP	1-1-2-0.0	1-1-2-0.0	0-0-0-0.0	0-0-0-0.0	0-2-2-0.0
Colorado	1-0-1-0.0	Inj-DNP	0-0-0-0.0	0-0-0-0.0	2-0-2-0.0	1-0-1-0.0	1-0-1-0.0
USC	1-0-1-0.0	Inj-DNP	1-1-2-0.0	3-2-5-0.5	0-0-0-0.0	0-0-0-0.0	7-1-8-0.0
Oregon	0-3-3-0.5	Inj-DNP	7-2-9-1.0	6-0-6-0.0	1-0-1-0.0	0-0-0-0.0	4-0-4-0.0
Illinois	0-0-0-0.0	Inj-DNP	4-0-4-2.0	0-2-2-0.0	3-1-4-2.0	0-0-0-0.0	4-0-4-1.0
	Riley	Sermons	Тера	Westgate	J. Zumwalt		
Game	PT-AT-TT-TFL	PT-AT-TT-TFL	PT-AT-TT-TFL	PT-AT-TT-TFL	PT-AT-TT-TFL		
Houston	0-2-2-0.0	DNP	0-1-1-0.0	2-7-9-0.5	2-3-5-1.0		
San Jose State	3-0-3-0.0	0-0-0-0.0	0-2-2-0.5	2-1-3-0.0	5-0-5-0.0		
Texas Oregon State	2-2-4-0.0	DNP	1-0-1-0.0 2-0-2-1.0	1-2-3-0.0 3-2-5-0.0	3-5-8-0.0		
Stanford	3-1-4-0.0	0-0-0-0.0	1-0-1-0.0	2-2-4-0.0	3-1-4-1.5 6-3-9-1.0		
Washington State	2-2-4-0.0	0-0-0-0.0	2-0-2-0.0	1-0-1-0.0	0-1-1-0.0		
Arizona	8-0-8-2.0	0-0-0-0.0	0-2-2-0.0	1-1-2-0.0	2-0-2-0.0		
Cal	4-1-5-0.0	0-1-1-0.0	0-0-0-0.0	0-0-0-0.0	3-0-3-0.0		
Arizona State	Inj-DNP	1-0-1-0.0	DNP	3-2-5-0.5	0-0-0-0.0		
Utah Calana da	Inj-DNP	0-1-1-0.0	1-1-2-1.0	3-7-10-0.5	Inj-DNP		
Colorado USC.	Inj-DNP Inj-DNP	0-0-0-0.0	3-0-3-1.0 0-1-1-0.0	3-1-4-0.0 Inj-DNP	0-1-1-0.0		
Oregon	Inj-DNP	0-0-0-0.0	2-0-2-1.0	Inj-DNP	5-3-8-0.0		
	Inj-DNP	1-1-2-0.0	0-0-0-0.0	Inj-DNP	8-2-10-2.0		
Illinois		1-1-2-0.0	0-0-0-0.0		V L IV L.V		

# **2011 STARTERS**

OFFENSE	SE	WТ	WG	с	SG	ST	TE	QB	F	тв	FL
	52				30	51		QB			
Houston	Rosario	Sheller	Capella	Maiava	Ward	Harris	Harkey	Prince	Barr	Franklin	Fauria**
San Jose St.	Rosario	Sheller	Ward	Capella	Cid	Harris	Harkey	Brehaut	James	Franklin	Evans
Texas	Rosario	Baca	Sheller	Maiava	Capella	Harris	Harkey	Prince	Fauria**	Franklin	Evans
Oregon St.	Rosario	Baca	Capella	Maiava	Ward	Harris	Harkey	Brehaut	James	Franklin	Fauria**
Stanford	Rosario	Baca	Capella	Maiava	Ward	Harris	Harkey	Brehaut	Fauria**	Franklin	Carroll
Washington St.	Rosario	Baca	Capella	Maiava	Cid	Harris	Harkey	Brehaut	Fauria**	Franklin	Carroll
Arizona	Rosario	Baca	Capella	Maiava	Cid	Harris	Harkey	Prince	James	Franklin	Fauria**
Cal	Rosario	Baca	Capella	Maiava	Yandall	Harris	Harkey	Prince	Fauria**	Franklin	J. Smith
Arizona St.	Rosario	Baca	Capella	Maiava	Yandall	Harris	Harkey	Prince	Barr	Franklin	Evans
Utah	Rosario	Baca	Capella	Maiava	Yandall	Harris	Harkey	Prince	Barr	Franklin	Fauria**
Colorado	Embree	Baca	Capella	Maiava	Cid	Harris	Harkey	Prince	Barr	Franklin	Fauria**
USC	Rosario	Baca	Capella	Maiava	Cid	Harris	Harkey	Prince	Barr	Franklin	Evans
Oregon	Rosario	Baca	Capella	Maiava	Cid	Harris	Harkey	Prince	Barr	Franklin	Evans
Illinois	Rosario	Downey	Capella	Maiava	Baca	Harris	Harkey	Prince	Barr	Franklin	Evans
** denotes two	tight ends										

\*\* denotes two tight ends

DEFENSE	DE	DT	DT	DE	SLB	MLB	WLB	СВ	SS	FS	СВ
Houston	D. Jones	Marsh	Edison	Holmes	Westgate	Larimore	Mascarenas**	Hester	Hilliard	Dye	S. Price
San Jose St.	D. Jones	Marsh	Edison	Holmes	Westgate	Larimore	J. Zumwalt	Hester	Hilliard	Dye	S. Price
Texas	D. Jones	Marsh	Edison	Holmes	Westgate	Larimore	Love	Hester	Riley	Dye	S. Price
Oregon St.	D. Jones	Marsh	Edison	Holmes	Westgate	Larimore	Mascarenas**	Hester	Riley	McDonald	S. Price
Stanford	D. Jones	Marsh	Edison	Holmes	Westgate	Larimore	J. Zumwalt	Hester	Riley	McDonald	Abbott
Washington St.	D. Jones	Marsh	Carter	Holmes	Westgate	Larimore	J. Graham**	Hester	Riley	McDonald	Abbott
Arizona	D. Jones	Marsh	Edison	Holmes	Westgate	Larimore	Abbott**	Hester	Riley	McDonald	S. Price
Cal	D. Jones	Chandler	Edison	Holmes	Westgate	Larimore	J. Zumwalt	Hester	McKay	McDonald	S. Price
Arizona St.	D. Jones	Chandler	Edison	Holmes	Westgate	Larimore	Abbott**	Hester	McKay	McDonald	S. Price
Utah	D. Jones	Chandler	Edison	Holmes	Westgate	Larimore	Love	Abbott	Hilliard	McDonald	S. Price
Colorado	D. Jones	Chandler	Edison	Holmes	Westgate	Larimore	Love	Abbott	Dye	McDonald	S. Price
USC	D. Jones	Chandler	Edison	Holmes	Kendricks	Larimore	Abbott**	Hester	Dye	McDonald	S. Price
Oregon	Odighizuwa	D. Jones	Marsh	Holmes	Kendricks	Larimore	Love	Hester	Hilliard	McDonald	S. Price
Illinois	K. Graham	D. Jones	Edison	Holmes	Love	J. Zumwalt	Kendricks	Hester	Hilliard	McDonald	S. Price

\*\* denotes 5 DBs

# **2011 BRUIN HONOREES**



### **DEFENSIVE BACK ANDREW ABBOTT**

Hon. Mention All-Pac-12 (Coaches) Captain Don Brown Memorial Award for Most Improved Player (Defense)

LINEBACKER ANTHONY BARR

Second-team Academic All-Pac-12

OFFENSIVE LINEMAN JAKE BRENDEL Ed Kezirian "Coach K" Award for Academic and Athletic Balance

## RUNNING BACK DERRICK COLEMAN

Second-team All-Pac-12 (Coaches) Tommy Prothro Award for Outstanding Special Teams Play Paul I.Wellman Memorial Award for All-Around Excellence

**DEFENSIVE BACK ROOSEVELT DAVIS** Charles Pike Memorial Award for Outstanding Scout Team Player (Special Teams)

TIGHT END JOSEPH FAURIA Captain Don Brown Memorial Award for Most Improved Player (Offense)

RUNNING BACK JOHNATHAN FRANKLIN Hon. Mention All-Pac-12 (Coaches)

KICKERTYLER GONZALEZ

Hon. Mention Academic All-Pac-12

## TIGHT END CORY HARKEY

Kenneth S. Washington Award for Outstanding Senior (Offense) Jerry Long "Heart" Award

**QUARTERBACK BRETT HUNDLEY** Ed Kezirian "Coach K" Award for Academic and Athletic Balance

RUNNING BACK MALCOLM JONES First-team Academic All-Pac-12

## LINEBACKER ERIC KENDRICKS

Hon. Mention Freshman All-American (collegefootballnews.com) Hon. Mention Academic All-Pac-12 John Boncheff, Jr. Memorial Award for Rookie of the Year

DEFENSIVE BACK JARED KOSTER

Hon. Mention Academic All-Pac-12

## LINEBACKER PATRICK LARIMORE

N.N. Sugarman Memorial Award for Best Leadership (Defense) Henry R. Red Sanders Award for Most Valuable Player (Defense)



KICKER JEFF LOCKE Second-team Academic All-Pac-12 Tommy Prothro Award for Outstanding Special Teams Play

### **OFFENSIVE LINEMAN KAI MAIAVA**

Honorable mention All-Pac-12 (Coaches) N.N. Sugarman Memorial Award for Best Leadership (Offense)

### **RUNNING BACK STEVEN MANFRO**

Charles Pike Memorial Award for Outstanding Scout Team Player (Offense)

LONG SNAPPER KEVIN McDERMOTT

Hon. Mention Academic All-Pac-12

## SAFETY TEVIN McDONALD

First-team Freshman All-American (Yahoo!Sports) First-team Freshman All-American (CBSSports.com) 2nd-team Freshman All-American (collegefootballnews.com) Pac-12 Defensive Player of the Week (Oct. 31)

### DEFENSIVE LINEMAN KEVIN McREYNOLDS

Charles Pike Memorial Award for Outstanding Scout Team Player (Defense)

LINEBACKER ARAMIDE OLANIYAN

Hon. Mention Academic All-Pac-12

DEFENSIVE END OWAMAGBE ODIGHIZUWA Hon. Mention Academic All-Pac-12

QUARTERBACK KEVIN PRINCE Hon. Mention Academic All-Pac-12

## WIDE RECEIVER NELSON ROSARIO

Hon. Mention All-Pacl 2 (Coaches) Henry R. Red Sanders Award for Most Valuable Player (Offense)

FULLBACK PHILLIP RUHL

Hon. Mention Academic All-Pac-12

### OFFENSIVE LINEMAN CHRIS WARD Hon. Mention Academic All-Pac-12

LINEBACKER SEAN WESTGATE

## Hon. Mention Academic All-Pac-12

Jack R. Robinson Award for Highest Scholarship by a Senior Kenneth S.Washington Award for Outstanding Senior

# **2011 PACIFIC-12 RESULTS/HONORS**

	Conference Games						All Games			
NORTH	W	L	Pct.	Pts.	Орр.	W	L	Pct	Pts.	Орр.
Oregon	8		.890	339	209	12	2	.857	645	345
Stanford	8		.889	394	213	11	2	.846	561	285
Washington	5	4	.556	270	290	7	6	.538	434	467
California	4	5	.444	223	227	7	6	.538	368	314
Oregon State	3	6	.333	206	268	3	9	.250	262	370
Washington State	2	7	.222	211	311	4	8	.333	358	381
SOUTH	W	L	Pct.	Pts.	Орр.	W	L	Pct	Pts.	Орр.
USC (ineligible for champions	hip) 7	2	.778	341	232	10	2	.833	429	283
UCLÀ	ິ 5	4	.556	197	266	6	8	.429	323	439
Utah	4	5	.444	188	202	8	5	.615	325	263
Arizona State	4	5	.444	308	255	6	7	.462	431	372
Arizona	2	7	.222	269	341	4	8	.333	369	425
Colorado	2	7	.222	162	354	3	10	.231	257	475



## 2011 ALL-PACIFIC-12 FOOTBALL TEAMS

## OFFENSE

- First Team QB - Andrew Luck, Jr., Stanford RB - LaMichael James, Jr., Oregon RB - Chris Polk, Jr., Washington WR - Keenan Allen, So., California WR - Robert Woods, So., USC TE - Cody Fleener, Sr., Stanford OL - Tony Bergstrom, Sr., Utah
- OL David DeCastro, Jr., Stanford
- OL Matt Kalil, Jr., USC
- OL Mitchell Schwartz, Sr., California
- OL Jonathan Martin, Jr., Stanford

## DEFENSE

### **First Team**

- DL Dion Jordan, Jr., Oregon DL - Star Lotulelei, Jr., Utah DL - Nick Perry, Jr., USC DL - Derrick Shelby, Sr., Utah LB - Josh Kaddu, Sr., Oregon LB - Mychal Kendricks, Sr., California LB - Chase Thomas, Jr., Stanford DB - Delano Howell, Sr., Stanford
- DB T.J. McDonald, Jr., USC
- DB Eddie Pleasant, Sr., Oregon
- DB Nickell Robey, So., USC

## SPECIAL TEAMS

- First Team PK - Andre Heidari, Fr., USC P - Bryan Anger, Sr., California
- RS De'Anthony Thomas, Fr., Oregon
- ST Rhett Ellison, Sr., USC

## HONORABLE MENTION

UCLA: DB Andrew Abbott; RB Johnathan Franklin; OL Kai Maiava; WR Nelson Rosario

## **ADDITIONAL HONORS**

Offensive Player of the Year: Andrew Luck, Jr., QB, Stanford Pat Tillman Defensive Player of the Year: Mychal Kendricks, Sr., LB, California Offensive Freshman of the Year: Marqise Lee, WR, USC; De'Anthony Thomas, RB, Oregon Defensive Freshman of the Year: Dion Bailey, LB, USC Coach of the Year: David Shaw, Stanford

### Second Team

- QB Matt Barkley, Jr., USC
- RB Stepfan Taylor, Jr., Stanford
- RB John White IV, Jr., Utah
- WR Marqise Lee, Fr., USC
- WR Marquess Wilson, So., Washington State
- TE David Paulson, Sr., Oregon
- OL David Bakhtiari, So., Colorado
- OL John Cullen, Sr., Utah
- OL Garth Gerhart, Sr., Arizona State
- OL Khaled Holmes, Jr., USC
- OL Senio Kelemete, Sr., Washington

### Second Team

- DL Ben Gardner, So., Stanford
- DL Trevor Guyton, Sr., California
- DL Wes Horton, Jr., USC
- DL Travis Long, Jr., Washington State
- LB Dion Bailey, Fr., USC
- LB Cort Dennison, Sr., Washington
- LB Alex Hoffman-Ellis, Sr., Washington State
- DB John Boyett, Jr., Oregon
- DB Clint Floyd, Sr., Arizona State
- DB Jordan Poyer, Jr., Oregon State
- DB Trevin Wade, Sr., Arizona

## Second Team

- PK Jordan Williamson, Fr., Stanford P - Jackson Rice, Jr., Oregon RS - Jamal Miles, Jr., Arizona State
- ST Derrick Coleman, Sr., UCLA

RUNNING BACK DERRICK COLEMAN



## HOUSTON 38, UCLA 34 September 3 in Houston, TX

**Game Notes** - The Bruins fell behind 31-14 at the half and fought back to get within three, at 31-28 late in the third quarter, before dropping a 38-34 decision at Houston. Tight end Joseph Fauria made six catches for 110 yards and a touchdown. Running back Johnathan Franklin carried 16 times for 128 yards, his eighth career 100-yard effort. Quarterback Richard Brehaut came on for a shaken-up Kevin Prince to complete 17 of 26 passes for 264 yards and a couple of touchdowns. UCLA racked up 554 yards of total offense on the day. Safety Tony Dye led Bruin tacklers with 10 stops. Alex Mascarenas, Sean Westgate and Patrick Larimore added nine tackles each.

### Scoring

Einst Quanton									
Weather: Pa	artly Clo	Attn.:	31,144						
Houston	10	21	0	7	-	38			
UCLA	0	14	14	6	-	34			

First Quarter

HOU - Hayes, I-yard run. Hogan converts. (9:06) HOU - Hogan, 35-yard field goal. (1:52)

Second Quarter

UCLA - Franklin, 18-yard run. Smith converts. (14:21)

HOU - Beall, 12-yard run. Hogan converts. (7:18)

UCLA - Fauria, 5-yard pass from Brehaut. Smith converts. (2:49)

HOU - Hayes, 34-yard run. Hogan converts. (1:56)

HOU - Carrier, 23-yard pass from Keenum. Hogan converts. (00:08) Third Quarter

UCLA - Coleman, I-yard run. Smith converts (8:28)

UCLA - Brehaut, I-yard run. Smith converts. (00:28)

Fourth Quarter

HOU - Thompson, 0-yard fumble recovery. Hogan converts. (9:31) UCLA - Barr, 11-yard pass from Brehaut. Smith converts. (1:19)

Statistics							
UCLA		Houston					
26	First Downs						
42/232	Carries/Net Yards Rushing						
322	Net Yards Passing						
20/29/0	Pass Comp/Att/Int						

### **Top Individuals**

Rushing - Franklin (U) 16-128-1, Brehaut (U) 13-87-1, Beall (H) 11-69-1; Receiving - Fauria (U) 6-110-1, Carrier (H) 10-138-1; Passing - Brehaut (U) 17-28-0-264-2, Keenum (H) 30-40-0-310-2; UCLA Tackles - Dye 10, Mascarenas 9, Larimore 9, Westgate 9.





Game Notes - UCLA used a strong second-half rushing attack and some key interceptions to help earn a 27-17 decision over San Jose State in the home opener at the Rose Bowl. Derrick Coleman led the way with 135 rushing yards as the Bruins had 29 second-half carries for 221 yards in all. Sean Westgate picked off a Spartan pass at the Bruin 12-yard line late in the third quarter to thwart a potential SJSU go-ahead drive. Sheldon Price collected another interception early in the fourth quarter, which resulted in a field goal that lifted the Bruins into a 20-17 lead.

17

27

 Scoring

 San Jose St.
 0
 7
 10
 0

 UCLA
 7
 7
 3
 10

 Weather: Light Haze (70°)
 Attn.: 42,685
 First Quarter
 UCLA - Franklin, 1-yard run. Smith converts. (3:39)

SJSU - Freeman, I-yard run.Waid converts. (10:40)

UCLA - Fauria, 14-yard pass from Brehaut. Smith converts. (5:22)

### Third Quarter


SJSU - Waid, 25-yard field goal. (9:12) UCLA - Smith, 38-yard field goal. (6:10) SJSU - Rutley, 65-yard run. Waid converts. (4:30) Fourth Quarter UCLA - Smith, 20-yard field goal. (7:31) UCLA - Coleman, 24-yard run. Smith converts. (3:35)

**Statistics** 

San Jose Stat	e	UCLA
16	First Downs	
29/202	Carries/Net Yards Rushing	
115	Net Yards Passing	145
16/34/2	Pass Comp/Att/Int	
	Total Plays/Total Yards	

### **Top Individuals**

Rushing - Coleman (U) 14-135-1, Franklin (U) 16-81-1, Rutley (S) 9-81-1; Receiving - Rosario (U) 4-74-0, Grigsby (S) 5-36-0; Passing - Brehaut (U) 12-23-0-145-1, Stewart (S) 15-31-1-111-0; UCLA Tackles - Kendricks 7, J. Zumwalt 5, S. Price 5.



3 TEXAS 49, UCLA 20 September 17 in the Rose Bowl

Game Notes - Texas (#24/#21) took advantage of three early UCLA turnovers to break out to a 21-0 lead and went on to a 49-20 win. UCLA closed to 28-13 on the second of two long Jeff Locke field goals and 35-20 on the second of two Derrick Coleman one-yard scoring runs, but could not hold off UT. Locke connected on field goals from 51 and 49 yards on his first career attempts. Johnathan Franklin led UCLA with 58 rushing yards and Coleman added 47. Nelson Rosario caught four passes for 68 yards. Patrick Larimore led Bruin tacklers with nine stops. Cassius Marsh had a career-best 1.5 tackles for loss and Jordan Zumwalt made eight tackles.

Scoring						
Texas	14	14	14	7	-	49
UCLA	0	10	10	0	-	20
Weather:	Partly Clo	Attn	: 54,583			
Einet Our	, wto w	, ,	,			

irst Quarter

UT - Grand, 45-yard pass play from McCoy.Tucker converts. (11:20) UT - Whittaker, 8-yard run.Tucker converts. (1:56)

Second Quarter

UT - Brown, 16-yard run.Tucker converts. (11:36)

UCLA - Coleman, I-yard run. Locke converts. (6:49)

UT - Grant, 2-yard pass from McCoy. Tucker converts. (00:21)

UCLA - Locke, 51-yard field goal. (00:00)

Third Quarter

UCLA - Locke, 49-yard field goal. (12:39)

UT - Grant, 5-yard pass from Shipley. Tucker converts. (9:38)

UCLA - Coleman, I-yard run. Locke converts. (4:29)

UT - Whittaker, 36-yard run. Tucker converts. (1:40)

Fourth Quarter


UT - Johnson, 7-yard run. Tucker converts. (2:57)

### Statistics

Texas		UCLA
23	First Downs	12
50/284	Carries/Net Yards Rushing	
204	Net Yards Passing	
16/20/0	Pass Comp/Att/Int	11/26/3
70/488	Total Plays/Total Yards	60/317

### **Top Individuals**

Rushing - Brown (T) 22-110-1, Franklin (U) 15-58-0; Receiving - Grant (T) 6-77-3, Rosario (U) 4-68-0; Passing - McCoy (T) 12-15-0-168-2, Brehaut (U) 8-19-0-150-0; UCLA Tackles - Larimore 9, J. Zumwalt 8, S. Price 6, Dye 6, Holmes 5.



### UCLA 27. OREGON STATE 19 4 September 24 in Corvallis, OR

Game Notes - UCLA posted a 27-19 win in its first-ever Pac-12 conference game. The Bruins took advantage of two turnovers to move out to a 21-3 lead and led 21-10 at half. OSU closed to 21-19 on the last play of the third guarter. The Bruins took a 27-19 lead with 6:15 to play after Anthony Barr capped off a nine-play, 65-yard drive with a one-yard run. The scoring drive started after Glenn Love and Damien Holmes had teammed up to stop the Beavers on a fourth-and-one play at the UCLA 34-yard line. Sheldon Price broke up a fourth-down pass play at the UCLA 22-yard line on the Beaver's final possession. UCLA took over with 2:12 remaining in the contest and proceeded to run out the clock.

### Scoring

UCLA	7	14	0	6	-	27		
Oregon St.	3	7	9	0	-	19		
Weather: Sunny (77°) Attn.: 44,352								
First Quarter								
OSU - Romaine, 25-yard field goal. (2:58)								
		<u>`</u> '		Č `n	1			

UCLA - Embree, 22-yard pass from Brehaut. Locke converts. (1:36) Second Quarter

UCLA - Brehaut, 5-yard run. Locke converts. (10:30)

UCLA - James, 4-yard run. Locke converts. (4:05) OSU - Poyer, 85-yard punt return. Romaine converts. (00:13)

Third Quarter

OSU - Romaine, 30-yard field goal. (11:49) OSU - Bishop, 45-yard pass from Mannion. 2-pt conversion failed. (00:00)

Fourth Ouarter


UCLA - Barr, I-yard run. Locke kick blocked. (6:15)

Statistics								
UCLA		Oregon State						
17	First Downs							
49/211	Carries/Net Yards Rushing							
146	Net Yards Passing							
7/12/0	Pass Comp/Att/Int							
	Total Plays/Total Yards							

### Top Individuals

Rushing - Coleman (U) 20-100-0, Stevenson (O) 7-47-0; Receiving - Rosario (U) 4-48-0, Wheaton (O) 7-83-0; Passing - Brehaut (U) 7-11-0-146-1, Mannion (O) 24-40-1-287-1; UCLA Tackles - Hester 11, Kendricks 7, Larimore 6, Mascarenas 6.

5



## STANFORD 45. UCLA 19 October I at Stanford, CA

Game Notes - No. 6/4-ranked Stanford bested the Bruins 45-19 on the Farm. UCLA took the opening kickoff and marched 79 yards on 13 plays but could not find the end zone on four rushing attempts from the fouryard line. Stanford took over and went 99 yards on 16 plays to take the lead and was never headed. Stanford took advantage of a Richard Brehaut fumble to extend the lead to 14-0. After a UCLA three-and-out, Stanford added a field goal. Brehaut then led the Bruins on a nine-play, 80-yard drive which culminated on a 12-yard scoring toss to tight end Joseph Fauria just before the end of the first half. Stanford needed just two plays after

taking the second-half kickoff to get that seven points back. Brehaut found Fauria again for a 13-yard touchdown play. Stanford scored a late third quarter touchdown to go ahead 31-13. Josh Smith ran it in from seven yards out to narrow the margin to 31-20 early in the fourth. Stanford answered with two more scoring drives.

Scoring							
UCLA	0	7	6	6	-	19	
Stanford	7	10	14	14	-	45	
Weather: Pa	Att	<b>n.:</b> 50,	360				
First Ouarter							

STAN - Fleener, 18-yard pass from Luck. Williamson converts. (00:09)

### Second Quarter

STAN - Taylor, 2-yard run. Williamson converts. (9:19) STAN - Williamson, 23-yard field goal. (2:37) UCLA - Fauria, 12-yard pass from Brehaut. Locke converts. (00:08)

Third Quarter STAN - Fleener, 51-yard pass from Luck.Williamson converts. (14:15)

**2011 GAME RECAPS** 

UCLA - Fauria, 13-yard pass from Brehaut. Locke XP failed. (10:31)

STAN - Gaffney, 16-yard run. Williamson converts. (2:43)

## Fourth Quarter

UCLA - Smith, 7-yard run. Locke XP failed. (13:21)

STAN - Taylor, I-yard run. Williamson converts. (10:22) STAN - Owusu, 5-yard pass from Luck. Williamson converts.


### **Statistics**

UCLA		Stanford
19	First Downs	
29/141	Carries/Net Yards Rushing	
202	Net Yards Passing	240
	Pass Comp/Att/Int	
62/343	Total Plays/Total Yards	69/442

### Top Individuals

Rushing - Franklin (U) 12-96-0, Taylor (S) 17-112-2; Receiving - Rosario -(U) 8-83-0, Owusu (S) 6-48-1; Passing - Brehaut (U) 18-33-0-202-2, Luck (S) 23-27-0-227-3; UCLA Tackles - Larimore 11, J. Zumwalt 9, Kendricks 6, McDonald 5, Abbott 5, Carter 5.

6



### UCLA 28, WASHINGTON ST. 25 October 8 in the Rose Bowl

Game Notes - Kevin Prince entered the game in the second quarter after Richard Brehaut was sent to the sidelines with a leg injury. He connected with Nelson Rosario on a 21-yard strike to key a scoring drive on UCLA's initial possession of the second half helping the Bruins to a 14-9 lead.A WSU touchdown put the Cougars up 16-14 with 8:42 to play in the third quarter. WSU extended the margin to 22-14 with 12:17 to play in the contest. A 32-yard rush by Johnathan Franklin helped the Bruins regain momentum. Prince then completed a nine-yard touchdown pass to Josh Smith at the 10:46 mark to slice the WSU advantage to 22-20. After a Cougar field goal, Prince

hooked up once again with Rosario, this time on a 58-yard aerial to put UCLA at the Cougar 10-yard line. On third down, Prince hit Shaq Evans on a seven-yard scoring play and the two-point conversion pass to Rosario gave the Bruins'a 28-25 lead with 3:26 to go. Andrew Abbott intercepted a Cougar pass with 2:01 on the clock and UCLA killed the time remaining for the win.

Scoring						
WSU	3	6	7	9	-	25
UCLA	0	7	7	14	-	28
Weather: C	lear (66	°)	ŀ	Attn.: 64	1,217	
First Quai	rter					
WSU - Furi	ney, 21-	yard fie	eld goal	. (9:09)		
Second Q	uarter		•	. ,		
WSLL - Furi	10V 26-	vard fie	ald goal	(13.32)	<b>`</b>	

-yard field g

UCLA - Coleman, I-yard run. Gonzalez converts. (7:03)

WSU - Furney, 21-yard field goal. (1:56)

- Third Quarter
- UCLA Coleman, I-yard run. Gonzalez converts. (12:22) WSU - Karstetter, 8-yard pass from Lobbestael. Furney converts. (8:42)

Fourth Quarter

WSU - Galvin, 21-yard pass from Lobbestael. Furney converts. (12:25)


UCLA - Smith, 9-yard pass from Prince. Prince 2-pt conversion failed. (10:52) WSU - Furney, 47-yard field goal. (5:49)

UCLA - Evans, 7-yard pass from Prince. Rosario pass from Prince. (3:26)

Statistics					
Washington S	UCLA				
28	First Downs	15			
40/154	Carries/Net Yards Rushing				
235	Net Yards Passing				
28/40/1	Pass Comp/Att/Int	12/20/1			
80/389	Total Plays/Total Yards	55/371			

### **Top Individuals**

Rushing - Franklin (U) 12-110-0, Galvin (W) 16-88-0; Receiving - Rosario (U) 3-120-0, Wilson (W) 10-88-0; Passing - Prince (U) 8-13-1-173-2, Lobbestael (W) 28-40-1-235-2; UCLA Tackles - Hester 9, Hilliard 9, Kendricks 8, McDonald 7.



## ARIZONA 48, UCLA 12 October 20 in Tucson, AZ

Game Notes - Arizona outscored the Bruins 42-7 in the opening half and handed UCLA its second Pac-12 loss of the season. Quarterback Kevin Prince completed 17 passes for 286 yards in the contest to move into the school's all-time Top 10 in completions for a career. Safety Dietrich Riley had a career-best 8 tackles in the game and added 2.0 tackles for loss, for another career-high.

### Scoring

72


00011118							
UCLA	7	0	0	5	-	12	
Arizona	14	28	3	3	-	48	
Weather: C	lear (88	°)		<b>Attn.:</b> 46	,565		
First Quar	ter						
ARIZ - Crin	ier, 4-ya	rd pass	from	Foles. Bo	onano	converts. (	12:43)
ARIZ - Care	ey, 18-ya	ard run	. Bona	no conve	erts. (7	:38)	
UCLA - Fra	nklin, Í (	6-yard	pass fr	om Prine	ce. Gor	nzalez conv	verts. (2:53)
Second Q	uarter						. ,
ARIZ - Crin	ier, 7-ya	rd pass	from	Foles. Bo	onano	converts. (	14:31)
ARIZ - Tuto	gi, I-yar	d run.	Bonan	o convei	rts. (9:2	24)	<i>,</i>
ARIZ - Crin	ier, 25-y	ard pas	s fron	n Foles. E	Bonano	converts.	(3:29)
ARIZ - Tuto	gi, 8-yar	d run.	Bonan	o convei	rts. (1:0	)9)	
Third Qua	rter					,	
ARIZ - Bon	ano, 41-	yard fi	eld goa	al. (3:15)			
Fourth Qu	larter	,	0	( )			
ARIZ - Bon	ano, 22-	yard fi	eld goa	al (10:28)	)		
UCLA - Ari						6:34)	
UCLA - Go						,	
	- ,	1			'		

### **Statistics**

UCLA		Arizona
15	First Downs	
25/37	Carries/Net Yards Rushing	
286	Net Yards Passing	
17/35/0	Pass Comp/Att/Int	
	Total Plays/Total Yards	

### **Top Individuals**

Rushing - Coleman (U) 5-13-0, Antolin (A) 8-77-0; Receiving - Rosario (U) 4-78-0, Criner (A) 10-101-3; Passing - Prince (U) 17-35-0-286-1, Foles (A) 26-39-1-291-3; UCLA Tackles - Riley 8, Hester 6, McDonald 5, S. Price 5, McKay 5, D. Jones 5.



UCLA 31, CALIFORNIA 14 8 October 29 at the Rose Bowl

Game Notes - Derrick Coleman rushed for three touchdowns and Kevin Prince ran for 163 yards to help the Bruins to a Homecoming win. UCLA scored 17 unanswered points in the second quarter to go up 17-7 at the break. After the Bears closed the gap to 17-14, UCLA turned two Tevin McDonald interceptions into Coleman touchdown runs. Datone Jones had a career-best tying six tackles and a new personal best 2.0 sacks in the game. McDonald tied the school record with three interceptions in all, as UCLA forced a total of five Cal turnovers. Prince became the first Bruin signal caller to rush for at least 100 yards in a game since Jeff Dankworth in 1976.

### Third Quarter

CAL - Anderson, I-yard run. Tavecchio converts. (13:05) **Fourth Quarter** 


UCLA - Coleman, 20-yard run. Gonzalez converts. (12:45) UCLA - Coleman, 24-yard run. Gonzalez converts. (4:53)

	Statistics	
Cal		UCLA
15	First Downs	
33/134	Carries/Net Yards Rushing	52/294
199	Net Yards Passing	92
14/30/4	Pass Comp/Att/Int	
	Total Plays/Total Yards	

### **Top Individuals**

Rushing - Prince (U) 19-183-0, Coleman (U) 16-80-3, Sofele (C) 15-74-1; Receiving - Rosario (U) 5-56-0,Allen (C) 7-83-0; Passing - Prince (U) 9-18-0-92-0, Maynard (C) 14-30-4-199-0; UCLA Tackles - McKay 6, D. Jones 5, Kendricks 5, Riley 5.

9



UCLA 29, ARIZONA STATE 28 November 5 at the Rose Bowl

Game Notes - Derrick Coleman rushed for 119 yards and two touchdowns to help UCLA get past 20th-ranked Arizona State, 29-28. Coleman ran for 81 of his yards in the second half of action and 65 of those yards came on the game-winning drive which culminated with the senior running back slamming into the end zone with 49 seconds to play. Earlier in the second half, Kevin Prince hooked up with Nelson Rosario on a 76-yard scoring pass. Rosario finished the game with five catches for 151 yards and moved into 10th on the all-time school receiving yards list. Tevin McDonald led the defense with 11 tackles.


Scoring							
Arizona St. UCLA	7	7	7	7	-	28	
UCLA	6	10	7	6	-	29	
Weather: Pai	rtly Clo	oudy (6 l	°)	Attn	.: 65,438	3	
First Quart	er						
UCLA - Fran	klin, l	l-yard	run. G	onzalez	XP faile	d. (8:57)	
ASU - Picker	is, 35-y	yard pa	ss fron	n Oswei	ler. Gar	outte converts. (5:23)	
Second Qu	arter						
ASU - Marsh	all, I 4	-yard ru	un. Gar	outte co	onverts	. (14:00)	
UCLA - Gon							
UCLA - Cole	eman,	I-yard	run. G	onzalez	convert	s. (4:25)	
Third Quar	ter						
						zalez converts. (14:08)	
ASU - Miles,	9-yarc	1 pass fi	°om O	sweiler.	Garout	te converts. (8:08)	
Fourth Qua							
	ASU - Osweiler, I-yard run. Garoutte converts. (7:48)						
UCLA - Coleman, I-yard run. Prince pass for 2-pt conversion failed. (00:49)							
Statistics							
Arizona Sta	ate					UCLA	
29			First	Downs			
38/201		Carri	es/Net	Yards R	ushing.		

29	First Downs	
	Carries/Net Yards Rushing	
264	Net Yards Passing	
	Pass Comp/Att/Int	
	Total Plays/Total Yards	

### **Top Individuals**

Rushing - Coleman (U) 17-119-2, Prince (U) 15-61-0, Marshall (A) 27-168-1 Receiving - Rosario (U) 5-151-1, Robinson (A) 6-131-0; Passing - Prince (U) 11-17-0-196-1, Osweiler (A) 22-38-0-264-2; UCLA Tackles - McDonald 11, Hilliard 9.

Scoring 7 0 7 0 Cal 14 UCLA 0 17 14 31 0 Weather: Light Haze (81°) Attn.: 55,604 **First Quarter** CAL - Sofele, I-yard run. Tavecchio converts. (6:20) Second Quarter UCLA - Franklin, I I-yard run. Gonzalez converts. (6:37) UCLA - Gonzalez, 32-yard field goal. (3:18) UCLA - Coleman, 2-yard run. Gonzalez converts. (1:56)



## UTAH 31, UCLA 6

November 12 in Salt Lake City, UT

**Game Notes -** UCLA dropped a 31-6 Pac-12 Conference decision at snowy Utah. It was the first game a Bruin team had played in the snow since meeting Syracuse in the 1964 season. The Bruins outgained the Utes 295-291 in total offense on the night, but could not get in the end zone for the first time in the season. Joseph Fauria caught four passes for 64 yards and Johnathan Franklin ran for 89 yards on offense. Utah led 7-3 at the half, but took the opening drive of the second half in for a touchdown and began to pull away.


### Scoring

UCLA	3	0	0	3	-	6	
Utah	0	7	14	10	-	31	
Weather: S	nowing (	31°)		Attn.: 4	5,039		
First Qua	rter						
UCLA - Go	onzalez, 3	30-yar	d field g	oal. (3:1	9)		
Second Q	uarter	-	-				
UTAH - W	hite, I-ya	ard rui	n. Peters	sen con	verts. (	5:34)	
Third Qua	arter						
UTAH - W							ts. (9:29)
UTAH - W	hite, 22-)	/ard ri	un. Pete	rsen co	nverts.	(3:18)	
Fourth Q	uarter						
UCLA - Go	onzalez, 3	35-yar	d field g	oal. (13	:12)		
UTAH - Bla	ack, 67-y	ard int	ercepti	on retu	rn. Pete	ersen con	verts. (9:0
UTAH - Pe	tersen, 3	8-yard	l field g	oal. (4:0	5)		

Statistics					
Utah		UCLA			
15	First Downs				
43/149	Carries/Net Yards Rushing				
146	Net Yards Passing	67			
12/24/2	Pass Comp/Att/Int	5/13/0			
67/295	Total Plays/Total Yards	54/291			

### **Top Individuals**

Rushing - Coleman (U) 17-89-0,White (UT) 33-167-2; Receiving - Fauria (U) 4-64-0; Passing - Prince (U) 12-24-2-146-0, Hays (UT) 5-13-0-67-1; UCLA Tackles - Love 11, Westgate 10.



## UCLA 45, COLORADO 6 November 19 in the Rose Bowl

(9:03)

**Game Notes** - UCLA became bowl eligible in a 45-6 decision over Colorado. The Bruins exploded out to a 21-0 first quarter lead, scoring on its first three possessions. Kevin Prince connected on his first eight passes in the contest, 15 of 19 in all, and finished with a careerbest four scoring tosses, two going to tight end Joseph Fauria. Prince also ran for 84 yards. Johnathan Franklin led the ground attack with 162 yards. Andrew Abbott led the way on defense with a team-high tying five tackles and two interceptions. Nelson Rosario enjoyed his fifth career 100-yard receiving day (102) and became the 10th Bruin to reach the 2,000 receiving yards mark for a career.

Scoring						
Colorado	0	6	0	0	-	6
UCLA	21	0	3	21	-	45
Weather: Overcast (59°)				Attn.: 5	7,334	

First Quarter

UCLA - Evans, 54-yard pass from Prince. Gonzalez converts. (12:22)

UCLA - Franklin, 14-yard run. Gonzalez converts. (11:26) UCLA - Fauria, 5-yard pass from Prince. Gonzalez converts (4:03)

Second Quarter

COLO - Clemons, 20-yard pass from Hansen. Oliver XP failed. (14:54) Third Quarter

UCLA - Gonzalez, 22-yard field goal. (10:58)


### Fourth Quarter

UCLA - Fauria, 15-yard pass from Prince. Gonzalez converts. (13:42) UCLA - Rosario, 11-yard pass from Prince. Gonzalez converts. (8:07) UCLA - Jones, 1-yard run. Gonzalez converts. (3:52)

Statistics						
Colorado		UCLA				
15	First Downs	24				
28/87	Carries/Net Yards Rushing	44/328				
142	Net Yards Passing	225				
17/32/3	Pass Comp/Att/Int	15/19/0				
	Total Plays/Total Yards					

### **Top Individuals**

Rushing - Franklin (U) 15-162-1, Prince (U) 10-84-0, Stewart (C) 21-77-0; Receiving - Rosario (U) 6-102-1, Stewart (C) 7-36-0; Passing - Prince (U) 15-19-0-225-4, Hansen (C) 16-31-3-127-1; UCLA Tackles - Kendricks 5, Abbott 5.



2 USC 50, UCLA 0 November 26 at the L.A. Coliseum

Game Notes - UCLA dropped a 50-0 decision at #10 USC. Nelson Rosario caught seven passes in the contest for 118 yards to become UCLA's seventh 1,000-yard season receiver. It was Rosario's fourth 100-yard receiving game this year and the sixth of his career. The senior wideout also recorded his second career back-to-back 100-yard receiving games, after a 102-yard effort the previous week against Colorado. UCLA moved into the red zone three times during the contest and came away empty each time. It was UCLA's first time being shutout since last season's 35-0 loss to Stanford. Sheldon Price and Patrick Larimore topped Bruin tacklers with eight stops each.

### Scoring

First Quarter

USC - Lee, 42-yard pass from Barkley. Heidari converts. (13:15) USC - McNeal, 73-yard run. Heidari converts. (5:16)

Second Quarter

USC - Telfer, 1-yard pass from Barkley. Grimble pass from Barkley. (12:48) USC - Ellison, 3-yard pass from Barkley. Heidari converts. (6:53)

Third Quarter

USC - Lee, 52-yard pass from Barkley. Heidari converts. (10:55) USC - Woods, 4-yard pass from Barkley. Heidari converts. (3:50)

Fourth Quarter


USC - Woods, 41-yard pass from Barkley. Heidari converts. (13:56)

### **Statistics**

UCLA		USC
21	First Downs	25
36/124	Carries/Net Yards Rushing	19/149
261	Net Yards Passing	423
21/33/1	Pass Comp/Att/Int	
69/385	Total Plays/Total Yards	61/572

### **Top Individuals**

Rushing - Franklin (U) 8-55-0, McNeal (S) 12-124-1; Receiving - Rosario (U) 7-118-0, Lee (S) 13-224-2, Woods (S) 12-113-2; Passing - Prince (U) 21-33-1-261-0, Barkley (S) 35-42-0-423-6; UCLA Tackles - S. Price 8, Larimore 8, Kendricks 7, Abbott 6.



## OREGON 49, UCLA 31

3 December 2 in Eugene, OR

Game Notes - Eighth-ranked Oregon topped South Division Champion UCLA in the first annual Pac-12 Championship contest. First-half Bruin fumbles led to three Duck touchdowns resulting from a short field, the longest UO scoring drive covering 52 yards in length. Patrick Larimore helped get UCLA on the scoreboard with a 35yard interception return which had evened the score at 7-all. After the Ducks moved out to a 21-7 lead, Kevin Prince connected with Nelson Rosario on a 37-yard scoring play to bring the Bruins within a touchdown. Oregon came right back with a cou-

ple of scoring drives before Tyler Gonzalez booted a career-best 44-yard field goal on the last play of the first half to make it 35-17, Oregon. UCLA forced an Oregon punt on the first drive after the break and opened up the second half scoring on a short run by Prince which narrowed the gap to 35-24. However, Oregon scored on its next two possessions. UCLA capped off the night's scoring on a 19-yard touchdown pass from Prince to Rosario which ended off a 15-play, 94 yard drive. Rosario had six catches in the game for 98 yards and the first multiple touchdown catch game of his career.

Scoring

Scoring								
UCLA	7	10	7	7	-	31		
Oregon	21	14	14	0	-	49		
Weather: Partly Cloudy (40°) Attn.: 59,376								
First Qua	rter							
ORE - James, 30-yard run. Maldonado converts. (13:13)								
UCLA - Larimore, 35-yard interception return. Gonzalez converts. (7:55)								
ORE - Thomas, 10-yard run. Maldonado converts. (6:29)								

ORE - Lyerla, 7-yard pass from Thomas. Maldonado converts. (00:59)

Second Quarter

UCLA - Rosario, 37-yard pass from Prince. Gonzalez converts. (12:22)

ORE - James, 3-yard run. Maldonado converts. (8:27) ORE - Hawkins, 25-yard pass from Thomas. Maldonado converts. (4:25)

UCLA - Gonzalez, 44-yard field goal. (00:00)

Third Quarter

UCLA - Prince, I-yard run. Gonzalez converts. (12:10)

ORE - James, 5-yard run. Maldonado converts. (9:57)

ORE - Paulsen, 22-yard pass from Thomas. Maldonado converts. (4:45)

Fourth Ouarter

UCLA - Rosario, 19-yard pass from Prince. Gonzalez converts. (1:51)

Statistics				
UCLA		Oregon		
20	First Downs			
43/160	Carries/Net Yards Rushing	50/352		
195	Net Yards Passing			
14/28/1	Pass Comp/Att/Int			
	Total Plays/Total Yards			

### Top Individuals

Rushing - James (O) 25-219-3, Coleman (U) 16-83-0; Receiving - Rosario (U) 6-98-2, Huff (O) 4-57-0; Passing - Thomas (O) 20-36-1-219-3, Prince (U) 13-26-0-164-2; UCLA Tackles - McDonald 9, J. Zumwalt 8, McKay 6, Larimore 6, Love 6, D. Jones 6



## ILLINOIS 20, UCLA 14

4 December 31 at San Francisco, CA

Game Notes - UCLA dropped a 20-14 verdict to Illinois in the Kraft Fight Hunger Bowl in San Francisco. After a scoreless first guarter, the Bruins jumped out to a 7-0 lead on a 16-yard scoring toss from Kevin Prince to Taylor Embree. The Bruin defense held the Fighting Illini to a field goal on the final drive of the first half, after the Big 10 squad had a first-and-goal from the Bruin fiveyard line. After the teams traded missed field goals, the Illini intercepted a Prince pass and returned it for a touchdown in the final minute of the third quarter to take a 10-7 lead. The Illinois offense then scored

on its next two possessions, adding a field goal, early in the fourth quarter, and a touchdown on a long scoring pass, for a 20-7 lead with 5:32 to play. The Bruins answered by driving 84 yards on nine plays to score on a Prince to Nelson Rosario 38-yard pass with 29 seconds remaining. Illinois recovered the subsequent onside kick attempt and ran out the clock. Prince finished with 201 yards passing on the day, but the stingy Illinois defense yielded just 18 Bruin yards on the ground. Jordan Zumwalt and Eric Kendricks led the UCLA defense with 10 tackles each.

### Scoring

Second O	uarter						
Weather: Partly Cloudy (63°)				Attn.: 29,878			
UCLA	0	7	0	7	-	14	
Illinois	0	3	7	10	-	20	

UCLA - Embree, 16-yard pass from Prince. Gonzalez converts. (10:02) ILL - Dimke, 36-yard field goal. (00:00)

Third Ouarter

ILL - Hawthorne, 39-yard interception return. Dimke converts (00:43) Fourth Ouarter

ILL - Dimke, 37-yard field goal. (12:17)

ILL - Jenkins, 60-yard pass from Scheelhaase. Dimke converts. (5:36)

UCLA - Rosario, 38-yard pass from Prince. Gonzalez converts. (00:29)

Statistics				
Illinois		UCLA		
17	First Downs			
43/178	Carries/Net Yards Rushing			
148	Net Yards Passing			
19/33/1	Pass Comp/Att/Int			
	Total Plays/Total Yards			

### **Top Individuals**

Rushing - Coleman (U) 9-39-0, Scheelhaase (I) 22-110-0; Receiving - Fauria (U) 5-36-0, Jenkins (I) 6-80-1; Passing - Prince (U) 14-29-1-201-2, Scheelhaase (I) 18-30-1-139-1; UCLA Tackles - J. Zumwalt 10, Kendricks 10, Love 8, Hilliard 7, K. Graham 6.

UCLATEAM Kickoff Ret. for TD: Matthew Slater vs. Arizona St., 2007 (89 yds) Punt Ret. for TD: Maurice Drew vs. California, 2005 (81 yds) Interception Return for TD: Patrick Larimore at Oregon, 2011 (35 yds) Scored on a blocked punt (TD): Glenn Love vs. California, 2008 (0 yds) Scored on a blocked punt (Tz). Stelm Love vs. Canonia, 2006 (6 yos) Scored on a blocked punt (safety): Sean Westgate vs. Washington State (2009) Scored on a fumble recovery (TD):Akeem Ayers vs.Arizona State, 2009 (9 yds) Scored on a blocked field goal:Alterraun Verner vs. San Diego State, 2009 (70 yds) Scored on a blocked extra point attempt: Bret Lockett vs. Fresno State, 2008 50+ Points: 50 vs. Northwestern, 2005 (50-38) Shutout of a team at home: Oregon, 2007 (16-0) Shutout of a team on road: at Stanford, 1987 (49-0) Overtime Game: Tennessee (27-24 win, 1 ot), 2009 Did not allow an opponent touchdown: 2008 vs.Washington State Did not score a touchdown vs. an opponent: 2010 vs. Stanford Did not allow an opponent field goal: 2010 vs. USC Did not score a field goal vs. an opponent: 2010 vs. USC Scored on a two-point PAT: Kevin Prince to Nelson Rosario vs.Washington St., 2011 Scored on a two-point PAT: Kevin Prince to Nelson Rosario vs. Washir 300+ yards rushing: 328 yards vs. Colorado, 2011 (44 att/328) 400+ yards rushing: 328 yards vs. Washington State, 2010 (56 att/437) Less than 25 yards rushing: 18 vs. Illinois, 2011 (30 att/18) 300+ yards passing: 322 at Houston, 2011 400+ yards passing: 510 vs. Arizona State, 2005 500+ yards passing: 510 vs. Arizona State, 2005 Less than 100 yards passing: 92 vs. California, 2011 500+ yards total offense: 553 vs. Colorado (328r, 225 p), 2011 600+ yards total offense: 624 vs. Stanford (338r, 286p), 2007 800+ all-purpose yards: 800 at Miami, 1998 Less than 200 yards tot. off:: 163 at Washington, 2010 Less than 150 yards tot. off:: 163 at California, 2010 Beat a top 25 team at home: Arizona State, 2011 (No. 20 AP) Beat a top 25 team at home: Arizona State, 2011 (No. 20 AP) Beat a top 20 team at home: Arizona State, 2011 (No. 2 AP) Beat a top 15 team at home: Oregon, 2007 (No. 9 AP) Beat a top 10 team at home: Oregon, 2007 (No. 9 AP) Beat a top 5 team at home: USC, 2006 (No. 2 AP) Beat a top 25 team on road: at Texas, 2010 (No. 7 AP) Beat a top 20 team on road: at Texas, 2010 (No. 7 AP) Beat a top 15 team on road: at Texas, 2010 (No. 7 AP) Beat a top 10 team on road: at Texas, 2010 (No. 7 AF) Beat a top 5 team on road: at Texas, 2010 (No. 7 AF) Beat a top 5 team on road: at Washington, 1990 (No. 2 AP) Forced 5 + fumbles: 7 vs. Oklahoma, 2005 (6 vs. USC 1998) Recovered 5+ fumbles: 5 vs. USC, 1998 UCLA Made 4 interceptions: 4 vs. California, 2011 UCLA Had 0 turnovers: Arizona State, 2009

UCLA INDIVIDUAL RUSHING Rushed for 300+ yards: Maurice Drew, 2004 at Washington (322) Rushed for 200+ yards: Johnathan Franklin, 2011 vs. Colorado (162) Rushed for 150+ yards: Johnathan Franklin, 2011 vs. Colorado (162) Rushed for 100+ yards: Johnathan Franklin, 2011 vs. Colorado (162) Rushed for 100+ yards: Kevin Prince, 2011 vs. California (163) Pair run for 100+ yards: 92 by DeShaun Foster, 2001 vs. Washington Had run of 70+ yards: 73 by Derrick Coleman, 2010 vs. Washington Had run of 75+ yards: 73 by Derrick Coleman, 2010 vs. Washington State Had run of 50+ yards: 79 by Johnathan Franklin, 2010 vs. Washington State Had run of 50+ yards: 79 by Johnathan Franklin, 2010 vs. USC Had 30 rushing attempts: 30 by Johnathan Franklin, 2010 vs. Washington State Had 4+ rushing touchdowns: 5, Maurice Drew at Washington, 2004 Had 3 rushing touchdowns: 3, Derrick Coleman vs. California, 2011

#### UCLA INDIVIDUAL PASSING

Passed for 300+ yards: Richard Brehaut, 2010 at Arizona State (321) Passed for 350+ yards: Drew Olson, 2005 vs. Arizona State (510) Passed for 400+ yards: Drew Olson, 2005 vs. Arizona State (510) Had 30+ completions: Richard Brehaut, 2010 at Arizona State (33) Had 50+ attempts: Richard Brehaut, 2010 at Arizona State (56) Had 4 touchdown passes: Kevin Prince, 2011 vs. Colorado (4) Had 4 touchdown passes: Kevin Prince, 2011 vs. Colorado (4) Had more than four touchdown passes: Ben Olson, 2007 at Stanford (5) Threw four interceptions: Kevin Craft, 2008 at California Had 80+ yard pass completion: 91 yds., D. Olson/J. Cowan vs. Arizona State, 2005 Had 70+ yard pass completion: 76 yds., K.Prince/N.Rosario, vs. Arizona State, 2011 Had 60+ yard pass completion: 76 yds., K.Prince/N.Rosario, vs. Arizona State, 2011 Had 50+ yard pass completion: 54 yds., K.Prince/S. Evans vs. Colorado, 2011

#### UCLA INDIVIDUAL RECEIVING

Caught 10 or more passes: 11 by Marcedes Lewis at Arizona, 2005 Had 100+ yards receiving: 118 by Nelson Rosario at USC, 2011 Had 150+ yards receiving: 151 by Nelson Rosario vs. Arizona State, 2011 Had 200+ yards receiving: 230 by Craig Bragg vs. Oregon, 2003 Had back-to-back 100-yard games: Nelson Rosario, 2011 at USC (118), vs. Colorado (102) Pair of Bruins with 100+ yards receiving: Marcedes Lewis (108), Joe Cowan (109), Chris Markey (120) vs. Arizona State, 2005 Had 3 touchdown catches: 3 by Marcedes Lewis vs. Arizona, 2004 Had 4 touchdown catches: 4 by J.J. Stokes vs. Washington, 1993 Had 80+ yard reception: 91 by Joe Cowan vs. Arizona State, 2005

#### UCLA INDIVIDUAL DEFENSE

Had 15+ tackles: 15 by Tony Dye at K-State, 2010; 20 by Reggie Carter at BYU, 2008 Had more than 20 tackles: 21 by Eric Turner vs. Oregon, 1989 Had 3+ interceptions: Tevin McDonald (3) vs. California, 2011 Had 5+ tackles for loss: Robert Thomas (5) vs. Ohio State, 2001 Had 4+ sacks: Brendon Ayanbadejo (4) vs. USC, 1998 Blocked a punt: Dalton Hilliard at Arizona State, 2010

Blocked a PAT: Owamagbe Odighizuwa vs.Washington State, 2011 Blocked a field goal: Jerzy Siewierski vs. Oregon, 2009 UCLA recorded a safety: at Arizona, 2011

#### UCLA MISCELLANEOUS

Indiv. Scored 4+ TDs: 5 by Maurice Drew vs. Cal, 2005 (3 rush, 1 pass, 1 punt ret.) Indiv. kicked 50-yd. FG: 51 by Jeff Locke vs. Texas, 2011 Indiv. made 4+ field goals in a game: 4 by Kai Forbath vs. California, 2009 Indiv. made 5+ field goals in a game: 5 by Nate Fikse vs. Stanford, 2002 Indiv. attempted 5+ field goals in a game: 5 by Kai Forbath at Tennessee, 2009 Indiv. Returned Blocked FG for TD: Alterraun Verner vs. San Diego State, 2009 Indiv. Returned Blocked PG for TD:Alterraun Verner vs. San Diego State, 2009 Indiv. Returned Blocked PAT for score: Bret Lockett vs. Fresno State, 2008 Indiv. punted 10+ times: Aaron Perez, 10 vs. USC, 2008 Indiv. 5+ punts downs inside the 20: 5 by Chris Sailer at Houston, 1998 Indiv. had 80+ yard intercept. ret.: 89 by Alterraun Verner vs. Arizona, 2006 Indiv. had 100+ rushing and receiving yds: Skip Hicks vs. U.Wash., 1997 (147 rush./106 receiving) Scored four TDs in one quarter: fourth quarter at Oregon State, 2007 Scored 40+ points in one half. first half vs. Rice, 2005 (49) Scored 50+ points in one half: first half vs. Colorado, 1980 (56) Played a game in the rain: 2007 at Oregon State Played a game in the rain at home: 1982 vs. Oregon Played a game in 100° degree temperature: 2009 vs. Cal (100°)

#### **OPPONENT TEAM**

Kick return for touchdown: Jamal Miles at Arizona State, 2010 (99 yds) Punt return for touchdown: Jordan Poyer, at Oregon State, 2011 (85 yds) Interception return for touchdown: Terry Hawthorne, Illinois (39 yds) Scored upon by a blocked punt (TD): Lawrence Timmons, Florida St., 2006 (25 yards) Scored on a fumble recovery (TD): Malcolm Smith, USC, 2010 (68 yards) Scored on a safety: Tennessee, 2009 Scored on a failed extra point attempt: none Scored on a two-point conversion: at USC, 2011 50+ points scored: 50 at USC, 2011 Shutout at home: 2010 by Stanford (0-35) Shutout on road: 2011 at USC (0-50) Shutout on road: 2011 at USC (0-50) Rushed for 300+ yards: at Oregon, 2011 (352) Rushed for less than 25 yards: at Arizona State, 2008 (21) Passed for 400+ yards: at USC (423) Passed for less than 100 yards: at California, 2010 (68) Had 500+ yards total offense: at Oregon, 2011 (571) Had 600+ yards total offense: USC, 2005 (679) Had lost than 200 yards total offense: State Workshipston State Had less than 200 yards total off.: 181 by Washington State, 2009 Had less than 150 yards total off.: 182 by Arizona State, 2008 Had less than 100 yards total off.: 42 by Arizona State, 2008 Forced UCLA to have 5+ Turnovers: Notre Dame, 2007 (7) Intercepted four UCLA passes: California, 2008 (4) Intercepted five UCLA passes: Washington State, 2001 (5)

OPPONENT INDIVIDUAL RUSHING Rushed for 250+ yards: Reggie Bush, USC, 2005 (260) Rushed for 200+ yards: LaMichael James, at Oregon, 2011 (219) Had run of 75+ yards: Jahvid Best, California, 2009 (93) Had run of 50+ yards: Curtis McNeal, 2011 (73) Had 40+ rushing attempts: Jerome Harrison, Washington State, 2004 (42) Had 35+ rushing attempts: Dwight Tardy, Washington State, 2007 (37)

#### **OPPONENT INDIVIDUAL PASSING**

OPPONENT INDIVIDUAL PASSING Passed for 400+ yards: Matt Barkley, at USC, 2011 (423) Had 25+ completions: Matt Barkley, at USC, 2011 (35) Had 50+ attempts: Max Hall, BYU, 2007 (52) Completed a pass for 75+ yards: 78 by Brock Osweiler, at Arizona State, 2010 Completed a pass for 50+ yards: 60 by Nathan Scheelhaase, Illinois, 2011 Had 4+ touchdown passes: Jake Locker (4), Washington, 2007 Threw 4+ interceptions: (4) Zach Maynard, California, 2011

#### **OPPONENT INDIVIDUAL RECEIVING**

Caught 10+ passes: Marqise Lee, at USC, 2011 (13) Had 100+ yards receiving: Marqise Lee (224) and Robert Woods (113) at USC, 2011 Had 150+ yards receiving: Marqise Lee, at USC, 2011 (224) Had 200+ yards receiving: Marqise Lee, at USC, 2011 (224) Had 3 TD catches: Juron Criner, at Arizona, 2011 (3)

#### **OPPONENT DEFENSE**

Had 15+ tackles: Malcolm Smith, USC, 2009 (15) Had 2 interceptions: Marcus Ezeff, California (2) Had 3 sacks: Stephen Paea, Oregon State, 2009 (3) Blocked a punt: USC, 2008 Blocked a field goal: at Oregon State, 2011 Blocked a PAT: at Oregon State, 2011

OPPONENT MISCELLANEOUS Scored four touchdowns: Ron Dayne, 1998 Rose Bowl, (4) Kicked 50+ yard field goal:Thomas Weber, Arizona State, 2007 (53) Made five field goals: USC, 2004 Returned blocked field goal for score: Oregon State, 2002 Scored on blocked put: Florida State, 2006 Returned fumble for score: USC, 2010 Recovered a fumble for a score: at Houston, 2011 Returned Interception for score: Illinois, 2011 Returned a PAT for score: none



## UCLA Alumni Banking from Bank of America. Bank wherever, whenever, however you want.

#### Personal checking that shows your pride.

- Get the UCLA Alumni Association logo featured on your debit card and checks to show your pride and generate contributions to the UCLA Alumni Association with qualifying debit card purchases.\*
- **Our ATMs** are where you need them. No deposit slip or envelope required. Just feed your cash or check right into the ATM. With over 18,000 ATMs and 5,900 banking centers, there's bound to be one near you.
- **Online and Mobile Banking**\* provides secure access to your money wherever you are. Manage your account, check balances, transfer funds and set up email and Text Alerts.<sup>†</sup>

#### A credit card that shows your pride.

- Show your pride by using the UCLA Alumni credit card on your everyday purchases.
- Earn 1 point for every \$1 you spend in net retail purchases.
- **Redeem your points for great rewards** like unlimited cash, travel, merchandise, unique adventures and more.
- Our \$0 Liability Guarantee means you're not responsible for fraudulent charges on your credit or debit card. There's less hassle and fraudulent charges are credited back to your account as soon as the next day.▼

## To open your new checking or credit card account, visit bankofamerica.com/UCLA or your local Bank of America.



★ Standard check order fees apply.

- \* Web access is needed to use Mobile Banking. Check with your wireless carrier for fees that may apply. Mobile Banking is available to Online Banking enrollees only. All terms applicable to Online Banking apply to Mobile Banking. Must have Transfers and Bill Pay set up previously in Online Banking to use these functions in Mobile Banking. Not available with accounts in Washington and Idaho.
- † Alerts received as text messages on your mobile access device may incur a charge from your mobile access services provider. Alerts are not available for accounts located in Washington or Idaho.
- For information about the rates, fees and other costs and benefits associated with the use of this Rewards card, or to apply, go to the website listed above, call 1.866.438.6262, visit a Bank of America banking center or write to P.O. Box 15020, Wilmington, DE 19850. This credit card program is issued and administered by FIA Card Services, N.A. Visa is a registered trademark of Visa International Service Association, and is used by the issuer pursuant to license from Visa U.S.A., Inc. MasterCard is a registered trademark of America by the issuer pursuant to license. Bank of America and the Bank of America logo are registered trademarks of Bank of America Corporation.
- The \$0 Liability Guarantee covers fraudulent purchases and payments made by others using your Bank of America credit and debit cards. To be covered, report purchases made by others promptly, and don't share personal or account information with anyone. Access to funds next business day in most cases, pending resolution of claim. Consult customer and account agreements for full details.

By opening and/or using these products from Bank of America, you'll be providing valuable financial support to the UCLA Alumni Association.

A specialty account setup fee may apply to UCLA Alumni deposit accounts opened in banking centers and over the phone in some states. Other accounts and services, and the fees that apply to them, vary from state to state. Please review the information for your state in the Personal Schedule of Fees (at www.bankofamerica.com/feesataglance or at your local banking center) and in the Online Banking Service Agreement at www.bankofamerica.com/serviceagreement.

Bank of America, N.A. Member FDIC. ©2011 Bank of America Corporation

## **RECORDS: UCLA CAREER LEADERS**

DIIC	HING							
NUS		Years	Carries	TYG	YL	NYG	Avg	
Ι.	Gaston Green	1984-87	708	3,884	153	3,731	5.27	
2.	Freeman McNeil	1977-80	605	3,297	102	3,195	5.28	
3. 4.	DeShaun Foster	1998-01 1992-95	722 608	3,454 3,341	260 159	3,194 3,182	4.42 5.23	
<del>т</del> . 5.	Karim Abdul-Jabbar Wendell Tyler	1973-76	526	3,240	59	3,181	6.04	
6.		1993-94, 96-97	638	3,373	233	3,140	4.92	
7.	Theotis Brown	1976-78	526	2,954	40	2,914	5.54	
8.	Chris Markey	2004-07	579	2,882	149	2,733	4.72	
9.	Johnathan Franklin		506	2,801	132	2,669	5.28	
10. 11.	Kevin Nelson	1980-83 2003-05	574 481	2,687 2.650	104 147	2,583 2,503	4.50 5.20	
12.	Maurice Jones-Drew Kermit Johnson	1971-73	370	2,650	56	2,303	6.74	
13.	Kevin Williams	1989-92	418	2,348	133	2,215	5.30	
14.	Brian Brown	1986-90	456	2,175	76	2,099	4.60	
15.	James Owens	1975-78	414	2,134	60	2,074	5.01	
16.	Eric Ball	1985-88	401	2,041	57	1,984	4.95	
17. 18.	Kenny Washington Greg Jones	1937-39 1967-69	454 390	2,275 1,940	360 41	1,915 1,899	4.23 4.89	
19.	Manuel White	2001-04	408	1,893	79	1,814	4.45	
20.	John Sciarra	1972-75	371	2,168	355	1,813	4.89	
21.	Derrick Coleman	2008-11	341	1,840	60	1,780	5.22	
	SING							
	d on completions)	Years	Att Con		Yds	Pct		
1. 2.	Cade McNown Drew Olson		,	94 68 64 67	10,708 8,532	.555 .578		
2. 3.	Tom Ramsey	1979-82		41 50	6,168	.578		
4.	Cory Paus	1999-02		39 42	6,877	.538		
5.	Troy Aikman	1987-88		06 41	5,298	.648		
6.	Tommy Maddox	1990-91		91 33	5,363	.584		
7.	Wayne Cook	1991-94		52 34	4,723	.575		
<b>8.</b> 9.	Kevin Prince Kevin Craft	2009-11		<b>41 23</b>	<b>4,262</b> 3,063	<b>.545</b> .557		
9. 10.	Dennis Dummit	2008-09 1969-70		.92 9	3,063 4,356	.557		
11.	Gary Beban	1965-67		43 23	4,087	.524		
12.	Matt Stevens	1983-86		31 16	2,931	.536		
13.	Patrick Cowan	2005-08	411 2	17 15	2,478	.528		
14.	Rick Bashore	1976-79		01 20	2,840	.493		
15. 16.	Larry Zeno	1962-64 1979-83		99 21 98 15	2,857 2,480	.483 .680		
10. 17.	Rick Neuheisel Richard Brehaut	2009-11		70 IS	2,400	.660 .562		
	Steve Bono	1980-84		77 12	2,165	.562		
19.	Bob Waterfield	1941-44		61 24	2,824	.397		
20.	Ben Olson	2005-07	275 I	52 12	1,873	.563		
		2000 07	2/5 1					
DVC		2000 07	275 1					
PAS	SINGYARDS			np TD	Yds	Pct		
<b>PAS</b> 1.	SING YARDS Cade McNown	Years	Att Cor	n <b>p TD</b> 94 68	<b>Yds</b> 10,708	<b>Pct</b> .555		
1. 2.	Cade McNown Drew Olson	<b>Years</b> 1995-98   2002-05	<b>Att Co</b> r ,250 6 ,148 6	94 68 64 67	10,708 8,532	.555 .578		
1. 2. 3.	Cade McNown Drew Olson Cory Paus	<b>Years</b> 1995-98   2002-05   1999-02	<b>Att Cor</b> ,250 6 ,148 6 816 4	94 68 64 67 39 42	10,708 8,532 6,877	.555 .578 .538		
1. 2. 3. 4.	Cade McNown Drew Olson Cory Paus Tom Ramsey	Years 1995-98   2002-05   1999-02 1979-82	<b>Att Cor</b> ,250 6 ,148 6 816 4 751 4	94 68 64 67 39 42 41 50	10,708 8,532 6,877 6,168	.555 .578 .538 .587		
1. 2. 3. 4. 5.	Cade McNown Drew Olson Cory Paus Tom Ramsey Tommy Maddox	Years 1995-98 1 2002-05 1 1999-02 1979-82 1990-91	<b>Att Cor</b> ,250 6 ,148 6 816 4 751 4 670 3	94 68 64 67 39 42 41 50 91 33	10,708 8,532 6,877 6,168 5,363	.555 .578 .538 .587 .584		
1. 2. 3. 4.	Cade McNown Drew Olson Cory Paus Tom Ramsey	Years 1995-98   2002-05   1999-02 1979-82	<b>Att Con</b> ,250 6 ,148 6 816 4 751 4 670 3 627 4	94 68 64 67 39 42 41 50	10,708 8,532 6,877 6,168	.555 .578 .538 .587		
1. 2. 3. 4. 5. 6.	Cade McNown Drew Olson Cory Paus Tom Ramsey Tommy Maddox Troy Aikman	Years 1995-98   2002-05   1999-02 1979-82 1990-91 1987-88	<b>Att Con</b> ,250 6 ,148 6 816 4 751 4 670 3 627 4 612 3	94 68 64 67 39 42 41 50 91 33 06 41	10,708 8,532 6,877 6,168 5,363 5,298	.555 .578 .538 .587 .584 .648		
1. 2. 3. 4. 5. 6. 7. 8. <b>9.</b>	Cade McNown Drew Olson Cory Paus Tom Ramsey Tommy Maddox Troy Aikman Wayne Cook Dennis Dummit Kevin Prince	Years 1995-98 1 2002-05 1 1999-02 1979-82 1990-91 1987-88 1991-94 1969-70 2009-11	Att Con ,250 6 ,148 6 816 4 751 4 670 3 627 4 612 3 552 2 626 3	94         68           64         67           39         42           41         50           91         33           06         41           52         34           89         29           41         23	10,708 8,532 6,877 6,168 5,363 5,298 4,723 4,356 <b>4,262</b>	.555 .578 .538 .587 .584 .648 .575 .524 .524		
1. 2. 3. 4. 5. 6. 7. 8. <b>9.</b> 10.	Cade McNown Drew Olson Cory Paus Tom Ramsey Tommy Maddox Troy Aikman Wayne Cook Dennis Dummit <b>Kevin Prince</b> Gary Beban	Years 1995-98   2002-05   1999-02 1979-82 1990-91 1987-88 1991-94 1969-70 <b>2009-11</b> 1965-67	Att Con ,250 6 ,148 6 816 4 751 4 670 3 627 4 612 3 552 2 626 3 465 2	94         68           64         67           39         42           41         50           91         33           06         41           52         34           89         29           41         23           43         23	10,708 8,532 6,877 6,168 5,363 5,298 4,723 4,356 <b>4,262</b> 4,087	.555 .578 .538 .587 .584 .648 .575 .524 .524 .522		
1. 2. 3. 4. 5. 6. 7. 8. <b>9.</b> 10. 11.	Cade McNown Drew Olson Cory Paus Tom Ramsey Tommy Maddox Troy Aikman Wayne Cook Dennis Dummit <b>Kevin Prince</b> Gary Beban Kevin Craft	Years 1995-98 1 2002-05 1 1999-02 1979-82 1990-91 1987-88 1991-94 1969-70 <b>2009-11</b> 1965-67 2008-09	Att Con ,250 6 ,148 6 816 4 670 3 627 4 612 3 552 2 626 3 465 2 524 2	94         68           64         67           39         42           41         50           91         33           06         41           52         34           89         29           41         23           43         23           92         9	10,708 8,532 6,877 6,168 5,363 5,298 4,723 4,356 <b>4,262</b> 4,087 3,063	.555 .578 .538 .587 .584 .648 .575 .524 .524 .522 .557		
1. 2. 3. 4. 5. 6. 7. 8. <b>9.</b> 10. 11. 12.	Cade McNown Drew Olson Cory Paus Tom Ramsey Tommy Maddox Troy Aikman Wayne Cook Dennis Dummit <b>Kevin Prince</b> Gary Beban Kevin Craft Matt Stevens	Years 1995-98 1 2002-05 1 1999-02 1979-82 1990-91 1987-88 1991-94 1969-70 <b>2009-11</b> 1965-67 2008-09 1983-86	Att Cor ,250 6 ,148 6 816 4 751 4 670 3 627 4 612 3 552 2 626 3 465 2 524 2 431 2	94         68           64         67           39         42           41         50           91         33           06         41           52         34           89         29           41         23           92         9           31         16	10,708 8,532 6,877 6,168 5,363 5,298 4,723 4,356 <b>4,262</b> 4,087 3,063 2,931	.555 .578 .538 .587 .584 .648 .575 .524 .524 .522 .557 .536		
1. 2. 3. 4. 5. 6. 7. 8. <b>9.</b> 10. 11.	Cade McNown Drew Olson Cory Paus Tom Ramsey Tommy Maddox Troy Aikman Wayne Cook Dennis Dummit <b>Kevin Prince</b> Gary Beban Kevin Craft Matt Stevens Larry Zeno	Years 1995-98 1 2002-05 1 1999-02 1979-82 1990-91 1987-88 1991-94 1965-70 <b>2009-11</b> 1965-67 2008-09 1983-86 1962-64	Att Cor ,250 6 ,148 6 816 4 670 3 627 4 612 3 552 2 626 3 465 2 524 2 445 2 524 2 412 1	94         68           64         67           39         42           41         50           91         33           06         41           52         34           89         29           41         23           43         23           92         9	10,708 8,532 6,877 6,168 5,363 5,298 4,723 4,356 <b>4,262</b> 4,087 3,063	.555 .578 .538 .587 .584 .648 .575 .524 .522 .527 .536 .483		
1. 2. 3. 4. 5. 6. 7. 8. <b>9.</b> 10. 11. 12. 13.	Cade McNown Drew Olson Cory Paus Tom Ramsey Tommy Maddox Troy Aikman Wayne Cook Dennis Dummit <b>Kevin Prince</b> Gary Beban Kevin Craft Matt Stevens	Years 1995-98 1 2002-05 1 1999-02 1979-82 1990-91 1987-88 1991-94 1969-70 <b>2009-11</b> 1965-67 2008-09 1983-86	Att Con 250 6 148 6 816 4 751 4 670 3 627 4 612 3 552 2 626 3 465 2 524 2 524 2 524 2 431 2 408 2	94         68           64         67           39         42           41         50           91         33           06         41           52         34           89         29           41         23           92         9           31         16           99         21	10,708 8,532 6,877 6,168 5,363 5,298 4,723 4,356 <b>4,262</b> 4,087 3,063 2,931 2,857	.555 .578 .538 .587 .584 .648 .575 .524 .524 .522 .557 .536		
1. 2. 3. 4. 5. 6. 7. 8. <b>9.</b> 10. 11. 12. 13. 14. 15. 16.	Cade McNown Drew Olson Cory Paus Tom Ramsey Tommy Maddox Troy Aikman Wayne Cook Dennis Dummit <b>Kevin Prince</b> Gary Beban Kevin Craft Matt Stevens Larry Zeno Rick Bashore Bob Waterfield John Sciarra	Years 1995-98 1 2002-05 1 1999-02 1979-82 1990-91 1987-88 1991-94 1969-70 <b>2009-11</b> 1965-67 2008-09 1983-86 1962-64 1976-79 1941-44 1972-75	Att Cor ,250 6 ,148 6 816 4 751 4 670 3 627 4 612 3 552 2 626 3 552 2 465 2 524 2 412 1 408 2 408 2 409 1 299 1	94         68           64         67           39         42           41         50           91         33           06         41           52         34           89         29           41         23           99         31           16         99           99         21           01         20           61         24           48         15	10,708 8,532 6,877 6,168 5,298 4,723 4,356 <b>4,262</b> 4,087 3,063 2,931 2,857 2,840 2,824 2,651	.555 .578 .538 .587 .584 .648 .575 .524 .524 .525 .5257 .536 .483 .493 .397 .495		
1. 2. 3. 4. 5. 6. 7. 8. <b>9.</b> 10. 11. 12. 13. 14. 15. 16. 17.	Cade McNown Drew Olson Cory Paus Tom Ramsey Tommy Maddox Troy Aikman Wayne Cook Dennis Dummit <b>Kevin Prince</b> Gary Beban Kevin Craft Matt Stevens Larry Zeno Rick Bashore Bob Waterfield John Sciarra Rick Neuheisel	Years 1995-98   2002-05   1999-02 1979-82 1990-91 1987-88 1991-94 1969-70 <b>2009-11</b> 1965-67 2008-09 1983-86 1962-64 1976-79 1941-44 1972-75 1979-83	Att Cor 250 6 148 6 816 4 751 4 670 3 6670 3 6670 3 6670 3 552 2 552 2 552 2 552 2 465 2 524 2 431 2 408 2 408 2 408 2 408 1 299 1 299 1	94         68           64         67           39         42           41         50           91         33           06         41           52         34           89         29           41         23           392         9           31         16           99         21           01         20           61         24           88         15	10,708 8,532 6,877 6,168 5,363 5,298 4,723 4,356 <b>4,262</b> 4,087 3,063 2,931 2,857 2,840 2,824 2,651 2,480	.555 .578 .538 .587 .584 .648 .575 .524 .524 .522 .557 .536 .483 .493 .397 .495 .680		
1. 2. 3. 4. 5. 6. 7. 8. <b>9.</b> 10. 11. 12. 13. 14. 15. 16. 17. 18.	Cade McNown Drew Olson Cory Paus Tom Ramsey Tommy Maddox Troy Aikman Wayne Cook Dennis Dummit <b>Kevin Prince</b> Gary Beban Kevin Craft Matt Stevens Larry Zeno Rick Bashore Bob Waterfield John Sciarra Rick Neuheisel Patrick Cowan	Years 1995-98 1 2002-05 1 1999-02 1979-82 1990-91 1987-88 1991-94 1969-70 <b>2009-11</b> 1965-67 2008-09 1983-86 1962-64 1976-79 1941-44 1972-75 1979-83 2005-08	Att Cor 250 6 148 6 816 4 751 4 670 3 627 4 612 3 552 2 626 3 465 2 524 2 405 2 524 2 412 1 408 2 406 1 299 1 291 1 291 1 21	94         68           64         67           39         42           41         50           91         33           06         41           52         34           89         29           931         16           09         23           101         20           61         24           48         15           98         15           98         15           97         15	10,708 8,532 6,877 6,168 5,363 5,298 4,723 4,356 <b>4,262</b> 4,087 3,063 2,931 2,857 2,840 2,824 2,651 2,480 2,478	.555 .578 .538 .587 .584 .648 .575 .524 .522 .527 .536 .483 .493 .397 .495 .680 .528		
1. 2. 3. 4. 5. 6. 7. 8. <b>9.</b> 10. 11. 12. 13. 14. 15. 16. 17.	Cade McNown Drew Olson Cory Paus Tom Ramsey Tommy Maddox Troy Aikman Wayne Cook Dennis Dummit <b>Kevin Prince</b> Gary Beban Kevin Craft Matt Stevens Larry Zeno Rick Bashore Bob Waterfield John Sciarra Rick Neuheisel	Years 1995-98   2002-05   1999-02 1979-82 1990-91 1987-88 1991-94 1969-70 <b>2009-11</b> 1965-67 2008-09 1983-86 1962-64 1976-79 1941-44 1972-75 1979-83	Att Cor 250 6 148 6 816 4 751 4 670 3 627 4 612 3 552 2 465 2 524 2 431 2 412 1 408 2 408 2 406 1 299 1 291 1 315 1 2	94         68           64         67           39         42           41         50           91         33           06         41           52         34           89         29           41         23           392         9           31         16           99         21           01         20           61         24           88         15	10,708 8,532 6,877 6,168 5,363 5,298 4,723 4,356 <b>4,262</b> 4,087 3,063 2,931 2,857 2,840 2,824 2,651 2,480	.555 .578 .538 .587 .584 .648 .575 .524 .524 .522 .557 .536 .483 .493 .397 .495 .680		
1. 2. 3. 4. 5. 6. 7. 8. 9. 10. 11. 12. 13. 14. 15. 16. 17. 18. 19.	Cade McNown Drew Olson Cory Paus Tom Ramsey Tommy Maddox Troy Aikman Wayne Cook Dennis Dummit <b>Kevin Prince</b> Gary Beban Kevin Craft Matt Stevens Larry Zeno Rick Bashore Bob Waterfield John Sciarra Rick Neuheisel Patrick Cowan Steve Bono	Years 1995-98 1 2002-05 1 1999-02 1979-82 1990-91 1987-88 1991-94 1969-70 2009-11 1965-67 2008-09 1983-86 1962-64 1976-79 1941-44 1972-75 1979-83 2005-08 1980-84	Att Cor 250 6 148 6 816 4 751 4 670 3 627 4 612 3 552 2 465 2 524 2 431 2 412 1 408 2 408 2 406 1 299 1 291 1 315 1 2	94         68           64         67           39         42           41         50           91         33           06         41           52         34           89         29           41         23           92         9           31         16           99         21           01         20           61         24           48         15           98         15           17         15           77         12	10,708 8,532 6,877 6,168 5,363 5,298 4,723 4,356 4,262 4,087 3,063 2,931 2,857 2,840 2,824 2,651 2,840 2,824 2,651 2,478 2,165	.555 .578 .538 .538 .584 .648 .575 .524 .524 .525 .524 .525 .536 .483 .493 .397 .495 .680 .528 .562		
<ol> <li>1.</li> <li>2.</li> <li>3.</li> <li>4.</li> <li>5.</li> <li>6.</li> <li>7.</li> <li>8.</li> <li>9.</li> <li>10.</li> <li>11.</li> <li>12.</li> <li>13.</li> <li>14.</li> <li>15.</li> <li>16.</li> <li>17.</li> <li>18.</li> <li>19.</li> <li>20.</li> </ol>	Cade McNown Drew Olson Cory Paus Tom Ramsey Tommy Maddox Troy Aikman Wayne Cook Dennis Dummit <b>Kevin Prince</b> Gary Beban Kevin Craft Matt Stevens Larry Zeno Rick Bashore Bob Waterfield John Sciarra Rick Neuheisel Patrick Cowan Steve Bono	Years 1995-98   2002-05   1999-02 1979-82 1990-91 1987-88 1991-94 1969-70 <b>2009-11</b> 1965-67 2008-09 1983-86 1962-64 1976-79 1941-44 1972-75 1979-83 2005-08 1980-84 <b>2009-11</b>	Att Cor 250 6 816 4 751 4 670 3 6670 3 6627 4 612 3 552 2 552 2 6626 3 465 2 524 2 431 2 408 2 408 1 299 1 411 2 315 1 315 1	94         68           64         67           39         42           41         50           91         33           06         41           52         34           89         29           91         23           92         9           31         16           99         21           01         20           61         24           48         15           98         15           77         12           77         11	10,708 8,532 6,877 6,168 5,363 5,298 4,723 4,356 <b>4,262</b> 4,087 3,063 2,931 2,857 2,840 2,857 2,840 2,857 2,840 2,478 2,165 <b>2,138</b>	.555 .578 .538 .587 .584 .648 .575 .524 .522 .557 .536 .493 .397 .495 .620 .522 .557 .536 .495 .620 .522 .552 .545 .522 .557 .536 .495 .528 .528 .528 .522 .536 .495 .538 .538 .538 .538 .538 .538 .538 .53		
1. 2. 3. 4. 5. 6. 7. 8. <b>9.</b> 10. 11. 12. 13. 14. 15. 16. 17. 18. 19. <b>20.</b>	Cade McNown Drew Olson Cory Paus Tom Ramsey Tommy Maddox Troy Aikman Wayne Cook Dennis Dummit <b>Kevin Prince</b> Gary Beban Kevin Craft Matt Stevens Larry Zeno Rick Bashore Bob Waterfield John Sciarra Rick Neuheisel Patrick Cowan Steve Bono <b>Richard Brehaut</b>	Years 1995-98   2002-05   1999-02 1979-82 1990-91 1987-88 1991-94 1969-70 <b>2009-11</b> 1965-67 2008-09 1983-86 1965-67 2008-09 1983-86 1962-64 1976-79 1941-44 1972-75 1979-83 2005-08 1980-84 <b>2009-11</b>	Att Cor 250 6 148 6 816 4 751 4 670 3 627 4 612 3 552 2 626 3 465 2 524 2 408 2 408 2 408 1 299 1 411 2 315 1 315 1 Plays	94         68           64         67           39         42           41         50           91         33           06         41           52         34           89         29           41         23           92         9           31         16           99         21           01         20           61         24           48         15           98         15           17         12           77         12           Rush	10,708 8,532 6,877 6,168 5,363 5,298 4,223 4,356 4,262 4,087 2,931 2,837 2,840 2,824 2,651 2,480 2,478 2,165 2,138	.555 .578 .587 .584 .648 .575 .524 .522 .557 .483 .493 .397 .493 .528 .680 .528 .528 .522 .562 .562	Yds 285	
<ol> <li>1.</li> <li>2.</li> <li>3.</li> <li>4.</li> <li>5.</li> <li>6.</li> <li>7.</li> <li>8.</li> <li>9.</li> <li>10.</li> <li>11.</li> <li>12.</li> <li>13.</li> <li>14.</li> <li>15.</li> <li>16.</li> <li>17.</li> <li>18.</li> <li>19.</li> <li>20.</li> </ol>	Cade McNown Drew Olson Cory Paus Tom Ramsey Tommy Maddox Troy Aikman Wayne Cook Dennis Dummit <b>Kevin Prince</b> Gary Beban Kevin Craft Matt Stevens Larry Zeno Rick Bashore Bob Waterfield John Sciarra Rick Neuheisel Patrick Cowan Steve Bono <b>Richard Brehaut</b>	Years 1995-98   2002-05   1999-02 1979-82 1990-91 1987-88 1991-94 1969-70 <b>2009-11</b> 1965-67 2008-09 1983-86 1962-64 1976-79 1941-44 1972-75 1979-83 2005-08 1980-84 <b>2009-11</b>	Att Cor 250 6 148 6 816 4 751 4 670 3 627 4 612 3 552 2 626 3 465 2 524 2 405 2 524 2 405 2 524 2 406 1 299 1 291 1 315 1 315 1 Plays 1,563	94 68 64 67 39 42 41 50 91 33 06 41 52 34 89 29 41 23 43 23 92 9 31 16 99 21 01 20 61 24 48 15 98 15 17 15 77 12 77 11	10,708 8,532 6,877 6,168 5,363 5,298 4,723 4,356 4,262 4,087 3,063 2,931 2,857 2,840 2,824 2,651 2,478 2,165 2,138 Pas 10,70	.555 .578 .587 .587 .584 .648 .575 .524 .525 .524 .525 .557 .557 .557 .557 .557 .557 .557	,285	
1. 2. 3. 4. 5. 6. 7. 8. 9. 10. 11. 12. 13. 14. 15. 16. 17. 18. 19. 20. <b>TOT</b> 1. 2. 3.	Cade McNown Drew Olson Cory Paus Tom Ramsey Tommy Maddox Troy Aikman Wayne Cook Dennis Dummit <b>Kevin Prince</b> Gary Beban Kevin Craft Matt Stevens Larry Zeno Rick Bashore Bob Waterfield John Sciarra Rick Neuheisel Patrick Cowan Steve Bono <b>Richard Brehaut</b> <b>TAL OFFENSE</b> Cade McNown Drew Olson Cory Paus	Years 1995-98   2002-05   1999-02 1979-82 1990-91 1987-88 1991-94 1969-70 <b>2009-11</b> 1965-67 2008-09 1983-86 1962-64 1972-75 1979-83 2005-08 1980-84 <b>2009-11</b> <b>Years</b> 1995-98 2002-05 1995-98	Att Cor ,250 6 ,148 6 816 4 751 4 670 3 627 4 612 3 552 2 626 3 465 2 524 2 406 1 299 1 412 1 408 2 406 1 299 1 411 2 315 1 411 2 315 1 815 1 915 1	94 68 64 67 39 42 41 50 91 33 06 41 52 34 89 29 41 23 43 23 92 9 31 16 99 21 01 20 61 24 48 15 98 15 17 15 77 12 77 11 <b>Rush</b> 577 -208 -427	10,708 8,532 6,877 6,168 5,363 5,298 4,262 4,356 4,262 4,087 2,931 2,857 2,840 2,824 2,651 2,480 2,478 2,165 2,138 Pas 10,70 8,53 6,87	.555 .578 .587 .587 .584 .648 .575 .524 .522 .524 .522 .557 .536 .483 .397 .536 .493 .397 .528 .528 .528 .528 .528 .528 .528 .529 .557 .536 .538 .524 .537 .536 .524 .537 .536 .524 .537 .557 .557 .557 .557 .557 .557 .557	,285 ,324 ,450	
1. 2. 3. 4. 5. 6. 7. 8. <b>9.</b> 10. 11. 12. 13. 14. 15. 16. 17. 18. 19. <b>20.</b> <b>TOT</b> 1. 2. 3. 4.	Cade McNown Drew Olson Cory Paus Tom Ramsey Tommy Maddox Troy Aikman Wayne Cook Dennis Dummit <b>Kevin Prince</b> Gary Beban Kevin Craft Matt Stevens Larry Zeno Rick Bashore Bob Waterfield John Sciarra Rick Reuheisel Patrick Cowan Steve Bono <b>Richard Brehaut</b> <b>CAL OFFENSE</b> Cade McNown Drew Olson Cory Paus Tom Ramsey	Years 1995-98   1999-02 1979-82 1990-91 1987-88 1991-94 1969-70 2009-11 1965-67 2008-09 1983-86 1962-64 1976-79 1941-44 1972-75 1979-83 2005-08 1980-84 2009-11 Years 1995-98 2002-05 1999-02 1979-82	Att Cor ,250 6 ,148 6 816 4 751 4 670 3 627 4 612 3 552 2 626 3 465 2 524 2 406 1 299 1 291 1 411 2 315 1 315 1 Plays 1,563 1,347 9600 1,055	94 68 64 67 39 42 41 50 91 33 06 41 52 34 48 89 29 41 23 43 23 92 9 31 16 99 21 01 20 61 24 48 15 98 15 17 15 77 12 77 11 <b>Rush</b> 577 -208 -427 87 87	10,708 8,532 6,877 6,168 5,363 5,298 4,723 4,356 <b>4,262</b> 4,087 3,063 2,931 2,857 2,840 2,824 2,651 2,478 2,165 <b>2,138</b> <b>Pas</b> 10,70 8,53 6,87 6,16	.555 .578 .587 .587 .584 .648 .575 .524 .525 .524 .525 .557 .557 .557 .557 .557 .557 .557	,285 ,324 ,450 ,255	
1. 2. 3. 4. 5. 6. 7. 8. 9. 10. 11. 12. 13. 14. 15. 16. 17. 18. 19. 20. TOT 1. 2. 3. 4. 5.	Cade McNown Drew Olson Cory Paus Tom Ramsey Tommy Maddox Troy Aikman Wayne Cook Dennis Dummit <b>Kevin Prince</b> Gary Beban Kevin Craft Matt Stevens Larry Zeno Rick Bashore Bob Waterfield John Sciarra Rick Neuheisel Patrick Cowan Steve Bono <b>Richard Brehaut</b> <b>CAL OFFENSE</b> Cade McNown Drew Olson Cory Paus Tom Ramsey Tommy Maddox	Years 1995-98   2002-05   1999-02 1979-82 1990-91 1987-88 1991-94 1965-67 2008-09 1983-86 1962-64 1976-79 1941-44 1972-75 1979-83 2005-08 1980-84 2009-11 Years 1995-98 2002-05 1995-98 2002-05 1995-98 2002-05 1999-02 1979-82 1979-82 1970-83 2002-05 1999-02	Att Cor 250 6 148 6 816 4 4751 4 670 3 6670 3 552 2 552 2 552 2 465 2 524 2 431 2 406 1 299 1 412 1 408 2 406 1 299 1 411 2 315 1 815 1 Plays 1,537 960 1,055 837	94 68 64 67 39 42 41 50 91 33 06 41 52 34 89 29 81 23 89 29 91 16 99 21 01 20 61 24 81 5 98 15 17 15 77 12 77 11 88 87 77 22 77 11	10,708 8,532 6,877 6,168 5,363 5,298 4,723 4,356 <b>4,262</b> 4,087 3,063 2,931 2,857 2,840 2,480 2,480 2,426 2,480 2,478 2,165 <b>2,138</b> <b>Pas</b> 10,700 8,53 6,87 6,16 5,36	.555 578 587 587 584 648 552 524 552 552 552 552 552 552 552 552	,285 ,324 ,450 ,255 ,482	
1. 2. 3. 4. 5. 6. 7. 8. <b>9.</b> 10. 11. 12. 13. 14. 15. 16. 17. 18. 19. <b>20.</b> <b>TOT</b> 1. 2. 3. 4.	Cade McNown Drew Olson Cory Paus Tom Ramsey Tommy Maddox Troy Aikman Wayne Cook Dennis Dummit <b>Kevin Prince</b> Gary Beban Kevin Craft Matt Stevens Larry Zeno Rick Bashore Bob Waterfield John Sciarra Rick Neuheisel Patrick Cowan Steve Bono <b>Richard Brehaut</b> <b>TAL OFFENSE</b> Cade McNown Drew Olson Cory Paus Tom Ramsey Tommy Maddox Gary Beban	Years 1995-98   1999-02 1979-82 1990-91 1987-88 1991-94 1969-70 2009-11 1965-67 2008-09 1983-86 1962-64 1976-79 1941-44 1972-75 1979-83 2005-08 1980-84 2009-11 Years 1995-98 2002-05 1999-02 1979-82	Att Cor ,250 6 ,148 6 816 4 751 4 670 3 627 4 612 3 552 2 626 3 465 2 524 2 406 1 299 1 291 1 411 2 315 1 315 1 Plays 1,563 1,347 9600 1,055	94 68 64 67 39 42 41 50 91 33 06 41 52 34 89 29 41 23 43 23 92 9 21 01 20 61 24 48 15 98 15 17 15 77 12 77 11 <b>Rush</b> 577 -208 -427 87 119 1,271	10,708 8,532 6,877 6,168 5,363 5,298 4,723 4,356 <b>4,262</b> 4,087 3,063 2,931 2,857 2,840 2,824 2,651 2,478 2,165 <b>2,138</b> <b>Pas</b> 10,70 8,53 6,87 6,16	.555 .578 .587 .587 .584 .648 .575 .524 .525 .524 .525 .557 .536 .493 .397 .528 .528 .528 .528 .528 .528 .528 .528	,285 ,324 ,450 ,255	
1. 2. 3. 4. 5. 6. 7. 8. <b>9.</b> 10. 12. 13. 14. 15. 16. 17. 18. 19. <b>20.</b> <b>TOT</b> 1. 2. 3. 4. 5. 6. 7. 8 <b>.</b>	Cade McNown Drew Olson Cory Paus Tom Ramsey Tommy Maddox Troy Aikman Wayne Cook Dennis Dummit <b>Kevin Prince</b> Gary Beban Kevin Craft Matt Stevens Larry Zeno Rick Bashore Bob Waterfield John Sciarra Rick Neuheisel Patrick Cowan Steve Bono <b>Richard Brehaut</b> <b>CAL OFFENSE</b> Cade McNown Drew Olson Cory Paus Tom Ramsey Tommy Maddox Gary Beban Troy Aikman <b>Kevin Prince</b>	Years 1995-98   2002-05   1999-02 1979-82 1990-91 1987-88 1991-94 1965-67 2008-09 1983-86 1962-64 1976-79 1941-44 1972-75 1979-83 2005-08 1980-84 2009-11 Years 1995-98 2002-05 1995-98 2002-05 1995-98 2002-05 1997-82 1979-82 1979-82 1979-82 1979-82 1979-82 1979-82 1979-82 1979-82 1979-82 1979-82 1979-82 1979-82 1979-82 1979-82 1979-82 1979-82 1979-82 1979-82 1979-82 1979-82 1979-82 1979-82 1979-82 1979-82 1979-82 1979-82 1979-82 1979-82 1979-82 1979-82 1979-82 1979-82 1979-82 1979-82 1979-82 1979-82 1979-82 1979-82 1979-82 1979-82 1979-82 1979-82 1979-82 1979-82 1979-82 1979-82 1979-82 1979-82 1979-82 1979-82 1979-82 1979-82 1979-82 1979-82 1979-82 1979-82 1979-82 1979-82 1979-82 1979-82 1979-82 1979-82 1979-82 1979-82 1979-82 1979-82 1979-82 1979-82 1979-82 1979-82 1979-82 1979-82 1979-82 1979-82 1979-82 1979-82 1979-82 1979-82 1979-82 1979-82 1979-82 1979-82 1979-82 1979-82 1979-82 1979-82 1979-82 1979-82 1979-82 1979-82 1979-82 1979-82 1979-82 1979-82 1979-82 1979-82 1979-82 1979-82 1979-82 1979-82 1979-82 1979-82 1979-82 1979-82 1979-82 1979-82 1979-82 1979-82 1979-82 1979-82 1979-82 1979-82 1979-82 1979-82 1979-82 1979-82 1979-82 1979-82 1979-82 1979-82 1979-82 1979-82 1979-82 1979-82 1979-82 1979-82 1979-82 1979-82 1979-82 1979-82 1979-82 1979-82 1979-82 1979-82 1979-82 1979-82 1979-82 1979-82 1979-82 1979-82 1979-82 1970-82 1970-82 1970-82 1970-82 1970-82 1970-82 1970-82 1970-82 1970-82 1970-82 1970-82 1970-82 1970-82 1970-82 1970-82 1970-82 1970-82 1970-82 1970-82 1970-82 1970-82 1970-82 1970-82 1970-82 1970-82 1970-82 1970-82 1970-82 1970-82 1970-82 1970-82 1970-82 1970-82 1970-82 1970-82 1970-82 1970-82 1970-82 1970-82 1970-82 1970-82 1970-82 1970-82 1970-82 1970-82 1970-82 1970-82 1970-82 1970-82 1970-82 1970-82 1970-82 1970-82 1970-82 1970-82 1970-82 1970-82 1970-82 1970-82 197	Att Cor 250 6 148 6 816 4 4751 4 670 3 627 4 612 3 552 2 626 3 465 2 524 2 431 2 406 1 299 1 412 1 408 2 406 1 299 1 412 3 515 1 315 1 Plays 1,547 940 1,555 837 784 862	94 68 64 67 39 42 41 50 91 33 06 41 52 34 89 29 41 23 43 23 92 9 31 16 99 21 01 20 61 24 89 29 91 16 99 21 01 20 61 24 81 5 98 15 17 15 77 12 77 11 8 8 8 8 577 77 22 77 11 8 77 12 77 12 77 12 77 11 77 22 77 21 77 22 77 22 77 11 77 22 77 22 77 22 77 22 77 22 77 23 77 22 77 23 77 23 77 23 77 23 77 23 77 23 77 23 77 23 77 23 77 24 77 24 77 20 77 24 77 11 77 22 77 11 77 22 77 11	10,708 8,532 6,877 6,168 5,363 5,298 4,723 4,356 4,723 4,356 4,723 4,356 4,723 4,356 4,723 4,356 4,723 4,356 4,723 4,356 2,931 2,857 2,840 2,480 2,480 2,478 2,165 2,138 Pas 10,700 8,533 6,87 6,16 5,36 4,08 5,29 4,26 5,36 4,08 5,29 4,26 5,29 4,26 5,29 4,26 5,29 4,26 5,29 4,26 5,29 4,26 5,29 4,26 5,29 4,26 5,29 5,29 5,29 5,29 5,29 5,29 5,20 5,20 5,20 5,20 5,20 5,20 5,20 5,20	.555 .578 .587 .584 .648 .575 .524 .525 .524 .525 .525 .525 .525 .52	,285 ,324 ,450 ,255 ,482 ,358 ,294 <b>,975</b>	
1. 2. 3. 4. 5. 6. 7. 8. 9. 10. 11. 12. 13. 14. 15. 16. 17. 18. 19. 20. <b>TOT</b> 1. 2. 3. 4. 5. 6. 7. 8. 9. 9.	Cade McNown Drew Olson Cory Paus Tom Ramsey Tommy Maddox Troy Aikman Wayne Cook Dennis Dummit <b>Kevin Prince</b> Gary Beban Kevin Craft Matt Stevens Larry Zeno Rick Bashore Bob Waterfield John Sciarra Rick Neuheisel Patrick Cowan Steve Bono <b>Richard Brehaut</b> <b>CAL OFFENSE</b> Cade McNown Drew Olson Cory Paus Tom Ramsey Tommy Maddox Gary Beban Troy Aikman <b>Kevin Prince</b> Wayne Cook	Years 1995-98   2002-05   1999-02 1979-82 1990-91 1987-88 1991-94 1969-70 <b>2009-11</b> 1965-67 2008-09 1983-86 1962-64 1976-79 1941-44 1972-75 1979-83 2005-08 1980-84 <b>2009-11</b> <b>Years</b> 1995-98 2002-05 1979-82 2002-05 1979-82 1990-91 1965-67 1987-88 <b>2009-11</b>	Att Cor ,250 6 ,148 6 816 4 670 3 627 4 612 3 552 2 626 3 465 2 524 2 524 2 406 1 299 1 412 1 408 2 291 1 411 2 315 1 411 2 315 1 915 3 1,563 1,563 1,575 8 877 960 1,055 837 784 862 746	94 68 64 67 39 42 41 50 91 33 06 41 52 34 89 29 41 23 43 23 92 9 21 01 20 61 24 48 15 98 15 17 15 77 12 77 11 <b>Rush</b> 577 77 12 77 11 87 19 1,271 -213 -185	10,708 8,532 6,877 6,168 5,363 5,298 4,262 4,087 2,931 2,857 2,840 2,824 2,651 2,480 2,478 2,165 2,138 Pas 10,70 8,53 6,87 6,16 5,36 4,08 5,29 4,400 8,53 6,87 6,16 5,36 4,08 5,29 4,20 2,478 2,165 2,138	.555 578 587 .587 .584 .648 .575 .524 .525 .524 .525 .524 .522 .557 .536 .483 .397 .528 .528 .528 .528 .528 .528 .528 .528	,285 ,324 ,450 ,255 ,482 ,358 ,294 , <b>975</b> ,538	
1. 2. 3. 4. 5. 6. 7. 8. 9. 10. 11. 12. 13. 14. 15. 16. 17. 18. 19. 20. <b>TOT</b> 1. 2. 3. 44. 5. 6. 7. 8. 9. 10.	Cade McNown Drew Olson Cory Paus Tom Ramsey Tommy Maddox Troy Aikman Wayne Cook Dennis Dummit <b>Kevin Prince</b> Gary Beban Kevin Craft Matt Stevens Larry Zeno Rick Bashore Bob Waterfield John Sciarra Rick Neuheisel Patrick Cowan Steve Bono <b>Richard Brehaut</b> <b>CAL OFFENSE</b> Cade McNown Drew Olson Cory Paus Tom Ramsey Tom Ramsey Tom Ramsey Tom Ramsey Tom Ramsey Tom Aikman <b>Kevin Prince</b> Wayne Cook John Sciarra	Years 1995-98   1999-02 1979-82 1990-91 1987-88 1991-94 1969-70 2009-11 1965-67 2008-09 1983-86 1962-64 1972-75 1979-83 2005-08 1980-84 2009-11 Years 1995-98 2002-05 1999-02 1979-82 1995-98 2002-05 1999-02 1979-82 1995-98 2002-05 1999-02 1979-82 1990-91 1965-67 1987-88 2009-11 1965-67 1987-88 2009-11	Att Cor ,250 6 ,148 6 816 4 751 4 670 3 627 4 612 3 552 2 626 3 465 2 524 2 408 2 408 2 406 1 299 1 291 1 411 2 315 1 315 1 315 1 Plays 1,563 1,347 9600 1,055 837 784 862 746 670	94 68 64 67 39 42 41 50 91 33 06 41 52 34 48 89 29 41 23 43 23 92 9 31 16 99 21 01 20 61 24 48 15 98 15 17 15 77 12 77 11 <b>Rush</b> 577 -208 -477 87 119 1,271 -4 <b>713</b> -185 -1813	10,708 8,532 6,877 6,168 5,363 5,298 4,723 4,356 4,262 4,087 3,063 2,931 2,857 2,840 2,824 2,651 2,478 2,165 2,138 Pas 10,70 8,53 6,16 5,36 4,08 5,29 4,22 4,72 2,655	.555 .578 .587 .587 .584 .648 .575 .524 .525 .524 .525 .527 .536 .483 .397 .495 .528 .528 .528 .528 .528 .528 .528 .52	,285 ,324 ,450 ,255 ,482 ,358 ,294 , <b>975</b> ,538 ,464	
1. 2. 3. 4. 5. 6. 7. 8. 9. 10. 11. 12. 13. 14. 15. 16. 17. 18. 19. 20. <b>TOT</b> 1. 2. 3. 4. 5. 6. 7. 8. 9. 9.	Cade McNown Drew Olson Cory Paus Tom Ramsey Tommy Maddox Troy Aikman Wayne Cook Dennis Dummit <b>Kevin Prince</b> Gary Beban Kevin Craft Matt Stevens Larry Zeno Rick Bashore Bob Waterfield John Sciarra Rick Neuheisel Patrick Cowan Steve Bono <b>Richard Brehaut</b> <b>CAL OFFENSE</b> Cade McNown Drew Olson Cory Paus Tom Ramsey Tommy Maddox Gary Beban Troy Aikman <b>Kevin Prince</b> Wayne Cook	Years 1995-98   2002-05   1999-02 1979-82 1990-91 1987-88 1991-94 1969-70 <b>2009-11</b> 1965-67 2008-09 1983-86 1962-64 1976-79 1941-44 1972-75 1979-83 2005-08 1980-84 <b>2009-11</b> <b>Years</b> 1995-98 2002-05 1979-82 2002-05 1979-82 1990-91 1965-67 1987-88 <b>2009-11</b>	Att Cor ,250 6 ,148 6 816 4 670 3 627 4 612 3 552 2 626 3 465 2 524 2 524 2 406 1 299 1 412 1 408 2 291 1 411 2 315 1 411 2 315 1 915 3 1,563 1,563 1,575 8 877 960 1,055 837 784 862 746	94 68 64 67 39 42 41 50 91 33 06 41 52 34 89 29 41 23 43 23 92 9 31 16 99 21 01 20 61 24 48 15 98 15 17 15 77 12 77 11 87 77 11 87 77 11 87 77 13 -185 1,271 -185 1,271 -185 -185 -185	10,708 8,532 6,877 6,168 5,363 5,298 4,723 4,356 <b>4,262</b> 4,087 3,063 2,931 2,857 2,840 2,480 2,426 2,480 2,472 2,480 2,478 <b>2,138</b> <b>Pas</b> 10,700 8,533 6,87 6,16 5,36 4,08 5,29 <b>4,26</b> 4,72 2,655 4,35	.555 578 587 587 584 648 552 524 552 557 552 557 552 552 552 552 552 552	,285 ,324 ,450 ,255 ,482 ,358 ,294 , <b>975</b> ,538	
1. 2. 3. 4. 5. 6. 7. 8. 9. 10. 11. 12. 13. 14. 15. 16. 17. 18. 19. 20. <b>TOT</b> 1. 2. 3. 44. 5. 6. 7. 8. 9. 10. 11. 12. 13.	Cade McNown Drew Olson Cory Paus Tom Ramsey Tommy Maddox Troy Aikman Wayne Cook Dennis Dummit Kevin Prince Gary Beban Kevin Craft Matt Stevens Larry Zeno Rick Bashore Bob Waterfield John Sciarra Rick Neuheisel Patrick Cowan Steve Bono Richard Brehaut CAL OFFENSE Cade McNown Drew Olson Cory Paus Tom Ramsey Tommy Maddox Gary Beban Troy Aikman Kevin Prince Wayne Cook John Sciarra Dennis Dummit Gaston Green Larry Zeno	Years 1995-98   1999-02 1979-82 1990-91 1987-88 1991-94 1969-70 2009-11 1965-67 2008-09 1983-86 1962-64 1972-75 1979-83 2005-08 1980-84 2009-11 Years 1995-98 2002-05 1995-98 2002-05 1995-98 2002-05 1995-98 2002-05 1995-98 2002-05 1995-98 2002-05 1995-98 2002-05 1995-98 2002-05 1995-98 2002-05 1995-98 2002-05 1995-98 2002-05 1995-98 2002-05 1995-98 2002-05 1995-98 2002-05 1995-98 2002-05 1995-98 2002-05 1995-98 2002-05 1995-98 2002-05 1995-98 2002-05 1995-98 2002-05 1995-98 2002-05 1995-98 2002-05 1995-98 2002-05 1995-98 2002-05 1995-98 2002-05 1991-94 1991-94 1991-94 1995-98 2002-05 1991-94 1991-94 1991-94 1991-94 1991-94 1991-94 1991-94 1991-94 1991-94 1991-94 1991-94 1991-94 1992-98 2002-05 1991-94 1992-98 2002-05 1995-98 2002-05 1991-94 1991-94 1991-94 1991-94 1991-94 1991-94 1991-94 1991-94 1991-94 1991-94 1991-94 1991-94 1991-94 1991-94 1991-94 1991-94 1991-94 1991-94 1991-94 1991-94 1991-94 1991-94 1991-94 1991-94 1991-94 1991-94 1991-94 1991-94 1991-94 1991-94 1991-94 1991-94 1991-94 1991-94 1991-94 1991-94 1991-94 1991-94 1991-94 1991-94 1991-94 1991-94 1991-94 1991-94 1991-94 1991-94 1991-94 1991-94 1991-94 1991-94 1991-94 1991-94 1991-94 1991-94 1991-94 1991-94 1991-94 1991-94 1991-94 1991-94 1991-94 1991-94 1991-94 1991-94 1991-94 1991-94 1991-94 1991-94 1991-94 1991-94 1991-94 1991-94 1991-94 1991-94 1991-94 1991-94 1991-94 1991-94 1991-94 1991-94 1991-94 1991-94 1991-94 1991-94 1991-94 1991-94 1991-94 1991-94 1991-94 1991-94 1991-94 1991-94 1991-94 1991-94 1991-94 1991-94 1991-94 1991-94 1991-94 1991-94 1991-94 1991-94 1991-94 1991-94 1991-94 1991-94 1991-94 1991-94 1991-94 1991-94 1991-94 1991-94 1991-94 1991-94 1991-94 1991-94 1991-94 1991-94 1991-94 1991-94 1991-94 1991-94 1991-94 1991-94 1991-94 1991-94 1991-94 1991-94 1991-94 1991-94 1991-94 1991-94 1991-94 1991-94 1991-	Att Cor 250 6 148 6 816 4 751 4 670 3 627 4 612 3 552 2 626 3 465 2 524 2 408 2 412 1 411 2 315 1 315 1 817 815 837 940 937 784 862 746 670 726 709 701	94 68 64 67 39 42 41 50 91 33 06 41 52 34 89 29 41 23 43 23 92 9 31 16 99 21 01 20 61 24 48 15 98 15 17 15 77 12 77 11 <b>Rush</b> 577 -208 -477 87 119 1,271 -4 713 -185 2,731 751	10,708 8,532 6,877 6,168 5,363 5,298 4,723 4,356 4,262 4,087 3,063 2,931 2,857 2,840 2,824 2,651 2,478 2,165 2,138 Pas 10,70 8,53 6,87 6,16 5,36 4,08 5,29 4,22 4,26 5,36 2,25 4,35 6,16 5,36 2,25 4,35 6,16 5,36 2,25 4,25 2,25 4,35 6,16 5,36 2,25 4,25 2,25 4,35 6,16 7,25 2,25 2,25 2,25 2,25 2,25 2,25 2,25	.555 .578 .587 .587 .584 .648 .525 .524 .525 .525 .525 .525 .525 .525	,285 ,324 ,450 ,255 ,482 ,358 ,294 <b>975</b> ,538 ,464 ,297 ,744 ,607	
1. 2. 3. 4. 5. 6. 7. 8. 9. 10. 11. 12. 13. 14. 15. 16. 17. 18. 19. 20. <b>TOT</b> 1. 2. 3. 4. 5. 6. 7. 8. 9. 10. 11. 12. 13. 14. 15. 16. 7. 18. 9. 19. 19. 19. 19. 19. 19. 19. 19. 19.	Cade McNown Drew Olson Cory Paus Tom Ramsey Tommy Maddox Troy Aikman Wayne Cook Dennis Dummit <b>Kevin Prince</b> Gary Beban Kevin Craft Matt Stevens Larry Zeno Rick Bashore Bob Waterfield John Sciarra Rick Neuheisel Patrick Cowan Steve Bono <b>Richard Brehaut</b> <b>CAL OFFENSE</b> Cade McNown Drew Olson Cory Paus Tom Ramsey Tommy Maddox Gary Beban Troy Aikman <b>Kevin Prince</b> Wayne Cook John Sciarra Dennis Dummit Gaston Green Larry Zeno Rick Bashore	Years 1995-98   2002-05   1999-02 1979-82 1990-91 1987-88 1991-94 1965-67 2008-09 1983-86 1962-64 1976-79 1941-44 1972-75 1979-83 2005-08 1980-84 2009-11 Years 1995-98 2002-05 1995-98 2002-05 1995-98 2002-05 1995-98 2002-05 1995-98 2002-11 Years 1995-98 2002-11 1965-67 1987-88 2009-11 1991-94 1972-75 1965-70 1963-70 1964-87 1962-64 1976-79	Att Cor 250 6 816 4 751 4 670 3 6627 4 612 3 552 2 662 3 465 2 524 2 431 2 406 1 299 1 412 1 408 2 406 1 299 1 412 3 515 1 315 1 913 15 1 914 1 929 1 411 2 315 1 915 1 917 8 937 784 862 746 670 709 720 701 720	94 68 64 67 39 42 41 50 91 33 06 41 52 34 43 23 92 9 31 16 99 21 01 20 61 24 48 15 98 15 17 15 77 12 77 11 <b>Rush</b> 577 7 11 <b>Rush</b> 577 12 77 11 <b>Rush</b> 577 12 77 11 -208 -427 87 87 119 1,271 -45 185 181 -185 1,813 -59 2,731 750 592	10,708 8,532 6,877 6,168 5,363 5,298 4,723 3,063 2,931 2,857 2,840 2,480 2,478 2,480 2,478 2,480 2,478 2,165 2,138 Pas 10,700 8,533 6,87 6,16 5,366 4,08 5,29 4,26 5,366 4,08 5,29 4,26 5,366 4,10 5,367 2,857 2,854 4,72 2,655 2,854 4,722 2,655 2,854 4,723 2,855 2,854 4,723 2,855 2,854 4,723 2,855 2,854 4,723 2,855 2,854 4,723 2,855 2,854 4,723 2,857 2,857 2,857 2,857 2,857 2,857 2,857 2,857 2,857 2,857 2,857 2,857 2,857 2,857 2,857 2,857 2,857 2,857 2,857 2,857 2,857 2,857 2,857 2,857 2,857 2,857 2,857 2,857 2,857 2,857 2,857 2,857 2,857 2,857 2,857 2,857 2,857 2,857 2,857 2,857 2,857 2,857 2,857 2,857 2,857 2,857 2,857 2,857 2,857 2,857 2,857 2,857 2,857 2,857 2,857 2,857 2,857 2,857 2,857 2,857 2,857 2,857 2,857 2,857 2,857 2,857 2,857 2,857 2,857 2,857 2,857 2,857 2,857 2,857 2,857 2,857 2,857 2,857 2,857 2,857 2,857 2,857 2,857 2,857 2,857 2,857 2,857 2,857 2,857 2,857 2,857 2,857 2,857 2,857 2,857 2,857 2,857 2,857 2,857 2,857 2,857 2,857 2,265 2,857 2,857 2,857 2,857 2,857 2,857 2,857 2,857 2,857 2,857 2,857 2,265 2,857 2,857 2,857 2,857 2,857 2,857 2,265 2,857 2,857 2,857 2,857 2,857 2,857 2,857 2,857 2,857 2,857 2,857 2,857 2,285 2,2857 2,2857 2,2857 2,2857 2,2857 2,2857 2,2857 2,2857 2,2857 2,2857 2,2857 2,2857 2,2857 2,2857 2,2857 2,2857 2,2857 2,2857 2,2857 2,2857 2,2857 2,2857 2,2857 2,2857 2,2857 2,2857 2,2857 2,2857 2,2857 2,2857 2,2857 2,2857 2,2857 2,2857 2,2857 2,2857 2,2857 2,2857 2,2857 2,2857 2,2857 2,2857 2,2857 2,2857 2,2857 2,2857 2,2857 2,2857 2,2857 2,2857 2,2857 2,2857 2,2857 2,2857 2,2857 2,2857 2,2857 2,2857 2,2857 2,2857 2,2857 2,2857 2,2857 2,2857 2,2857 2,2857 2,2857 2,2857 2,2857 2,2857 2,2857 2,2857 2,2857 2,2857 2,2857 2,2857 2,2857 2,2857 2,2857 2,2857 2,2857 2,2857 2,2857 2,2857 2,2857 2,2857 2,2857 2,2857 2,2857 2,2857 2,2857 2,2857 2,2857 2,2857 2,2857 2,2857 2,2857 2,2857 2,2857 2,28577 2,28577 2,285777 2,28577777777777777777777777777777777777	.555 .578 .587 .584 .587 .524 .524 .525 .524 .525 .525 .525 .525	,285 ,324 ,450 ,255 ,482 ,358 ,294 <b>975</b> ,538 ,464 ,297 ,744 ,607 ,432	
1. 2. 3. 4. 5. 6. 7. 8. 9. 10. 11. 12. 13. 14. 15. 16. 17. 18. 19. 20. TOT 1. 2. 3. 4. 5. 6. 7. 8. 9. 10. 11. 12. 13. 14. 15. 16. 17. 18. 19. 10. 11. 12. 13. 14. 15. 15. 16. 15. 16. 15. 16. 15. 16. 15. 16. 15. 16. 15. 16. 15. 16. 15. 16. 15. 16. 15. 16. 15. 16. 15. 16. 15. 16. 15. 16. 15. 16. 15. 16. 15. 16. 15. 16. 15. 16. 15. 16. 15. 16. 15. 16. 15. 16. 15. 16. 15. 16. 15. 16. 15. 15. 15. 15. 15. 15. 15. 15. 15. 15	Cade McNown Drew Olson Cory Paus Tom Ramsey Tommy Maddox Troy Aikman Wayne Cook Dennis Dummit <b>Kevin Prince</b> Gary Beban Kevin Craft Matt Stevens Larry Zeno Rick Bashore Bob Waterfield John Sciarra Rick Neuheisel Patrick Cowan Steve Bono <b>Richard Brehaut</b> <b>CAL OFFENSE</b> Cade McNown Drew Olson Cory Paus Tom Ramsey Tommy Maddox Gary Beban Troy Aikman <b>Kevin Prince</b> Wayne Cook John Sciarra Dennis Dummit Gaston Green Larry Zeno Rick Bashore Paul Cameron	Years 1995-98   2002-05   1999-02 1979-82 1990-91 1987-88 1991-94 1969-70 2009-11 1965-67 2008-09 1983-86 1962-64 1976-79 1941-44 1972-75 1979-83 2005-08 1980-84 2009-11 Years 1995-98 2002-05 1999-02 1979-82 1990-91 1965-67 1987-88 2009-11 1991-94 1972-75 1969-70 1984-87 1962-64 1976-79 1961-53	Att Cor 250 6 816 4 670 3 627 4 612 3 552 2 524 2 524 2 524 2 524 2 524 2 524 2 431 2 406 1 299 1 411 2 315 1 411 2 315 1 999 1 411 2 315 1 999 7 716 670 726 700 726 700 726 700 716 700 716	94 68 64 67 39 42 41 50 91 33 06 41 52 34 89 29 41 23 43 23 92 9 21 01 20 61 24 48 15 98 15 17 15 77 12 77 11 88 -427 87 77 12 77 11 19 1,271 -208 -427 87 119 1,271 -213 -133 -592 2,731 750 592 1,451	10,708 8,532 6,877 6,168 5,363 5,293 4,356 4,262 4,087 2,931 2,857 2,840 2,824 2,651 2,480 2,478 2,165 2,138 Pas 10,70 8,53 6,87 6,16 5,36 4,08 5,29 4,26 5,36 4,08 5,29 4,26 5,36 5,36 1,285 5,29 4,26 5,36 5,36 5,36 5,36 5,36 5,36 5,36 5,3	.555 .578 .587 .584 .587 .584 .648 .575 .524 .557 .524 .557 .526 .557 .536 .483 .397 .528 .528 .528 .528 .528 .528 .528 .528	,285 ,324 ,450 ,255 ,482 ,294 ,975 ,538 ,464 ,297 ,744 ,607 ,432 ,332	
1. 2. 3. 4. 5. 6. 7. 8. 9. 10. 11. 12. 13. 14. 15. 16. 17. 18. 19. 20. <b>TOT</b> 1. 2. 3. 4. 5. 6. 7. 8. 9. 10. 11. 12. 13. 14. 15. 16. 7. 18. 9. 19. 19. 19. 19. 19. 19. 19. 19. 19.	Cade McNown Drew Olson Cory Paus Tom Ramsey Tommy Maddox Troy Aikman Wayne Cook Dennis Dummit <b>Kevin Prince</b> Gary Beban Kevin Craft Matt Stevens Larry Zeno Rick Bashore Bob Waterfield John Sciarra Rick Neuheisel Patrick Cowan Steve Bono <b>Richard Brehaut</b> <b>CAL OFFENSE</b> Cade McNown Drew Olson Cory Paus Tom Ramsey Tommy Maddox Gary Beban Troy Aikman <b>Kevin Prince</b> Wayne Cook John Sciarra Dennis Dummit Gaston Green Larry Zeno Rick Bashore	Years 1995-98   2002-05   1999-02 1979-82 1990-91 1987-88 1991-94 1965-67 2008-09 1983-86 1962-64 1976-79 1941-44 1972-75 1979-83 2005-08 1980-84 2009-11 Years 1995-98 2002-05 1995-98 2002-05 1995-98 2002-05 1995-98 2002-05 1995-98 2002-11 Years 1995-98 2002-11 1965-67 1987-88 2009-11 1991-94 1972-75 1965-70 1963-70 1964-87 1962-64 1976-79	Att Cor 250 6 816 4 751 4 670 3 6627 4 612 3 552 2 662 3 465 2 524 2 431 2 406 1 299 1 412 1 408 2 406 1 299 1 412 3 515 1 315 1 913 15 1 914 1 929 1 411 2 315 1 915 1 917 8 937 784 862 746 670 709 720 701 720	94 68 64 67 39 42 41 50 91 33 06 41 52 34 89 29 41 23 43 23 92 9 31 16 99 21 01 20 061 24 48 15 98 15 17 15 77 12 77 11 <b>Rush</b> 577 -208 -477 119 1,271 1 -4 713 -185 92 ,731 1,59 2,731 1,59 2,731 1,59 2,731 1,59 2,731 1,59 2,731 1,59 2,731	10,708 8,532 6,877 6,168 5,363 5,298 4,723 3,063 2,931 2,857 2,840 2,480 2,478 2,480 2,478 2,480 2,478 2,165 2,138 Pas 10,700 8,533 6,87 6,16 5,366 4,08 5,29 4,26 5,366 4,08 5,29 4,26 5,366 4,10 5,367 2,857 2,854 4,72 2,655 2,854 4,722 2,655 2,854 4,723 2,855 2,854 4,723 2,855 2,854 4,723 2,855 2,854 4,723 2,855 2,854 4,723 2,855 2,854 4,723 2,857 2,857 2,857 2,857 2,857 2,857 2,857 2,857 2,857 2,857 2,857 2,857 2,857 2,857 2,857 2,857 2,857 2,857 2,857 2,857 2,857 2,857 2,857 2,857 2,857 2,857 2,857 2,857 2,857 2,857 2,857 2,857 2,857 2,857 2,857 2,857 2,857 2,857 2,857 2,857 2,857 2,857 2,857 2,857 2,857 2,857 2,857 2,857 2,857 2,857 2,857 2,857 2,857 2,857 2,857 2,857 2,857 2,857 2,857 2,857 2,857 2,857 2,857 2,857 2,857 2,857 2,857 2,857 2,857 2,857 2,857 2,857 2,857 2,857 2,857 2,857 2,857 2,857 2,857 2,857 2,857 2,857 2,857 2,857 2,857 2,857 2,857 2,857 2,857 2,857 2,857 2,857 2,857 2,857 2,857 2,857 2,857 2,857 2,857 2,857 2,857 2,857 2,265 2,857 2,857 2,857 2,857 2,857 2,857 2,857 2,857 2,857 2,857 2,857 2,265 2,857 2,857 2,857 2,857 2,857 2,857 2,857 2,857 2,857 2,857 2,857 2,857 2,857 2,857 2,857 2,857 2,857 2,857 2,857 2,857 2,857 2,857 2,857 2,857 2,857 2,857 2,857 2,857 2,857 2,857 2,857 2,857 2,857 2,857 2,857 2,857 2,857 2,857 2,857 2,857 2,857 2,857 2,857 2,857 2,857 2,857 2,857 2,857 2,857 2,857 2,857 2,857 2,857 2,857 2,857 2,857 2,857 2,857 2,857 2,857 2,857 2,857 2,857 2,857 2,857 2,857 2,857 2,857 2,857 2,857 2,857 2,857 2,857 2,857 2,857 2,857 2,857 2,857 2,857 2,857 2,857 2,857 2,857 2,857 2,857 2,857 2,857 2,857 2,857 2,857 2,857 2,857 2,857 2,857 2,857 2,857 2,857 2,857 2,857 2,857 2,857 2,857 2,857 2,857 2,857 2,857 2,857 2,857 2,857 2,857 2,857 2,857 2,857 2,857 2,857 2,857 2,857 2,857 2,857 2,857 2,857 2,857 2,857 2,857 2,857 2,857 2,857 2,857 2,857 2,857 2,857 2,857 2,857 2,857 2,857 2,857 2,857 2,857 2,857 2,857 2,857 2,857 2,857 2,857 2,857 2,857 2,857 2,857 2,857 2,857 2,857 2,857 2,857 2,857 2,857 2,857 2,857 2,857 2,857 2,857 2,857 2,857 2,857 2,857 2,857 2,857 2,857 2,857 2,85	.555 .578 .587 .584 .587 .524 .525 .524 .525 .525 .525 .557 .5536 .483 .397 .495 .528 .528 .528 .528 .528 .528 .528 .52	,285 ,324 ,450 ,255 ,482 ,358 ,294 <b>975</b> ,538 ,464 ,297 ,744 ,607 ,432	
1. 2. 3. 4. 5. 6. 7. 8. 9. 10. 11. 12. 13. 14. 15. 16. 17. 18. 19. 20. TOT 1. 2. 3. 4. 5. 6. 7. 8. 9. 10. 11. 12. 13. 14. 15. 16. 17. 18. 14. 15. 16. 17. 18. 15. 16. 17. 18. 15. 16. 17. 18. 15. 16. 17. 18. 15. 16. 17. 18. 15. 16. 17. 18. 15. 15. 15. 15. 15. 15. 15. 15. 15. 15	Cade McNown Drew Olson Cory Paus Tom Ramsey Tommy Maddox Troy Aikman Wayne Cook Dennis Dummit <b>Kevin Prince</b> Gary Beban Kevin Craft Matt Stevens Larry Zeno Rick Bashore Bob Waterfield John Sciarra Bob Waterfield John Sciarra Bob Waterfield John Sciarra Brewe Bono <b>Richard Brehaut</b> <b>TAL OFFENSE</b> Cade McNown Drew Olson Cory Paus Tom Ramsey Tommy Maddox Gary Beban Troy Aikman <b>Kevin Prince</b> Wayne Cook John Sciarra Dennis Dummit Gaston Green Larry Zeno Rick Bashore Paul Cameron Bill Kilmer Kenny Washington Freeman McNeil	Years 1995-98   2002-05   1999-02 1979-82 1990-91 1987-88 1991-94 1969-70 2009-11 1965-67 2008-09 1983-86 1962-64 1976-79 1941-44 1972-75 1979-83 2005-08 1980-84 2009-11 Years 1995-98 2002-05 1999-02 1979-82 1990-91 1965-67 1987-88 2009-11 1991-94 1972-75 1969-70 1984-87 1962-64 1976-79 1951-53 1958-60 1937-89 1977-80	Att Cor ,250 6 ,148 6 816 4 670 3 627 4 612 3 552 2 524 2 97 1 411 2 315 1 979 1 411 2 315 1 979 7 784 807 7 784 807 7 709 7710 726 670 726 670 726 670 726 670 726 670 726 670 726 670 726 670 726 670 726 670 726 670 726 670 726 670 726 670 726 670 726 670 726 670 726 670 726 670 726 670 726 670 726 670 726 670 726 670 726 670 726 670 726 670 726 670 726 670 726 670 726 670 726 670 726 670 726 670 726 670 726 670 726 670 726 670 726 670 726 670 726 670 726 670 726 670 726 670 726 670 726 670 726 670 726 670 726 670 726 670 726 670 726 670 726 670 726 670 726 746 670 726 670 726 670 726 670 726 670 726 670 726 670 726 670 726 670 726 670 726 670 726 670 726 670 726 670 726 670 726 670 726 670 726 670 726 670 726 670 726 670 726 670 726 670 726 670 726 670 726 670 726 670 726 670 726 670 726 670 726 670 726 670 726 670 726 670 726 670 726 670 726 670 726 670 726 670 726 670 726 670 726 670 726 670 726 670 726 670 726 670 726 670 726 746 670 726 746 670 726 746 746 750 756 756 756 756 756 756 756 756	94 68 64 67 39 42 41 50 91 33 06 41 52 34 89 29 41 23 43 23 92 9 21 01 20 61 24 48 15 98 15 17 15 77 12 77 12 77 11 88 -427 87 77 12 77 11 1813 -183 592 1,451 1,386 1,915 3,195	10,708 8,532 6,877 6,168 5,363 5,298 4,262 4,087 2,931 2,857 2,840 2,824 2,651 2,480 2,478 2,165 2,138 Pas 10,70 8,53 6,87 6,16 5,36 4,08 5,29 4,265 4,35 6,87 6,168 5,363 2,480 2,478 2,165 2,448 2,488 5,29 4,265 4,35 6,168 5,363 2,478 2,478 2,488 2,478 2,488 5,29 4,265 1,285 2,844 4,222 2,655 4,535 1,285 2,844 2,655 1,285 2,844 2,655 1,285 2,844 2,655 1,285 2,844 2,655 1,285 2,844 2,655 1,285 2,844 2,655 1,285 2,844 2,655 1,285 2,844 2,655 1,285 2,844 2,655 1,285 2,844 2,655 1,285 2,844 2,655 1,285 2,844 2,655 1,285 2,844 2,655 1,285 2,844 2,655 1,285 2,844 2,655 1,285 2,844 2,655 1,285 2,844 2,655 1,285 2,844 2,655 1,285 2,844 2,655 1,285 2,844 2,655 1,285 2,844 2,655 1,285 2,844 2,655 1,285 2,844 2,655 1,285 2,845 1,285 2,845 2,845 2,845 2,845 2,845 2,845 2,845 2,845 2,845 2,845 2,845 2,845 2,845 2,845 2,845 2,845 2,845 2,845 2,845 2,845 2,845 2,845 2,845 2,845 2,845 2,845 2,845 2,845 2,845 2,845 2,845 2,845 2,845 2,845 2,845 2,845 2,845 2,845 2,845 2,845 2,845 2,845 2,845 2,845 2,845 2,845 2,845 2,845 2,845 2,845 2,845 2,845 2,845 2,845 2,845 2,845 2,845 2,845 2,845 2,845 2,845 2,845 2,845 2,845 2,845 2,845 2,845 2,845 2,845 2,845 2,845 2,845 2,845 2,845 2,845 2,845 2,845 2,845 2,845 2,845 2,845 2,845 2,845 2,845 2,845 2,845 2,845 2,845 2,845 2,845 2,845 2,845 2,845 2,845 2,845 2,845 2,845 2,845 2,845 2,845 2,845 2,845 2,845 2,845 2,845 2,845 2,845 2,845 2,845 2,845 2,845 2,845 2,845 2,845 2,845 2,845 2,845 2,845 2,845 2,845 2,845 2,845 2,845 2,845 2,845 2,845 2,845 2,845 2,845 2,845 2,845 2,845 2,845 2,845 2,845 2,845 2,845 2,845 2,845 2,845 2,845 2,845 2,845 2,845 2,845 2,845 2,845 2,845 2,845 2,845 2,845 2,845 2,845 2,845 2,845 2,845 2,845 2,845 2,845 2,845 2,845 2,845 2,845 2,845 2,845 2,845 2,845 2,845 2,845 2,845 2,845 2,845 2,845 2,845 2,845 2,845 2,845 2,845 2,845 2,845 2,845 2,845 2,845 2,845 2,845 2,845 2,845 2,845 2,845 2,845 2,845 2,845 2,845 2,845 2,845 2,845 2,845 2,845 2,845 2,845 2,845 2,845 2,845 2,845 2,845 2,845 2,845 2,845 2,845 2,845 2,845 2,845 2,845 2,845 2,845 2,845 2,845 2,845 2,845	.555 .578 .587 .584 .587 .584 .648 .575 .524 .557 .524 .557 .524 .557 .524 .493 .397 .525 .557 .526 .680 .528 .528 .528 .528 .528 .528 .528 .528	,285 ,324 ,450 ,255 ,482 ,294 ,975 ,538 ,464 ,297 ,744 ,607 ,432 ,332 ,267 ,206 ,195	
1. 2. 3. 4. 5. 6. 7. 8. 9. 10. 11. 12. 13. 14. 15. 16. 17. 18. 19. 20. <b>TOT</b> 1. 2. 3. 4. 5. 6. 7. 8. 9. 10. 11. 12. 13. 14. 15. 16. 17. 13. 14. 15. 16. 17. 18. 19. 19. 19. 19. 19. 19. 19. 19. 19. 19	Cade McNown Drew Olson Cory Paus Tom Ramsey Tommy Maddox Troy Aikman Wayne Cook Dennis Dummit Kevin Prince Gary Beban Kevin Craft Matt Stevens Larry Zeno Rick Bashore Bob Waterfield John Sciarra Rick Neuheisel Patrick Cowan Steve Bono Richard Brehaut CAL OFFENSE Cade McNown Drew Olson Cory Paus Tom Ramsey Tommy Maddox Gary Beban Troy Aikman Kevin Prince Wayne Cook John Sciarra Dennis Dummit Gaston Green Larry Zeno Rick Bashore Paul Cameron Bill Kilmer Kenny Washington Freeman McNeil DeShaun Foster	Years 1995-98   1999-02 1979-82 1999-02 1979-82 1990-91 1987-88 1991-94 1969-70 2009-11 1965-67 2008-09 1983-86 1962-64 1972-75 1979-83 2005-08 1980-84 2009-11 Years 1995-98 2002-05 1995-98 2002-05 1995-98 2002-05 1995-98 2002-05 1995-98 2009-11 1995-97 1965-67 1987-88 2009-11 1991-94 1972-75 1969-70 1984-87 1962-64 1976-79 1951-53 1958-60 1937-39 1977-80 1978-80 1978-80 1978-80 1978-80 1978-80 1978-80 1978-80 1978-80 1978-80 1978-80 1978-80 1978-80 1978-80 1978-80 1978-80 1978-80 1978-80 1978-80 1978-80 1978-80 1978-80 1978-80 1978-80 1978-80 1978-80 1978-80 1978-80 1978-80 1978-80 1978-80 1978-80 1978-80 1978-80 1978-80 1978-80 1978-80 1978-80 1978-80 1978-80 1978-80 1978-80 1978-80 1978-80 1978-80 1978-80 1978-80 1978-80 1978-80 1978-80 1978-80 1978-80 1978-80 1978-80 1978-80 1978-80 1978-80 1978-80 1978-80 1978-80 1978-80 1978-80 1978-80 1978-80 1978-80 1978-80 1978-80 1978-80 1978-80 1978-80 1978-80 1978-80 1978-80 1978-80 1978-80 1978-80 1978-80 1978-80 1978-80 1978-80 1978-80 1978-80 1978-80 1978-80 1978-80 1978-80 1978-80 1978-80 1978-80 1978-80 1978-80 1978-80 1978-80 1978-80 1978-80 1978-80 1978-80 1978-80 1978-80 1978-80 1978-80 1978-80 1978-80 1978-80 1978-80 1978-80 1978-80 1978-80 1978-80 1978-80 1978-80 1978-80 1978-80 1978-80 1978-80 1978-80 1978-80 1978-80 1978-80 1978-80 1978-80 1978-80 1978-80 1978-80 1978-80 1978-80 1978-80 1978-80 1978-80 1978-80 1978-80 1978-80 1978-80 1978-80 1978-80 1978-80 1978-80 1978-80 1978-80 1978-80 1978-80 1978-80 1978-80 1978-80 1978-80 1978-80 1978-80 1978-80 1978-80 1978-80 1978-80 1978-80 1978-80 1978-80 1978-80 1978-80 1978-80 1978-80 1978-80 1978-80 1978-80 1978-80 1978-80 1978-80 1978-80 1978-80 1978-80 1978-80 1978-80 1978-80 1978-80 1978-80 1978-80 1978-80 1978-80 1978-80 1978-80 1978-80 1978-80 1978-80 1978-80 1978-80 1978-80 1978-	Att Cor 250 6 148 6 816 4 751 4 670 3 627 4 612 3 552 2 626 3 465 2 524 2 406 1 299 1 211 2 406 4 299 1 211 2 315 1 315 1 315 1 9600 1,055 837 937 784 862 7466 670 907 710 726 701 720 746 6684 605	94 68 64 67 39 42 41 50 91 33 06 41 52 34 48 89 29 41 23 43 23 92 9 31 16 99 21 01 20 01 20 01 20 01 20 01 20 01 20 01 20 17 12 77 11 <b>Rush</b> 577 -208 -477 11 -4 7713 -185 7712 7712 77 11 -4 713 -185 592 -4 1,915 3,194	10,708 8,532 6,877 6,168 5,363 5,298 4,723 4,356 4,262 4,087 3,063 2,931 2,857 2,840 2,824 2,651 2,478 2,165 2,138 Pas 10,70 8,53 6,87 6,16 5,36 4,08 5,29 4,26 5,36 4,723 2,84 1,88 1,29	.555 5.578 5.587 5.587 5.587 5.584 5.527 5.524 5.525 5.557 5.557 5.526 4.483 3.397 5.528 5.527 5.528 5.527 5.528 5.527 5.528 5.527 5.528 5.528 5.528 5.528 5.528 5.528 5.528 5.528 5.528 5.528 5.528 5.528 5.528 5.528 5.528 5.528 5.528 5.528 5.528 5.528 5.528 5.528 5.528 5.528 5.529 5.528 5.529 5.529 5.529 5.529 5.529 5.529 5.529 5.529 5.529 5.529 5.529 5.529 5.529 5.529 5.529 5.529 5.529 5.529 5.529 5.529 5.529 5.529 5.529 5.529 5.529 5.529 5.529 5.529 5.529 5.529 5.529 5.529 5.529 5.528 5.529 5.528 5.528 5.528 5.528 5.528 5.528 5.528 5.528 5.528 5.528 5.528 5.528 5.528 5.528 5.528 5.528 5.528 5.528 5.528 5.528 5.528 5.528 5.528 5.528 5.528 5.528 5.528 5.528 5.528 5.528 5.528 5.528 5.528 5.528 5.528 5.528 5.528 5.528 5.528 5.528 5.528 5.528 5.528 5.528 5.528 5.528 5.528 5.528 5.528 5.528 5.528 5.528 5.528 5.528 5.528 5.528 5.528 5.528 5.528 5.528 5.528 5.528 5.88 5.8	,285 ,324 ,450 ,255 ,482 ,294 ,294 ,538 ,464 ,297 ,538 ,464 ,297 ,744 ,607 ,432 ,267 ,206 ,195 ,194	
1. 2. 3. 4. 5. 6. 7. 8. 9. 10. 11. 12. 13. 14. 15. 16. 17. 18. 19. 20. TOT 1. 2. 3. 4. 5. 6. 7. 8. 9. 10. 11. 12. 13. 14. 15. 16. 17. 18. 14. 15. 16. 17. 18. 15. 16. 17. 18. 15. 16. 17. 18. 15. 16. 17. 18. 15. 16. 17. 18. 15. 16. 17. 18. 15. 15. 15. 15. 15. 15. 15. 15. 15. 15	Cade McNown Drew Olson Cory Paus Tom Ramsey Tommy Maddox Troy Aikman Wayne Cook Dennis Dummit <b>Kevin Prince</b> Gary Beban Kevin Craft Matt Stevens Larry Zeno Rick Bashore Bob Waterfield John Sciarra Bob Waterfield John Sciarra Bob Waterfield John Sciarra Brewe Bono <b>Richard Brehaut</b> <b>TAL OFFENSE</b> Cade McNown Drew Olson Cory Paus Tom Ramsey Tommy Maddox Gary Beban Troy Aikman <b>Kevin Prince</b> Wayne Cook John Sciarra Dennis Dummit Gaston Green Larry Zeno Rick Bashore Paul Cameron Bill Kilmer Kenny Washington Freeman McNeil	Years 1995-98   2002-05   1999-02 1979-82 1990-91 1987-88 1991-94 1969-70 2009-11 1965-67 2008-09 1983-86 1962-64 1976-79 1941-44 1972-75 1979-83 2005-08 1980-84 2009-11 Years 1995-98 2002-05 1999-02 1979-82 1990-91 1965-67 1987-88 2009-11 1991-94 1972-75 1969-70 1984-87 1962-64 1976-79 1951-53 1958-60 1937-89 1977-80	Att Cor ,250 6 ,148 6 816 4 670 3 627 4 612 3 552 2 524 2 97 1 411 2 315 1 979 1 411 2 315 1 979 7 784 807 7 784 807 7 709 7710 726 670 726 670 726 670 726 670 726 670 726 670 726 670 726 670 726 670 726 670 726 670 726 670 726 670 726 670 726 670 726 670 726 670 726 670 726 670 726 670 726 670 726 670 726 670 726 670 726 670 726 670 726 670 726 670 726 670 726 670 726 670 726 670 726 670 726 670 726 670 726 670 726 670 726 670 726 670 726 670 726 670 726 670 726 670 726 670 726 670 726 670 726 670 726 670 726 670 726 670 726 670 726 670 726 670 726 670 726 746 670 726 670 726 670 726 670 726 670 726 670 726 670 726 670 726 670 726 670 726 670 726 670 726 670 726 670 726 670 726 670 726 670 726 670 726 670 726 670 726 670 726 670 726 670 726 670 726 670 726 670 726 670 726 670 726 670 726 670 726 670 726 670 726 670 726 670 726 670 726 670 726 670 726 670 726 670 726 670 726 670 726 670 726 670 726 670 726 670 726 670 726 670 726 746 670 726 746 670 726 746 746 750 756 756 756 756 756 756 756 756	94 68 64 67 39 42 41 50 91 33 06 41 52 34 48 89 29 41 23 43 23 92 9 31 16 99 21 01 20 01 20 01 20 01 20 01 20 01 20 01 20 17 12 77 11 <b>Rush</b> 577 -208 -477 11 -4 7713 -185 7712 7712 77 11 -4 713 -185 592 -4 1,915 3,194	10,708 8,532 6,877 6,168 5,363 5,298 4,723 4,356 4,262 4,087 3,063 2,931 2,857 2,840 2,824 2,651 2,478 2,165 2,138 Pas 10,70 8,53 6,87 6,16 5,36 4,08 5,29 4,26 5,36 4,723 2,84 1,88 1,29	.555 5.578 5.587 5.587 5.587 5.584 5.527 5.524 5.525 5.557 5.557 5.526 4.483 3.397 5.528 5.527 5.528 5.527 5.528 5.527 5.528 5.527 5.528 5.528 5.528 5.528 5.528 5.528 5.528 5.528 5.528 5.528 5.528 5.528 5.528 5.528 5.528 5.528 5.528 5.528 5.528 5.528 5.528 5.528 5.528 5.528 5.529 5.528 5.529 5.529 5.529 5.529 5.529 5.529 5.529 5.529 5.529 5.529 5.529 5.529 5.529 5.529 5.529 5.529 5.529 5.529 5.529 5.529 5.529 5.529 5.529 5.529 5.529 5.529 5.529 5.529 5.529 5.529 5.529 5.529 5.529 5.528 5.529 5.528 5.528 5.528 5.528 5.528 5.528 5.528 5.528 5.528 5.528 5.528 5.528 5.528 5.528 5.528 5.528 5.528 5.528 5.528 5.528 5.528 5.528 5.528 5.528 5.528 5.528 5.528 5.528 5.528 5.528 5.528 5.528 5.528 5.528 5.528 5.528 5.528 5.528 5.528 5.528 5.528 5.528 5.528 5.528 5.528 5.528 5.528 5.528 5.528 5.528 5.528 5.528 5.528 5.528 5.528 5.528 5.528 5.528 5.528 5.528 5.528 5.528 5.88 5.8	,285 ,324 ,450 ,255 ,482 ,294 ,975 ,538 ,464 ,297 ,744 ,607 ,432 ,332 ,267 ,206 ,195	

RECE	PTI	ONS
------	-----	-----

3 5

2

F

REC	LEPTIONS							
			Years	No.	Yds	Avg	TD	
١.	Craig Bragg		01-04	193	2,845	14.74	19	
2.	Kevin Jordan		92-95	179	2,548	14.23	12	
3.	Danny Farmer		96-99	159	3,020	18.99	19	
4.	J.J. Stokes		91-94	154	2,469	16.03	28	
5.	Nelson Rosario		08-11	146	2,362	16.18	8	
6.	Sean LaChapelle		89-92	142	2,027	14.27	14	
7.	Brian Poli-Dixon		97-01	139	2,127	15.30	20	
8.	Taylor Embree		08-11	137	1,776	12.96	4	
9.	Mike Sherrard		82-85	128	1,965	15.35	10	
10.	Marcedes Lewis		02-05	126	1,571	12.47	21	
11.	Mike Farr		86-89	124	1,497	12.07	2	
12.	Freddie Mitchell		98-00	119	2,135	17.94	10	
13. 14.	Terrence Austin Karl Dorrell		)06-09 )82-86	109 108	1,192 1,517	10.94	5	
14.				108	1,909	14.05	8	
12	Cormac Carney		80-82			17.68		
16.	Willie Anderson		984-87	105	2,023	19.27	14	
17.	Junior Taylor		02-06	104	1,372	13.19		
18.	Jim McElroy		94-97	101	2,029 1,773	20.09 17.73	14	
19.	Jojo Townsell		79-82	100			20	
20.	Brandon Breazell	20	04-07	98	1,511	15.42	12	-
REC	CEIVING YARDS							
			Years	No.	Yds	Avg	Т	)
Ι.	Danny Farmer	19	96-99	159	3,020	18.99		9
2.	Craig Bragg	20	01-04	193	2,845	14.74	· - 1'	9
3.	Kevin Jordan	19	92-95	179	2,548	14.23	E	2
4.	J.J. Stokes	19	91-94	154	2,469	16.03	2	8
5.	Nelson Rosario	20	08-11	146	2,362	16.18	8	}
6.	Freddie Mitchell		98-00	119	2,135	17.94		
7.	Brian Poli-Dixon	19	97-01	139	2,127	15.30	2	0
8.	Jim McElroy	19	94-97	101	2,029	20.09		
9.	Sean LaChapelle		89-92	142	2,027	14.27		
10.	Willie Anderson		984-87	105	2,023	19.27		
11.	Mike Sherrard		82-85	128	1,965	15.35		
13.	Cormac Carney		80-82	108	1,909	17.68		8
14.	Taylor Embree		08-11	137	1,776	12.96	4	
15.	Jojo Townsell		79-82	100	1,773	17.73		
16.	Marcedes Lewis		02-05	126	1,571	12.47		
17.	Tab Perry		00-04	84	1,547	18.42		6
18.	Karl Dorrell		982-86	108	1,517	14.05		9
19.	Brandon Breazell		04-07	98	1,511	15.42		
20.	Mike Farr	17	986-89	124	1,497	12.07		2
ALI	-PURPOSE YARD	S						
		Years	Plays	Rush	Rec		KOR	To
Ι.	Maurice Jones-Drew	2003-05	603	2,503	819	579	787	4,688
2.	Terrence Austin	2006-09	316	146	1,192	942 2	2,145	4,425
3.	Gaston Green	1984-87	752	3,731	281		271	4,283
4.	Chris Markey	2004-07	688	2,733	645	57	790	4,225
5.	Craig Bragg	2001-04	307	151	2,845	961	207	4,164
6.	DeShaun Foster	1998-01	797	3,194	548	57	229	4,028
7.	Theotis Brown	1976-78	594	2,914	301	-	729	3,944
8.	Skip Hicks	1993-97	684	3,140	697	-		3,837
9.	Brian Brown	1987-90	560	2,099	294		1,416	3,809
10.	Freeman McNeil	1977-80	641	3,195	366	-	-	3,56
11.	Karim Abdul-Jabbar	1992-95	648	3,182	340	-	-	3,522
12.	Greg Jones	1967-69	450	1,899	434	39	582	3,454
13.	Wendell Tyler	1973-76	546	3,181	68	-	185	3,434
14.	lim McElroy	1994-97	155	66	2.029	68	1.259	3.288

		Years	Plays	Rush	Kec	РК	кок	lot
Ι.	Maurice Jones-Drew	2003-05	603	2,503	819	579	787	4,688
2.	Terrence Austin	2006-09	316	146	1,192	942	2,145	4,425
3.	Gaston Green	1984-87	752	3,731	281	-	271	4,283
4.	Chris Markey	2004-07	688	2,733	645	57	790	4,225
5.	Craig Bragg	2001-04	307	151	2,845	961	207	4,164
6.	DeShaun Foster	1998-01	797	3,194	548	57	229	4,028
7.	Theotis Brown	1976-78	594	2,914	301	-	729	3,944
8.	Skip Hicks	1993-97	684	3,140	697	-	-	3,837
9.	Brian Brown	1987-90	560	2,099	294	-	1,416	3,809
10.	Freeman McNeil	1977-80	641	3,195	366	-	-	3,561
11.	Karim Abdul-Jabbar	1992-95	648	3,182	340	-	-	3,522
12.	Greg Jones	1967-69	450	1,899	434	39	582	3,454
13.	Wendell Tyler	1973-76	546	3,181	68	-	185	3,434
14.	Jim McElroy	1994-97	155	66	2,029	68	1,259	3,288
15.	Kevin Nelson	1980-83	633	2,583	518	-	117	3,218
16.	Kermit Johnson	1971-73	398	2,495	47	-	563	3,105
17.	Danny Farmer	1996-99	162	40	3,020	-	-	3,060
18.	Tab Perry	2000-04	154	20	1,547	-	1,476	3,043
19.	Shawn Wills	1988-91	394	1,586	353	18	841	2,798
20.	James Owens	1976-78	460	2,074	202	-	459	2,735

#### FIELD GOALS

		Years	FGA	FGM	Lg
Ι.	Kai Forbath	2007-10	101	85	54
	John Lee	1982-85	100	85	52
3.	Justin Medlock	2003-06	88	70	52
4.	Bjorn Merten	1993-96	83	57	50
5.	Alfredo Velasco	1986-89	65	51	53
6.	Chris Griffith	1999-02	59	42	49
7.	Chris Sailer	1995-98	46	33	56
8.	Peter Boermeester	1977-79	49	31	48
9.	Louis Perez	1991-92	40	29	47
10.	Norm Johnson	1978-81	34	24	49
	Efren Herrera	1971-73	47	24	48

## **RECORDS: UCLA CAREER LEADERS**

SCO	ORING					
		Years	TD	PAT	FG	Pts
Ι.	John Lee	1982-85	0	135	85	390
2.	Kai Forbath	2007-10	0	102	85	357
4	Justin Medlock	2003-06	0	147	70	357
4. 5.	Skip Hicks Bjorn Merten	1993-94, 96-97 1993-96	55 0	0 130	0 57	330 301
5. 6.	Alfredo Velasco	1986-89	0	114	51	267
7.	DeShaun Foster	1998-01	44	*	0	266
8.	Chris Griffith	1999-02	0	136	42	262
9.	Gaston Green	1984-87	40	4*	0	248
10.	Maurice Jones-Drew	2003-05	39	0	0	234
11.	Gary Beban	1965-67	35	2*	0	214
12.	Chris Sailer	1995-98	0	114	33	213
13. 14.	Efren Herrera	1971-73 1926-28	0 22	121	24 6	193 173
15.	Joe Fleming  . . Stokes	1920-28	28	*	0	173
16.	Theotis Brown	1976-78	27	0	õ	162
17.	Peter Boermeester	1977-79	0	67	31	160
18.	Eric Ball	1985-88	26	0	0	156
19.	Kermit Johnson	1971-73	25	0	0	150
	Bob Davenport	1953-55	25	0	0	150
*	two-point conversions					
PU	NTING					
_		Years	No.	Yds	Avg	
Ι.	Jeff Locke	2009-	198	8,826	44.58	
2.	Kirk Wilson	1956-58	77	3,432	44.57	
3. 4.	Chris Kluwe Nate Fikse	2001-04 1999-02	154 267	6,624 11,420	43.01 42.77	
<del>т</del> . 5.	Aaron Perez	2005-08	287	12,220	42.73	
6.	Zenon Andrusyshyn	1967-69	136	5,798	42.63	
7.	Harold Barkate	1985-88	128	5,392	42.13	
8.	Kevin Buenafe	1981-84	232	9,766	42.09	
9.	Chris Sailer	1995-98	241	10,120	41.99	
10.	Darren Schager	1990-94	221	9,274	41.96	
PU	NT RETURNS				_	
		Years	No.	Yds	Avg	TD
1.	Terrence Austin	2006-09	95	942	9.92	0
2. 3.	Paul Guidry	1993-96 2001-04	90 87	911 961	10.12 11.05	1 2
4.	Craig Bragg Ron Carver	1969-71	79	606	7.67	Ó
5.	Darryl Henley	1985-88	66	654	9.91	3
6.	Lupe Sanchez	1979-83	53	415	7.83	0
7.	Ernie Johnson	1946-49	46	632	13.78	0
	loe Sabol					
	,	1950-52	46	436	9.90	2
9.	Kenny Easley	1977-80	45	454	10.09	0
9. 10.	,					
10.	Kenny Easley	1977-80 1999-02	45 44	454 275	10.09 6.25	0 0
10. KIC	Kenny Easley Ricky Manning	1977-80 1999-02 <b>Years</b>	45 44 <b>No.</b>	454 275 <b>Yds</b>	10.09 6.25 <b>Avg</b>	0 0 <b>TD</b>
10. <b>KIC</b> 1.	Kenny Easley Ricky Manning CKOFF RETURNS Terrence Austin	1977-80 1999-02 <b>Years</b> 2006-09	45 44 <b>No.</b> 89	454 275 <b>Yds</b> 2,145	10.09 6.25 <b>Avg</b> 24.10	0 0 <b>TD</b> 0
10. <b>KIC</b> 1. 2.	Kenny Easley Ricky Manning CKOFF RETURNS Terrence Austin Josh Smith	1977-80 1999-02 <b>Years</b> 2006-09 2010-11	45 44 <b>No.</b> 89 81	454 275 <b>Yds</b> 2,145 1,855	10.09 6.25 <b>Avg</b> 24.10 22.90	0 0 <b>TD</b> 0 0
10. <b>KIC</b> 1. 2. 3.	Kenny Easley Ricky Manning CKOFF RETURNS Terrence Austin Josh Smith Tab Perry	1977-80 1999-02 <b>Years</b> 2006-09 2010-11 2000-02	45 44 <b>No.</b> 89 81 67	454 275 <b>Yds</b> 2,145 1,855 1,476	10.09 6.25 <b>Avg</b> 24.10 22.90 22.03	0 0 <b>TD</b> 0 0 0
10. <b>KIC</b> 1. 2.	Kenny Easley Ricky Manning CKOFF RETURNS Terrence Austin Josh Smith	1977-80 1999-02 <b>Years</b> 2006-09 2010-11	45 44 <b>No.</b> 89 81	454 275 <b>Yds</b> 2,145 1,855	10.09 6.25 <b>Avg</b> 24.10 22.90	0 0 <b>TD</b> 0 0
10. <b>KIC</b> 1. 2. 3. 4.	Kenny Easley Ricky Manning CKOFF RETURNS Terrence Austin Josh Smith Tab Perry Brian Brown	1977-80 1999-02 2006-09 2010-11 2000-02 1986-89	45 44 <b>No.</b> 89 81 67 66	454 275 <b>Yds</b> 2,145 1,855 1,476 1,416	10.09 6.25 <b>Avg</b> 24.10 22.90 22.03 21.45	0 0 <b>TD</b> 0 0 0 0
10. <b>KIC</b> 1. 2. 3. 4. 5. 6. 7.	Kenny Easley Ricky Manning CKOFF RETURNS Terrence Austin Josh Smith Tab Perry Brian Brown Jim McElroy Wally Henry Jojo Townsell	1977-80 1999-02 2006-09 2010-11 2000-02 1986-89 1994-97 1974-76 1979-82	45 44 <b>No.</b> 89 81 67 66 54 42 41	454 275 <b>Yds</b> 2,145 1,855 1,476 1,416 1,259 875 963	10.09 6.25 <b>Avg</b> 24.10 22.90 22.03 21.45 23.31 20.83 23.49	0 0 <b>TD</b> 0 0 0 0 0 0 1
10. <b>KIC</b> 1. 2. 3. 4. 5. 6. 7. 8.	Kenny Easley Ricky Manning CKOFF RETURNS Terrence Austin Josh Smith Tab Perry Brian Brown Jim McElroy Wally Henry Jojo Townsell Ron Carver	1977-80 1999-02 2006-09 2010-11 2000-02 1986-89 1994-97 1974-76 1979-82 1969-71	45 44 <b>No.</b> 89 81 67 66 54 42 41 40	454 275 <b>Yds</b> 2,145 1,855 1,476 1,416 1,259 875 963 890	10.09 6.25 <b>Avg</b> 24.10 22.90 22.03 21.45 23.31 20.83 23.49 22.25	0 0 <b>TD</b> 0 0 0 0 0 0 0 0 0 0 1
10. <b>KIC</b> 1. 2. 3. 4. 5. 6. 7. 8. 9.	Kenny Easley Ricky Manning CKOFF RETURNS Terrence Austin Josh Smith Tab Perry Brian Brown Jim McElroy Wally Henry Jojo Townsell Ron Carver Shawn Wills	1977-80 1999-02 2006-09 2010-11 2000-02 1986-89 1994-97 1974-76 1979-82 1969-71 1988-91	45 44 <b>No.</b> 89 81 67 66 54 42 41 40 39	454 275 <b>Yds</b> 2,145 1,855 1,476 1,416 1,259 875 963 890 841	10.09 6.25 <b>Avg</b> 24.10 22.90 22.03 21.45 23.31 20.83 23.49 22.25 21.56	0 0 <b>TD</b> 0 0 0 0 0 0 0 0 0 0
10. <b>KIC</b> 1. 2. 3. 4. 5. 6. 7. 8. 9. 10.	Kenny Easley Ricky Manning CKOFF RETURNS Terrence Austin Josh Smith Tab Perry Brian Brown Jim McElroy Wally Henry Jojo Townsell Ron Carver Shawn Wills Chris Markey	1977-80 1999-02 2006-09 2010-11 2000-02 1986-89 1994-97 1974-76 1979-82 1969-71 1988-91 2004-07	45 44 <b>No.</b> 89 81 67 66 54 42 41 40 39 36	454 275 <b>Yds</b> 2,145 1,855 1,476 1,416 1,259 875 963 890 841 790	10.09 6.25 24.10 22.90 21.45 23.31 20.83 23.49 22.25 21.56 21.94	0 0 0 0 0 0 0 0 0 0 0 0 0 0 0 0 0 0 0
10. <b>KIC</b> 1. 2. 3. 4. 5. 6. 7. 8. 9. 10. 11.	Kenny Easley Ricky Manning CKOFF RETURNS Terrence Austin Josh Smith Tab Perry Brian Brown Jim McElroy Wally Henry Jojo Townsell Ron Carver Shawn Wills Chris Markey Matthew Slater	1977-80 1999-02 2006-09 2010-11 2000-02 1986-89 1994-97 1974-76 1979-82 1969-71 1988-91 2004-07 2004-07	45 44 <b>No.</b> 89 81 67 66 54 42 41 40 39 36 34	454 275 <b>Yds</b> 2,145 1,855 1,476 1,416 1,259 870 890 841 790 986	10.09 6.25 <b>Avg</b> 24.10 22.90 22.03 21.45 23.31 20.83 23.49 22.25 21.56 21.94 29.00	0 0 0 0 0 0 0 0 0 0 0 0 0 0 0 0 3
10. <b>KIC</b> 1. 2. 3. 4. 5. 6. 7. 8. 9. 10. 11. 12.	Kenny Easley Ricky Manning CKOFF RETURNS Terrence Austin Josh Smith Tab Perry Brian Brown Jim McElroy Wally Henry Jojo Townsell Ron Carver Shawn Wills Chris Markey Matthew Slater Ricky Davis	1977-80 1999-02 2006-09 2010-11 2000-02 1986-89 1994-97 1974-76 1979-82 1969-71 1988-91 2004-07 2004-07 1990-92	45 44 <b>No.</b> 89 81 67 66 54 42 41 40 39 36 34 33	454 275 <b>Yds</b> 2,145 1,855 1,476 1,416 1,259 875 890 841 790 841 790 986 643	10.09 6.25 <b>Avg</b> 24.10 22.90 22.03 21.45 23.31 20.83 23.49 22.25 21.56 21.94 29.00 19.48	0 0 0 0 0 0 0 0 0 0 0 0 0 0 0 0 0 0 0
10. <b>KIC</b> 1. 2. 3. 4. 5. 6. 7. 8. 9. 10. 11.	Kenny Easley Ricky Manning CKOFF RETURNS Terrence Austin Josh Smith Tab Perry Brian Brown Jim McElroy Wally Henry Jojo Townsell Ron Carver Shawn Wills Chris Markey Matthew Slater	1977-80 1999-02 2006-09 2010-11 2000-02 1986-89 1994-97 1974-76 1979-82 1969-71 1988-91 2004-07 2004-07	45 44 <b>No.</b> 89 81 67 66 54 42 41 40 39 36 34	454 275 <b>Yds</b> 2,145 1,855 1,476 1,416 1,259 870 890 841 790 986	10.09 6.25 <b>Avg</b> 24.10 22.90 22.03 21.45 23.31 20.83 23.49 22.25 21.56 21.94 29.00	0 0 0 0 0 0 0 0 0 0 0 0 0 0 0 0 3
10. KIC 1. 2. 3. 4. 5. 6. 7. 8. 9. 10. 11. 12. 13.	Kenny Easley Ricky Manning CKOFF RETURNS Terrence Austin Josh Smith Tab Perry Brian Brown Jim McElroy Wally Henry Jojo Townsell Ron Carver Shawn Wills Chris Markey Matthew Slater Ricky Davis Maurice Jones-Drew	1977-80 1999-02 2006-09 2010-11 2000-02 1986-89 1994-97 1974-76 1979-82 1969-71 1988-91 2004-07 2004-07 2004-07 2004-07 2003-05	45 44 <b>No.</b> 89 81 67 66 54 42 41 40 39 36 33 33 32	454 275 <b>Yds</b> 2,145 1,855 1,476 1,416 1,259 875 963 890 841 790 986 643 787	10.09 6.25 24.10 22.90 22.03 21.45 23.31 20.83 23.49 22.25 21.56 21.94 29.00 19.48 24.59	0 0 <b>TD</b> 0 0 0 0 0 0 0 0 0 0 0 3 0 2

78

#### INTERCEPTIONS

1	NTERCEPTIONS					
		Years	No.	Yds	Avg	TD
	. Kenny Easley	1977-80	19	186	9.79	
2		1989-92	16	219	13.69	2
3		1984-87	15	216	14.40	1
4		2008-10	14	126	9.00	0
	Eric Turner	1987-90	14	315	22.50	1
	Marcus Turner	1985-88	14	246	17.57	3 
8	Don Rogers Alterraun Verner	1980-83 2006-09	14 13	157 357	11.21 27.46	4
0	Ricky Manning	1999-02	13	245	18.85	0
	Craig Rutledge	1983-86	13	240	18.46	2
	Lupe Sanchez	1979-83	13	98	7.54	Ĩ
	Bill Stits	1951-53	13	303	23.30	ò
						-
-						
	FACKLES (1975-present)		v	<b>.</b>		
	Is www. Diskingson		Years	Tack		
			1975-78		68	
2	0		1980-83		05	
	. Spencer Havner		2002-05		02	
4	, ,		1977-80		74	
	Eric Turner		1987-90		69	
	<ul> <li>James Washington</li> <li>Ken Norton</li> </ul>		1984-87		47	
			1984-87		39	
8			1988-91		32	
	P. Frank Stephens		1975-77		13	
	0. Craig Davis		1986-89		12	
	I. Tommy Taylor		1982-85		09	
	2. Jim Wahler		1985-88		.94	
	3. Robert Thomas		1998-01		.93	
	4. Manu Tuiasosopo		1975-78	-	.92	
	5. Neal Dellocono		1981-84		.87	
	6. Carnell Lake		1985-88		.84	
	7. Ryan Nece		1998-01	-	81	
	8. Stacy Argo		1988-91		.80	
	9. Alterraun Verner		2006-09		.79	
2	0. Reggie Carter		2006-09		.72	
	Tom Sullivan		1979-82	2	.72	
-		0.75				
I		975-present)	V			
			Years		lo.	
	I. Carnell Lake		1985-88		5.5	
	2. Brian Price		2007-09		4.5	
	3. Dave Ball		2000-03		3.5	
	4. Bruce Davis		2004-07		2.5	
	5. Spencer Havner		2002-05		2.0	
	6. Robert Thomas		1998-01		1.0	
	7. Terry Tumey 8. Donnie Edwards		1984-87		9.0	
	<ol> <li>Donnie Edwards Irv Eatman</li> </ol>		1992-95		8.0 8.0	
			1979-82			
	10. Jim Wahler		1985-88		7.0	
	II. Karl Morgan Jamir Miller		1979-82 1991-93		5.0 5.0	
	,					
	<ol> <li>Kenyon Coleman</li> <li>Kerey Posworth</li> </ol>		1997-01		4.0	
	<ol> <li>Korey Bosworth</li> <li>Neal Dellocono</li> </ol>		2006-09 1981-84		3.5 3.0	
	<ol> <li>Neal Dellocono</li> <li>Martin Moss</li> </ol>					
	17. Eric Smith	10	1978-81 84-86,88		2.0 1.5	
	18. Justin Hickman	17	2004-06		1.5	
	Mark Walen		1982-85		1.0	
	Frank Stephens		1975-77		1.0	
	Reggie Carter		2006-09		1.0	
	Reggie Calter		2000-07	5	1.0	
		C				
	QUARTERBACK SACK	<b>3</b> (1975-pres				
			Years		lo.	
	I. Dave Ball		2000-03		0.5	
	2. Bruce Davis	10	2004-07		9.0	
	3. Eric Smith	19	84-86,88		6.5	
	4. Carnell Lake		1985-88		5.5	
	5. Terry Tumey		1984-87		5.0	
	6. Jamir Miller 7. Donnio Edwards		1991-93		3.5	
	7. Donnie Edwards		1992-95		2.5	
	8. Jim Wahler 9. Mark Malan		1985-88		1.0	
	9. Mark Walen		1982-85		0.0	
	0. Justin Hickman		2004-06		9.5	
	I. Frank Stephens     Neal Dellocope		1975-77		9.0	
I	2. Neal Dellocono Karl Morgan		1981-84		7.0	
	Martin Moss		1979-82		7.0 7.0	
			1978-81 1975-78		7.0 7.0	
	Manu Tuiasosopo		17/3-/0	1.		

## **RECORDS: UCLA SINGLE SEASON LEADERS**

#### RUSHING (1936-present)

			Year	Carries	Yds	Avg	CI	
Ι.	Karim Abdul-Jabbar		1995	296	1,571	5.3		
2.	Gaston Green		1986	253	1,405	5.6	Jr.	
3.	Freeman McNeil		1979	271	1,396	5.2	Ĵr.	
4.	Wendell Tyler		1975	208	1,388	6.7		
5.	Theotis Brown		1978	211	1,283	6.1	Śr.	
6.	Skip Hicks		1997	258	1,282	5.0	Sr.	
7.	Karim Abdul-Jabbar		1994	210	1,227	5.8	So.	
8.	Kevin Williams		1991	191	1,141	6.0		
9.	Kermit Johnson		1973	150	1,129	7.5		
10.	Johnathan Franklin		2010	214	1,127	5.3		
II.	DeShaun Foster		2001	216	1,109	5.1		
12.	Chris Markey		2006	227	1,107	4.9		
13.	Freeman McNeil		1980	203	1,105	5.4		
14.	Gaston Green		1987	206	1,098	5.3		
15.	Theotis Brown		1976	200	1,092	5.5		
16.	DeShaun Foster		2000	269	1,037	3.9		
17.	Skip Hicks		1996	224	1,034	4.6		
18.	Maurice Jones-Drew		2004	160	1,007	6.3		
19.	Wendell Tyler		1976	181	1,003	5.5		
20.	Tyler Ebell		2002	234	994	4.2		
			2002					
	SSING (1937-present)							
	on completions)	Year	Att	Comp	Yds		TD CI	
ì.	Drew Olson	2005	378	242	3,198	.640	34 Sr.	
Ì. 2.	Drew Olson Kevin Craft	2005 2008	378 417	242 232	3,198 2,341	.640 .556	34 Sr. 7 Jr.	
Ì. 2. 3.	Drew Olson	2005 2008 1988	378 417 354	242 232 228	3,198 2,341 2,771	.640 .556 .644	34 Sr. 7 Jr. 24 Sr.	
Ì. 2.	Drew Olson Kevin Craft	2005 2008	378 417 354 343	242 232 228 209	3,198 2,341 2,771 2,681	.640 .556 .644 .609	34 Sr. 7 Jr. 24 Sr. 16 So.	
Ì. 2. 3.	Drew Olson Kevin Craft Troy Aikman	2005 2008 1988	378 417 354	242 232 228	3,198 2,341 2,771	.640 .556 .644	34 Sr. 7 Jr. 24 Sr.	
1. 2. 3. 4.	Drew Olson Kevin Craft Troy Aikman Tommy Maddox	2005 2008 1988 1991	378 417 354 343	242 232 228 209	3,198 2,341 2,771 2,681	.640 .556 .644 .609	<ul> <li>34 Sr.</li> <li>7 Jr.</li> <li>24 Sr.</li> <li>16 So.</li> <li>21 Sr.</li> <li>25 Sr.</li> </ul>	
1. 2. 3. 4.	Drew Olson Kevin Craft Troy Aikman Tommy Maddox Tom Ramsey	2005 2008 1988 1991 1982	378 417 354 343 336	242 232 228 209 209	3,198 2,341 2,771 2,681 2,986	.640 .556 .644 .609 .622	34         Sr.           7         Jr.           24         Sr.           16         So.           21         Sr.	
1. 2. 3. 4.	Drew Olson Kevin Craft Troy Aikman Tommy Maddox Tom Ramsey Cade McNown	2005 2008 1988 1991 1982 1998	378 417 354 343 336 357	242 232 228 209 209 209	3,198 2,341 2,771 2,681 2,986 3,470	.640 .556 .644 .609 .622 .580	34         Sr.           7         Jr.           24         Sr.           16         So.           21         Sr.           25         Sr.	
1. 2. 3. 4. 6. 7. 8. 9.	Drew Olson Kevin Craft Troy Aikman Tommy Maddox Tom Ramsey Cade McNown Drew Olson	2005 2008 1988 1991 1982 1998 2004	378 417 354 343 336 357 341 312 267	242 232 228 209 209 207 196	3,198 2,341 2,771 2,681 2,986 3,470 2,565	.640 .556 .644 .609 .622 .580 .575	34         Sr.           7         Jr.           24         Sr.           16         So.           21         Sr.           25         Sr.           20         Jr.	
1. 2. 3. 4. 6. 7. 8.	Drew Olson Kevin Craft Troy Aikman Tomny Maddox Tom Ramsey Cade McNown Drew Olson Cade McNown	2005 2008 1988 1991 1982 1998 2004 1997	378 417 354 343 336 357 341 312	242 232 228 209 209 207 196 189	3,198 2,341 2,771 2,681 2,986 3,470 2,565 3,116	.640 .556 .644 .609 .622 .580 .575 .606	34         Sr.           7         Jr.           24         Sr.           16         So.           21         Sr.           25         Sr.           20         Jr.           24         Jr.	
1. 2. 3. 4. 6. 7. 8. 9.	Drew Olson Kevin Craft Troy Aikman Tommy Maddox Tom Ramsey Cade McNown Drew Olson Cade McNown Rick Neuheisel	2005 2008 1988 1991 1982 1998 2004 1997 1983	378 417 354 343 336 357 341 312 267	242 232 228 209 209 207 196 189 185	3,198 2,341 2,771 2,681 2,986 3,470 2,565 3,116 2,245	.640 .556 .644 .609 .622 .580 .575 .606 .693	34         Sr.           7         Jr.           24         Sr.           16         So.           21         Sr.           25         Sr.           20         Jr.           24         Jr.           13         Sr.	
1. 2. 3. 4. 6. 7. 8. 9. 10.	Drew Olson Kevin Craft Troy Aikman Tommy Maddox Tom Ramsey Cade McNown Drew Olson Cade McNown Rick Neuheisel Tommy Maddox	2005 2008 1988 1991 1982 1998 2004 1997 1983 1990	378 417 354 343 336 357 341 312 267 327	242 232 228 209 209 207 196 189 185 182	3,198 2,341 2,771 2,681 2,986 3,470 2,565 3,116 2,245 2,682	.640 .556 .644 .609 .622 .580 .575 .606 .693 .557	<ul> <li>34 Sr.</li> <li>7 Jr.</li> <li>24 Sr.</li> <li>16 So.</li> <li>21 Sr.</li> <li>25 Sr.</li> <li>20 Jr.</li> <li>24 Jr.</li> <li>13 Sr.</li> <li>17 Fr.R</li> </ul>	
1. 2. 3. 4. 6. 7. 8. 9. 10. 11.	Drew Olson Kevin Craft Troy Aikman Tommy Maddox Tom Ramsey Cade McNown Drew Olson Cade McNown Rick Neuheisel Tommy Maddox Wayne Cook	2005 2008 1988 1991 1982 1998 2004 1997 1983 1990 1994	378 417 354 343 336 357 341 312 267 327 302	242 232 228 209 207 196 189 185 182 179	3,198 2,341 2,771 2,681 2,986 3,470 2,565 3,116 2,245 2,245 2,245 2,682 2,501	.640 .556 .644 .609 .622 .580 .575 .606 .693 .557 .593	34         Sr.           7         Jr.           24         Sr.           16         So.           21         Sr.           25         Sr.           20         Jr.           24         Jr.           13         Sr.           15         Sr.	
<ol> <li>1.</li> <li>2.</li> <li>3.</li> <li>4.</li> <li>6.</li> <li>7.</li> <li>8.</li> <li>9.</li> <li>10.</li> <li>11.</li> <li>12.</li> </ol>	Drew Olson Kevin Craft Troy Aikman Tomny Maddox Tom Ramsey Cade McNown Drew Olson Cade McNown Rick Neuheisel Tommy Maddox Wayne Cook Troy Aikman	2005 2008 1988 1991 1982 1998 2004 1997 1983 1990 1994 1987	378 417 354 343 336 357 341 312 267 327 302 273	242 232 228 209 207 196 189 185 182 179 178	3,198 2,341 2,771 2,681 2,986 3,470 2,565 3,116 2,245 2,682 2,682 2,501 2,527	.640 .556 .644 .609 .622 .580 .575 .606 .693 .557 .593 .652	<ul> <li>34 Sr.</li> <li>7 Jr.</li> <li>24 Sr.</li> <li>16 So.</li> <li>21 Sr.</li> <li>25 Sr.</li> <li>20 Jr.</li> <li>24 Jr.</li> <li>13 Sr.</li> <li>17 Fr.R</li> <li>15 Sr.</li> <li>17 Jr.</li> </ul>	
<ol> <li>1.</li> <li>2.</li> <li>3.</li> <li>4.</li> <li>6.</li> <li>7.</li> <li>8.</li> <li>9.</li> <li>10.</li> <li>11.</li> <li>12.</li> <li>13.</li> </ol>	Drew Olson Kevin Craft Troy Aikman Tommy Maddox Tom Ramsey Cade McNown Drew Olson Cade McNown Rick Neuheisel Tommy Maddox Wayne Cook Troy Aikman Cade McNown	2005 2008 1988 1991 1982 1998 2004 1997 1983 1990 1994 1987 1996	378 417 354 343 336 357 341 312 267 327 302 273 336	242 232 228 209 209 207 196 189 185 182 179 178 176	3,198 2,341 2,771 2,681 2,986 3,470 2,565 3,116 2,245 2,682 2,501 2,527 2,424	.640 .556 .644 .609 .622 .580 .575 .606 .693 .557 .593 .652 .524	34         Sr.           7         Jr.           24         Sr.           16         So.           21         Sr.           25         Sr.           20         Jr.           24         Jr.           13         Sr.           17         Fr.R           15         Sr.           17         So.	
1. 2. 3. 4. 6. 7. 8. 9. 10. 11. 12. 13. 14.	Drew Olson Kevin Craft Troy Aikman Tommy Maddox Tom Ramsey Cade McNown Drew Olson Cade McNown Rick Neuheisel Tommy Maddox Wayne Cook Troy Aikman Cade McNown Dennis Dummit	2005 2008 1988 1991 1982 1998 2004 1997 1983 1990 1994 1987 1996 1970	378 417 354 343 336 357 341 312 267 327 302 273 336 344	242 232 228 209 209 207 196 189 185 182 179 178 176 175	3,198 2,341 2,771 2,681 2,986 3,470 2,565 3,116 2,245 2,682 2,501 2,527 2,424 2,393	.640 .556 .644 .609 .622 .580 .575 .606 .693 .557 .593 .652 .524 .510	34         Sr.           7         Jr.           24         Sr.           16         So.           21         Sr.           25         Sr.           20         Jr.           24         Jr.           13         Sr.           17         Fr.R           15         Sr.           17         So.           14         Sr.	
1. 2. 3. 4. 6. 7. 8. 9. 10. 11. 12. 13. 14.	Drew Olson Kevin Craft Troy Aikman Tommy Maddox Tom Ramsey Cade McNown Drew Olson Cade McNown Rick Neuheisel Tommy Maddox Wayne Cook Troy Aikman Cade McNown Dennis Dummit	2005 2008 1988 1991 1982 1998 2004 1997 1983 1990 1994 1987 1996 1970	378 417 354 343 336 357 341 312 267 327 302 273 336 344	242 232 228 209 209 207 196 189 185 182 179 178 176 175	3,198 2,341 2,771 2,681 2,986 3,470 2,565 3,116 2,245 2,682 2,501 2,527 2,424 2,393	.640 .556 .644 .609 .622 .580 .575 .606 .693 .557 .593 .652 .524 .510	34         Sr.           7         Jr.           24         Sr.           16         So.           21         Sr.           25         Sr.           20         Jr.           24         Jr.           13         Sr.           17         Fr.R           15         Sr.           17         So.           14         Sr.	
1. 2. 3. 4. 6. 7. 8. 9. 10. 11. 12. 13. 14. <b>15.</b>	Drew Olson Kevin Craft Troy Aikman Tomny Maddox Tom Ramsey Cade McNown Drew Olson Cade McNown Rick Neuheisel Tommy Maddox Wayne Cook Troy Aikman Cade McNown Dennis Dummit <b>Kevin Prince</b>	2005 2008 1988 1991 1982 2004 1997 1983 1990 1994 1994 1996 1970 <b>2009</b>	378 417 354 343 336 357 341 312 267 302 273 302 273 302 273 336 344 <b>308</b>	242 232 228 209 209 207 196 189 185 182 179 178 176 175	3,198 2,341 2,771 2,681 2,986 3,470 2,565 3,116 2,245 2,682 2,501 2,527 2,424 2,393	.640 .556 .644 .609 .622 .580 .575 .606 .693 .557 .593 .652 .524 .510	34         Sr.           7         Jr.           24         Sr.           16         So.           21         Sr.           25         Sr.           20         Jr.           24         Jr.           13         Sr.           17         Fr.R           15         Sr.           17         So.           14         Sr.	
1. 2. 3. 4. 6. 7. 8. 9. 10. 11. 12. 13. 14. <b>15.</b>	Drew Olson Kevin Craft Troy Aikman Tommy Maddox Tom Ramsey Cade McNown Drew Olson Cade McNown Rick Neuheisel Tommy Maddox Wayne Cook Troy Aikman Cade McNown Dennis Dummit	2005 2008 1988 1991 1982 1998 2004 1997 1983 1990 1994 1987 1996 1970 <b>2009</b>	378 417 354 343 336 357 341 312 267 327 302 273 336 344 <b>308</b> present)	242 232 228 209 207 196 189 185 182 179 178 176 175 <b>173</b>	3,198 2,341 2,771 2,681 2,986 3,470 2,565 2,565 2,565 2,561 2,501 2,527 2,424 2,393 <b>2,050</b>	.640 .556 .644 .609 .622 .580 .575 .606 .693 .557 .593 .652 .524 .510 .562	34       Sr.         7       Jr.         24       Sr.         16       So.         21       Sr.         20       Jr.         13       Sr.         17       Fr.R.         17       Jr.         12       So.         14       Sr.         8       Fr.R	
1. 2. 3. 4. 6. 7. 8. 9. 10. 11. 12. 13. 14. <b>15.</b>	Drew Olson Kevin Craft Troy Aikman Tomny Maddox Tom Ramsey Cade McNown Drew Olson Cade McNown Rick Neuheisel Tommy Maddox Wayne Cook Troy Aikman Cade McNown Dennis Dummit <b>Kevin Prince</b>	2005 2008 1988 1991 1982 2004 1997 1983 1990 1994 1994 1996 1970 <b>2009</b>	378 417 354 343 336 357 341 312 267 302 273 302 273 302 273 336 344 <b>308</b>	242 232 228 209 209 207 196 189 185 182 179 178 176 175	3,198 2,341 2,771 2,681 2,986 3,470 2,565 3,116 2,245 2,682 2,501 2,527 2,424 2,393	.640 .556 .644 .609 .622 .580 .575 .606 .693 .557 .593 .652 .524 .510 .562	34         Sr.           7         Jr.           24         Sr.           16         So.           21         Sr.           25         Sr.           20         Jr.           24         Jr.           13         Sr.           17         Fr.R           15         Sr.           17         So.           14         Sr.	

		Tear	Αιι	Comp	rus	FU		
Ι.	Cade McNown	1998	357	207	3,470	.580	25	Sr.
2.	Drew Olson	2005	378	242	3,198	.640	34	Sr.
3.	Cade McNown	1997	312	189	3,116	.606	24	Jr.
4.	Tom Ramsey	1982	336	209	2,986	.622	21	Śr.
5.	Troy Aikman	1988	354	228	2,771	.644	24	Sr.
6.	Tommy Maddox	1990	327	182	2,682	.557	17	Fr.R
7.	Tommy Maddox	1991	343	209	2,681	.609	16	So.
8.	Drew Olson	2004	341	196	2,565	.575	20	Jr.
9.	Troy Aikman	1987	273	178	2,527	.652	17	Ĵr.
10.	Wayne Cook	1994	302	179	2,501	.593	15	Śr.
11.	Cade McNown	1996	336	176	2,424	.524	12	So.
12.	Dennis Dummit	1970	344	175	2,393	.510	14	Sr.
13.	Kevin Craft	2008	417	232	2,341	.556	7	Jr.
14.	Rick Neuheisel	1983	267	185	2,245	.693	13	Śr.
15.	Cory Paus	2000	241	134	2,154	.556	17	So.
16.	Drew Olson	2003	325	173	2,067	.532	10	So.
	Wayne Cook	1993	297	165	2,067	.556	18	Jr.
18.	Kevin Prince	2009	308	173	2,050	.562	8	Fr.R
19.	Dennis Dummit	1969	208	114	1,963	.548	15	Jr.
20.	Matt Stevens	1986	280	150	1,869	.536	- 11	Śr.

#### TOTAL OFFENSE (1937-present)

					Tot	
	Year	Plays	Rush	Pass	Yds	CI
Cade McNown	1998	432	182	3,470	3,652	Sr.
Drew Olson	2005	428	-48	3,198	3,150	Sr.
Cade McNown	1997	391	26	3,116	3,142	Jr.
Tom Ramsey	1982	470	138	2,986	3,124	Śr.
Troy Aikman	1988	432	83	2,771	2,854	Sr.
Tommy Maddox	1990	417	148	2,682	2,830	Fr.R
Drew Olson	2004	394	106	2,565	2,671	Jr.
Tommy Maddox	1991	420	-29	2,681	2,652	So.
Cade McNown	1996	424	58	2,424	2,482	So.
Troy Aikman	1987	352	-87	2,527	2,440	Jr.
Kevin Craft	2008	499	20	2,341	2,361	Ĵr.
Wayne Cook	1994	364	-145	2,501	2,356	Sr.
Dennis Dummit	1970	423	-88	2,393	2,305	Sr.
Kevin Prince	2011	344	424	1,828	2,252	Jr.
Kevin Prince	2009	376	179	2,050	2,229	Fr.R
John Sciarra	1975	343	787	1,313	2,100	Sr.
Rick Neuheisel	1983	339	-171	2,245	2,074	Sr.
Gary Beban	1965	326	590	1,483	2,073	So.
Wayne Cook	1993	364	-29	2,067	2,038	Jr.
Cade McNown	1995	316	311	1,698	2,009	Ēr.
	Drew Olson Cade McNown Tom Ramsey Troy Aikman Tommy Maddox Drew Olson Tommy Maddox Cade McNown Troy Aikman Kevin Craft Wayne Cook Dennis Dummit <b>Kevin Prince</b> John Sciarra Rick Neuheisel Gary Beban Wayne Cook	Cade McNown1998Drew Olson2005Cade McNown1997Tom Ramsey1982Troy Aikman1988Tommy Maddox1990Drew Olson2004Tomny Maddox1991Cade McNown1996Troy Aikman1987Kevin Craft2008Wayne Cook1994Dennis Dummit1970Kevin Prince2011Kevin Prince2009John Sciarra1975Rick Neuheisel1983Gary Beban1965Wayne Cook1993	Cade McNown         1998         432           Drew Olson         2005         428           Cade McNown         1997         391           Tom Ramsey         1982         470           Troy Aikman         1988         432           Tommy Maddox         1990         417           Drew Olson         2004         394           Tommy Maddox         1991         420           Cade McNown         1996         424           Troy Aikman         1987         352           Kevin Craft         2008         499           Wayne Cook         1994         364           Dennis Dummit         1970         423           Kevin Prince         2011         344           Kevin Prince         2019         376           John Sciarra         1975         343           Rick Neuheisel         1983         339           Gary Beban         1965         326           Wayne Cook         1993         364	Cade McNown         1998         432         182           Drew Olson         2005         428         -48           Cade McNown         1997         391         26           Tom Ramsey         1982         470         138           Troy Aikman         1988         432         83           Tommy Maddox         1990         417         148           Drew Olson         2004         394         106           Tommy Maddox         1991         420         -29           Cade McNown         1996         424         58           Troy Aikman         1987         352         -87           Kevin Craft         2008         499         20           Wayne Cook         1994         364         -145           Dennis Dummit         1970         423         -88           Kevin Prince         2011         344         424           Kevin Prince         2009         376         179           John Sciarra         1975         343         787           Rick Neuheisel         1983         339         -171           Gary Beban         1965         326         590           Wayn	Cade McNown         1998         432         182         3,470           Drew Olson         2005         428         -48         3,198           Cade McNown         1997         391         26         3,116           Tom Ramsey         1982         470         138         2,986           Troy Aikman         1988         432         83         2,771           Tommy Maddox         1990         417         148         2,682           Drew Olson         2004         394         106         2,565           Tommy Maddox         1991         420         -29         2,681           Cade McNown         1996         424         58         2,424           Troy Aikman         1987         352         -87         2,527           Kevin Craft         2008         499         20         2,341           Wayne Cook         1994         364         -145         2,501           Dennis Dummit         1970         423         -88         2,393           Kevin Prince         2011         344         424         1,828           Kevin Prince         2013         343         787         1,313 <td< td=""><td>YearPlaysRushPassYdsCade McNown19984321823,4703,652Drew Olson2005428-483,1983,150Cade McNown1997391263,1163,142Tom Ramsey19824701382,9863,124Tom Ramsey19824701382,9863,124Tomy Maddox19904171482,6822,830Drew Olson20043941062,5652,671Tommy Maddox1991420-292,6812,652Cade McNown1996424582,4242,482Troy Aikman1987352-872,5272,440Kevin Craft2008499202,3412,361Wayne Cook1994364-1452,5012,356Dennis Dummit1970423-882,3932,305Kevin Prince20193761792,0502,229John Sciarra19753437871,3132,100Rick Neuheisel1983339-1712,2452,074Kayne Cook1993364-292,0672,038</td></td<>	YearPlaysRushPassYdsCade McNown19984321823,4703,652Drew Olson2005428-483,1983,150Cade McNown1997391263,1163,142Tom Ramsey19824701382,9863,124Tom Ramsey19824701382,9863,124Tomy Maddox19904171482,6822,830Drew Olson20043941062,5652,671Tommy Maddox1991420-292,6812,652Cade McNown1996424582,4242,482Troy Aikman1987352-872,5272,440Kevin Craft2008499202,3412,361Wayne Cook1994364-1452,5012,356Dennis Dummit1970423-882,3932,305Kevin Prince20193761792,0502,229John Sciarra19753437871,3132,100Rick Neuheisel1983339-1712,2452,074Kayne Cook1993364-292,0672,038

#### **RECEPTIONS** (1938-present)

	( -	Year	No.	Yds	Avg	TD	CI
Ι.	J.J. Stokes	1993	82	1,181	14.4	17	Jr.
2.	Freddie Mitchell	2000	77	1,494	19.4	9	Ĵr.
3.	Craig Bragg	2003	73	1,065	14.6	5	jr.
	Kevin Jordan	1994	73	1,228	16.8	7	Ĵr.
	Sean LaChapelle	1991	73	1,056	14.5	11	Ĵr.
6.	Mike Farr	1988	66	700	10.6	0	ĺr.
7.	Nelson Rosario	2011	64	1,161	18.1	5	Śr.
8.	Marcedes Lewis	2005	58	741	12.8	10	Sr.
	Danny Farmer	1998	58	1,274	22.0	9	Jr.
10.	Craig Bragg	2002	55	889	16.2	8	So.
Π.	Terrence Austin	2008	53	460	8.7	1	Jr.
	Brian Poli-Dixon	2000	53	750	14.2	5	Ĵr.
13.	Brandon Breazell	2007	51	810	15.9	4	Śr.
14.	Willie Anderson	1987	48	903	18.8	6	Sr.
	Mike Sherrard	1983	48	709	14.8	2	So.
16.	Jim McElroy	1997	47	988	21.0	10	Sr.
17.	Cormac Carney	1982	46	779	16.9	2	Sr.
18.	Taylor Embree	2009	45	608	13.5	2	So.
	Kevin Jordan	1993	45	612	13.6	2	So.
20.	Brian Poli-Dixon	1998	44	712	16.2	10	So.
	Paul Bergmann	1983	44	499	11.3	4	Sr.

## RECEIVING YARDS (1938-present)

	Year	No.	Yds	Avg	TD	CI
Freddie Mitchell	2000	77	1,494	19.4	9	Jr.
Danny Farmer	1998	58	1,274	22.0	9	Ĵr.
Kevin Jordan	1994	73	1,228	16.8	7	Ĵr.
J.J. Stokes	1993	82	1,181	14.4	17	Ĵr.
Nelson Rosario	2011	64	1,161	18.1	5	Śr.
Craig Bragg	2003	73	1,065	14.6	5	Jr.
Sean LaChapelle	1991	73	1,056	14.5	11	Jr.
Jim McElroy	1997	47	988	21.0	10	Sr.
Willie Anderson	1987	48	903	18.8	6	Sr.
Craig Bragg	2002	55	889	16.2	8	So.
Brandon Breazell	2007	51	810	15.9	4	Sr.
Cormac Carney	1982	46	779	16.9	2	Sr.
Brian Poli-Dixon	2000	53	750	14.2	5	Jr.
Marcedes Lewis	2005	58	741	12.8	10	Sr.
Gwen Cooper	1969	38	734	19.3	9	Sr.
Mike Sherrard	1984	43	729	17.0	4	Jr.
	1992	41	728	17.8	7	So.
Nelson Rosario	2009	42	723	17.2	2	So.
Scott Miller	1990	38	723	19.0	9	Sr.
Jojo Townsell	1982	41	718	17.5	10	Sr.
	Danny Farmer Kevin Jordan J.J. Stokes Nelson Rosario Craig Bragg Sean LaChapelle Jim McElroy Willie Anderson Craig Bragg Brandon Breazell Cormac Carney Brian Poli-Dixon Marcedes Lewis Gwen Cooper Mike Sherrard J.J. Stokes Nelson Rosario	Danny Farmer1998Kevin Jordan1994J.J. Stokes1993Nelson Rosario2011Craig Bragg2003Sean LaChapelle1991Jim McElroy1997Willie Anderson1987Craig Bragg2002Brandon Breazell2007Cormac Carney1982Brian Poli-Dixon2000Marcedes Lewis2005Gwen Cooper1969Mike Sherrard1984J.J. Stokes1992Nelson Rosario2009Scott Miller1990	Freddie Mitchell         2000         77           Danny Farmer         1998         58           Kevin Jordan         1994         73           J.J. Stokes         1993         82           Nelson Rosario         2011         64           Craig Bragg         2003         73           Sean LaChapelle         1991         73           Jim McElroy         1997         47           Willie Anderson         1987         48           Craig Bragg         2002         55           Brandon Breazell         2007         51           Cormac Carney         1982         46           Brian Poli-Dixon         2000         53           Marcedes Lewis         2005         58           Gwen Cooper         1969         38           Mike Sherrard         1984         43           J.J. Stokes         1992         41           Nelson Rosario         2009         42           Scott Miller         1990         38	Freddie Mitchell         2000         77         1,494           Danny Farmer         1998         58         1,274           Kevin Jordan         1994         73         1,228           J.J. Stokes         1993         82         1,181           Nelson Rosario         2011         64         1,161           Craig Bragg         2003         73         1,065           Sean LaChapelle         1991         73         1,056           Jim McElroy         1997         47         988           Willie Anderson         1987         48         903           Craig Bragg         2002         55         889           Brandon Breazell         2007         51         810           Cormac Carney         1982         46         779           Brian Poli-Dixon         2000         53         750           Marcedes Lewis         2005         58         741           Gwen Cooper         1969         38         734           Mike Sherrard         1984         43         729           J.J. Stokes         1992         41         728           Nelson Rosario         2009         42         723	Freddie Mitchell2000771,49419.4Danny Farmer1998581,27422.0Kevin Jordan1994731,22816.8J.J. Stokes1993821,18114.4Nelson Rosario2011641,16118.1Craig Bragg2003731,06514.5Sean LaChapelle1991731,05614.5Jim McElroy19974798821.0Willie Anderson19874890318.8Craig Bragg20025588916.2Brandon Breazell20075181015.9Cormac Carney19824677916.9Brian Poli-Dixon20005375014.2Marcedes Lewis20055874112.8Gwen Cooper19693873419.3Mike Sherrard19844372917.0J.J. Stokes19924172817.8Nelson Rosario20094272317.2Scott Miller19903872319.0	Freddie Mitchell         2000         77         1,494         19.4         9           Danny Farmer         1998         58         1,274         22.0         9           Kevin Jordan         1994         73         1,228         16.8         7           J.J. Stokes         1993         82         1,181         14.4         17           Nelson Rosario         2011         64         1,161         18.1         5           Craig Bragg         2003         73         1,065         14.6         5           Sean LaChapelle         1997         47         988         21.0         10           Willie Anderson         1987         48         903         18.8         6           Craig Bragg         2002         55         889         16.2         8           Brandon Breazell         2007         51         810         15.9         4           Cormac Carney         1982         46         779         16.9         2           Brandon Breazell         2005         58         741         12.8         10           Gwen Cooper         1969         38         734         19.3         9           Mi

- .

#### ALL-PURPOSE YARDS (1938-present)

								Tot	
			Year	Rush	Rec	KOR	PR	Yds	CI
	Ι.	Terrence Austin	2008	90	460	1,109	219	1,878	Jr.
1	2.	Maurice Jones-Drew	2005	914	453	69	427	1,863	ĺr.
1	3.	Terrence Austin	2009	25	455	1,036	302	1,818	Śr.
	4.	Theotis Brown	1978	1,283	74	447	0	1,804	Sr.
ļ	5.	Karim Abdul-Jabbar	1995	1,571	188	0	0	1,759	Jr.
(	6.	Skip Hicks	1997	1,282	389	0	0	1,671	Śr.
1	7.	Maurice Drew	2004	1,007	262	185	152	1,606	So.
1	8.	Freeman McNeil	1979	1,396	140	0	0	1,536	Jr.
1	9.	Freddie Mitchell	2000	-1	1,494	0	0	1,493	Ĵr.
	10.	Gaston Green	1986	1,405	70	0	0	1,475	Ĵr.
	H.	Kermit Johnson	1973	1,129	0	317	0	1,446	Sr.
	12.	Theotis Brown	1976	1,092	92	223	0	1,407	So.
	13.	Josh Smith	2011	26	243	1,132	0	1,401	Sr.
	14.	Craig Bragg	2003	0	1,065	0	302	1,388	Jr.
		Wendell Tyler	1975	1,388	0	0	0	1,388	Jr.
	16.	Tyler Ebell	2002	994	72	43	273	1,382	Fr.R
	17.	Chris Markey	2006	1,107	261	0	0	1,377	Jr.
	18.	Brian Brown	1990	798	104	456	0	1,358	Sr.
	19.	Karim Abdul-Jabbar	1994	1,227	118	0	0	1,345	So.
	20.	Tab Perry	2002	5	698	626	0	1,329	Jr.
	PL	JNTING (1938-presen	t)						
			Year	N	о.	Yds	Avg	CI	
	١.	Kirk Wilson	1956	3	1 0	,479	49.30	So.	
1	2.	Jeff Locke	2010	6	4 2,	,934	45.84	So.	
1	3.	Art Steffan	1948		7	779	45.82	Sr.	
		14.1.1.1	1000			0.04	45 0 4	~	

2.	Jeff Locke	2010	64	2,934	45.84	So.
3.	Art Steffan	1948	17	779	45.82	Sr.
4.	Kirk Maggio	1989	45	2,036	45.24	Sr.
5.	Aaron Perez	2008	79	3,571	45.21	Sr.
6.	Jeff Locke	2011	64	2,838	44.34	Jr.
7.	Nate Fikse	2001	53	2,342	44.19	Jr.
	Darren Schager	1994	53	2,342	44.19	Śr.
9.	Zenon Andrusyshyn	1967	34	1,502	44.17	So.
10.	Frank Corral	1976	44	1,939	44.07	Jr.
П.	Jeff Locke	2009	70	3,054	43.63	FrŔ.

## **RECORDS: UCLA SINGLE SEASON LEADERS**

FII	ELD GOALS (1942-pre						
	John Loo	Year	<b>FGA</b> 36	<b>FGM</b> 32		Pct C 889	
1. 2.	John Lee Kai Forbath	1984 2009	30	28			r. r.
	Justin Medlock	2006	32	28			r.
4.	Kai Forbath	2007	30	25		833 Fr.	
5.	John Lee	1985	25	22			ir.
6.	Bjorn Merten	1993	26	21		808 Fr.	
7.	Chris Sailer Alfredo Velasco	1997 1987	25 24	20 20		800 J 833 So	r.
9.	Kai Forbath	2008	27	19		864 So	
	Alfredo Velasco	1988	19	17			r.
	David Franey	1986	21	16		762 Š	ir.
	John Lee	1983	20	16		800 So	
13.	Justin Medlock	2004	20	15		750 So	
	Louis Perez John Lee	1991 1982	21 19	15		714 J 789 Fr.I	r. P
	Peter Boermeester	1978	21	15			r.
50						-	
30	CORING (1942-present)	Year	TD F	PAT	FG	Pts	СІ
١.	Skip Hicks	1997	26	0	0	156	Sr.
2.	Maurice Jones-Drew	2005	20	0	0	120	Jr.
	Skip Hicks	1996	20	0	0	120	Jr.
4.	John Lee	1984	0	21	32	117	Jr.
5. 6.	Justin Medlock Chris Sailer	2006 1997	0 0	29 52	28 19	113 109	Sr. Jr.
7.	Kai Forbath	2009	ŏ	24	28	102	jr.  r.
	Alfredo Velasco	1987	õ	48	20	108	So.
9.	Kai Forbath	2007	0	30	25	105	Fr.R
	John Lee	1985	0	39	22	105	Sr.
11.	Chris Sailer	1998	0	62	14	104	Sr.
12.	J.J. Stokes	1993	17	0	0	102	Jr.
14.	Gaston Green Kermit Johnson	1986 1973	17 16	0 0	0 0	102 96	Jr. Sr.
15.	Biorn Merten	1993	0	32	21	95	Fr.R
16.	Alfredo Velasco	1988	õ	43	17	94	r.
17.	Justin Medlock	2005	Ō	50	13	89	Jr.
18.	Justin Medlock	2004	0	42	15	87	So.
	David Franey	1986	0	39	16	87	Sr.
	John Lee	1982	0	42	15	87	Fr.R
тс	OUCHDOWNS (1940	-present)					
		Year	No				
١.	Skip Hicks	1997	20		Sr.		
	M'						
2.	Maurice Jones-Drew	2005	20	)	Jr.		
2.	Skip Hicks	2005 1996	20 20	)	Jr. Jr.		
	Skip Hicks J.J. Stokes	2005 1996 1993	20 20 17	) ) 7	Jr. Jr. Jr.		
2.	Skip Hicks	2005 1996	20 20	) ) 7	Jr. Jr.		
2. 4.	Skip Hicks J.J. Stokes Gaston Green Kermit Johnson John Sciarra	2005 1996 1993 1986 1973 1975	20 20 17 10	) 7 7 5	Jr. Jr. Jr. Jr. Sr. Sr.		
2. 4. 6. 7.	Skip Hicks J.J. Stokes Gaston Green Kermit Johnson John Sciarra Gary Beban	2005 1996 1993 1986 1973 1975 1965	20 20 17 10 10	) 7 7 5 4 4 5	Jr. Jr. Jr. Jr. Sr. Sr.		
2. 4. 6.	Skip Hicks J.J. Stokes Gaston Green Kermit Johnson John Sciarra Gary Beban DeShaun Foster	2005 1996 1993 1986 1973 1975 1965 2001	20 20 17 10 14 14	) 7 7 5 4 4 5 8	Jr. Jr. Jr. Jr. Sr. Sr. Sr. Sr.		
2. 4. 6. 7.	Skip Hicks J.J. Stokes Gaston Green Kermit Johnson John Sciarra Gary Beban DeShaun Foster DeShaun Foster	2005 1996 1993 1986 1973 1975 1965 2001 2000	20 20 17 10 14 14 11	) 7 7 4 4 5 8	Jr. Jr. Jr. Jr. Sr. Sr. Sr. Jr.		
2. 4. 6. 7.	Skip Hicks J.J. Stokes Gaston Green Kermit Johnson John Sciarra Gary Beban DeShaun Foster DeShaun Foster Jermaine Lewis	2005 1996 1993 1986 1973 1975 1965 2001 2000 1998	20 20 17 10 14 14 15 15 15 15 15 15 15 15 15 15 15 15 15	) 7 7 5 4 4 5 8 8 8 8 8 8 8 8 8 8 8	Jr. Jr. Jr. Jr. Sr. Sr. Sr. S. Jr. S. Jr.		
2. 4. 6. 7.	Skip Hicks J.J. Stokes Gaston Green Kermit Johnson John Sciarra Gary Beban DeShaun Foster DeShaun Foster	2005 1996 1993 1986 1973 1975 1965 2001 2000	20 20 17 10 14 14 11	) 7 5 4 3 3 3 5 5 5 5 5 5 5 5 5 5 5 5 5 5 5	Jr. Jr. Jr. Jr. Sr. Sr. Sr. Jr.		
2. 4. 6. 7.	Skip Hicks J.J. Stokes Gaston Green Kermit Johnson John Sciarra Gary Beban DeShaun Foster DeShaun Foster Jermaine Lewis Karim Abdul-Jabbar Theotis Brown	2005 1996 1993 1986 1973 1975 1965 2001 2000 1998 1995	20 20 17 10 14 14 15 15 15 15 15 15 15 15 15 15 15 15 15	) 7 7 5 5 5 5 5 5 5 5 5 5 5 5 5 5 5 5 5	Jr. Jr. Jr. Jr. Sr. Sr. Sr. Jr. Jr.		
2. 4. 6. 7. 9.	Skip Hicks J.J. Stokes Gaston Green Kermit Johnson John Sciarra Gary Beban DeShaun Foster DeShaun Foster Jermaine Lewis Karim Abdul-Jabbar Theotis Brown Paul Cameron Joe Fleming	2005 1996 1993 1986 1973 1975 1965 2001 2000 1998 1995 1976 1953 1926		0 7 7 7 4 4 3 3 3 3 3 3 3 3 3 3 3 3 3 3 3	]r. ]r. ]r. ]r. ]r. ]r. Sr. So. Sr. Jr. S. Jr. Sr. So. Sr. So.		
2. 4. 6. 7. 9.	Skip Hicks J.J. Stokes Gaston Green Kermit Johnson John Sciarra Gary Beban DeShaun Foster DeShaun Foster Jermaine Lewis Karim Abdul-Jabbar Theotis Brown Paul Cameron Joe Fleming Maurice Drew	2005 1996 1993 1986 1973 1975 1965 2001 2000 1998 1995 1976 1953 1926 2004		) ) 7 7 7 7 7 7 7 7 7 7 7 7 7 7 7 7 7 7	Jr. Jr. Jr. Jr. Jr. Sr. Sr. O. Sr. Jr. O. Jr. O. Sr. O. Sr. Jr. O. Sr. Sr. O. Sr. Jr. O. Sr. Sr. Sr. Sr. Sr. Sr. Sr. Sr. Sr. Sr		
2. 4. 6. 7. 9.	Skip Hicks J.J. Stokes Gaston Green Kermit Johnson John Sciarra Gary Beban DeShaun Foster DeShaun Foster Jermaine Lewis Karim Abdul-Jabbar Theotis Brown Paul Cameron Joe Fleming Maurice Drew DeShaun Foster	2005 1996 1973 1986 1973 1975 1975 2001 2000 1998 1995 1976 1953 1926 2004 1998		) ) 7 7 5 5 4 4 5 5 4 4 5 5 8 3 5 5 3 3 5 5 5 5 5 5 5 5 5 5 5 5	Jr. Jr. Jr. Jr. Jr. Sr. Sr. Sr. Jr. O. Jr. O. Sr. So. O. Fr.		
2. 4. 6. 7. 9.	Skip Hicks J.J. Stokes Gaston Green Kermit Johnson John Sciarra Gary Beban DeShaun Foster DeShaun Foster Jermaine Lewis Karim Abdul-Jabbar Theotis Brown Paul Cameron Joe Fleming Maurice Drew	2005 1996 1993 1986 1973 1975 1965 2001 2000 1998 1995 1976 1953 1926 2004		) ) 7 7 5 5 4 4 5 5 4 4 5 5 8 3 5 5 3 3 5 5 5 5 5 5 5 5 5 5 5 5	Jr. Jr. Jr. Jr. Jr. Sr. Sr. O. Sr. Jr. O. Jr. O. Sr. O. Sr. Jr. O. Sr. Sr. O. Sr. Jr. O. Sr. Sr. Sr. Sr. Sr. Sr. Sr. Sr. Sr. Sr		
<ol> <li>2.</li> <li>4.</li> <li>6.</li> <li>7.</li> <li>9.</li> <li>16.</li> </ol>	Skip Hicks J.J. Stokes Gaston Green Kermit Johnson John Sciarra Gary Beban DeShaun Foster DeShaun Foster Jermaine Lewis Karim Abdul-Jabbar Theotis Brown Paul Cameron Joe Fleming Maurice Drew DeShaun Foster	2005 1996 1993 1986 1973 1975 2001 2000 1998 1995 1976 1953 1926 2004 1998 1987	2( 22) 17 16 14 14 15 15 15 15 15 15 15	0 7 7 5 5 4 4 5 5 5 5 5 5 5 5 5 5 5 5 5 5	ןר. ור. ור. ור. ג. ג. ג		
2. 4. 6. 7. 9. 16.	Skip Hicks J.J. Stokes Gaston Green Kermit Johnson John Sciarra Gary Beban DeShaun Foster DeShaun Foster Jermaine Lewis Karim Abdul-Jabbar Theotis Brown Paul Cameron Joe Fleming Maurice Drew DeShaun Foster Gaston Green	2005 1996 1993 1986 1973 1975 2001 2000 1998 1995 1976 1975 1976 1953 1926 2004 1998 1987	2( 22 1 1 1 1 1 1 1 1 1 1 1 1 1 1 1 1 1	) 7 7 4 3 3 3 3 5 5 5 5 5 5 5 5 5 5 5 5 5	ןר. ור. ור. ור. ור. גר. גר. גר. גר. גר. גר. גר. גר. גר. ג	CI	
2. 4. 6. 7. 9. 16. <b>PL</b> 1.	Skip Hicks JJ. Stokes Gaston Green Kermit Johnson John Sciarra Gary Beban DeShaun Foster DeShaun Foster Jermaine Lewis Karim Abdul-Jabbar Theotis Brown Paul Cameron Joe Fleming Maurice Drew DeShaun Foster Gaston Green <b>INT RETURNS</b> (1940) Craig Bragg	2005 1996 1993 1986 1973 1975 1965 2001 2000 1998 1995 1976 1953 1926 2004 1998 1987 -present) Year 2003	2( 22 17 14 14 14 15 15 15 15 15 15 15 15 15 15 15 15 15	) ) 7 7 7 7 7 7 7 7 7 7 7 7 7	Jr.	Jr.	
2. 4. 6. 7. 9. 16.	Skip Hicks J.J. Stokes Gaston Green Kermit Johnson John Sciarra Gary Beban DeShaun Foster DeShaun Foster Jermaine Lewis Karim Abdul-Jabbar Theotis Brown Paul Cameron Joe Fleming Maurice Drew DeShaun Foster Gaston Green JNT RETURNS (1940 Craig Bragg Terrence Austin	2005 1996 1993 1986 1973 1975 1965 2001 2000 1998 1995 1976 1953 1926 2004 1998 1987 Persent) Year 2003 2009	2( 22) 17 16 14 14 15 15 15 15 15 15 15 15 15 15 15 15 15	) ) 7 7 7 7 7 7 7 7 7 7 7 7 7 7 7 7 7 7	Jr. Jr. Jr. Jr. Jr. Jr. Sr. Sr. Sr. Sr. Sr. Sr. Sr. Sr. Sr. 9.2	Jr. Sr.	
2. 4. 6. 7. 9. 16. <b>PL</b> 1. 2.	Skip Hicks J.J. Stokes Gaston Green Kermit Johnson John Sciarra Gary Beban DeShaun Foster DeShaun Foster Jermaine Lewis Karim Abdul-Jabbar Theotis Brown Paul Cameron Joe Fleming Maurice Drew DeShaun Foster Gaston Green <b>JNT RETURNS</b> (1940) Craig Bragg Terrence Austin Ron Carver	2005 1996 1993 1986 1973 1975 1965 2001 2000 1998 1995 1976 1953 1926 2004 1998 1987 -present) Year 2003	2( 22) 17 16 14 14 15 15 15 15 15 15 15 15 15 15 15 15 15	) ) 7 7 7 7 7 7 7 7 7 7 7 7 7	Jr.	Jr.	
2. 4. 6. 7. 9. 16. <b>PL</b> 1. 2. 4.	Skip Hicks J.J. Stokes Gaston Green Kermit Johnson John Sciarra Gary Beban DeShaun Foster DeShaun Foster Jermaine Lewis Karim Abdul-Jabbar Theotis Brown Paul Cameron Joe Fleming Maurice Drew DeShaun Foster Gaston Green JNT RETURNS (1940 Craig Bragg Terrence Austin	2005 1996 1993 1986 1973 1975 1965 2001 2000 1998 1995 1976 1953 1926 2004 1998 1987 Peresent) Year 2003 2009 1969	2( 22) 17 14 14 14 15 15 15 15 15 15 15 15 15 15 15 15 15	) ) 7 7 7 7 7 7 7 7 7 7 7 7 7	Jr. Jr. Jr. Jr. Jr. Jr. Sr. Sr. Sr. Sr. Sr. Sr. Sr. Sr. Sr. S	Jr. Sr. So.	
2. 4. 6. 7. 9. 16. <b>PL</b> 1. 2. 4. 5. 6.	Skip Hicks J.J. Stokes Gaston Green Kermit Johnson John Sciarra Gary Beban DeShaun Foster DeShaun Foster Jermaine Lewis Karim Abdul-Jabbar Theotis Brown Paul Cameron Joe Fleming Maurice Drew DeShaun Foster Gaston Green JNT RETURNS (1940 Craig Bragg Terrence Austin Ron Carver Terrence Austin Tim McAteer Paul Guidry	2005 1996 1993 1986 1973 1975 1965 2001 2000 1998 1995 1976 1953 1926 2004 1998 1987 Present) Year 2003 2009 1969 2007 1965 2004 1988 1987	2( 22) 17 16 14 14 15 15 15 15 15 15 15 15 15 15 15 15 15	) ) 7 7 7 7 7 7 7 7 7 7 7 7 7	Jr. Jr. Jr. Jr. Jr. Jr. Jr. Sr. Sr. Sr. Sr. Sr. Sr. Sr. Sr. Sr. S	Jr. Sr. So. So.	
2. 4. 6. 7. 9. 16. <b>PL</b> 1. 2. 4. 5. 6. 7.	Skip Hicks J.J. Stokes Gaston Green Kermit Johnson John Sciarra Gary Beban DeShaun Foster DeShaun Foster Jermaine Lewis Karim Abdul-Jabbar Theotis Brown Paul Cameron Joe Fleming Maurice Drew DeShaun Foster Gaston Green <b>INT RETURNS</b> (1940 Craig Bragg Terrence Austin Ron Carver Terrence Austin Tim McAteer Paul Guidry Lupe Sanchez	2005 1996 1993 1986 1973 1975 2001 2000 1998 1995 1976 1953 1926 2004 1998 1987 Peresent) Year 2003 2009 1969 2007 1969 2007 1969 2007 1969 2007 1969 2007 1969 2007 1969 2007 1969 2007 1969 2007 1969 2007 1969 2007 1969 2007 1969 2007 1969 2007 1969 2007 1969 2007 1969 2007 1969 2007 1969 2007 1969 2007 1969 2007 1969 2007 1969 2007 1969 2007 1969 2007 1969 2007 1969 2007 1969 2007 1969 2007 1969 2007 1969 2007 1969 2007 1969 2007 1969 2007 1969 2007 1969 2007 1969 2007 1969 2007 1969 2007 1969 2007 1969 2007 1969 2007 1969 2007 1969 2007 1969 2007 1969 2007 1969 2007 1969 2007 1969 2007 1969 2007 1969 2007 1969 2007 1969 2007 1969 2007 1969 2007 1969 2007 1969 2007 1969 2007 1969 2007 1969 2007 1969 2007 1969 2007 1969 2007 1969 2007 1969 2007 1969 2007 1969 1979 1989 1987 2007 1969 2007 1969 1979 1987 1987 1987 1987 1987 1987 1987 1987 1987 1987 1987 1987 1987 1987 1987 1987 1987 1987 1987 1987 1987 1987 1987 1987 1987 1987 1987 1987 1987 1987 1987 1987 1987 1987 1987 1987 1987 1987 1987 1987 1987 1987 1987 1987 1987 1987 1987 1987 1987 1987 1987 1987 1987 1987 1987 1987 1987 1987 1987 1987 1987 1987 1987 1987 1987 1987 1987 1987 1987 1987 1987 1987 1987 1987 1987 1987 1987 1987 1987 1987 1987 1987 1987 1987 1987 1987 1987 1987 1987 1987 1987 1987 1987 1987 1987 1987 1987 1987 1987 1987 1987 1987 1987 1987 1987 1987 1987 1987 1987 1987 1987 1987 1987 1987 1987 1987 1987 1987 1987 1987 1987 1987 1987 1987 1987 1987 1987 1987 1987 1987 1987 1987 1987 1987 1987 1987 1987 1987 1987 1987 1987 1987 1987 1987 1987 1987 1987 1987 1987 1987 1987 1987 1987 1987 1987 1987 1987 1987 1987 1987 1987 1987 1987 1987 1987 1987 1987 1987 1987 1987 1987 1987 1987 1987 1987 1987 1987 1987 1987 1	2( 22) 11 14 14 15 15 15 15 15 15 15 15 15 15 15 15 15	) ) 7 7 7 5 4 4 5 3 3 5 3 5 3 5 3 5 3 5 3 5 3 5 5 3 5 5 3 5 5 5 5 5 5 5 5 5 5 5 5 5	Jr. Jr. Jr. Jr. Jr. Jr. Jr. Sr. Sr. o. Sr. Jr. o. Jr. Sr. S. o. Sr. Jr. o. Jr. Sr. S. O. Sr. J. S. Sr. Sr. J. S. Sr. Sr. J. S. Sr. Sr. Sr. Sr. Sr. Sr. Sr. Sr. Sr.	Jr. Sr. So. Jr. Fr.R Jr.	
2. 4. 6. 7. 9. 16. <b>PL</b> 1. 2. 4. 5. 6. 7. 8.	Skip Hicks JJ. Stokes Gaston Green Kermit Johnson John Sciarra Gary Beban DeShaun Foster DeShaun Foster DeShaun Foster Jermaine Lewis Karim Abdul-Jabbar Theotis Brown Paul Cameron Joe Fleming Maurice Drew DeShaun Foster Gaston Green <b>UNT RETURNS (1940)</b> Craig Bragg Terrence Austin Ron Carver Terrence Austin Tim McAteer Paul Guidry Lupe Sanchez Kenny Easley	2005 1996 1993 1986 1973 1975 1965 2001 2000 1998 1975 1976 1953 1926 2004 1998 1987 <b>Year</b> 2003 2009 1969 2007 1965 1993 1987 <b>Year</b> 1965 2004 1998 1987 <b>Year</b> 1965 1965 1975 1975 1975 1975 1975 1975 1975 1975 1975 1975 1975 1975 1975 1975 1975 1975 1975 1975 1975 1975 1975 1975 1975 1975 1975 1975 1975 1975 1975 1975 1975 1975 1975 1975 1975 1975 1975 1975 1975 1975 1975 1975 1976 1975 1976 1975 1976 1975 1976 1975 1976 1975 1976 1975 1976 1975 1976 1975 1976 1976 1975 1976 1976 1975 1976 1976 1976 1976 1977 1976 1976 1976 1977 1976 1976 1976 1976 1976 1976 1976 1976 1976 1976 1976 1976 1976 1976 1977 1976 1976 1977 1976 1976 1977 1976 1976 1977 1976 1976 1976 1976 1976 1976 1976 1976 1976 1976 1976 1976 1976 1976 1976 1976 1976 1976 1976 1976 1976 1976 1976 1976 1976 1976 1976 1976 1976 1976 1976 1976 1976 1976 1977 1976 1977 1976 1977 1977 1977 1977 1977 1977 1977 1977 1977 1977 1977 1977 1977 1977 1977 1977 1977 1977 1977 1977 1977 1977 1977 1977 1977 1977 1977 1977 1977 1977 1977 1977 1977 1977 1977 1977 1977 1977 1977 1977 1977 1977 1977 1977 1977 1977 1977 1977 1977 1977 1977 1977 1977 1977 1977 1977 1977 1977 1977 1977 1977 1977 1977 1977 1977 1977 1977 1977 1977 1977 1977 1977 1977 1977 1977 1977 1977 1977 1977 1977 1977 1977 1977 1977 1977 1977 1977 1977 1977 1977 1977 1977 1977 1977 1977 1977 1977 1977 1977 1977 1977 1977 1977 1977 1977 1977 1977 1977 1977 1977 1977 1977 1977 1977 1977 1977 1977 1977 1977 1977 1977 1977 1977 1977 1977 1977 1977 1977 1977 1977 1977 1977 1977 1977 1977 1977 1977 1977 1977 1977 1977 1977 1977 1977 1977 1977 1977 1977 1977 1977 1977 1977 1977 1977 1977 1977 1977 1977 1977 1977 1977 1977 1977 1977 1977 1977 1977 1977 1977 1977 1977 1977	2( 22) 17 14 14 14 15 15 15 15 15 15 15 15 15 15 15 15 15	) ) 7 7 4 4 3 3 3 5 3 3 5 3 3 5 3 3 5 5 3 3 5 5 3 3 5 5 3 3 5 5 3 3 5 5 3 3 5 5 3 3 5 5 5 3 3 5 5 5 3 3 5 5 5 3 5 5 5 3 5 5 5 3 5 5 5 5 5 5 5 5 5 5 5 5 5 5 5 5 5 5 5 5	Jr. Jr. Jr. Jr. Jr. Sr. Sr. Sr. Sr. Sr. Sr. Sr. Sr. Sr. S	Jr. Sr. So. Jr. Fr.R Jr. Jr.	
2. 4. 6. 7. 9. 16. <b>PL</b> 1. 2. 4. 5. 6. 7.	Skip Hicks J.J. Stokes Gaston Green Kermit Johnson John Sciarra Gary Beban DeShaun Foster DeShaun Foster DeShaun Foster Jermaine Lewis Karim Abdul-Jabbar Theotis Brown Paul Cameron Joe Fleming Maurice Drew DeShaun Foster Gaston Green JINT RETURNS (1940) Craig Bragg Terrence Austin Ron Carver Terrence Austin Tim McAteer Paul Guidry Lupe Sanchez Kenny Easley Paul Guidry	2005 1996 1993 1986 1973 1975 1965 2001 2000 1998 1995 1976 1953 1926 2004 1998 1987 Year 2003 2009 1965 2004 1998 1987 Year 2003 2009 1965 1975 1976 1975 1976 1975 1976 1975 1976 1975 1976 1975 1976 1975 1976 1975 1976 1975 1976 1975 1975 1976 1975 1976 1975 1976 1975 1976 1978 1975 1976 1975 1976 1976 1978 1976 1977 1976 1975 1976 1976 1978 1976 1977 1975 1976 1978 1976 1976 1978 1976 1976 1976 1978 1976 1977 1976 1977 1976 1977 1976 1977 1976 1978 1977 1976 1978 1977 1976 1978 1977 1976 1978 1977 1976 1978 1977 1978 1978 1977 1978 1978 1978 1978 1978 1978 1978 1978 1978 1978 1978 1978 1978 1978 1978 1978 1978 1978 1978 1978 1978 1978 1978 1978 1978 1978 1978 1978 1978 1978 1978 1978 1978 1978 1978 1978 1978 1978 1978 1978 1978 1978 1979 1965 1973 1975 1975 1975 1975 1975 1975 1975 1975 1975 1975 1975 1975 1975 1975 1975 1975 1975 1977 1975 1977 1975 1977 1975 1977 1975 1977 1975 1977 1975 1977 1975 1977 1975 1977 1975 1977 1975 1977 1975 1977 1975 1977 1975 1977 1975 1977 1975 1977 1975 1975 1975 1975 1975 1975 1975 1975 1975 1975 1975 1975 1975 1975 1975 1975 1975 1975 1975 1975 1975 1975 1975 1975 1975 1975 1975 1975 1975 1975 1975 1975 1975 1975 1975 1975 1975 1975 1975 1975 1975 1975 1975 1975 1975 1975 1975 1975 1975 1975 1975 1975 1975 1975 1975 1975 1975 1975 1975 1975 1975 1975 1975 1975 1975 1975 1975 1975 1975 1975 1975 1975 1975 1975 1975 1975 1975 1975 1975 1975 1975 1975 1975 1975 1975 1975 1975 1975 1975 1975 1975 1975 1975 1975 1975 1975 1975 1975 1975 1975 1975 1975 1975 1975 1975 1975 1975 1975 1975 1975 1975 1975 1975 1975 1975 1975 1975 1975 1975 1975 1975 1975 1975 1975 1975 1975 1975 1975 1975 1975 1975 1975 1975 1975 1975 1975 1975 1975 1975 1975 1975	2( 22) 17 16 14 14 15 15 15 15 15 15 15 15 15 15 15 15 15	0) 7 7 7 7 7 7 7 7 7 7 7 7 7	Jr.	Jr. Sr. So. Jr. Fr.R Jr. Jr.	
2. 4. 6. 7. 9. 16. <b>PL</b> 1. 2. 4. 5. 6. 7. 8. 9.	Skip Hicks J.J. Stokes Gaston Green Kermit Johnson John Sciarra Gary Beban DeShaun Foster DeShaun Foster Jermaine Lewis Karim Abdul-Jabbar Theotis Brown Paul Cameron Joe Fleming Maurice Drew DeShaun Foster Gaston Green <b>JNT RETURNS</b> (1940) Craig Bragg Terrence Austin Ron Carver Terrence Austin Tim McAteer Paul Guidry Lupe Sanchez Kenny Easley Paul Guidry Ron Carver	2005 1996 1993 1986 1973 1975 1965 2001 2000 1998 1995 1976 1975 1976 1975 1976 2004 1998 1987 <b>Year</b> 2003 2009 1969 2007 1965 1993 1987 <b>Year</b> 1969 2007 1969 2007 1969 1979 1979 1975 1979 1979 1975 1971 1975 1971 1975 1975 1975 1975 1975 1975 1975 1975 1975 1975 1975 1975 1975 1975 1975 1975 1975 1975 1975 1975 1975 1975 1975 1975 1975 1975 1975 1975 1975 1975 1975 1975 1975 1975 1975 1975 1975 1975 1975 1975 1975 1976 1975 1977 1975 1975 1976 1975 1976 1975 1976 1975 1976 1977 1975 1976 1977 1975 1977 1977 1978 1977 1978 1977 1978 1977 1978 1977 1978 1977 1978 1977 1978 1977 1978 1977 1978 1977 1979 1979 1979 1979 1979 1979 1979 1979 1979 1979 1977 1977 1977 1977 1977 1977 1977 1977 1977 1977 1977 1977 1977 1977 1977 1977 1977 1977 1977 1977 1977 1977 1977 1977 1977 1977 1977 1977 1977 1977 1977 1977 1977 1977 1977 1977 1977 1977 1977 1977 1977 1977 1977 1977 1977 1977 1977 1977 1977 1977 1977 1977 1977 1977 1977 1977 1977 1977 1977 1977 1977 1977 1977 1977 1977 1977 1977 1977 1977 1977 1977 1977 1977 1977 1977 1977 1977 1977 1977 1977 1977 1977 1977 1977 1977 1977 1977 1977 1977 1977 1977 1977 1977 1977 1977 1977 1977 1977 1977 1977 1977 1977 1977 1977 1977 1977 1977 1977 1977 1977 1977 1977 1977 1977 1977 1977 1977 1977 1977 1977 1977 1977 1977 1977 1977 1977 1977 1977 1977 1977 1977 1977 1977 1977 1977 1977 1977 1977 1977 1977 1977 1977 1977 1977 1977 1977 1977 1977 1977 1977 1977 1977 1977 1977 1977 1977 1977 1977 1977 1977 1977 1977 1977 1977 1977 1977 1977 1977 1977 1977 1977 1977 1977 1977 1977 1977 1977 1977 1977 1977 1977 1977 1977 1977 1977 1977 1977 1977 1977 1977 1977 1977 1977 1977 1977 1977 1977 1977 1977 1977 1977 1977 1977 1977 1977 1977 1977 1977 1977 1977 17	2( 22) 11 11 12 12 13 13 13 13 13 13 13 13 13 13 13 13 13	) ) 7 7 4 4 3 3 3 5 3 3 5 3 3 5 3 3 5 5 3 3 5 5 3 3 5 5 3 3 5 5 3 3 5 5 3 3 5 5 3 3 5 5 5 3 3 5 5 5 3 3 5 5 5 3 5 5 5 3 5 5 5 3 5 5 5 5 5 5 5 5 5 5 5 5 5 5 5 5 5 5 5 5	Jr. Jr. Jr. Jr. Jr. Sr. Sr. Sr. Sr. Sr. Sr. Sr. Sr. Sr. S	Jr. Sr. So. Jr. Fr.R Jr. Jr.	
2. 4. 6. 7. 9. 16. <b>PL</b> 1. 2. 4. 5. 6. 7. 8. 9.	Skip Hicks J.J. Stokes Gaston Green Kermit Johnson John Sciarra Gary Beban DeShaun Foster DeShaun Foster DeShaun Foster Jermaine Lewis Karim Abdul-Jabbar Theotis Brown Paul Cameron Joe Fleming Maurice Drew DeShaun Foster Gaston Green JINT RETURNS (1940) Craig Bragg Terrence Austin Ron Carver Terrence Austin Tim McAteer Paul Guidry Lupe Sanchez Kenny Easley Paul Guidry	2005 1996 1993 1986 1973 1975 1965 2001 2000 1998 1995 1976 1953 1926 2004 1998 1987 <b>Year</b> 2003 2009 1969 2007 1965 1993 1987 <b>Year</b> 1969 2007 1969 2007 1969 2007 1969 2007 1969 2007 1969 2007 1969 2007 1969 2007 1969 2007 1969 2007 1969 2007 1969 2007 1969 2007 1969 2007 1969 2007 1969 2007 1969 2007 1969 2007 1969 2007 1969 2007 1969 2007 1969 2007 1969 2007 1969 2007 1969 2007 1969 2007 1969 2007 1969 2007 1969 2007 1969 2007 1969 2007 1969 2007 1969 2007 1969 2007 1969 2007 1969 2007 1969 2007 1969 2007 1969 2007 1969 2007 1969 2007 1969 2007 1969 2007 1969 2007 1969 2007 1969 2007 1969 2007 1969 2007 1969 2007 1969 1979 1979 1979 1979 1979 1979 1979 1979 1979 1979 1979 1979 1979 1979 1979 1979 1979 1979 1979 1979 1979 1979 1979 1979 1979 1979 1979 1977 1977 1977 1977 1977 1977 1977 1977 1977 1977 1977 1977 1977 1977 1977 1977 1977 1977 1977 1977 1977 1977 1977 1977 1977 1977 1977 1977 1977 1977 1977 1977 1977 1977 1977 1977 1977 1977 1977 1977 1977 1977 1977 1977 1977 1977 1977 1977 1977 1977 1977 1977 1977 1977 1977 1977 1977 1977 1977 1977 1977 1977 1977 1977 1977 1977 1977 1977 1977 1977 1977 1977 1977 1977 1977 1977 1977 1977 1977 1977 1977 1977 1977 1977 1977 1977 1977 1977 1977 1977 1977 1977 1977 1977 1977 1977 1977 1977 1977 1977 1977 1977 1977 1977 1977 1977 1977 1977 1977 1977 1977 1977 1977 1977 1977 1977 1977 1977 1977 1977 1977 1977 1977 1977 1977 1977 1977 1977 1977 1977 1977 1977 1977 1977 1977 1977 1977 1977 1977 1977 1977 1977 1977 1977 1977 1977 1977 1977 1977 1977 1977 1977 1977 1977 1977 1977 1977 1977 1977 1977 1977 1977 1977 1977 1977 1977 1977 1977 1977 1977 1977 1977 1977 1977 1977 1977 1977 1977 1977 1977 1977 1977 1977 1977 1977 1977 1977 1977 17	2( 22) 11 11 12 12 12 12 12 12 12 12 12 12 12	) ) 7 7 7 7 7 7 7 7 7 7 7 7 7	Jr. Jr. Jr. Jr. Sr. Sr. Sr. Sr. Sr. Sr. Sr. Sr. Sr. S	Jr. Sr. So. Jr. Jr. Jr. Jr. Sr.	
2. 4. 6. 7. 9. 16. <b>PL</b> 1. 2. 4. 5. 6. 7. 8. 9.	Skip Hicks J.J. Stokes Gaston Green Kermit Johnson John Sciarra Gary Beban DeShaun Foster DeShaun Foster Jermaine Lewis Karim Abdul-Jabbar Theotis Brown Paul Cameron Joe Fleming Maurice Drew DeShaun Foster Gaston Green <b>JNT RETURNS</b> (1940) Craig Bragg Terrence Austin Ron Carver Terrence Austin Tim McAteer Paul Guidry Lupe Sanchez Kenny Easley Paul Guidry Ron Carver	2005 1996 1993 1986 1973 1975 1965 2001 2000 1998 1995 1976 1975 1976 1975 1976 2004 1998 1987 <b>Year</b> 2003 2009 1969 2007 1965 1993 1987 <b>Year</b> 1969 2007 1969 2007 1969 1979 1979 1975 1979 1979 1975 1971 1975 1971 1975 1975 1975 1975 1975 1975 1975 1975 1975 1975 1975 1975 1975 1975 1975 1975 1975 1975 1975 1975 1975 1975 1975 1975 1975 1975 1975 1975 1975 1975 1975 1975 1975 1975 1975 1975 1975 1975 1975 1975 1975 1976 1975 1977 1975 1975 1976 1975 1976 1975 1976 1975 1976 1977 1975 1976 1977 1975 1977 1977 1978 1977 1978 1977 1978 1977 1978 1977 1978 1977 1978 1977 1978 1977 1978 1977 1978 1977 1979 1979 1979 1979 1979 1979 1979 1979 1979 1979 1977 1977 1977 1977 1977 1977 1977 1977 1977 1977 1977 1977 1977 1977 1977 1977 1977 1977 1977 1977 1977 1977 1977 1977 1977 1977 1977 1977 1977 1977 1977 1977 1977 1977 1977 1977 1977 1977 1977 1977 1977 1977 1977 1977 1977 1977 1977 1977 1977 1977 1977 1977 1977 1977 1977 1977 1977 1977 1977 1977 1977 1977 1977 1977 1977 1977 1977 1977 1977 1977 1977 1977 1977 1977 1977 1977 1977 1977 1977 1977 1977 1977 1977 1977 1977 1977 1977 1977 1977 1977 1977 1977 1977 1977 1977 1977 1977 1977 1977 1977 1977 1977 1977 1977 1977 1977 1977 1977 1977 1977 1977 1977 1977 1977 1977 1977 1977 1977 1977 1977 1977 1977 1977 1977 1977 1977 1977 1977 1977 1977 1977 1977 1977 1977 1977 1977 1977 1977 1977 1977 1977 1977 1977 1977 1977 1977 1977 1977 1977 1977 1977 1977 1977 1977 1977 1977 1977 1977 1977 1977 1977 1977 1977 1977 1977 1977 1977 1977 1977 1977 1977 1977 1977 1977 1977 1977 1977 1977 1977 1977 1977 1977 1977 1977 1977 1977 1977 1977 1977 1977 1977 1977 1977 1977 1977 1977 1977 1977 1977 1977 1977 1977 1977 1977 1977 1977 1977 1977 1977 1977 17	2( 22) 11 11 12 12 13 13 13 13 13 13 13 13 13 13 13 13 13	0) 7 7 7 7 7 7 7 7 7 7 7 7 7	Jr.	Jr. Sr. So. Jr. Fr.R Jr. Jr.	
2. 4. 6. 7. 9. 16. 1. 2. 4. 5. 6. 7. 8. 9.	Skip Hicks JJ. Stokes Gaston Green Kermit Johnson John Sciarra Gary Beban DeShaun Foster DeShaun Foster DeShaun Foster Jermaine Lewis Karim Abdul-Jabbar Theotis Brown Paul Cameron Joe Fleming Maurice Drew DeShaun Foster Gaston Green <b>INT RETURNS (1940)</b> Craig Bragg Terrence Austin Ron Carver Terrence Austin Tim McAteer Paul Guidry Lupe Sanchez Kenny Easley Paul Guidry Ron Carver	2005 1996 1993 1986 1973 1975 1965 2001 2000 1998 1975 1976 1953 1926 2004 1998 1987 <b>Year</b> 1965 1969 2007 1965 1993 1989 2007 1965 1993 1987 1975 1976 1979 1987 1975 1976 1977 1975 1976 1977 1975 1976 1977 1975 1976 1975 1975 1975 1975 1975 1976 1975 1975 1975 1975 1975 1975 1975 1975 1976 1975 1976 1975 1976 1975 1976 1975 1976 1975 1976 1975 1976 1975 1976 1975 1976 1975 1976 1975 1976 1975 1976 1977 1975 1976 1977 1976 1975 1977 1976 1977 1976 1977 1976 1977 1976 1977 1976 1977 1976 1977 1976 1977 1976 1977 1976 1977 1976 1977 1976 1977 1976 1977 1976 1977 1976 1977 1976 1977 1976 1977 1976 1977 1976 1979 1976 1979 1976 1979 1976 1979 1976 1979 1979 1979 1979 1977 1977 1977 1977 1977 1977 1977 1977 1977 1977 1977 1977 1977 1977 1977 1977 1977 1977 1977 1977 1977 1977 1977 1977 1977 1977 1977 1977 1977 1977 1977 1977 1977 1977 1977 1977 1977 1977 1977 1977 1977 1977 1977 1977 1977 1977 1977 1977 1977 1977 1977 1977 1977 1977 1977 1977 1977 1977 1977 1977 1977 1977 1977 1977 1977 1977 1977 1977 1977 1977 1977 1977 1977 1977 1977 1977 1977 1977 1977 1977 1977 1977 1977 1977 1977 1977 1977 1977 1977 1977 1977 1977 1977 1977 1977 1977 1977 1977 1977 1977 1977 1977 1977 1977 1977 1977 1977 1977 1977 1977 1977 1977 1977 1977 1977 1977 1977 1977 1977 1977 1977 1977 1977 1977 1977 1977 1977 1977 1977 1977 1977 1977 1977 1977 1977 1977 1977 1977 1977 1977 1977 1977 1977 1977 1977 1977 1977 1977 1977 1977 1977 1977 1977 1977 1977 1977 1977 1977 1977 1977 1977 1977 1977 1977 1977 1977 1977 1977 1977 1977 1977 1977 1977 1977 1977 1977 1977 1977 1977 1977 1977 1977 1977 1977 1977 1977 1977 1977 1977 1977 1977 1977 1977 1977 1977 1977 1977 1977 1977 1977 1977 1977 1977 1977 1977 1977 1977	2( 22) 11 14 14 14 15 15 15 15 15 15 15 15 15 15 15 15 15	) ) 7 7 7 7 4 4 5 3 3 5 3 3 5 3 5 3 5 3 5 3 5 5 3 5 5 5 5 5 5 5 5 5 5 5 5 5	Jr.	Jr. Sr. So. Jr. Jr. Jr. Jr. Sr.	
2. 4. 6. 7. 9. 16. <b>PLL</b> 1. 2. 4. 5. 6. 7. 8. 9. <b>KI</b> I 1. 2. 3.	Skip Hicks JJ. Stokes Gaston Green Kermit Johnson John Sciarra Gary Beban DeShaun Foster DeShaun Foster DeShaun Foster Jermaine Lewis Karim Abdul-Jabbar Theotis Brown Paul Cameron Joe Fleming Maurice Drew DeShaun Foster Gaston Green <b>INT RETURNS (1940)</b> Craig Bragg Terrence Austin Ron Carver Terrence Austin Tim McAteer Paul Guidry Lupe Sanchez Kenny Easley Paul Guidry Ron Carver <b>CKOFF RETURNS (1</b> Josh Smith Terrence Austin Terrence Austin	2005 1996 1993 1986 1973 1975 1965 2001 2000 1998 1995 1976 1953 1926 2004 1998 1987 <b>Year</b> 2007 1965 1969 2007 1969 2007 1969 2007 1969 2007 1969 2007 1969 2007 1969 2007 1969 2007 1969 2007 1969 2007 1969 2007 1969 2007 1969 2007 1969 2007 1969 2007 1969 2007 1969 2007 1969 2007 1969 2007 1969 2007 1969 2007 1969 2007 1969 2007 1969 2007 1969 2007 1969 2007 1969 2007 1969 2007 1969 2007 1969 2007 1969 2007 1969 2007 1969 2007 1969 2007 1969 2007 1969 2007 1969 2007 1969 2007 1969 2007 1969 2007 1969 2007 1969 2007 1969 2007 1969 2007 1969 2007 1969 2007 1969 2007 1969 2007 1969 2007 1969 2007 1969 2007 1969 2007 1969 2007 1969 2007 1969 2007 1969 2007 1969 2007 1969 2007 1969 2007 1969 2007 1979 1979 1979 1979 1979 1979 1979 1979 1979 1979 1979 1979 1979 1979 1979 1979 1979 1979 1979 1979 1979 1979 1979 1979 1979 1979 1979 1979 1979 1979 1979 1979 1979 1979 1979 1979 1979 1979 1979 1979 1979 1979 1979 1979 1979 1979 1979 1979 1979 1979 1979 1979 1979 1979 1979 1979 1979 1979 1979 1979 1979 1979 1979 1979 1979 1979 1979 1979 1979 1979 1979 1979 1979 1979 1979 1979 1979 1979 1979 1979 1979 1979 1979 1979 1979 1979 1979 1979 1979 1979 1979 1979 1979 1979 1979 1979 1979 1979 1979 1979 1979 1979 1979 1979 1979 1979 1979 1979 1979 1979 1979 1979 1979 1979 1979 1979 1979 1979 1979 1979 1979 1979 1979 1970 1970 1970 1970 1970 1970 1970 1970 1970 1970 1970 1970 1970 1970 1970 1970 1970 1970 1970 1970 1970 1970 1970 1970 1970 1970 1970 1970 1970 1970 1970 1970 1970 1970 1970 1970 1970 1970 1970 1970 1970 1970 1970 1970 1970 1970 1970 1970 1970 1970 1970 1970 1970 1970 1970 1970 1970 1970 1970 1970 1970 1970 1970 1970 1970 1970 1970 1970 1970 1970 1970 1970 1970 1970 1970 1970 1970 1970	2( 22) 11 11 12 12 13 13 13 13 13 13 13 13 13 13 13 13 13	) ) 7 7 7 7 7 7 7 7 7 7 7 7 7	Jr. Jr. Jr. Jr. Jr. Sr. Sr. Sr. Sr. Sr. Sr. Sr. Sr. Sr. S	Jr. Sr. So. Jr. Fr:R Jr. Jr. Sr. <b>Cl</b> Sr. Sr.	
2. 4. 6. 7. 9. 16. <b>PLL</b> 1. 2. 4. 5. 6. 7. 8. 9. <b>KI</b> I 1. 2. 3. 4.	Skip Hicks JJ. Stokes Gaston Green Kermit Johnson John Sciarra Gary Beban DeShaun Foster DeShaun Foster Jermaine Lewis Karim Abdul-Jabbar Theotis Brown Paul Cameron Joe Fleming Maurice Drew DeShaun Foster Gaston Green <b>UNT RETURNS (1940)</b> Craig Bragg Terrence Austin Ron Carver Paul Guidry Lupe Sanchez Kenny Easley Paul Guidry Ron Carver <b>CKOFF RETURNS (</b> Josh Smith Terrence Austin Terrence Austin Matthew Slater	2005 1996 1993 1986 1973 1975 2001 2000 1998 1975 1976 1953 1926 2004 1998 1987 1926 2004 1998 1987 1987 2003 2009 1965 1993 1987 1987 1987 1987 1987 1987 1987 1987 1987 1987 1987 1987 1987 1987 1987 1987 1987 1987 1987 1975 1976 1975 1976 1975 1976 1975 1976 1975 1976 1975 1976 1975 1976 1975 1976 1975 1976 1975 1976 1975 1976 1975 1976 1975 1976 1975 1976 1977 1987 1976 1977 1987 1976 1977 1987 1977 1976 1977 1976 1977 1977 1976 1977 1977 1976 1977 1976 1977 1977 1976 1977 1977 1976 1977 1977 1976 1977 1977 1976 1977 1977 1976 1977 1977 1977 1976 1977 1977 1977 1975 1977 1977 1975 1977 1977 1975 1977 1975 1977 1975 1977 1975 1977 1975 1977 1975 1977 1975 1977 1977 1975 1977 1977 1975 1977 1977 1975 1977 1977 1977 1977 1977 1975 1977 1977 1977 1977 1977 1977 1977 1977 1977 1977 1977 1977 1977 1977 1977 1977 1977 1977 1977 1977 1977 1977 1977 1977 1977 1977 1977 1977 1977 1977 1977 1977 1977 1977 1977 1977 1977 1977 1977 1977 1977 1977 1977 1977 1977 1977 1977 1977 1977 1977 1977 1977 1977 1977 1977 1977 1977 1977 1977 1977 1977 1977 1977 1977 1977 1977 1977 1977 1977 1977 1977 1977 1977 1977 1977 1977 1977 1977 1977 1977 1977 1977 1977 1977 1977 1977 1977 1977 1977 1977 1977 1977 1977 1977 1977 1977 1977 1977 1977 1977 1977 1977 1977 1977 1977 1977 1977 1977 1977 1977 1977 1977 1977 1977 1977 1977 1977 1977 1977 1977 1977 1977 1977 1977 1977 1977 1977 1977 1977 1977 1977 1977 1977 1977 1977 1977 1977 1977 1977 1977 1977 1977 1977 1977 1977 1977 1977 1977 1977 1977 1977 1977 1977 1977 1977 1977 1977 1977 1977 1977 1977 1977 1977 1977 1977 1977 1977 1977 1977 1977 1977 1977 1977 1977 1977 1977 1977 1977 1977 1977 1977 1977 1977 1977 1977 1977 1977 1977 1977 1977 1977 1977 1977	2( 22) 11 14 14 14 15 15 15 15 15 15 15 15 15 15 15 15 15	) ) 7 7 7 7 7 7 7 7 7 7 7 7 7	Jr. Jr. Jr. Jr. Jr. Sr. Sr. Sr. Sr. Sr. Sr. Sr. Sr. Sr. S	Jr. Sr. So. Jr. Fr.R Jr. Jr. Sr. Sr. Sr. Sr.	
2. 4. 6. 7. 9. 16. <b>PL</b> 1. 2. 4. 5. 6. 7. 8. 9. <b>KI</b> 1. 2. 3. 4. 5.	Skip Hicks JJ. Stokes Gaston Green Kermit Johnson John Sciarra Gary Beban DeShaun Foster DeShaun Foster DeShaun Foster DeShaun Foster DeShaun Foster DeShaun Foster Gaston Green JONT RETURNS (1940) Craig Bragg Terrence Austin Ron Carver Terrence Austin Tim McAteer Paul Guidry Lupe Sanchez Kenny Easley Paul Guidry Ron Carver CKOFF RETURNS (John State Josh Smith Terrence Austin Terrence Austin Matthew Stater Josh Smith	2005 1996 1993 1986 1973 1975 1965 2001 2000 1998 1995 1976 1953 1926 2004 1998 1987 Year 2007 1965 1979 1987 1987 Year 2011 2008 2009 2007 2017	2( 22) 17 16 14 14 14 15 15 15 15 15 15 15 15 15 15 15 15 15	0) 7 7 7 7 7 7 7 7 7 7 7 7 7	Jr. Jr. Jr. Jr. Jr. Sr. Sr. Sr. Sr. Sr. Sr. Sr. Sr. Sr. S	Jr. Sr. So. Jr. Fr.R Jr. Jr. Sr. Sr. Jr. Sr. Sr. Jr.	
2. 4. 6. 7. 9. 16. <b>PL</b> 1. 2. 4. 5. 6. 7. 8. 9. <b>KI</b> 1. 2. 3. 4. 5. 6.	Skip Hicks J.J. Stokes Gaston Green Kermit Johnson John Sciarra Gary Beban DeShaun Foster DeShaun Foster Jermaine Lewis Karim Abdul-Jabbar Theotis Brown Paul Cameron Joe Fleming Maurice Drew DeShaun Foster Gaston Green JNT RETURNS (1940) Craig Bragg Terrence Austin Ron Carver Terrence Austin Tim McAteer Paul Guidry Lupe Sanchez Kenny Easley Paul Guidry Ron Carver CKOFF RETURNS ( Josh Smith Terrence Austin Terrence Austin Matthew Slater Josh Smith Tab Perry	2005 1996 1993 1986 1973 1975 1965 2001 2000 1998 1995 1976 1975 1976 1975 1976 2004 1998 1987 <b>Year</b> 2007 1965 1993 1987 <b>Year</b> 2007 1969 2007 1969 2007 1969 2007 1969 2007 1969 2007 1969 2007 1969 2007 1969 2007 1969 2007 1969 2007 1969 2007 1969 2007 1969 2007 1969 2007 1969 2007 1969 2007 2008 2009 2017 2018 2018 2018 2020 2020 2020 2020 2020 2020 2020 2020 2020 2020 2020 2020 2020 2020 2020 2020 2020 2020 2020 2020 2020 2020 2020 2020 2020 2020 2020 2020 2020 2020 2020 2020 2020 2020 2020 2020 2020 2020 2020 2020 2020 2020 2020 2020 2020 2020 2020 2020 2020 2020 2020 2020 2020 2020 2020 2020 2020 2020 2020 2020 2020 2020 2020 2020 2020 2020 2020 2020 2020 2027 1965 2027 1979 1979 1979 1979 1979 1979 1979 1977 2010 2007 2010 2007 2010 2007 2010 2007 2010 2007 2010 2007 2010 2007 2010 2007 2010 2007 2010 2007 2010 2007 2010 2007 2010 2000 2007 2010 2000 2007 2010 2000 2007 2010 2000 2007 2010 2000 2007 2010 2000 2007 2010 2000 2007 2010 2000 2007 2010 2000 2007 2010 2000 2007 2010 2000 2007 2010 2000 2007 2010 2000 2007 2010 2000 2007 2010 2000 2007 2010 2000 2007 2010 2000 2007 2010 2000 2007 2010 2000 2007 2010 2000 2007 2010 2000 2007 2010 2000 2007 2010 2000 2007 2010 2000 2007 2010 2000 2007 2010 2000 2007 2010 2000 2007 2010 2000 2007 2010 2000 2007 2010 2007 2010 2000 2007 2010 2007 2010 2007 2010 2007 2010 2007 2010 2007 2010 2007 2010 2007 2010 2007 2010 2007 2010 2007 2010 2007 2010 2007 2010 2007 2010 2007 2010 2007 2010 2007 2010 2007 2010 2007 2010 2007 2010 2007 2010 2007 2010 2007 2010 2007 2010 2007 2010 2007 2010 2007 2007 2007 2007 2007 2007 2007 2007 2007 2007 2007 2007 2007 2007 2007 2007 2007 2007 2007 2007 2007 2007 2007 2007 2007 2007 2007 2007 2007 20	2( 22( 1; 1; 1; 1; 1; 1; 1; 1; 1; 1; 1; 1; 1;	) ) 7 7 7 7 7 7 7 7 7 7 7 7 7	Jr. Jr. Jr. Jr. Jr. Jr. Jr. Sr. Sr. Sr. Sr. Sr. Sr. Sr. Sr. Sr. S	Jr. Sr. So. Jr. Fr.R Jr. Jr. Sr. Sr. Sr. Sr. Sr. Fr.	
2. 4. 6. 7. 9. 16. <b>PLL</b> 1. 2. 4. 5. 6. 7. 8. 9. <b>KI</b> 1. 2. 3. 4. 5. 6. 7.	Skip Hicks JJ. Stokes Gaston Green Kermit Johnson John Sciarra Gary Beban DeShaun Foster DeShaun Foster DeShaun Foster Jermaine Lewis Karim Abdul-Jabbar Theotis Brown Paul Cameron Joe Fleming Maurice Drew DeShaun Foster Gaston Green <b>INT RETURNS (1940)</b> Craig Bragg Terrence Austin Ron Carver Terrence Austin Tim McAteer Paul Guidry Lupe Sanchez Kenny Easley Paul Guidry Ron Carver <b>CKOFF RETURNS (1</b> Josh Smith Terrence Austin Terrence Austin	2005 1996 1993 1986 1973 1975 1965 2001 2000 1998 1975 1976 1953 1926 2004 1998 1987 1926 2004 1998 1987 1926 2004 1998 1987 1953 1926 2004 1998 1987 1975 1976 1965 1993 1987 1965 1993 1987 1975 1976 1975 1976 1975 1976 1975 1976 1975 1976 1975 1976 1975 1976 1975 1977 1976 1975 1977 1976 1975 1977 1976 1977 1976 1977 1977 1975 1977 1975 1977 1976 1977 1975 1977 1976 1977 1977 1976 1977 1977 1977 1977 1977 1977 1977 1977 1977 1977 1977 1977 1977 1977 1977 1977 1977 1977 1977 1977 1977 1977 1977 1977 1977 1977 1977 1977 1977 1977 1977 1977 1977 1977 1977 1977 1977 1977 1977 1977 1977 1977 1977 1977 1977 1977 1977 1977 1977 1977 1977 1977 1977 1977 1977 1977 1977 1977 1977 1977 1977 1977 1977 1977 1977 1977 1977 1977 1977 1977 1977 1977 1977 1977 1977 1977 1977 1977 1977 1977 1977 1977 1977 1977 1977 1977 1977 1977 1977 1977 1977 1977 1977 1977 1977 1977 1977 1977 1977 1977 1977 1977 1977 1977 1977 1977 1977 1977 1977 1977 1977 1977 1977 1977 2000 2007 2007 2000 2007 2000 2007 2000 2007 2000	2( 22) 11 11 12 12 12 12 12 12 12 12 12 12 12	) ) 7 7 7 7 7 7 7 7 7 7 7 7 7	Jr. Jr. Jr. Jr. Jr. Sr. Sr. Sr. Sr. Sr. Sr. Sr. Sr. Sr. S	Jr. Sr. So. Jr. Fr.R. Jr. Jr. Sr. Sr. Sr. Jr. Sr. Sr. J. Fr. J.	
2. 4. 6. 7. 9. 16. <b>PL</b> 1. 2. 4. 5. 6. 7. 8. 9. <b>KI</b> 1. 2. 3. 4. 5. 6. 7. 8. 9.	Skip Hicks JJ. Stokes Gaston Green Kermit Johnson John Sciarra Gary Beban DeShaun Foster DeShaun Foster DeShaun Foster Jermaine Lewis Karim Abdul-Jabbar Theotis Brown Paul Cameron Joe Fleming Maurice Drew DeShaun Foster Gaston Green <b>JINT RETURNS (1940</b> Craig Bragg Terrence Austin Ron Carver Terrence Austin Tim McAteer Paul Guidry Lupe Sanchez Kenny Easley Paul Guidry Ron Carver <b>CKOFF RETURNS (</b> Josh Smith Terrence Austin Matthew Slater Josh Smith Tab Perry Jim McElroy	2005 1996 1993 1986 1973 1975 1965 2001 2000 1998 1976 1953 1976 1953 1926 2004 1998 1987 Peresent) Year 2003 2009 1965 1973 1987 1987 1987 1987 1987 1976 1978 1987 1976 1979 1976 1976 1976 1976 1976 1976 1977 1976 1976 1976 1977 1976 1976 1975 1976 1976 1977 1976 1976 1977 1976 1976 1977 1976 1978 1977 1976 1978 1977 1976 1977 1976 1978 2003 2004 1978 1977 1976 1977 1976 1977 1976 1977 1976 1977 1976 1977 1977 1976 1977 1976 1977 1977 1976 1977 1977 1976 1977 1976 1977 1976 1977 1976 1977 1976 1977 1976 1977 1976 1977 1976 1977 1976 1977 1976 1977 1977 1975 1977 1977 1975 1977 1977 1977 1977 1975 1977 1977 1977 1977 1977 1977 1977 1977 1977 1977 1977 1977 1977 1977 1977 1977 1977 1977 1977 1977 1977 1977 1977 1977 1977 1977 1977 1977 1977 1977 1977 1977 1977 1977 1977 1977 1977 1977 1977 1977 1977 1977 1977 1977 1977 1977 1977 1977 1977 1977 1977 1977 1977 1977 1977 1977 1977 1977 1977 1977 1977 1977 1977 1977 1977 1977 1977 1977 1977 1977 1977 1977 1977 1977 1977 1977 1977 1977 1977 1977 1977 1977 1977 1977 1977 1977 1977 1977 1977 1977 1977 1977 1977 1977 1977 1977 1977 1977 1977 1977 1977 1977 1977 1977 1977 1977 1977 1977 1977 1977 1977 1977 1977 1977 1977 1977 1977 1977 1977 1977 1977 1977 1977 1977 1977 1977 1977 1977 1977 1977 1977 1977 1977 1977 1977 1977 1977 1977 1977 1977 1977 1977 1977 1977 1977 1977 1977 1977 1977 1977 1977 1977 1977 1977 1977 1977 1977 1977 1977 1977 1977 1977 1977 1977 1977 1977 1977 1977 1977 1977 1977 1977 1977 1977 1977 1977 1977 1977 1977 1977 1977 1977 1977 1977 1977 1977 1977 1977 1977 1977 1977 1977 1977 1977 1977 1977 1977 1977 1977 1977 1977 1977 1977 1977 1977 1977 1977 1977 1977 1977 1977 1977 1977 1977 1977 1977 1977 1977 1977 1977 1	2( 22) 17 16 14 14 14 15 15 15 15 15 15 15 15 15 15 15 15 15	0) 7 7 7 7 4 4 3 3 5 3 3 5 3 5 3 5 3 5 5 5 5 5 5 5 5 5 5 5 5 5	Jr.	Jr. Sr. So. Jr. Fr.R Jr. Jr. Sr. Sr. Sr. Sr. Sr. Sr. S. S. S.	
2. 4. 6. 7. 9. 16. <b>PLL</b> 1. 2. 4. 5. 6. 7. 8. 9. <b>KI</b> 1. 2. 3. 4. 5. 6. 7.	Skip Hicks JJ. Stokes Gaston Green Kermit Johnson John Sciarra Gary Beban DeShaun Foster DeShaun Foster DeShaun Foster Jermaine Lewis Karim Abdul-Jabbar Theotis Brown Paul Cameron Joe Fleming Maurice Drew DeShaun Foster Gaston Green <b>INT RETURNS (1940)</b> Craig Bragg Terrence Austin Ron Carver Terrence Austin Tim McAteer Paul Guidry Lupe Sanchez Kenny Easley Paul Guidry Ron Carver <b>CKOFF RETURNS (1</b> Josh Smith Terrence Austin Terrence Austin	2005 1996 1993 1986 1973 1975 1965 2001 2000 1998 1975 1976 1953 1926 2004 1998 1987 1926 2004 1998 1987 1926 2004 1998 1987 1953 1926 2004 1998 1987 1975 1976 1965 1993 1987 1965 1993 1987 1975 1976 1975 1976 1975 1976 1975 1977 1975 1976 1975 1976 1975 1977 1975 1976 1975 1976 1975 1977 1975 1977 1975 1977 1975 1977 1975 1977 1975 1977 1975 1977 1975 1977 1975 1977 1978 2007 1977 1977 1977 1977 1977 1977 1977 1977 1977 1977 1977 1977 1977 1977 1977 1977 1977 1977 1977 1977 1977 1977 1977 1977 1977 1977 1977 1977 1977 1977 1977 1977 1977 1977 1977 1977 1977 1977 1977 1977 1977 1977 1977 1977 1977 1977 1977 1977 1977 1977 1977 1977 1977 1977 1977 1977 1977 1977 1977 1977 1977 1977 1977 1977 1977 1977 1977 1977 1977 1977 1977 1977 1977 1977 1977 1977 1977 1977 1977 1977 1977 1977 1977 1977 1977 1977 1977 1977 1977 1977 1977 1977 1977 1977 1977 1977 1977 1977 1977 1977 1977 1977 1977 1977 1977 1977 1977 2007 2007 2007 2007 2007 2007 2007 2007 2007 2007 2007 2007 2007 2007 2007 2007 2007 2007 2007 2007 2007 2007 2007 2007 2007 2007 2007 2007 2007 2007 2007 2007 2007 2007 2007 2007 2007 2007 2007 2007 2007 2007 2007 2007 2007 2007 2007 2007 2007 2007 2007 2007 2007 2007 2007 2007 2007 2007 2007 2007 2007 2007 2007 2007 2007 2007 2007 2007 2007 2007 2007 2007 2007 2007 2007 2007 2007 2007 2007 2007 2007 2007 2007 2007 2007 2007 2007 2007 2007 2007 2007 2007 2007 2007 2007 2007 2007 2007 2007 2007 2007 2007 2007 2007 2007 2007 2007 2007 2007 2007 2007 2007 2007 2007 2007 2007 2007 2007 2007 2007 2007 2007 2007 2007 2007 2007 2007 2007 2007 2007 2007 2007 2007 2007 2007 2007 2007 2007 2007 2007 2007 2007 2007 2007 2007 2007 2007 2007 2007 2007 2007 2007 2007 2007 2007 2007 2007 2007	2( 22) 11 11 12 12 12 12 12 12 12 12 12 12 12	) ) 7 7 7 7 7 7 7 7 7 7 7 7 7	Jr.	Jr. So. Jr. Fr.R Jr. Jr. Sr. Sr. Sr. Jr. Sr. Sr. Sr. Sr. Sr. Sr. Sr. Sr. Sr. S	
2. 4. 6. 7. 9. 16. <b>PL</b> 1. 2. 4. 5. 6. 7. 8. 9. <b>KI</b> 1. 2. 3. 4. 5. 6. 7. 8. 9.	Skip Hicks JJ. Stokes Gaston Green Kermit Johnson John Sciarra Gary Beban DeShaun Foster DeShaun Foster DeShaun Foster Jermaine Lewis Karim Abdul-Jabbar Theotis Brown Paul Cameron Joe Fleming Maurice Drew DeShaun Foster Gaston Green <b>UNT RETURNS (1940)</b> Craig Bragg Terrence Austin Ron Carver Terrence Austin Tim McAteer Paul Guidry Lupe Sanchez Kenny Easley Paul Guidry Ron Carver <b>CKOFF RETURNS (</b> Josh Smith Terrence Austin Matthew Slater Josh Smith Tab Perry Jim McElroy Brian Brown Darryl Henley	2005 1996 1993 1986 1973 1975 1965 2001 2000 1998 1975 1976 1953 1926 2004 1998 1987 1926 2004 1998 1987 1926 2003 2009 1969 2007 1965 1993 1982 1979 1975 1971 <b>Year</b> 2011 2008 2009 2007 1975 1971 <b>Year</b> 2011 2008 2009 1975 1971 1985 1971 1985 1971 1985 1971 1985 1971 1985 1971 1985 1971 1985 1971 1985 1971 1985 1971 1985 1971 1985 1971 1985 1971 1985 1971 1985 1971 1985 1971 1985 1971 1985 1971 1985 1971 1985 1971 1985 1971 1985 1971 1985 1975 1975 1975 1975 1975 1975 1975 1975 1975 1975 1975 1975 1975 1975 1975 1975 1975 1975 1975 1975 1975 1975 1975 1975 1975 1975 1975 1975 1975 1975 1975 1975 1975 1975 1975 1975 1975 1975 1975 1975 1975 1975 1975 1975 1975 1975 1975 1975 1975 1975 1975 1975 1975 1975 1975 1975 1975 1975 1975 1975 1975 1975 1975 1975 1975 1975 1975 1975 1975 1975 1975 1975 1975 1975 1975 1975 1975 1975 1975 1975 1975 1975 1975 1975 1975 1975 1975 1975 1975 1975 1975 1975 1975 1975 1975 1975 1975 1975 1975 1975 1975 1975 1975 1975 1975 1975 1975 1975 1975 1975 1975 1975 1975 1975 1975 1975 1975 1975 1975 1975 1975 1975 1975 1975 1975 1975 1975 1975 1975 1975 1975 1975 1975 1975 1975 1975 1975 1975 1975 1975 1975 1975 1975 1975 1975 1975 1975 1975 1975 1975 1975 1975 1975 1975 1975 1975 1975 1975 1975 1975 1975 1975 1975 1975 1975 1975 1975 1975 1975 1975 1975 1975 1975 1975 1975 1975 1975 1975 1975 1975 1975 1975 1975 1975 1975 1975 1975 1975 1975 1975 1975 1975 1975 1975 1975 1975 1975 1975 1975 1975 1975 1975 1975 1975 1975 1975 1975 1975 1975 1975 1975 1975 1975 1975 1975 1975 1975 1975 1975 1975 1975 1975 1975 1975 1975 1975 1975 1975 1975 1975 1975 1975 1975 1975 1975 1975 1975 1975 1975 1975 1975 1975 1975 1975 1975 1975 1975 1975 1975 1975 1975 1975 19	2( 22) 11 11 12 12 12 12 12 12 12 12 12 12 12	) ) 7 7 7 7 7 7 7 7 7 7 7 7 7	Jr.	Jr. Sr. So. Jr. Fr.R Jr. Jr. Sr. Sr. Sr. Sr. Sr. Sr. S. S. S.	
2. 4. 6. 7. 9. 16. <b>PL</b> 1. 2. 4. 5. 6. 7. 8. 9. <b>KI</b> 1. 2. 3. 4. 5. 6. 7. 8. 9.	Skip Hicks J.J. Stokes Gaston Green Kermit Johnson John Sciarra Gary Beban DeShaun Foster DeShaun Foster Jermaine Lewis Karim Abdul-Jabbar Theotis Brown Paul Cameron Joe Fleming Maurice Drew DeShaun Foster Gaston Green JNT RETURNS (1940 Craig Bragg Terrence Austin Ron Carver Terrence Austin Ron Carver Terrence Austin Tim McAteer Paul Guidry Lupe Sanchez Kenny Easley Paul Guidry Ron Carver CKOFF RETURNS ( Josh Smith Terrence Austin Terrence Austin Matthew Slater Josh Smith Tab Perry Jim McElroy Brian Brown Brian Brown	2005 1996 1993 1986 1973 1975 1965 2001 2000 1998 1995 1976 1953 1926 2004 1998 1987 <b>Year</b> 2007 1965 1979 1979 1979 1979 1979 1979 1979 1979 1979 1979 1979 1979 1979 1979 1979 1979 1979 1979 1979 1979 1979 1979 1979 1979 1979 1979 1979 1979 1979 1979 1979 1979 1979 1979 1979 1979 1979 1979 1979 1979 1979 1979 1979 1979 1979 1979 1979 1979 1979 1979 1979 1979 1979 1979 1979 1979 1979 1979 1979 1979 1979 1979 1979 1979 1979 1979 1979 1979 1979 1979 1979 1979 1979 1979 1979 1979 1979 1979 1979 1979 1979 1979 1979 1979 1979 1979 1979 1979 1979 1979 1979 1979 1979 1979 1979 1979 1979 1979 1979 1979 1979 1979 1979 1979 1979 1979 1979 1979 1979 1979 1979 1979 1979 1979 1979 1979 1979 1979 1979 1979 1979 1979 1979 1979 1979 1979 1979 1979 1979 1979 1979 1979 1979 1979 1979 1979 1979 1979 1979 1979 1979 1979 1979 1979 1979 1979 1979 1979 1979 1979 1979 1979 1979 1979 1979 1979 1979 1979 1979 1979 1979 1979 1979 1979 1979 1979 1979 1979 1979 1979 1979 1979 1979 1979 1979 1979 1979 1979 1979 1979 1979 1979 1979 1979 1979 1979 1979 1979 1979 1979 1979 1979 1979 1979 1979 1979 1979 1979 1979 1979 1979 1979 1979 1979 1979 1979 1979 1979 1979 1979 1979 1979 1979 1979 1979 1979 1979 1979 1979 1979 1979 1979 1979 1979 1979 1979 1979 1979 1979 1979 1979 1979 1979 1979 1979 1979 1979 1979 1979 1979 1979 1979 1979 1979 1979 1979 1979 1979 1979 1979 1979 1979 1979 1979 1979 1979 1979 1979 1979 1979 1979 1979 1979 1979 1979 1979 1979 1979 1979 1979 1979 1979 1979 1979 1979 1979 1979 1979 1979 1979 1979 1979 1979 1979 1979 1979 1979 1979 1979 1979 1979 1979 1979 1979 1979 1979 1979 1979 1979 1979 1979 1979 1979 1979 1979 1979 1979 1979 1979 1979 1979 1979 1979 1979 1979 1979 1979 1979 1979 1979 1979	2( 22( 1) 1) 1) 1) 1) 1) 1) 1) 1) 1) 1) 1) 1)	0       7         7       7         7       7         7       7         7       7         7       7         7       7         7       7         7       7         7       7         7       7         7       7         7       7         7       7         7       7         7       7         7       7         7       7         7       7         7       7         8       5         8       5         8       5         8       5         9       302         302       292         311       200         303       226         336       377         90       1,036         986       626         9703       598         626       595         456       465	Jr.	Jr. So. Jr. R. Jr. Jr. Jr. Sr. <b>CI</b> Sr. Jr. Sr. Sr. Sr. Jr. So. Jr.	

#### TACKLES (1975-present)

TA	CKLES (1975-present)				
		Year	No.	CI	
1.	Jerry Robinson	1978	161	Sr.	
2. 3.	Jerry Robinson	1976 1977	159 147	So. Jr.	
3. 4.	Jerry Robinson Craig Davis	1989	143	Sr.	
	Don Rogers	1983	143	Sr.	
6.	Eric Turner	1989	141	jr.	
7.	Frank Stephens	1977	136	Sr.	
8.	Brandon Chillar	2003	133	Sr.	
	Don Rogers	1981	133	So.	
10.	Spencer Havner	2004	125	Jr.	
12	Ken Norton	1987	125	Sr.	
12. 13.	Don Rogers	1982 1975	124 120	Jr. Sr.	
13.	Terry Tautolo Frank Stephens	1976	1120	Jr.	
	James Washington	1984	119	Fr.R	
	James Washington	1701	117	11.13	
ТА		(1075 ()			
	CKLES FOR LOSS	(1975-present) Year	No.	CI	
١.	Robert Thomas	2001	26.0	Sr.	
2.	Brian Price	2009	23.5	]r.	
3.	Marvcus Patton	1989	22.0	Sr.	
4.	Donnie Edwards	1994	21.0	lr.	
5.	Dave Ball	2003	20.5	Śr.	
6.	Justin Hickman	2006	19.0	Sr.	
_	Carnell Lake	1987	19.0	Jr.	
8.	Jamir Miller	1993	18.0	Jr.	
10	Irv Eatman Bruce Devic	1980	18.0	So.	
10.	Bruce Davis	2006	17.5	Jr.	
11. 12.	Bruce Davis Spencer Havner	2007 2005	15.5 15.0	Sr. Sr.	
١٧.	Dave Ball	2005	15.0	Sr.  r.	
	Kenyon Coleman	2001	15.0	Sr.	
	Brendon Ayanbadejo	1997	15.0	r.	
	George Kase	1995	15.0	Sr.	
	0				
IN <sup>-</sup>	TERCEPTIONS (194	2-present)			
		Year	No.	Yds	Avg
1	Carlton Gray	1991	11	132	12.0
	Rahim Moore	2009	10	79	7.9
	Bob Stiles	1965	9	125	13.9
	Bill Stits	1952	8	235	29.4
5.	Marvin Goodwin	1993	7	136	19.4
	Don Rogers	1983	7	81	11.6
	Kenny Easley	1978	7	71	10.1
	Bob Waterfield	1942	7	96	13.8
	Larry Atkins	1997	6	154	25.7
	Craig Rutledge	1986	6	104	17.3
	Tom Sullivan Kappy Facloy	1981 1977	6 6	28 33	4.7 5.5
	Kenny Easley John Nanoski	1973	6	106	17.7
	Jimmy Allen	1972	6	42	7.0
	Ron Carver	1969	6	97	16.2
	Sandy Green	1967	6	51	8.5
	Milt Davis	1952	6	83	13.8
	Ernie Johnson	1946	6	58	9.7
	Ben Reiges	1946	6	—	—
QL	JARTERBACK SAC	KS (1975-prese	nt)		
		Year	No.	CI	
١.	Dave Ball	2003	16.5	Sr.	
2.	Carnell Lake	1987	13	Jr.	
3.	Bruce Davis	2006	12.5	Jr.	
	Justin Hickman	2006	12.5	Sr.	
	Donnie Edwards	1994	12.5	Jr.	
7.	Jamir Miller Bruce Davis	1993 2007	12.5 12	Jr. Sr	
7. 8.	Dave Ball	2007	12	Sr.  r.	
0.	Marvcus Patton	1989	ii	Sr.	
	Eric Smith	1986	ii	Jr.	
П.		1998	9	Sr.	
	Mark Walen	1985	9	Sr.	
	To many Trump on a	1005	9	So.	
	Terry Tumey	1985			
	Neal Dellocono	1984	9	Sr.	
	Neal Dellocono Manu Tuiasosopo	1984 1976	9	Sr.	
RU	Neal Dellocono	1984 1976	9	Sr.	
RU	Neal Dellocono Manu Tuiasosopo	1984 1976	9	Sr.	
١.	Neal Dellocono Manu Tuiasosopo SHING ATTEMPTS Karim Abdul-Jabbar	1984 1976 (1936-present) Year 1995	9 9 <b>No.</b> 296	Sr. So. <b>CI</b> Jr.	
1. 2.	Neal Dellocono Manu Tuiasosopo SHING ATTEMPTS Karim Abdul-Jabbar Freeman McNeil	1984 1976 (1936-present) Year 1995 1979	9 9 <b>No.</b> 296 271	Sr. So. CI Jr. Jr.	
1. 2. 3.	Neal Dellocono Manu Tuiasosopo SHING ATTEMPTS Karim Abdul-Jabbar Freeman McNeil DeShaun Foster	1984 1976 (1936-present) Year 1995 1979 2000	9 9 <b>No.</b> 296 271 269	Sr. So. Ir. Jr. Jr. Jr.	
1. 2. 3. 4.	Neal Dellocono Manu Tuiasosopo SHING ATTEMPTS Karim Abdul-Jabbar Freeman McNeil DeShaun Foster Skip Hicks	1984 1976 (1936-present) Year 1995 1979 2000 1997	9 9 296 271 269 258	Sr. So. Jr. Jr. Sr.	
1. 2. 3. 4. 5.	Neal Dellocono Manu Tuiasosopo SHING ATTEMPTS Karim Abdul-Jabbar Freeman McNeil DeShaun Foster Skip Hicks Gaston Green	1984 1976 (1936-present) Year 1995 1979 2000 1997 1986	9 9 9 296 271 269 258 253	Sr. So. Jr. Jr. Jr. Sr. Jr.	
1. 2. 3. 4. 5. 6.	Neal Dellocono Manu Tuiasosopo SHING ATTEMPTS Karim Abdul-Jabbar Freeman McNeil DeShaun Foster Skip Hicks Gaston Green Tyler Ebell	1984 1976 (1936-present) Year 1995 1979 2000 1997 1986 2002	9 9 9 296 271 269 258 253 234	Sr. So. Jr. Jr. Jr. Sr. Jr. Fr.R	
1. 2. 3. 4. 5. 6. 7.	Neal Dellocono Manu Tuiasosopo SHING ATTEMPTS Karim Abdul-Jabbar Freeman McNeil DeShaun Foster Skip Hicks Gaston Green Tyler Ebell Chris Markey	1984 1976 (1936-present) Year 1995 1979 2000 1997 1986 2002 2006	9 9 9 296 271 269 258 258 253 234 227	Sr. So. Jr. Jr. Jr. Jr. Fr.R Fr.R Jr.	
1. 2. 3. 4. 5. 6. 7. 8.	Neal Dellocono Manu Tuiasosopo SHING ATTEMPTS Karim Abdul-Jabbar Freeman McNeil DeShaun Foster Skip Hicks Gaston Green Tyler Ebell Chris Markey Skip Hicks	1984 1976 (1936-present) 1995 1979 2000 1997 1986 2002 2006 1996	9 9 296 271 269 258 253 234 227 224	Sr. So. Ir. Jr. Jr. Fr.R Fr.R Jr. Jr.	
1. 2. 3. 4. 5. 6. 7. 8. 9.	Neal Dellocono Manu Tuiasosopo SHING ATTEMPTS Karim Abdul-Jabbar Freeman McNeil DeShaun Foster Skip Hicks Gaston Green Tyler Ebell Chris Markey	1984 1976 (1936-present) Year 1995 1979 2000 1997 1986 2002 2006	9 9 9 296 271 269 258 258 253 234 227	Sr. So. Jr. Jr. Jr. Jr. Fr.R Fr.R Jr.	

**C** J. So. J. J. J. Sr. So. So. J. Sr. J. Fr. J. J. So. Sr. J. Fr. J. J. So. Sr. J. Fr. J. J. So. Sr. J. Fr. Jr.

## **INDIVIDUAL SCHOOL RECORDS**

#### **TOTAL OFFENSE**

#### PLAYS

Game: 64 — Richard Brehaut, at Arizona State, 2010 Season: 499 — Kevin Craft, 2008 Career: 1.563 — Cade McNown, 1995-98

YARDS GAINED Game: 515 — Cade McNown vs Miami, 1998 Season: 3,652 — Cade McNown, 1998 Career: 11.285 — Cade McNown, 1995-98

#### YARDS PER GAME Season: 304.3 — Cade McNown, 1998 Career: 240.1 — Cade McNown, 1995-98

AVERAGE PER PLAY Season: 8.45 — Cade McNown, 1998 Career: 7.22 — Cade McNown, 1995-98

#### RUSHING

#### CARRIES

Game: 42 — DeShaun Foster vs Alabama, 2000; Karim Abdul-Jabbar vs Stanford, 1995 Season: 296 — Karim Abdul-Jabbar, 1995 Career: 722 — DeShaun Foster, 1998-01

#### YARDS GAINED

Game: 322 — Maurice Drew at Washington, 2004 Season: 1,571 — Karim Abdul-Jabbar, 1995 Career: 3,731 — Gaston Green, 1984-87

YARDS PER GAME Season: 142.8 — Karim Abdul-Jabbar, 1995

#### GAMES GAINING 100 YARDS OR MORE

Season: 8 — Karim Abdul-Jabbar, 1995; Gaston Green, 1986; Freeman McNeil, 1980 and 1979; Wendell Tyler, 1975 Career: 20 — Gaston Green, 1984-87

#### CONSECUTIVE GAMES GAINING 100 YARDS OR MORE

Season: 7 — Gaston Green, 1986; 6 — Tyler Ebell, 2002
Two-Seasons: 8 — Gaston Green, 1986-87; note --- 9 (in consecutive games played, but missing game due to injury)
— Freeman McNeil, 1979-80

#### GAMES GAINING 200 YARDS OR MORE

Season: 3 — Karim Abdul-Jabbar, 1995 (consecutive) Career: 3 — Gaston Green, 1984-87; Karim Abdul-Jabbar, 1992-95

#### GAMES GAINING 100 YARDS RUSHING AND 100 YARDS RECEIVING

Career: 2 — Skip Hicks, 1997 vs Washington (147 rushing, 106 receiving); Skip Hicks, 1996 vs Cal (146 rush, 113 recv.)

#### YARDS GAINED, QUARTERBACK

Game: 178 — John Sciarra vs Tennessee, 1974 Season: 815 — Jeff Dankworth, 1976 Career: 1,813 — John Sciarra, 1972-75

#### YARDS GAINED, FRESHMAN

Game: 227 — Eric Ball (redshirt) vs Iowa, 1986 Rose Bowl; 186 Kevin Nelson (true), 1980 vs Arizona State Season: 994 — Tyler Ebell (redshirt), 2002; 673 — DeShaun Foster (true), 1998

#### AVERAGE PER CARRY

Game (Min. 100 Yards): 36.0 — Bill Bolden vs Cal, 1969 (3 for 108) Season (Min. 40 Carries): 12.2 — Jackie Robinson, 1939 (42 for 514) Season (Min. 100 Carries): 7.5 — Kermit Johnson, 1973(150 for 1, 129) Career (Min. 100 Carries): 6.7 — Kermit Johnson, 1971-73 (370 for 2,495)

#### TOUCHDOWNS

Game: 5 — <u>Maurice Drew</u> at Washington, 2004; \*With 4 — <u>DeShaun Foster</u> vs Wash., 2001; Jermaine <u>Lewis</u> vs Houston, 1998; <u>Skip Hicks</u> vs Wash. St., 1997; vs Arizona, 1997; vs NE Louisiana, 1996; <u>Karim Abdul-Jabbar</u> vs Stanford, 1995; <u>Gaston Green</u> vs USC, 1986; <u>Eric Ball</u> vs Iowa, 1986 Rose Bowl; vs San Diego St., 1985; <u>Freeman</u> <u>McNeil</u> vs Stanford, 1980; vs Cal, 1979 Season; 22 — Skip Hicks, 1997

Season: 22 — Skip Hicks, 1997 Career: 48 — Skip Hicks, 1993-94, 1996-97

#### LONGEST RUSH

93 yards — Chuck Cheshire vs Montana, 1934

### PASSING

ATTEMPTS Game: 56 — Richard Brehaut, at Arizona State, 2010 Season: 417 — Kevin Craft, 2008 Two Seasons: 719 — Drew Olson, 2004-05 Career: 1,250 — Cade McNown, 1995-98

#### COMPLETIONS

Game: 33 — Richard Brehaut, at Arizona State, 2010 Season: 242 — Drew Olson, 2005

Season (Freshman): 182 — Tommy Maddox, 1990 Two Seasons: 438 — Drew Olson, 2004-05 Career: 694 — Cade McNown, 1995-98

#### HIGHEST COMPLETION PERCENTAGE

Game (Min. 15 Attempts): 92.6% — Rick Neuheisel vs Washington, 1983 (25 of 27, NCAA Record)
 Season (Min. 75 Attempts): 69.3% — Rick Neuheisel, 1983 (185 of 267)
 Career (Min. 100 Completions): 68.0% — Rick Neuheisel, 1979-83 (198 of 291)
 Career (Min. 200 Completions): 64.8% — Troy Ail/man. 1987-88 (406

Career (Min. 200 Completions): 64.8% — Troy Aikman, 1987-88 (406 of 627)

#### HIGHEST EFFICIENCY RATING Season: 168.6 — Cade McNown, 1997

Career: 152.9 — Troy Aikman, 1987-88

#### INTERCEPTIONS

Game: 5 — Steve Bukich vs Washington, 1974; Matt Stevens vs Oklahoma, 1986 Season: 20 — Kevin Craft, 2008 Fewest (Season: Min. 200 Att.): 4 — Wayne Cook, 1993 Career: 41 — Cade McNown, 1995-98

#### YARDS GAINED

Game: 513 — Cade McNown vs Miami, 1998 Season: 3,470 — Cade McNown, 1998 Season (Freshman): 2,682 — Tommy Maddox, 1990 Two Seasons: 6,586 — Cade McNown, 1997-98 Career: 10,708 — Cade McNown, 1995-98

YARDS PER GAME Season: 289.2 — Cade McNown, 1998 Season (Freshman): 243.8 — Tommy Maddox, 1990 Career: 233.2 — Tommy Maddox, 1990-91

GAMES PASSING FOR 350 YARDS OR MORE Season: 3 — Cade McNown, 1998 Career: 6 — Cade McNown, 1995-98

#### GAMES PASSING FOR 300 YARDS OR MORE

Season: 6 — Cade McNown, 1998 Career: 11 — Cade McNown, 1995-98

#### TOUCHDOWN PASSES

Game: 6 — Drew Olson vs Oregon State, 2005 Season: 34 — Drew Olson, 2005 Two Seasons: 54 — Drew Olson, 2004-05 Career: 68 — Cade McNown, 1995-98

#### MOST CONSECUTIVE PASSES COMPLETED 17 — Rick Neuheisel vs Washington, 1983

#### MOST CONSECUTIVE PASSES WITHOUT AN INTERCEPTION

Overall: 199 — Drew Olson, 2005 (first quarter of game six vs.Washington State into first quarter vs. Northwestern); 198 — Cory Paus, 2000-2001 (last two games of 2000 into second quarter of seventh game of 2001)

One Season: 199 — Drew Olson, 2005 (first quarter of game six vs Wash. St. through into first quarter vs Northwestern)

#### LONGEST PASS PLAY

95 yards —Wayne Cook to J.J. Stokes vs Washington, 1993

LONGEST PASS (IN AIR) 62 yards — Kenny Washington to Hal Hirshon vs USC, 1937

## RECEIVING

#### RECEPTIONS

Game: 14 — J.J. Stokes vs Wisconsin, 1994 Rose Bowl Season: 82 — J.J. Stokes, 1993 (Reg. Season: 73 — Kevin Jordan, 1994) Career: 193 — Craig Bragg, 2001-04 Career Games with at least 10 Receptions: 3 — J.J. Stokes, 1991-93

RECEPTIONS BY RUNNING BACK Career: 67 — Chris Markey, 2004-07

#### **RECEPTIONS BY A TIGHT END**

Game: 11 — Marcedes Lewis vs Arizona, 2005 Season: 58 — Marcedes Lewis, 2005 Career: 126 — Marcedes Lewis, 2002-05

#### YARDS GAINED

Game: 263 — J.J. Stokes vs USC, 1992 Season: 1,494 — Freddie Mitchell, 2000 Career: 3,020 — Danny Farmer, 1996-99 Career Games, at least 160 Receiving Yds.: 5 — J.J. Stokes, 1991-94

**BRUIN FOOTBALL - THEN... NOW... FOREVER** 

#### MOST CONSECUTIVE GAMES OVER 100 RECEIVING YARDS

4 — Freddie Mitchell, 2000; Kevin Jordan, 1994

#### AVERAGE PER GAME

Season: 124.5 — Freddie Mitchell, 2000 Career: 82.1 — Freddie Mitchell, 1998-00

#### AVERAGE PER RECEPTION

Season (Min. 9): 30.1 — Raymond Burks, 1973 (9 for 271 yds.) Career (Min. 50): 20.3 — Jim McElroy, 1994-97 (96 for 1,945 yds.)

TOUCHDOWN RECEPTIONS Game: 4 — Jojo Townsell vs Long Beach State, 1982; J.J. Stokes vs Washington, 1993

Season: 17 — J.J. Stokes, 1993 Career: 28 — J.J. Stokes, 1991-94

#### PUNTING

#### NUMBER OF PUNTS

Game: 11 — <u>Aaron Perez</u> vs USC, 2007; <u>Darren Schager</u> vs Washington St., 1992; <u>Bob Heydenfeldt</u> vsWisconsin, 1952; <u>Bob Moore</u> vs Stanford, 1950 and Purdue, 1950; <u>Bob Waterfield</u> vs California, 1944 and Santa Clara, 1942 Season: 91 — Aaron Perez, 2007; Chris Kluwe, 2003 Career: 286 — Aaron Perez, 2005-2008

#### AVERAGE PER PUNT

Season (Min. 30): 49.3 — Kirk Wilson, 1956 (30 for 1,479 yds) Career (Min. 75): 44.58 — Jeff Locke, 2009-11 (198 for 8,826 yds); 44.57 — Kirk Wilson, 1956-58 (77 for 3,432 yds)

#### TOTAL YARDS

Season: 3,908 — Chris Kluwe, 2003 (91 punts) Career: 12,220 — Aaron Perez, 2005-2008 (286 punts)

#### LONGEST PUNT

91 yards — Bob Waterfield vs March Air Force, 1944

#### **INTERCEPTIONS**

#### NUMBER OF INTERCEPTIONS

Game: 3 — <u>Tevin McDonald</u> vs California, 2011; <u>Rahim</u> <u>Moore</u> vs San Diego State, 2009; <u>Darryl Henley</u> vs Oregon State, 1986; <u>Craig Rutledge</u> vs Oregon State, 1986; <u>Ron</u> <u>Carver</u> vs Texas, 1971

Season: 11 — Carlton Gray, 1991 Career: 19 — Kenny Easley, 1977-80

#### YARDS GAINED

Season: 235 — Bill Stits, 1952 Career: 357 — Alterraun Verner, 2006-09

#### AVERAGE PER RETURN

Season (Min. 2): 70.5 — Jerry Robinson, 1976 (2 for 141 yds) Career (Min. 6): 37.8 — Kenny Washington, 1937-39 (6 for 226 yds)

#### TOUCHDOWNS

Game: 2 — Brian Baggott vs Cal, 1978

Season:2—<u>AkeemAyers</u>,2009;<u>AlterraunVerner</u>,2006;<u>Spencer</u> <u>Havner</u>,2002; <u>Blanchard Montgomery</u>, 1982;<u>Brian Baggott</u>, 1978; <u>Jerry Robinson</u>, 1976; <u>John Brown</u>, 1958 Career: 4—<u>Alterraun Verner</u>, 2006-09

LONGEST RETURN

100 yards — <u>JimmyAllen</u> vs California, 1973:<u>Alan Dial</u> vs Oregon State, 1986; <u>Dennis Price</u> vs California, 1987

#### PUNT RETURNS

YARDS GAINED

#### NUMBER OF RETURNS

Season: 427 — Maurice Drew, 2005

Career: 961 — Craig Bragg, 2001-04

Game: 8 — <u>Paul Guidry</u> vs Washington State, 1993; <u>Severn</u> <u>Reece</u> vs Arizona, 1976; <u>Tim McAteer</u> vs Air Force, 1965; <u>Gene Rowland</u> vs USC, 1946 Season: 38 — Craig Bragg, 2003 Career: 95 — Terrence Austin, 2006-09

81

Game: 162 — Maurice Drew vs California, 2005; also 132 — Sam Brown vs Stanford, 1954

## **INDIVIDUAL SCHOOL RECORDS**

#### **AVERAGE PUNT RETURN**

Season (Min. 10):28.5 — Maurice Drew, 2005 (15 for 427 yards); also 26.2 — Sam Brown, 1954 (10 for 262 yards) Career (Min. 20): 23. I — Maurice Drew, 2003-05 (24-559); also 19.5 — Sam Brown, 1953-55 (24 for 430 yards)

#### TOUCHDOWNS

Season: 3 — Maurice Drew, 2005; Sam Brown, 1955 Career: 4 — Maurice Drew, 2003-05; Sam Brown, 1953-55

LONGEST RETURN 96 yards — Craig Bragg vs USC, 2004

## **KICKOFF RETURNS**

#### NUMBER OF RETURNS

Game: 8 — Josh Smith, at Arizona State, 2010 Season: 49 - Josh Smith, 2011 Career: 89 — Terrence Austin, 2006-09

YARDS GAINED Game: 206 — Terrence Austin vs Fresno State, 2008 Season: 1,132 — Josh Smith, 2011 Career: 2,145 — Terrence Austin, 2006-09

**AVERAGE PER RETURN** Season (Min. 6): 41.5 — Al Hoisch, 1946 (6 for 249 yds) Career (Min. 15): 29.0 — Matthew Slater; 2004-07 (34 for 986 yds)

TOUCHDOWNS

Game: 2 — Brandon Breazell vs Northwestern, 2005 Season: 3 — Matthew Slater, 2007 Career: 3 — Matthew Slater, 2004-07

LONGEST RETURN 103 yards — Al Hoisch vs Illinois, 1947 Rose Bowl

#### ALL-PURPOSE YARDS

#### YARDS GAINED

Game: 384 — Maurice Drew vs Washington, 2004 (322 rushing, 62 kickoff return)

Season: 1,878 — Terrence Austin, 2008 (1,109 kickoff return, 460 receiving, 219 punt return, 90 rushing)

Career: 4,668 — Maurice Drew, 2003-05 (2,503 rushing, 819 receiving, 787 kickoff return, 579 punt return)

#### DEFENSE (1975 - PRESENT)

TACKLES

Game: 28 — Jerry Robinson vs Air Force, 1976 Season: 161 — Jerry Robinson, 1978 Career: 468 — Jerry Robinson, 1975-78

SACKS Game: 4.5 — Donnie Edwards vs SMU, 1994; Jamir Miller vs BYU 1993 Season: 16.5 — Dave Ball, 2003

Career: 30.5 — Dave Ball, 2000-03 TACKLES FOR LOSS

Season: 26.0 — Robert Thomas, 2001 Career: 45.5 — Carnell Lake, 1985-88

#### SCORING

#### POINTS SCORED

Game: 30 — Maurice Drew vs Cal. 2005: at Wash., 2004 (5TD): also 26 — Joe Fleming vs Redlands, 1926 (3TD, 2FG, 2PAT) Season: 156 — Skip Hicks, 1997 Season (Kicking): 117 — John Lee, 1984 Career: 390 — John Lee, 1982-85 Career (Non-Kicking): 324 — Skip Hicks, 1993-94, 1996-97

#### TOUCHDOWNS

Game: 5 — Maurice Drew vs Cal, 2005; at Washington, 2004 Season: 26 — Skip Hicks, 1997 Career: 55 — Skip Hicks, 1993-94, 1996-97

#### MOST FIELD GOALS MADE Game: 6 — John Lee vs San Diego State, 1984

Season: 32 — John Lee, 1984 Career: 85 — Kai Forbath, 2007-10; John Lee, 1982-85

MOST FIELD GOALS ATTEMPTED Game: 7 — Efren Herrera vs Washington, 1971 Season: 36 — John Lee, 1984 Career: 101 — Kai Forbath, 2007-10

#### **HIGHEST FIELD GOAL PERCENTAGE**

Game: 1.000 (6-of-6) — John Lee vs San Diego State, 1984 Season: .903 — Kai Forbath, 2009 (28-31) Career (Min. 40 Made): .850 - John Lee, 1982-85 (85 of 100) CONSECUTIVE GAMES IN WHICH KICKED FIELD GOAL

15 — Peter Boermeester, 1978-79 (Last 10-1978, first 5-1979)

#### CONSECUTIVE FIELD GOALS MADE

22 — John Lee (last four in 1984, first 18 in 1985) One Season: 18 — John Lee, 1985; 15 — Chris Sailer, 1997 \*Consecutive field goals made under 50 yards in length – Kai Forbath, 2009-10, 40 straight

#### **MOST FIELD GOALS MADE 50+ YARDS**

Game: 2 — Kai Forbath vs BYU (LV Bowl), 2007; Justin Medlock vs Oregon, 2004 Season: 5 — Kai Forbath, 2007

Career: 10 — Kai Forbath, 2007-10 LONGEST FIELD GOAL 56 yards — Chris Sailer vs Oregon, 1997

LONGEST FIELD GOAL BY FRESHMAN 54 yards — Kai Forbath vs Oregon, 2007

LONGEST DROP KICK 27 yards — Mike Frankovich vs Utah, 1933

#### POINTS AFTER TOUCHDOWN MADE

Game: 9 — Zenon Andrusyshyn vs Pittsburgh, 1968; Efren Herrera vs Utah, 1973; Justin Medlock vs Rice, 2005 Season: 60 — Efren Herrera, 1973 Career: 147 — Justin Medlock, 2003-06

#### POINTS AFTER TOUCHDOWN ATTEMPTED

Game: 9 — Justin Medlock vs Rice, 2005: Efren Herrera vs Utah, 1973; vs Washington, 1973; Zenon Andrusyshyn vs Pittsburgh, 1968 Season: 64 — Efren Herrera, 1973 Career: 148 — Justin Medlock, 2003-06

**KICK POINTS SCORED** 

Game: 18 — John Lee vs San Diego State, 1984 (6 FG); Chris Sailer vs Washington, 1998 (5 FG, 3 PAT) Season: 117 — John Lee, 1984 Career: 390 — John Lee, 1982-85

#### CONSECUTIVE POINTS AFTER TD MADE

I I 3 — Justin Medlock, 2003-06 (Last 34 of 2004, all 50 in 2005 and all 29 in 2006); 108 — John Lee, 1982-85 (Last 15 of 1982, all 33 of 1983, all 21 of 1984 and all 39 of 1985)

## UCLA BOWL GAME RECORDS

#### INDIVIDUAL

Total Offensive Plays: 54 — Wayne Cook, 1994 Rose Bowl v. Wisconsin Total Offensive Yards: 355 — Cade McNown, 1999 Rose Bowl v. Wisconsin Rushing Attempts: 33 — Gaston Green, 1986 Freedom Bowl v. BYU Net Rushing Yards: 266 — Gaston Green, 1986 Freedom Bowl v. BYU Longest Rush: 79 — Gaston Green, 1986 Freedom Bowl v. BYU Rushing Touchdowns: 4 — Eric Ball, 1986 Rose Bowl v. Iowa Passing Yards: 340 — Cade McNown, 1999 Rose Bowl v. Wisconsin Passes Attempted: 43 — Wayne Cook, 1994 Rose Bowl v. Wisconsin Passes Completed: 28 — Wayne Cook, 1994 Rose Bowl v. Wisconsin Touchdown Passes: 4 — Rick Neuheisel, 1984 Rose Bowl v. Illinois Receptions: 14 — J.J. Stokes, 1994 Rose Bowl v. Wisconsin Receiving Yards: 180 — Freddie Mitchell, 2000 Sun Bowl v. Wisconsin

Touchdown Receptions: 2 — Craig Bragg, 2004 Las Vegas Bowl v. Wyoming; Karl Dorrell, 1984 Rose Bowl v. Illinois; Wally Henry, 1976 Rose Bowl v. Ohio State

Longest Pass Play: 78 — Patrick Cowan to Brandon Breazell, 2006 Emerald Bowl v. Florida St. Points: 24 — Eric Ball, 1986 Rose Bowl v. Iowa

Touchdowns: 4 — Eric Ball, 1986 Rose Bowl v. Iowa

Interceptions: 2 — Don Rogers, 1984 Rose Bowl v. Illinois; Bob Stiles, 1966 Rose Bowl v. Michigan State

Punts: 9 — Chris Kluwe, 2003 Silicon Valley Classic v. Fresno State; Larry Cox, 1966 Rose Bowl v. Michigan State

Punting Average: 47.8 — Kevin Buenafe, 1981 Bluebonnet Bowl v. Michigan

Punt Returns: 5 — Lupe Sanchez, 1984 Rose Bowl v. Illinois

Punt Return Yardage: 89 — Craig Bragg, 2002 Las Vegas Bowl v. New Mexico

Longest Punt Return: 74 — Craig Bragg, 2002 Las Vegas Bowl v. New Mexico

Kickoff Returns: 6 — Wally Henry, 1976 Liberty Bowl v. Alabama

Kickoff Return Yardage: 178 — Al Hoisch, 1947 Rose Bowl v. Illinois

Longest Kickoff Return: 103 — Al Hoisch, 1947 Rose Bowl v. Illinois

All-Purpose Yards: 266 — Gaston Green, 1986 Freedom Bowl v. BYU

Field Goals: 3 — Kai Forbath, 2007 Las Vegas Bowl v. BYU; John Lee, 1985 Fiesta Bowl v. Miami

- TEAM
- Overall Record: 14-16-1
- Points: 50, 2005 Sun Bowl v. Northwestern
- Most Points Allowed: 51, 1995 Aloha Bowl v. Kansas

Fewest Points Allowed: - 3, 1991 Hancock Bowl v. Illinois; 1989 Cotton Bowl v. Arkansas

Total Offensive Plays: - 84, 1984 Rose Bowl y. Illinois

Total Offensive Yards: — 538, 1999 Rose Bowl v. Wisconsin

Rushing Attempts: — 55, 1989 Cotton Bowl v. Arkansas; 1986 Rose Bowl v. Iowa; 1978 Fiesta Bowl v. Arkansas

Net Yards Rushing: — 423, 1986 Freedom Bowl v. BYU

Passing Yards: — 418, 1999 Rose Bowl v. Wisconsin

Passes Attempted: — 43, 1994 Rose Bowl v. Wisconsin

Passes Completed: — 28, 1994 Rose Bowl v. Wisconsin

Interceptions By: — 4, 1984 Rose Bowl v. Illinois

First Downs: — 31, 1994 Rose Bowl v. Wisconsin

Punts: — 11, 1966 Rose Bowl v. Michigan State

Punting Average: — 47.8, 1981 Bluebonnet Bowl v. Michigan

Penalties: — 14, 1981 Bluebonnet Bowl v. Michigan

Penalty Yards: — 143, 1981 Bluebonnet Bowl v. Michigan

Touchdowns: — 7, 2005 Sun Bowl v. Northwestern; 6, 1986 Rose Bowl v. Iowa; 1984 Rose Bowl y Illinois

#### **BRUIN FOOTBALL - THEN... NOW... FOREVER**

## **TEAM SCHOOL RECORDS**

#### SINGLE SEASON

#### TOTAL OFFENSE

Most Plays: 916 - 2007 Fewest Plays: 458 — 1943 Most Yards: 5,847 — 1998 Fewest Yards: 1.290 - 1943 Highest Average Per Game: 487.3 — 1998 Lowest Average Per Game: 143.3 - 1943

#### RUSHING

Most Carries: 746 — 1975 Fewest Carries: 343 - 1943 Most Yards Gained: 4,403 — 1973 Fewest Yards Gained: 759 — 1963 Highest Average Per Game: 400.3 - 1973 Lowest Average Per Game: 75.9 - 1963 Highest Average Per Carry: 6.4 — 1973 Lowest Average Per Carry: 2.0 — 1963 Most Touchdowns: 56 — 1973

#### PASSING

Most Attempts: 436 — 2009 Fewest Attempts: 82 — 1972 Most Completions: 247 — 2005 Fewest Completions: 26 — 1943 Highest Percent Completions: 69.0 - 1983 Lowest Percent Completions: 22.6 — 1943 Most Passes Had Intercepted: 24 - 1944 Most Yards Gained: 3,658 — 1998 Fewest Yards Gained: 425 — 1943 Highest Average Per Game: 304.8 — 1998 Lowest Average Per Game: 47.2 - 1943 Most Touchdowns: 34 — 2005 Fewest Touchdowns: 2 — 1961 and 1943

#### PUNTING

Most Punts: 93 - 2007 Fewest Punts: 33 - 1975 Most Yards: 3,908 — 2003 Fewest Yards: 1,259 - 1975 Highest Average: 44.6 — 2008

#### INTERCEPTIONS

Most Interceptions: 34 — 1952 Most Yards Gained: 509 — 1952 Average Per Return: 23.0 - 1987

#### PUNT RETURNS

Most Returns: 63 - 1946 Fewest Returns: 15 - 1964 Most Yards: 740 — 1946 Fewest Yards: 41 - 1989 Average Per Return: 25.0 - 2005

#### **KICKOFF RETURNS**

Most Returns: 63 — 2011 Fewest Returns: 16 — 1954 Most Yards: 1,317 — 2011 Fewest Yards: 289 — 1945 Average Per Return: 25.6 - 1980

#### SCORING

Most Points: 477 — 1997, 476 — 1998, 469 — 2005 Fewest Points (Min. 9 Games): 59 — 1943 Most Touchdowns: 64 - 1973; 62 - 2005 Fewest Touchdowns: 9 — 1943 Most Field Goals: 32 - 1984 Most Points After Touchdowns: 62 - 1998 Most Safeties: 3 - 1952

#### **FIRST DOWNS**

Most Total First Downs: 292 - 1988 Fewest Total First Downs: 66 — 1943 Most First Downs Rushing: 214 — 1973 Fewest First Downs Rushing: 50 — 1963 Most First Downs Passing: 146 - 1988 Fewest First Downs Passing: 12 - 1943 Most First Downs Penalty: 26 - 1998 Fewest First Downs Penalty: I - 1954

#### PENALTIES

Most Penalties: 109 - 2003 Fewest Penalties: 32 - 1943 Most Yards Lost On Penalties: 976 — 2003 Fewest Yards Lost On Penalties: 237 - 1943

#### FUMBLES

Most Fumbles: 45 — 1946 Fewest Fumbles: 9 — 1952 Most Fumbles Lost: 27 - 1946 Fewest Fumbles Lost: 2 - 1952

#### SINGLE GAME

TOTAL OFFENSE Most Yards: 679 vs Arizona State, 1994 Fewest Yards: 41 vs Syracuse, 1964

#### RUSHING

Most Yards: 621 vs Stanford, 1973 Fewest Yards: -37 vs Syracuse, 1962

#### PASSING

Most Attempts: 56 at Arizona State, 2010 Fewest Attempts: I vs Oregon, 1973; vs Oregon, 1975 Most Completions: 33 at Arizona State, 2010 Fewest Completions: 0 vs vs Oregon State, 1978; vs Oregon, 1975; vs Oregon, 1973; vs USC, 1971; vs Pittsburgh, 1961;

vs USC, 1946 Most Yards: 513 vs Miami, 1998

Fewest Yards: 0 vs Oregon State, 1978; vs Oregon, 1975; vs Oregon, 1973; vs USC, 1971; vs Pittsburgh, 1961; vs USC, 1946

#### INTERCEPTIONS

Most Thrown: 7 vs Stanford, 1937 Most Caught: 10 vs California, 1978 Most Yards Returned: 194 vs California, 1978

#### PUNTING

Most: 16 vs USC, 1946 Fewest: 0 vs Oregon St., 1973; vs Michigan St., 1974; vs USC, 1975

#### PUNT RETURNS

Most: 10 vs USC, 1946 Most Yards: 180 vs Stanford, 1954

#### **KICKOFF RETURNS**

Most: 10 at Arizona State, 2010; vs Washington, 1970 Most Yards: 259 vs Illinois, 1947 Rose Bowl

#### SCORING

Most Points: 72 vs Stanford, 1954

- Most Touchdowns: 11 vs Stanford, 1954
- Most Safeties: 2 vs Oregon State, 1952
- Most Field Goals: 6 vs San Diego State, 1984 Most Points in One Half: 56 vs Colorado, 1980
- Most Points in First Quarter (Since 1958): 28 vs Nebraska, 1988; <u>Colorado</u>, 1980; <u>Washington State</u>, 1976
- Most Points in Second Quarter (Since 1958): 28 vs Rice, 2005; <u>Washington</u>, 1997; <u>Texas</u>, 1997; <u>Long Beach State</u>, 1988; <u>Colorado</u>, 1980; <u>California</u>, 1978; <u>Stanford</u>, 1973
- Most Points in Third Quarter (Since 1958): 28 vs Arizona State, 2000
- Most Points in Fourth Quarter (Since 1958): 28 vs Stanford, 1973; Oregon State, 2007
- Most Points Allowed: 103 vs Whittier, 1920

#### **FIRST DOWNS**

Most Total First Downs: 37 vs Washington State, 1991 Fewest Total First Downs: 1 vs USC, 1943 (second game) Most First Downs Rushing: 27 vs Stanford, 1973; vs Oregon, 1975 Most First Downs Passing: 20 vs Washington State, 1988 Most First Downs Penalty: 5, at Arizona St., 2010 vs Cal, 1970

#### SACKS

Most Sacks: 11 vs BYU, 1993

#### GENERAL UCLA RECORDS

- Consecutive Wins: 20 1997-98 (Last 10 games in 1997, first 10 in 1998) Consecutive Losses: 13 - 1919-21 (Last three games in 1919,
- all five games in 1920 and 1921) Consecutive Games Without a Loss: 20 - 1997-98 (Last 10
- games in 1997, first 10 in 1998)
- Consecutive Games Scored In: 245 1971-92 (NCAA record at the time, ended on 10/24/92 vs Arizona St.) Consecutive Shutouts: 3 — 1927, 1936, 1938 and 1960
- Consecutive Games Shut out By Opponent: 3 1921, 1930 and 1931
- Overtime Record: 7-1 --- won vs Tennessee, 27-24 in 2008; won at Stanford, 30-27 in 2005; won at Washington State, 44-41 in 2005; won vs <u>California</u>, 23-20 in 2003; lost at <u>California</u>, 38-46 in three overtimes in 2000; won vs Washington, 23-20 in 1999; won vs Oregon, 41-38 in 1998; won vs USC, 48-41 in two overtimes in 1997

#### **BIG OFFENSIVE DAYS IN BRUIN HISTORY**

#### RUSHING

- 621 1973 at Stanford\*
- 566 1973 Washington 532 — 1972 at California
- 505 1972 Arizona 501 — 1945 Pacific
- 498 1954 at Oregon State
- 486 1976 at Arizona State 479 1975 at Oregon
- 455 1975 at Washington State 455 1973 California

\* UCLA 59, Stanford 13 - UCLA rushed 74 times for 621 yards, led by Kermit Johnson (11-168) and James McAlister (14-117-3 TD)

#### PASSING

- 1998 at Miami\* 513 -
- 510 2005 Arizona State 418 — 1999 Wisconsin (RB)
- 409 1990 USC
- 400 1997 Tennessee
- 1998 at Oregon State 399
- 399 1994 at Arizona State
- 399 — 1983 Brigham Young
- 397 1982 at Čalifornia
- 1998 Oregon 395
- 1996 Arizona State 395

\*UCLA 45, Miami 49 — Cade McNown completed 26-35 passes for five touchdowns. Danny Farmer caught six passes for 135 yards and two touchdowns. Brian Poli-Dixon caught four passes for 130 yards and two touchdowns.

#### TOTAL OFFENSE

- 679 1994 at Arizona State\*
- 671 1973 Washington
- 670 1998 at Miami 662 — 660 —
  - 1988 Long Beach State 2005 Arizona State
- 651 1982 Stanford
- 650 1973 at Stanford
- 644 1991 at San Diego State
- 635 1973 Oregon State
- 625 2002 at Oregon State
- 624 2007 at Stanford

\*UCLA 59, ASU 23 — UCLA rushed for 280 yards and passed for 399 more. Wayne Cook completed 18-24 aerials for 380 yards and four touchdowns. Sharmon Shah ran 14 times for 180 yards and one touchdown.J.J.Stokes caught seven passes for 175 vards and two touchdowns. Kevin Jordan caught six passes for 164 yards and a touchdown.

## **UCLA OPPONENT RECORDS**

#### SINGLE SEASON

#### TOTAL OFFENSE

Most Plays: 989 - 2011 Fewest Plays: 482 — 1945 Most Yards: 5,840 — 2011 Fewest Yards: 1,708 — 1954 Most Yards Per Game: 468.15 - 2005 Fewest Yards Per Game: 190.0 -1954

#### RUSHING

Most Plays: 594 — 1978 Fewest Plays: 314 - 1954 Most Yards: 2,793 — 2005 Fewest Yards: 659 - 1954 Lowest Average Per Game: 71.3 -1985 Highest Avg. Per Carry: 5.4 - 2005 Lowest Average Per Carry: 2.1 -1954, 1985 Most Touchdowns: 29 - 2005

#### PASSING

Most Attempts: 503 - 2007 Fewest Attempts: 303 — 2007 Fewest Attempts: 102 — 1943 Most Completions: 298 — 2011 Fewest Completions: 48 — 1943 Highest Completion Percent.: 63.3% — 2011 Lowest Completion Percent.: 33.8% — 1946 Most Yards Gained: 3,172 — 2011 Fewest Yards Gained: 620 — 1944 Highest Average Per Game: 257.5 - 1998 Lowest Average Per Game: 68.6 — 1953 Most Touchdowns: 28 — 2011 Fewest Touchdowns: 3 — 1955, 1960, 1962

#### SCORING

Most Points: 439 - 2011 Fewest Points: 40 — 1954 Most Touchdowns: 54 - 2011 Fewest Touchdowns: 6 — 1954 Most Field Goals: 20 — 1970

#### FIRST DOWNS

Most Total First Downs: 312 — 2011 Fewest Total First Downs: 80 — 1943 Most Rushing First Downs: 150 - 1964 Fewest Rushing First Downs: 35 - 1954 Most Passing First Downs: 151 — 2011 Fewest Passing First Downs: 19 — 1944 Most Penalty First Downs: 31 - 1997 Fewest Penalty First Downs: 2 - 1950, 1954 and 1956

#### PUNTING

Most Punts: 101 — 1946, 2007 Fewest Punts: 28 — 1964 Highest Average: 45.7 - 2011 Lowest Average: 32.4 — 1957 and 1962

#### PUNT RETURNS

Most Returns: 46 — 1952 and 1956 Fewest Returns: 15 — 1979 Most Return Yards: 618 — 1943 Fewest Return Yards: 44 — 1980 Highest Average: 16.7 — 1943 Lowest Average: 1.8 — 1980

#### **KICKOFF RETURNS**

Most Returns (1951-present): 78 - 1987 Fewest Returns (1951-present): 12 - 1983 Most Yards (1951-present): 1,447 - 1987 Fewest Yards (1951-present): 286 - 1983 Highest Average: 29.8 — 2001 Lowest Average: 11.8 — 1974

#### SINGLE GAME

#### TOTAL OFFENSE

Most Yards: 753 by USC, 1929 (modern: 689 by Miami, 1998) Most Yards (Player): 448 by Brett Basanez, Northwestern, 2005

Fewest Yards: 42 by Arkansas, 1989 (Cotton Bowl)

#### RUSHING

Most Yards: 723 by USC, 1929; (modern: 484 by Nebraska, 1994) Most Yards (Player): 299 by Edgerrin James, Miami, 1998 Longest Rush: 86 yards, Eddie Saenz, USC, 1943 Fewest Yards: -34 by Stanford, 1997

#### PASSING

Most Attempts: 70 by Northwestern, 2005

Most Attempts (Player): 70 by Brett Basanez, Northwestern, 2005 Fewest Attempts: 2 by Cal, 1944 (first game); by Oregon St., 1993 Most Completions: 38 by Northwestern, 2005 Most Completions(Player): 38, Brett Basanez, Northwestern, 2005

- Fewest Completions: 0 by Oregon State, 1994; by Oregon State, 1993; by Oregon State, 1991; by Air Force, 1964; by
- California, 1944 (first game); by St. Mary's Pre-Flight, 1944; by California, 1944 (second game)
- Most Yards: 465 by Stanford, 1999
- Most Yards (Player): 435 by Pat Barnes, California, 1996
- Fewest Yards: 0 by Oregon State, 1994; by Oregon State, 1993; by Oregon State, 1991; by Air Force, 1964; by California,
- 1944 (first game); by St. Mary's Pre-Flight, 1944; by California, 1944 (second game)
- Longest Pass Play: 98 yds, Joe Borchard to Troy Walters, Stanford, 1999

#### RECEIVING

Most Receptions(Game): 15, Mark Templeton, Long Beach St., 1986 Most Receiving Yds In a Game: 278 by Troy Walters, Stanford, 1999

#### PUNTING

Most: 14 by USC, 1946 Fewest: I by Ohio State, 1975 (first game); by Michigan State, 1965 (first game); by Stanford, 1959

#### PUNT RETURNS

Most: 11 by USC, 1946 Most Yards: 277 by Oklahoma, 2003 Longest Punt Return for Touchdown: 97 yards by Dwayne Owens, Oregon State, 1992 (dates to 1958)

#### **KICKOFF RETURNS**

Most: 12 by Stanford, 1954

- Most Yards: 217 by Stanford, 1973 Longest Kickoff Return for Touchdown: 100 yards by Tom Pace,
- Arizona State, 2001; Chris McAlister, Arizona, 1996; Ray Taroli, Oregon State, 1971; Bernard Jackson, Washington State, 1971 (dates to 1958)

#### INTERCEPTIONS

Most Interceptions: 7 by Stanford, 1937 Longest Return for Touchdown: 100 yards by Troy Nolan, Arizona State, 2008

#### **FIRST DOWNS**

Most: 35 by USC, 2005 Fewest: 2 by California, 1944 (second game)


#### SCORING


Most Points: 103 vs Whittier, 1920


Most Points in Quarter(Since 1958): 30 by Washington, 1971


#### FIELD GOALS

Longest: 59 by Jared Siegel, Oregon, 2002; 58 by Dave Lawson, Air Force, 1975;56 by John Anderson, Washington, 1999;56 by John Naber, Stanford, 1979; 55 by David Caylor, CSULB, 1984; 55 by Happy Feller, Texas, 1970









84

## **MEMORABLE INDIVIDUAL PERFORMANCES**

#### SINGLE GAME 180-YARD RUSHERS (ALL-TIME)

Player	Year		Carries	Class
Maurice Jones-Drew	2004	Washington	26	So.
DeShaun Foster	2001	Washington	31	Sr.
Theotis Brown	1978	Oregon	26	Sr.
Gaston Green	1986	BYU (Freedom Bowl)	33	Jr.
Karim Abdul-Jabbar	1995	Stanford	42	Jr.
Freeman McNeil	1980	Stanford	29	Sr.
Chris Alexander	1992	Oregon State	35	So.
Eric Ball	1985	Iowa (Rose Bowl)	22	Fr.R
Gaston Green	1986	USC	39	Jr.
Gaston Green	1987	California	28	Sr.
Theotis Brown	1976	Washington	35	So.
Karim Abdul-Jabbar	1995	California	33	lr.
Johnathan Franklin	2010	Washington State	30	So.
Kevin Williams	1991		30	lr.
Chris Markey	2006	Rice	23	Ĵr.
Karim Abdul-Jabbar	1995	Arizona State	35	Jr.
Tyler Ebell	2002	Oregon State	29	Fr.R
Freeman McNeil	1979	Stanford	36	Jr.
Kahlil Bell	2007	Stanford	19	Ĵr.
Gaston Green	1985	Tennessee	24	So.
Chris Markey	2007	Washington	14	Sr.
Freeman McNeil	1979	California	32	Jr.
Skip Hicks	1997	Washington State	27	Sr.
DeShaun Foster	2001	Kansas	28	Sr.
DeShaun Foster	2000	Alabama	42	Jr.
Karim Abdul-Jabbar	1993	Stanford	40	So.
Kevin Nelson	1980	Arizona State	31	Fr.
Kermit Johnson	1972	Arizona	15	Jr.
Keith Brown	1999	Arizona State	24	Sr.
Marv Kendricks	1970	USC	28	Jr.
Karim Abdul-Jabbar	1995	Miami	29	Jr.
Karim Abdul-Jabbar	1994	Arizona State	14	So.R
Wendell Tyler	1975	Stanford	24	Jr.
Bill Kilmer	1960	Utah	27	Sr.
	Player Maurice Jones-Drew DeShaun Foster Theotis Brown Gaston Green Karim Abdul-Jabbar Freeman McNeil Chris Alexander Eric Ball Gaston Green Theotis Brown Karim Abdul-Jabbar Johnathan Franklin Kevin Williams Chris Markey Karim Abdul-Jabbar Tyler Ebell Freeman McNeil Kahill Bell Gaston Green Chris Markey Freeman McNeil Skip Hicks DeShaun Foster DeShaun Foster DeShaun Foster Karim Abdul-Jabbar Kevin Nelson Kermit Johnson Keith Brown Marv Kendricks Karim Abdul-Jabbar Karim Abdul-Jabbar	Player         Year           Maurice Jones-Drew         2004           DeShaun Foster         2001           Theotis Brown         1978           Gaston Green         1986           Karim Abdul-Jabbar         1995           Freeman McNeil         1980           Chris Alexander         1992           Eric Ball         1985           Gaston Green         1986           Gaston Green         1986           Gaston Green         1986           Gaston Green         1987           Theotis Brown         1976           Karim Abdul-Jabbar         1995           Johnathan Franklin         2010           Kevin Williams         1991           Chris Markey         2006           Karim Abdul-Jabbar         1975           Tyler Ebell         2002           Freeman McNeil         1979           Kahil Bell         2007           Freeman McNeil         1979           Skip Hicks         1997           DeShaun Foster         2001           DeShaun Foster         2000           Karim Abdul-Jabbar         1993           Kevin Nelson         1980	Maurice Jones-Drew2004WashingtonDeShaun Foster2001WashingtonTheotis Brown1978OregonGaston Green1986BYU (Freedom Bowl)Karim Abdul-Jabbar1995StanfordFreeman McNeil1980StanfordChris Alexander1992Oregon StateEric Ball1986USCGaston Green1986USCGaston Green1987CaliforniaTheotis Brown1976WashingtonKarim Abdul-Jabbar1995CaliforniaJohnathan Franklin2010Washington StateKarim Abdul-Jabbar1995CaliforniaJohnathan Franklin2000OregonKarim Abdul-Jabbar1975Arizona StateTyler Ebell2002Oregon StateFreeman McNeil1979StanfordGaston Green1985TennesseeChris Markey2007StanfordGaston Green1985TennesseeChris Markey2007Vashington StateFreeman McNeil1979CaliforniaSkip Hicks1997Washington StateDeShaun Foster2001KansasDeShaun Foster2001KansasDeShaun Foster2001KansasDeShaun Foster2001KansasDeShaun Foster2001KansasDeShaun Foster2001KansasDeShaun Foster2001KansasDeShaun Foster2001KansasDeShaun Fost	PlayerYearGameCarriesMaurice Jones-Drew2004Washington26DeShaun Foster2001Washington31Theotis Brown1978Oregon26Gaston Green1986BYU (Freedom Bowl)33Karim Abdul-Jabbar1995Stanford42Freeman McNeil1980Stanford29Chris Alexander1992Oregon State35Eric Ball1985Iowa (Rose Bowl)22Gaston Green1986USC39Gaston Green1987California28Theotis Brown1976Washington35Karim Abdul-Jabbar1995California33Johnathan Franklin2010Washington State30Kevin Williams1991Oregon30Chris Markey2006Rice23Karim Abdul-Jabbar1975Arizona State35Tyler Ebell2002Oregon State29Freeman McNeil1979Stanford14Freeman McNeil1979Stanford14Freeman McNeil1979California32Skip Hicks1997Washington State27DeShaun Foster2001Kansas28DeShaun Foster2001Kansas28DeShaun Foster2001Kansas28DeShaun Foster2001Kansas28DeShaun Foster2001Kansas28DeShaun Foster2001

SINGLE GAME 145-YARD F						
Yds	Player	Year				
263	J.J. Stokes	1992				
230	Craig Bragg	2002				
196	Danny Farmer	1999				
190	J.J. Stokes	1993				
185	Freddie Mitchell	2000				
180	Freddie Mitchell	2000				
176	. . Stokes	1993				
175	].]. Stokes	1994				
175	Scott Miller	1990				
167	Freddie Mitchell	2000				
166	Kurt Altenberg	1963				
165	Brian Poli-Dixon	2000				
164	Kevin Jordan	1994				
164	J.J. Stokes	1993				
161	Danny Farmer	1998				
158	Freddie Mitchell	2000				
154	Sean LaChapelle	1992				
154	Flipper Anderson	1987				
152	Nelson Rosario	2009				
152	Kevin Jordan	1994				
152	Scott Miller	1990				
152	Dave Nuttall	1967				
151	Nelson Rosario	2011				
149	Brian Poli-Dixon	2001				
149	Freddie Mitchell	1999				
149	Jim McElroy	1996				
148	Danny Farmer	1999				
148	Sean LaChapelle	1991				
147	Kevin Jordan	1994				
146	Kevin Jordan	1994				
146	Gene Gaines	1960				
145	Tab Perry	2002				
145	Homer Butler	1977				
145	Rick Walker	1975				

	RECEIVERS (ALL-TIME		
Year	Game	Recpt.	Class
1992	USC	6	So.
2002	Oregon	9	So.
1999	Oregon	7	Sr.
1993	Washington	10	Jr.
2000	Stanford	7	Jr.
2000	Wisconsin (Sun Bowl)	9	Jr.
1993	Wisconsin (Rose Bowl)		Jr.
1994	at Arizona State	7	Sr.
1990	USC	8	Sr.
2000	at California	8	Jr.
1963	USC	8	So.
2000	at Washington	8	Jr.
1994	at Arizona State	6	Jr.
1993	at San Diego State	5	Jr.
1998	Oregon	7	Jr.
2000	at Oregon	6	Jr.
1992	Cal St. Fullerton	7	Sr.
1987	at Oregon State	7	Sr.
2009	at Oregon State	6	So.
1994	Tennessee	6	Jr.
1990	Arizona	4	Sr.
1967	USC	7	Sr.
2011	Arizona State	5	Sr.
2001	Oregon	6	Sr.
1999	Fresno State	9	So.
1996	USC	8	Jr.
1999	at Arizona State	6	Sr.
1991	at Oregon State	8	Jr.
1994	Oregon State	7	Jr.
1994	Stanford	8	Jr.
1960	Purdue	2 7	Sr.
2002	at Oregon State		Jr.
1977	at Houston	6	Sr.
1975	Oregon State	4	Jr.

	MOST 100-YARD RECEIVING GAMES				
No.	Player	No.			
I. –	Danny Farmer	1 1			
2.	Freddie Mitchell	9			
3.	Flipper Anderson	8			
	J.J. Stokes	8			
5.	Craig Bragg	7			
	Kevin Jordan	7			
	Jim McElroy	7			
8.	Nelson Rosario	6			
9.	Sean LaChapelle	5			
	Brian Poli-Dixon	5			
11.	Cormac Carney	4			
	Mike Sherrard				

#### LONGEST RETURN FOR TOUCHDOWNS (SINCE 1957)

Yards	Туре	Name	Opponent	Year
101	Kickoff	Greg Jones	at Oregon State	1968
100	Kickoff	Matthew Slater	at Arizona	2007
100	Interception	Dennis Price	California	1987
100	Interception	Alan Dial	Oregon State (Portland)	1986
100	Interception	Jimmy Allen	California	1973
100	Kickoff	Jojo Townsell	at California	1980
99	Kickoff	Maurice Jones-Drew		2003
99	Kickoff	Mickey Cureton	at Tennessee	1968
98	Interception	Abdul McCullough	at Arizona State	1994
98	Interception	Phil Parslow	at Illinois	1958
96	Punt	Craig Bragg	USC	2004
95	Kickoff	Lovell Houston	at Stanford	1999
95	Interception	Jerry Robinson	at Minnesota	1977
93	Kickoff	Theotis Brown	Stanford	1978
91	Kickoff	Maurice Jones-Drew	at Oklahoma	2003
89	Kickoff	Matthew Slater	Arizona State	2007
89	Interception	Alterraun Verner	Arizona	2006
89	Punt	Darryl Henley	San Diego State	1988
87	Field Goal	Kermit Alexander	at Stanford	1961
85	Kickoff	Matthew Slater	Washington	2007
85	Interception	Ron Carver	at Tennessee	1970
81	Punt	Maurice Jones-Drew	California	2005
81	Fumble	Carl Jones	Stanford	1962

Maurice Jones-Drew holds the school record for most rushing yards in a game (322), which he set in a 2004 contest at Washington. He also set a school record for touchdowns in a game (5), twice in his career - at Washington in 2004 and against Cal in 2005.

# Me To any of the second secon

No.	Player No.
Ι.	Gaston Green
2.	Freeman McNeil 17
3.	Karim Abdul-Jabbar, Skip Hicks 15
5.	DeShaun Foster
6.	Wendell Tyler 12
7.	Theotis Brown 11
8.	Johnathan Franklin
9.	Maurice Jones-Drew, Kevin Nelson, Kermit Johnson 9
12.	Chris Markey, Brian Brown, James Owens8
15.	Tyler Ebell, Eric Ball, Greg Jones, Kevin Williams7
18.	Bill Kilmer, John Sciarra, Sr., James McAlister6

#### **300-YARD TOTAL OFFENSE GAMES**

- SPA Player, Year, Opponent
- 515 Cade McNown, 1998 vs Miami
- Drew Olson, 2005 vs Arizona State 501
- 445 Tommy Maddox, 1990 vs USC
- 414 Cade McNown, 1998 vs Oregon State
- 400 Steve Bono, 1983 vs BYU
- 396 Cade McNown, 1998 vs Oregon 395
- Wayne Cook, 1994 vs Arizona State 391 Cory Paus, 2002 vs Oregon State
- 390 Kevin Prince, 2009 vs Washington State
- 390 John Sciarra, 1974 vs Tennessee
- 382 Cade McNown, 1996 vs USC
- 379 Cade McNown, 1996 vs Arizona State
- 368 Troy Aikman, 1988 vs Washington State
- Cade McNown, 1997 vs Washington 364
- Cade McNown, 1997 vs Tennessee 363
- Tommy Maddox, 1990 vs Oregon 356
- Cade McNown, 1999 vs Wisconsin 355
- John Barnes, 1992 vs USC 353
- 352 , Troy Aikman, 1988 vs California
- 351 Richard Brehaut, 2011 at Houston
- Patrick Cowan, 2006 vs California 351
- Cade McNown, 1998 vs Texas 342
- Cory Paus, 2000 vs Oregon State 341
- Tom Ramsey, 1982 vs Stanford 340
- Richard Brehaut, 2010 at Arizona State Dennis Dummit, 1970 vs Texas 339
- 334
- 333 Gary Beban, 1967 vs Washington
- Kevin Prince, 2009 vs California 332
- Tom Ramsey, 1982 vs California 329
- Drew Olson, 2005 vs Washington State 326
- Cade McNown, 1995 vs Arizona State 326
- 324 Cory Paus, 1999 vs Oregon
- Ben Olson, 2006 vs Utah 322
- 322 Maurice Drew, 2004 vs Washington
- Tommy Maddox, 1991 vs San Diego State 322
- 322 Tom Ramsey, 1982 vs Arizona
- 322 Dennis Dummit, 1970 vs California
- 319 Tommy Maddox, 1990 vs Michigan
- 316 Tom Ramsey, 1982 vs Wisconsin
- 315 Tom Ramsey, 1982 vs Long Beach State
- 314 Kevin Prince, 2009 vs Oregon State
- 314 Troy Aikman, 1987 vs Arizona State
- 311 Cade McNown, 1998 vs Houston 309 Kevin Prince, 2011 vs Colorado
- 309 Drew Olson, 2005 vs Oklahoma
- 308 Drew Olson, 2004 vs Arizona State
- Paul Cameron, 1951 vs Santa Clara 306
- 306 Bob Waterfield, 1942 vs Idaho
- 302 Cory Paus, 2001 vs Oregon
- Troy Aikman, 1988 vs USC 302
- Drew Olson, 2005 vs Washington 301
- 301 DeShaun Foster, 2001 vs Washington
- Cade McNown, 1995 vs Fresno State 301
- **BRUIN 300-YARD PASSERS**
- Yds Player, Year, Opponent
- 513 Cade McNown, 1998 vs Miami
- 510 Drew Olson, 2005 vs Arizona State
- 409 Tommy Maddox, 1990 vs USC
- Cade McNown, 1997 vs Tennessee 400
- 399 Steve Bono, 1983 vs BYU
- 395 Cade McNown, 1998 vs Oregon
- 395 Cade McNown, 1996 vs Arizona State
- 385 John Barnes, 1992 vs USC

86



Cade McNown set the school record with 513 passing yards in 1998 at Miami.

300-	YARD PASSERS CONT'D.	
380	Wayne Cook 1994 vs Arizona Str	

Wayne Cook, 1994 vs Arizona State Cory Paus, 2002 vs Oregon State 378

MOST PASS COMPLETIONS

Troy Aikman, 1988 vs USC

Richard Brehaut, 2010 at Arizona State

Drew Olson, 2005 vs Washington State

J.J. Stokes, 1994 Rose Bowl vs Wisconsin

Sean LaChapelle, 1991 vs Arizona State

Marcedes Lewis, 2005 vs Arizona

Craig Bragg, 2003 vs Oklahoma Freddie Mitchell, 2000 vs Michigan

Byron Nelson, 1963 vs Washington

**BRUIN 18-TACKLE DEFENDERS** 

Jerry Robinson, 1976 vs Air Force

Jerry Robinson, 1977 vs USC

Eric Turner, 1989 vs Oregon

Jerry Robinson, 1978 vs USC

Jerry Robinson, 1977 vs Kansas

Jerry Robinson, 1978 vs Minnesota

Craig Davis, 1989 vs Arizona State

Blanchard Montgomery, 1982 vs USC

Kyle Bosworth, 2007 vs Washington State

Jeff Muro, 1978 vs Arkansas (Fiesta Bowl)

Robert Thomas, 2001 vs Washington State

Raymond Burks, 1976 vs USC

Reggie Carter, 2008 vs BYU

Dennis Keyes, 2007 vs USC

Jeff Muro, 1977 vs Stanford

John Fowler, 1977 vs Stanford

Steve Tetrick, 1977 vs Kansas

Ken Norton, 1987 vs Arizona

Don Rogers, 1983 vs BYU Jerry Robinson, 1978 vs Oregon

Frank Stephens, 1977 vs California

Jerry Robinson, 1976 vs Ohio State

Jerry Robinson, 1977 vs Stanford

Jerry Robinson, 1976 vs Arizona

Jerry Robinson, 1976 vs USC

LONGEST FIELD GOALS

Player, Year, Opponent

Chris Sailer, 1997 at Oregon

Frank Corral, 1976 vs Oregon

Kai Forbath, 2007 vs Oregon

Kai Forbath, 2009 at Arizona

Kai Forbath, 2009 vs Oregon

Kai Forbath, 2007 at Utah

Frank Corral, 1977 at USC

Jeff Locke, 2011 vs Texas

Kai Forbath, 2007 at Arizona

Nate Fikse, 2002 at Arizona

John Lee, 1984 at Colorado

Kai Forbath, 2010 vs Oregon State

Justin Medlock, 2006 at Washington Justin Medlock, 2006 vs Rice

lustin Medlock, 2005 vs Oklahoma

John Lee, 1985 vs Miami (Fiesta Bowl)

Kai Forbath, 2009 vs San Diego State

Kai Forbath, 2007 vs BYU (LV Bowl)

Justin Medlock, 2004 at Oregon

Bjorn Merten, 1996 at Tennessee

Alfredo Velasco, 1988 at Arizona

John Lee, 1982 vs Stanford

Kai Forbath, 2008 at Arizona State

Kai Forbath, 2007 vs BYU (LV Bowl)

Justin Medlock, 2004 vs Oklahoma St.

Zenon Andrusyshyn, 1969 vs Washington

Zenon Andrusyshyn, 1967 vs Oregon State

Alfredo Velasco, 1988 at Oregon

Justin Medlock, 2004 at Oregon

John Lee, 1983 vs Arizona State

Drew Olson, 2004 vs Arizona State

Drew Olson, 2005 vs Washington

Drew Olson, 2003 vs Oregon

Cade McNown, 1996 vs USC

Tom Ramsey, 1982 vs Arizona

**10-CATCH RECEIVERS** 

Player, Year, Opponent

Rick Wilkes, 1970 vs USC

Craig Bragg, 2003 vs Oregon

J.J. Stokes, 1993 vs Washington

J.J. Stokes, 1992 vs Oregon

Player, Year, Opponent

Player, Year, Opponent

Cmp

33

32

31

30 29

29

29

29

Rec

14

Ш

11

11

10

10

10

10

10

10

Tks

28

23

21

21

21

21

20

20

19

19

19

19

19

19

19

19

18

18

18

18

18

18

18

18

18

Yds

56

55

54

53

53

53

52

52

52

52

52

52

52

52 52

51

51

51

51

51 51

51

51

51

50

50 50

50

50

50

- 377 Cade McNown, 1998 vs Oregon State 363
- Cory Paus, 2000 vs Oregon State 356 Cade McNown, 1996 vs USC
- 353 Tommy Maddox, 1990 vs Michigan
- 345 Tom Ramsey, 1982 vs Arizona
- 340 Cade McNown, 1999 vs Wisconsin
- 340 Dennis Dummit, 1970 vs Texas
- 339 Cade McNown, 1998 vs Texas
- 338 Drew Olson, 2005 vs Washington State
- 335 Rick Neuheisel, 1983 vs Arizona State
- Cory Paus, 1999 vs Oregon 332
- 332 Tommy Maddox, 1990 vs Oregon
- Patrick Cowan, 2006 vs California 329
- Cory Paus, 2000 vs Stanford 328
- Troy Aikman, 1987 vs Arizona State 328
- Drew Olson, 2004 vs Arizona State 325 325
- Troy Aikman, 1988 vs Washington State 323 Kevin Prince, 2009 vs Oregon State
- 322 Troy Aikman, 1988 vs California
- 322 Tom Ramsey, 1982 vs California
- Richard Brehaut, 2010 at Arizona State 321
- Cory Paus, 2001 vs Oregon 321
- Cade McNown, 1997 vs Washington 320
- Ben Olson, 2006 vs Utah 318
- Troy Aikman, 1988 vs USC 317
- Cory Paus, 2002 vs Oregon 316
- Dennis Dummit, 1970 vs California 316
- Cade McNown, 1998 vs Houston 315
- Kevin Prince, 2009 vs Washington State 314
- Drew Olson, 2005 vs Oklahoma 314
- 314 Tom Ramsey, 1982 vs Stanford
- 311 Kevin Prince, 2009 vs California
- 311 Tom Ramsey, 1982 vs Michigan

Bob Waterfield, 1942 vs Idaho

Gary Beban, 1967 vs USC

Player, Year, Opponent

Chuck Cheshire, 1934 vs Montana

Gaston Green, 1987 vs Stanford

Brian Brown, 1990 vs Washington

lackie Robinson, 1939 vs Oregon

Maurice Drew, 2003 vs Arizona State

J.J. Stokes from Wayne Cook, 1993 vs Washington

Ron Copeland from Bill Bolden, 1967 vs Syracuse

I.I. Stokes from John Barnes, 1992 vs USC

Joe Cowan from Drew Olson, 2005 vs Arizona State

Danny Farmer from Cade McNown, 1996 vs Tennessee

Danny Farmer from Cory Paus, 1999 vs Arizona State Junior Taylor from Drew Olson, 2004 vs Oregon

Severn Reece from Rick Bashore, 1978 vs USC

Jojo Townsell from Rick Bashore, 1979 vs USC

MOST PASS ATTEMPTS

Player, Year, Opponent

Cal Rossi from Ernie Case, 1946 vs Oregon State

Richard Brehaut, 2010 at Arizona State

**BRUIN FOOTBALL - THEN... NOW... FOREVER** 

Dennis Dummit, 1970 vs California

Tommy Maddox, 1990 vs Michigan

Drew Olson, 2003 vs Oregon

Cade McNown, 1996 vs USC

Troy Aikman, 1988 vs USC

Brandon Breazell from Patrick Cowan, 2006 vs Florida State

Raymond Burks from Mark Harmon, 1973 vs Oregon St.

Freddie Mitchell from Cory Paus, 2000 vs Arizona State Freddie Mitchell from Cade McNown, 1998 vs Texas

Ransom Livesay from Mike Frankovich, 1932 vs Oregon

Jim Decker, 1954 vs Oregon

Bill Kilmer, 1960 vs Air Force

Al Hoisch, 1946 vs Montana

Derek Ayers, 1993 vs BYU

DeShaun Foster, 2001 vs Washington

Skip Hicks, 1997 vs Washington State

Cade McNown, 1995 vs Fresno State

Tommy Maddox, 1991 vs San Diego State

LONGEST PLAYS FROM SCRIMMAGE

Cory Paus, 2000 vs California 309

308

306

303

301

Yds

93

92

92

91

91

88

88

87

83

83

83

95

93

92

91

90

88

85

83

82

81

80

79

79

79

78

Att.

56

51

49

48

47

47

PASSING

Yds Player, Year, Opponent

RUSHING

## **TOP OPPONENT PERFORMANCES**

RUS	HING				
Yds		Oppoport		Vear	Carries
299	Player Edgewin lemos	<b>Opponent</b> Miami		1998	Carries 39
299	Edgerrin James				39
	Jon Vaughn	Michigan		1990	
261	Vernand Morency	Oklahoma Sta		2004	29
260	Jerome Harrison	Washington St	tate	2005	34
260	Reggie Bush	USC		2005	24
247	Jerome Harrison	Washington St		2004	42
246	Ron Dayne	Wisconsin (Ro	ose Bowl)	1999	27
227	Napoleon Kaufman	Washington		1994	34
219	LaMichael James	Oregon		2011	25
219	Marcus Allen	USC		1981	40
DACC					
PASS		•		~	~
Yds	Player	Opponent		Year	Comp
435	Pat Barnes	California		1996	26
429	Cody Pickett	Washingtor	ו	2002	29
423	Matt Barkley	USC		2011	35
419	Todd Husak	Stanford		1998	25
416	Brett Basanez	Northwest		2005	38
415	Andrew Walter	Arizona Sta	te	2004	25
408	Steve Stenstrom	Stanford		1994	28
405	Alex Brink	Washingtor	n State	2006	28
391	Max Hall	BYU		2007	30
387	Tony Robinson	Tennessee		1985	25
	EIVING YARDS	_			_
Yds	Player	Opponent		Year	Rec
278	Troy Walters	Stanford		1999	9
260	R. Jay Soward	USC		1996	6
257	Dave Williams	Washingtor	า	1965	10
224	Marqise Lee	USC		2011	13
224	Patrick Rowe	San Diego S	State	1990	11
220	Justin Armour	Stanford		1994	11
192	Troy Walters	Stanford		1998	10
189	Charles Lockett	Long Beach	State	1984	12
181	Mike Williams	USC		2003	11
181	R. Jay Soward	USC		1997	8
DF 21					
-		0	_	V.	V.L.
No.	Player Mark Tana latan	Opponent		Year	Yds
15	Mark Templeton	Long Beach	State	1986	110
14	Vince White	Stanford		1982	124
13	Marqise Lee	USC	_	2011	224
13	Webster Slaughter	San Diego S	otate	1985	164
13	Gene Washington	Stanford		1968	113
12	Robert Woods	USC		2011	113
12	Bobby Shaw	California		1996	168
12	Keyshawn Johnson	USC		1995	116
12	Brian Morris	Stanford		1985	62
12	Charles Lockett	Long Beach	State	1984	189
LON Yds		Voar	Onnone	nt	
93	<b>Player</b> Jahvid Best	<b>Year</b>	<b>Oppone</b> California		
93 86	Eddie Saenz	2009 1943	USC		
00	LUUIC JACIIZ	1773	0.00		

93	Jahvid Best	2009	California
86	Eddie Saenz	1943	USC
84	Byron Bailey	1949	Washington State
81	Reggie Bush	2004	USC
80	Jermaine Green	2002	Washington State
80	J.R. Redmond	1999	Arizona State
79	Napoleon Kaufman	1994	Washington
76	Dick Raklovits	1950	Illinois
74	Dante Hall	1996	Texas A&M (Cotton Bowl)
74	Brad Muster	1986	Stanford
73	Curtis McNeal	2011	USC
73	Allen Bradford	2010	USC
73	John Wesselman	1989	San Diego State

#### LONGEST PASS PLAYS

Yds	Player	Year	Opponent
98	Troy Walters from Joe Borchard	1999	Stanford
92	Andrae Thurman from Nic Costa	2002	Arizona
81	Tim Stallworth from Timm Rosenbach	1988	Washington State
80	Geoff McArthur from Aaron Rodgers	2004	California
80	R. Jay Soward from John Fox	1997	USC
79	Derek Hagan from Andrew Walter	2004	Arizona State
78	T.J. Simpson from Brock Osweiler	2010	Arizona State
78	Vincent Brown from Ryan Lindley	2009	San Diego State
78	Antonio Carter from Tyler Watts	2001	Alabama
78	Chris Jackson from Ryan Leaf	1997	Washington State
78	R. Jay Soward from Matt Koffler	1996	USC

#### LONGEST KICKOFF RETURN FOR TOUCHDOWN\*

Yds	Player	Year	Opponent
100	Kenjon Barner	2009	Oregon
100	Tom Pace	2001	Arizona State
100	Chris McAlister	1996	Arizona
100	Ray Taroli	1971	Oregon State
100	Bernard Jackson	1971	Washington State
99	Jamal Miles	2010	Arizona State
99	Terry Battle	1996	Arizona State
98	DeRon Pointer	1992	Washington State
97	Kenny Washington	2003	Oregon
97	Mark Williams	1968	Washington State

#### LONGEST PUNT RETURN FOR TOUCHDOWN\*

Yds	Player	Year	Opponent
97	Dwayne Owens	1992	Oregon State
94	Jackie Wallace	1971	Arizona State
90	Luke Powell	2003	Stanford
90	Floyd Little	1964	Syracuse
86	Terry Fair	1996	Tennessee
85	Jordan Poyer	2011	Oregon State
85	Kwante Hampton	1986	Long Beach State
84	Antonio Perkins	2003	Oklahoma

#### LONGEST INTERCEPTION RETURN FOR TOUCHDOWN\*

Yds	Player	Year	Opponent
100	Troy Nolan	2008	Arizona State
93	Lionel Thomas	1969	Washington State
92	Thom Darden	1971	Michigan
92	Ken Tureaud	1961	Michigan
91	Reggie Myles	2000	Alabama
89	Dwayne Patterson	1993	Washington State
86	Tony Carter	2006	Florida State
86	Jim Katsenes	1970	Washington
82	Frank Patitucci	1962	Stanford
81	Matt Smith	1999	Oregon

\*1958 - present

87

## **YEARLY INDIVIDUAL LEADERS**

		HING (BASED ON YARDA	CE)							
	Year	Player	G	Att	Yds	Avg	Year			Yds
	2011	Johnathan Franklin	14	166	976	5.9	2011	Kevin Prince	344	2,252
2	2010	Johnathan Franklin	12	214	1,127	5.3	2010	Richard Brehaut	269	1,357
	2009	Johnathan Franklin	13	126	566	4.5	2009	Kevin Prince	376	2,229
	2008	Kahlil Bell	10	141	397	2.8	2008	Kevin Craft	499	2,361
	2007 2006	Kahlil Bell Chris Markey	8 13	142 227	795 1,107	5.6 4.9	2007	Ben Olson Patrick Cowan	164 330	940 1,890
	2008	Maurice Drew	12	186	914	4.9	2008	Drew Olson	428	3,150
	2003	Maurice Drew	11	160	1,007	6.3	2003	Drew Olson	394	2,671
	2003	Maurice Drew	13	135	582	4.3	2003	Drew Olson	399	1,886
	2002	Tyler Ebell	13	234	994	4.2	2002	Cory Paus	212	1,559
	2001	DeShaun Foster	8	216	1,109	5.1	2001	Cory Paus	233	1,577
	2000	DeShaun Foster	11	269	1,037	3.9	2000	Cory Paus	278	2,007
	1999 1998	Keith Brown DeShaun Foster	8 11	98 126	421 673	4.3 5.3	1999	Cory Paus Cade McNown	237 432	1,307 3,652
	1997	Skip Hicks	12	258	1,282	5.0	1997	Cade McNown	391	3,142
	1996	Skip Hicks	iī	224	1,034	4.6	1996	Cade McNown	424	2,482
	1995	Karim Abdul-Jabbar	П	296	1,571	5.3	1995	Cade McNown	316	2,009
	1994	Karim Abdul-Jabbar	П	210	1,227	5.8	1994	Wayne Cook	364	2,356
	1993	Skip Hicks	9	100	563	5.6	1993	Wayne Cook	364	2,038
	1992 1991	Kevin Williams Kevin Williams	7	115 191	582	5.1 6.0	1992 1991	John Barnes	139 420	881
	1990	Brian Brown		154	1,141 798	6.0 5.2	1990	Tommy Maddox Tommy Maddox	420	2,652 2,830
	1989	Brian Brown	ii	130	463	3.6	1989	Bret Johnson	316	1,802
	1988	Eric Ball	10	166	784	4.7	1988	Troy Aikman	432	2,854
	1987	Gaston Green	10	206	1,098	5.3	1987	Troy Aikman	352	2,440
	1986	Gaston Green	П	253	1,405	5.6	1986	Matt Stevens	331	1,789
	1985	Gaston Green	8	158	712	4.5	1985	David Norrie	268	1,823
	1984	Danny Andrews	10	158	605	3.8	1984	Steve Bono	312	1,580
	1983 1982	Kevin Nelson Danny Andrews	  2	188 97	898 482	4.8 5.0	1983 1982	Rick Neuheisel Tom Ramsey	339 470	2,074 3,124
	1981	Kevin Nelson	10	195	883	4.5	1981	Tom Ramsey	337	1,782
	1980	Freeman McNeil	9	203	1,105	5.4	1980	Freeman McNeil	203	1,105
	1979	Freeman McNeil	10	271	1,396	5.2	1979	Freeman McNeil	271	1,396
	1978	Theotis Brown	12	211	1,283	6. I	1978	Theotis Brown	211	1,283
	1977	James Owens	11	176	938	5.3	1977	Rick Bashore	280	1,332
	1976 1975	Theotis Brown	12 12	200 208	1,092	5.5 6.7	1976 1975	Jeff Dankworth	275 343	1,681
	1974	Wendell Tyler Russel Charles	11	132	1,388 763	5.8	1974	John Sciarra John Sciarra	183	2,100 1,235
	1973	Kermit Johnson	ii	150	1,129	7.5	1973	Kermit Johnson	150	1,129
	1972	Kermit Johnson	П	140	952	6.8	1972	Mark Harmon	168	1,018
	1971	Marv Kendricks	9	131	556	4.2	1971	Marv Kendricks	131	531
	1970	Marv Kendricks		107	573	5.4	1970	Dennis Dummit	423	2,305
	1969 1968	Greg Jones Greg Jones	10 10	158 121	761 476	4.8 3.9	1969 1968	Dennis Dummit Jim Nader	303 231	1,992 973
	1967	Greg Jones	9		662	6.0	1967	Gary Beban	301	1,586
	1966	Mel Farr	10	138	809	5.9	1966	Gary Beban	280	1,699
	1965	Mel Farr	П	122	821	6.7	1965		326	2,073
		Larry Zeno	10	113	325	2.9	1964	Larry Zeno	309	1,688
	1963	Jim Colletto	9	47	179	3.8	1963	Larry Zeno	258	1,209
	1962	Kermit Alexander	10	82	472	5.8	1962	Larry Zeno	134	708
	1961 1960	Mike Haffner Bill Kilmer	11 10	112 163	703 803	6.3 4.9	1961 1960	Bob Smith Bill Kilmer	214 292	966 1,889
	1959	Ray Smith	10	132	417	3.4	1959	Bill Kilmer	195	1,090
	1958	Ray Smith	na	79	307	3.9	1958	Don Long	122	459
	1957	Chuck Kendall	9	98	388	4.0	1957	Don Long	157	851
	1956	Barry Billington	10	106	396	3.7	1956	Don Long	. 94	447
	1955	Sam Brown	11	144	892	6.2	1955	Sam Brown	173	1,074
	1954 1953	Jim Decker Paul Cameron	9 10	47 146	508 665	10.8 4.6	1954 1953	Primo Villanueva Paul Cameron	136 252	886 1,143
	1952	Ted Narleski	8	96	206	2.1	1952	Paul Cameron	171	707
	1951	Paul Cameron	9	159	597	3.8	1951	Paul Cameron	293	1,482
	1950	Ted Narleski	9	88	407	4.6	1950	Ted Narleski	138	750
	1949	Cliff Schroeder	9	118	401	3.4	1949	Ernie Johnson	196	958
	1948	Ernie Johnson	9	62	296	4.8	1948	Ray Nagel	144	954
	1947 1946	Cal Rossi	9 11	66 04	455 540	6.9	1947	Ben Reiges	89	507
	1946	Gene Rowland Cal Rossi	5	84 95	540 679	6.3 7.2	1946 1945	Ernie Case Cal Rossi	154 95	1,071 679
	1944	Johnny Roesch	6	54	352	6.5	1944	Bob Waterfield	157	980
	1943	Johnny Roesch	9	78	330	4.2	1943	Johnny Roesch	81	330
	1942	Al Solari	П	152	526	3.5	1942	Bob Waterfield	166	1,177
	1941	George Phillips	10	69	354	4.7	1941	Bob Waterfield	149	780
	1940	Jackie Robinson		121	383	3.2	1940	Jackie Robinson	218	827
	1939 1938	Kenny Washington Kenny Washington		169 147	812 573	4.8 3.7	1939 1938	Kenny Washington Kenny Washington	262 212	1,394 787
	1937	Kenny Washington		138	530	3.8	1937	Kenny Washington	212	1,025
	1936	Billy Bob Williams	10	106	423	3.9				,

	NG (BASED ON COMP	ETIONS			
Year I	•	PC -PA	Pct	Yds	TD
	Kevin Prince	126-224	56.2	1,828	12
	Richard Brehaut	119-212	56.I	1,296	6
	Kevin Prince Kevin Craft	173-308	56.2	2,050	8
	Patrick Cowan	232-417 72-135	55.6 53.3	2,341 696	7 4
	Ben Olson	71-147	48.3	1,040	7
	Patrick Cowan	145-276	52.5	1,782	11
	Drew Olson	242-378	64.0	3,198	34
	Drew Olson Drew Olson	196-341 173-325	57.5 53.2	2,565 2.067	20 10
	Cory Paus	109-184	59.2	1,647	10
2001 0	Cory Paus	101-194	52.I	1,740	8
2000	Cory Paus	134-241	55.6	2,154	17
	Cory Paus Cade McNown	95-197 207-357	48.2 58.0	1,336 3,470	7 25
	Cade McNown	189-312	60.6	3,116	23
	Cade McNown	176-336	52.4	2,424	12
	Cade McNown	122-245	49.8	1,698	7
	Vayne Cook Vayne Cook	179-302 165-297	59.3 55.6	2,501 2.067	15 18
	Rob Walker	84-154	55.6 54.6	791	3
	ohn Barnes	61-117	52.1	957	5
1991	Fommy Maddox	209-343	60.9	2,681	16
	Fommy Maddox	182-327	55.7	2,682	17
	Bret Johnson Troy Aikman	145-252 228-354	57.5 64.4	1,791 2,771	12 24
	Troy Aikman	178-273	65.2	2,527	17
1986 1	Matt Stevens	150-280	53.6	1,869	11
	David Norrie	136-214	63.6	1,819	10
	Steve Bono Rick Neuheisel	136-245 185-267	55.5 69.3	1,576 2,245	9 13
	Tom Ramsey	209-336	62.2	2,245	21
	Tom Ramsey	134-230	58.3	1,793	16
	Tom Ramsey	82-148	55.4	1,116	9
	Rick Bashore Rick Bashore	60-122 62-129	48.2 48.4	964 811	8 2
	Rick Bashore	74-149	49.7	1,015	9
	eff Dankworth	66-120	55.0	866	4
	ohn Sciarra	74-145	51.0	1,313	8
	ohn Sciarra ohn Sciarra	47-92 27-62	51.1 43.5	835 503	4 3
	Mark Harmon	30-70	43.0	574	6
	Mike Flores	51-111	45.8	671	Ĩ
	Dennis Dummit	175-344	51.0	2,393	14
	Dennis Dummit im Nader	114-208 72-163	54.8 44.2	1,963 1.008	15 7
	Gary Beban	87-156	55.8	1,359	8
1966 (	Gary Beban	78-157	49.7	1,245	6
1965 (	Gary Beban	78-152	51.3	1,483	9
1964 L	₋arry Zeno ₋arry Zeno	97-196 77-154	49.5 50.0	1,363	13 6
	_arry Zeno	25-62	40.3	1,036 458	2
	Carl Jones	25-54	45.5	412	2
	Bob Smith	16-33	48.5	305	1
	Bill Kilmer Bill Kilmer	64-129	49.5	1,086	8 7
	Don Long	41-101 36-64	40.6 56.3	702 395	4
	Don Long	35-56	62.5	479	4
	Doug Bradley	22-48	45.9	293	3
	Ronnie Knox	36-63	57.I	526 400	6 5
	Primo Villanueva Paul Cameron	23-49 39-106	46.9 36.8	478	7
	Paul Cameron	36-96	37.5	518	8
	Paul Cameron	66-134	49.2	885	10
	Fed Narleski	26-50	52.0	343	3
	Ernie Johnson Ray Nagel	34-74 59-117	45.9 50.4	559 969	5 5
	Ben Reiges	36-70	51.4	465	4
1946 E	Ernie Case	53-119	44.5	1,033	П
	Ernie Case	29-86	33.7	522	5
	Bob Waterfield Bob Andrews	55-136 22-90	40.4 24.4	901 353	9 2
	Bob Waterfield	57-140	40.7	1,095	12
1941 8	Bob Waterfield	49-130	37.7	828	3
	ackie Robinson	43-97	45.7	444	2
	Kenny Washington Kenny Washington	38-92 21-65	40.9 32.3	582 214	7 3
1937 H	Kenny Washington	34-72	47.2	495	3

## YEARLY INDIVIDUAL LEADERS

REC	EIVING (BASED ON RI				PLIN	TING				sco	RING	
Year	Player	Rec	Yds	TD	Year	Player	No	Yds	Avg	Year	Player	Pts
2011	Nelson Rosario	64	1,161	5	2011	leff Locke	64	2,838	44.3	2011	Derrick Coleman	66
2010	Taylor Embree	32	409	Ō	2010	Jeff Locke	64	2,934	45.8	2010	Kai Forbath	66
2009	Taylor Embree	45	608	2	2009	leff Locke	70	3,054	43.6	2009	Kai Forbath	108
2008	Terrence Austin	53	460	- I	2008	Aaron Perez	79	3,571	45.2	2008	Kai Forbath	78
2007	Brandon Breazell	51	810	4	2007	Aaron Perez	91	3,853	42.3	2007	Kai Forbath	105
2006	Chris Markey	35	261	0	2006	Aaron Perez	62	2,639	42.6	2006	Justin Medlock	113
2005	Marcedes Lewis	58	741	10	2005	Aaron Perez	54	2,157	39.9	2005	Maurice Drew	120
2004	Craig Bragg	36	483	4	2004	Chris Kluwe	61	2,647	43.4	2004	Justin Medlock	87
2003	Craig Bragg	73	1,065	5	2003	Chris Kluwe	91	3,908	42.9	2003 2002	Justin Medlock	68 60
2002	Craig Bragg	55	889	8	2002	Nate Fikse	71	2,975	41.9	2002	Tyler Ebell DeShaun Foster	78
2001 2000	Craig Bragg Fraddia Mitchall	29 77	408 1,494	2 9	2001 2000	Nate Fikse Nate Fikse	53 75	2,342 3,246	44.2 43.3	2001	DeShaun Foster	78
1999	Freddie Mitchell Freddie Mitchell	38	533	ó	1999	Nate Fikse	68	2,857	42.0	1999	Chris Griffith	64
1998	Danny Farmer	58	1,274	9	1998	Chris Sailer	57	2,336	41.0	1998	Chris Sailer	104
1997	Jim McElroy	47	988	10	1997	Chris Sailer	59	2,543	43.1	1997	Skip Hicks	156
1996	Danny Farmer	31	524	4	1996	Chris Sailer	66	2,743	41.6	1996	Skip Hicks	120
1995	Kevin Jordan	43	558	3	1995	Chris Sailer	59	2,498	42.3	1995	Karim Abdul-Jabbar	82
1994	Kevin Jordan	73	1,228	7	1994	Darren Schager	53	2,342	44.2	1994	Bjorn Merten	60
1993	J.J. Stokes	82	1,181	17	1993	Darren Schager	66	2,755	41.7	1993	J.J. Stokes	102
1992	J.J. Stokes	41	728	7	1992	Darren Schager	74	3,100	41.9	1992	Louis Perez	63
1991	Sean LaChapelle	73	1,056	11	1991	Darren Schager	27	1,065	39.4	1991 1990	Louis Perez Brad Daluiso	80 71
1990	Reggie Moore	40	643	3	1990	Courtney Keyler	51	2,044	40.1	1989	Alfredo Velasco	63
1989	Charles Arbuckle	33	309	1	1989	Kirk Maggio	45	2,036	45.2	1988	Alfredo Velasco	94
1988	Mike Farr	66	700	0	1988	Harold Barkate	35	1,477	42.2	1987	Alfredo Velasco	108
1987	Willie Anderson	48	903	6	1987	Harold Barkate	41	1,711	41.7	1986	Gaston Green	102
1986 1985	Willie Anderson Karl Dorrell	36 39	675 565	4	1986 1985	Harold Barkate Ted Henderson	52 48	2,204 1,824	42.4 38.0	1985	John Lee	105
1984	Mike Sherrard	43	729	4	1984	Kevin Buenafe	65	2,806	43.2	1984	John Lee	117
1983	Mike Sherrard	48	709	2	1983	Kevin Buenafe	37	1,559	42.1	1983	John Lee	81
1982	Cormac Carney	46	779	2	1982	Kevin Buenafe	59	2,401	40.7	1982	John Lee	87
1981	Cormac Carney	29	539	5	1981	Kevin Buenafe	71	3,000	42.3	1981	Norm Johnson	76
1980	Cormac Carney	33	581	Ĩ	1980	Matt McFarland	51	2,045	40.1	1980	Freeman McNeil	66
1979	, Tim Wrightman	22	321	2	1979	Matt McFarland	44	1,593	36.2	1979	Peter Boermeester	69
1978	Severn Reece	15	340	1	1978	Matt McFarland	80	3,130	39.1	1978	Peter Boermeester	75
1977	Homer Butler	25	584	4	1977	Frank Corral	27	995	36.9	1977	Frank Corral Theotis Brown	54 78
1976	Wally Henry	22	370	3	1976	Frank Corral	44	1,939	44.I	1975	John Sciarra	84
1975	Wally Henry	17	287	2	1975	John Sullivan	25	944	37.8	1974	Brett White	54
1974	Norm Andersen	27	480	3	1974	John Sullivan	33	1,264	38.3	1973	Kermit Johnson	96
1973	Norm Andersen	19	315	3	1973	Mike Fryer	22	891	40.5	1972	Efren Herrera	63
1972	Brad Lyman	13	211	3	1972	Bruce Barnes	48	2,080	43.3	1971	Efren Herrera	46
1971 1970	Terry Vernoy	21 43	281 595	1	1971 1970	Bruce Barnes Bruce Barnes	61 70	2,539 2,859	41.6 40.8	1970	Randy Tyler	40
1969	Rick Wilkes Gwen Cooper	38	734	9	1969	Zenon Andrusyshyn	47	1,978	42.1		Marv Kendricks	40
1968	Ron Copeland	21	372	3	1968	Zenon Andrusyshyn	55	2,318	42.1	1969	Greg Jones	60
	Mike Garratt	21	243	3	1967	Zenon Andrusyshyn	34	1,502	44.2	1968	Greg Jones	28
1967	Dave Nuttall	37	612	5	1966	Larry Cox	40	1,432	35.8	1967	Gary Beban	66
1966	Harold Busby	29	474	4	1965	Larry Cox	64	2,520	39.4	1966 1965	Gary Beban	64 84
1965	Kurt Altenberg	32	599	3	1964	Larry Cox	39	1,403	36.0	1963	Gary Beban Kurt Altenberg	36
1964	Kurt Altenberg	31	428	6	1963	Tom Bennett	31	1,179	38.0	1963	Byron Nelson	36
	Mike Haffner	31	515	I	1962	Tim Jackert	29	1,055	36.4	1962	Kermit Alexander	45
1963	Mel Profit	28	393	!	1961	Keith Jensen	47	1,763	37.5	1961	Bob Smith	85
1962		12	229		1960	Bill Kilmer	35	1,480	42.3	1960	Bill Kilmer	52
10/1	Kermit Alexander	12	178		1959	Bill Kilmer	27	1,128	41.8	1959	Ray Smith	36
1961 1960	Kermit Alexander Marv Luster	14 17	297 250		1958 1957	Kirk Wilson Kirk Wilson	16 31	652 1,301	40.7 42.0	1958	Dick Wallen	18
1959	Mary Luster Mary Luster	22	366	5	1956	Kirk Wilson	30	1,301	42.0	1957	Don Long	48
1958	Dick Wallen	19	211	3	1955	Ronnie Knox	23	942	41.0	1956	Don Long	19
1957	Dick Wallen	20	303	3	1954	Bob Heydenfeldt	26	1,038	39.9	1055	Kirk Wilson	19 69
1956	Dick Wallen	23	308	2	1953	Paul Cameron	37	1,512	40.9	1955 1954	Sam Brown Bob Davenport	66
1955	Chuck Holoway	10	184	3	1952	Bob Heydenfeldt	47	1,877	40.0	1953	Paul Cameron	78
	Pete O'Garro	10	66	Í Í	1951	Bob Moore	52	2,097	40.3	1952	Pete Dailey	36
1954	Rommie Loudd	13	157	4	1950	Bob Moore	63	2,584	41.2	1951	Paul Cameron	30
1953	Bill Stits	9	208	6	1949	Hal Braly	22	893	40.5	1950	Ted Narleski	36
1952	Ike Jones	25	270	5	1948	Art Steffen	17	779	45.8	1949	Bob Wilkinson	60
1951	Ernie Stockert	30	360	4	1947	Ben Reiges	42	1,568	37.3	1948	Bob Watson	27
1950	Ernie Stockert	20	236	4	1946	Ben Reiges	25	944	37.8	1947	Johnny Roesch	24
1949	Bob Wilkinson	27	556	10	1945	Jack Porter	39	1,373	35.2		Bill Clements	24
1948	Bill Clements	16	332		1944	Bob Waterfield	60	2,537	42.3	1946	Ernie Johnson	42
1947	Bill Clements	13	300	4	1943	Don Malmberg	69	2,419	35.1	1945	Cal Rossi	30
1946	Burr Baldwin	18	374	3	1942	Bob Waterfield	74 49	2,809	38.0	1944	Johnny Roesch	54
1945 1944	Gene Rowland	8 12	226 254	3 2	1941 1940	Bob Waterfield	49 28	1,857	37.9 40.8	1943	Jack Boyd	18
1944	Johnny Roesch Dave Brown	12	254 302	2	1940	Noah Curti Izzy Cantor	28 21	1,143 768	40.8 36.6	1942	Ken Snelling	45
1943	Milt Smith	19	302	3	1939	Bill Overlin	36	1,217	36.6	1941	Leo Cantor Claranco Mackov	18
1941	Milt Smith	15	340	0	1937	Walt Schell	23	864	37.5		Clarence Mackey George Phillips	18 18
1940	Milt Smith	19	328	2	1936	Fred Funk	69	2,606	37.8		Ken Snelling	18
1939	Woody Strode	15	218	na	1935	Fred Funk	67	2,618	39.1	1940	Jackie Robinson	36
1938	Woody Strode	7	73	na				_,•.•		1939	Kenny Washington	30
										1938	Kenny Washington	60

## **ARE YOU FAN ENOUGH?**

# THE OFFICIAL ONLINE HOME OF UCLA ATHLETICS





LATEST NEWS GAMETRACKER BID ON AUCTIONS LIVE GAME AUDIO & VIDEO BUY TICKETS SCORES & SCHEDULES ON-DEMAND HIGHLIGHTS SHOP BLOGS

## **UCLA IN THE NFL**

UCLA annually ranks among the top schools in terms of producing players for the National Football League. Troy Aikman, Carnell Lake, J.J. Stokes, Roman Phifer, Jonathan Ogden and Donnie Edwards are just a few of the Bruin stars who have enjoyed successful careers in the NFL.

Here is the list of Bruins on 2012 pre-season NFL rosters (as of 7/1/12):

#### ARIZONA CARDINALS David Carter, DT

BALTIMORE RAVENS Brendon Ayanbadejo, LB

CAROLINA PANTHERS Nate Chandler, DL Justin Medlock, PK Nelson Rosario, WR

#### CHICAGO BEARS Kahlil Bell, RB Brian Price, DL

CINCINNATI BENGALS Tony Dye, S

CLEVELAND BROWNS Christian Yount, LS

DALLAS COWBOYS Kenyon Coleman, DL

DENVER BRONCOS Rahim Moore, S Matt Willis, WR

INDIANAPOLIS COLTS Justin Hickman, DL

#### JACKSONVILLE JAGUARS

Kyle Bosworth, LB Maurice Jones-Drew, RB Marcedes Lewis, TE

#### **MINNESOTA VIKINGS**

Derrick Coleman, RB Chris Kluwe, P



NEW ENGLAND PATRIOTS Matthew Slater, WR/KR

**NEW YORK GIANTS** Chris Horton, S


**ST. LOUIS RAMS** Cory Harkey, TE


SAN DIEGO CHARGERS Taylor Embree, WR Mike Harris, OL

#### TAMPA BAY BUCCANEERS Kai Forbath, PK

**TENNESSEE TITANS** Akeem Ayers, LB Dave Ball, DE Alterraun Verner, CB

WASHINGTON REDSKINS Terrence Austin, WR/KR Logan Paulsen, TE






## **UCLA IN THE NFL**

## **BRUINS IN THE SUPER BOWL**

- 1969 Baltimore Colts: Don Shinnick, LB
- 1972 Miami Dolphins: John Richardson, DL
- 1973 Washington Redskins: Bill Kilmer, QB 1975 — Pittsburgh Steelers: Jimmy Allen, DB
- Minnesota Vikings: Fred McNeill, LB
- 1976 **Dallas Cowboys:** Cal Peterson, LB; Bruce Walton, OT
- Pittsburgh Steelers: Jimmy Allen, DB 1977 — Oakland Raiders: Dave Dalby, C
- Minnesota Vikings: Fred McNeill, LB 1978 — Dallas Cowboys: Efren Herrera, PK
- 1980 Los Angeles Rams: Wendell Tyler, RB; Frank
- Corral, PK 1981 — Oakland Raiders: Dave Dalby, C; Bruce Davis, OT
- Philadelphia Eagles: Wally Henry, FL; Jerry Robinson, LB; John Sciarra, DB 1982 — San Francisco 49ers: Randy Cross, OG
- Cincinnati Bengals: Max Montoya, OG
- 1983 Washington Redskins: Rick Walker, TE 1984 — Washington Redskins: Rick Walker, TE
- Los Angeles Raiders: Dave Dalby, C; Bruce Davis, OT; Dokie Williams, FL



\*Photo courtesy Michael Fabus

- 1985 San Francisco 49ers: Randy Cross, OG; Manu Tuiasosopo, DT; Wendell Tyler, RB
- 1986 Chicago Bears: Tim Wrightman, TE New England Patriots: Tom Ramsey, QB
- 1987 New York Giants: Herb Welch, DB
- 1988 Washington Redskins: Jay Schroeder, QB Denver Broncos: Larry Lee, OG
- 1989 San Francisco 49ers: Randy Cross, C Cincinnati Bengals: Max Montoya, OG
- 1990 San Francisco 49ers: Steve Bono, QB; Mike Sherrard, WR
- Denver Broncos: Michael Young, WR 1991 — Buffalo Bills: Mike Lodish, NT; Marvcus Patton,
- OLB 1992 — **Buffalo Bills:** Brad Daluiso, PK; Mike Lodish,
- NT; Marvcus Patton, OLB
- 1993 Dallas Cowboys: James Washington, FS;Troy Aikman, QB; Frank Cornish, C; Ken Norton, LB; Derek Tennell, TE Buffalo Bills: Marvcus Patton, OLB; Matt

Darby, SS; Mike Lodish, NT

- 1994 Dallas Cowboys: James Washington, FS; Troy Aikman,QB; Frank Cornish,C; Ken Norton, LB Buffalo Bills: Marvcus Patton, OLB; Matt Darby, SS; Mike Lodish, NT
- 1995 San Francisco 49ers: Ken Norton, ILB San Diego Chargers: Vaughn Parker, OG
- 1996 Dallas Cowboys: Troy Aikman, QB Pittsburgh Steelers: Norm Johnson, PK; Carnell Lake, S
- 1997 New England Patriots: David Richards, OL
- 1998 Denver Broncos: Mike Lodish, DL Green Bay Packers: Steve Bono, QB
- 1999 Denver Broncos: Mike Lodish, DL
- 2001 New York Giants: Brad Daluiso, PK; Craig Walendy, FB; Shaun Williams, S Baltimore Ravens: Jonathan Ogden, OT
- 2002 **New England Patriots:** Roman Phifer, LB
- 2003 Tampa Bay Buccaneers: Ryan Nece, LB Oakland Raiders: Kenyon Coleman, DL
- 2004 Carolina Panthers: DeShaun Foster, RB; Ricky Manning Jr., CB; Mike Seidman, TE (inj) New England Patriots: Roman Phifer, LB; J.J. Stokes, WR




- 2005 Philadelphia Eagles: Freddie Mitchell,WR; Matt Ware, CB
- New England Patriots: Roman Phifer, LB
   2006 Pittsburgh Steelers: Travis Kirschke, DL; Tommy Maddox, QB
- 2007 Chicago Bears: Ricky Manning Jr., CB;Brendon Ayanbadejo, LB
  - Indianapolis Colts: Bryan Fletcher, TE
- 2009 Pittsburgh Steelers: Travis Kirschke, DL; Bruce Davis, LB Arizona Cardinals: Matt Ware, S; Dennis
- Keyes, S (PS) 2010 — **New Orleans Saints:** Rodney Leisle, DL
- (IR) 2011 — Green Bay Packers: Brandon Chillar, LB
- (IR); Spencer Havner, LB (IR) 2012 — New England Patriots: Matthew SlaterWR,
- KR; Bret Lockett, DB (IR)

## UCLA'S FIRST-ROUND NFL DRAFT CHOICES

- 1946 Cal Rossi, Washington (No. 9)\*
- 1947 Cal Rossi, Washington (No. 4)
- Ernie Case, Green Bay (No. 6)
- 1953 Donn Moomaw, Los Ángeles (No. 9)
- 1961 Jimmy Johnson, San Francisco (No. 6) Bill Kilmer, San Francisco (No. 11)
- 1963 Kermit Alexander, San Francisco (No. 8) Kermit Alexander, Denver (No. 5)\*\*
- 1967 Mel Farr, Detroit (No. 7)
- 1974 Bill Sandifer, San Francisco (No. 10) Fred McNeill, Minnesota (No. 17)
- 1979 Manu Tuiasosopo, Seattle (No. 18) Jerry Robinson, Philadelphia (No. 21)
- 1981 Freeman McNeil, New York Jets (No. 3) Kenny Easley, Seattle (No. 4)
- 1982 Luis Sharpe, St. Louis (No. 16)
- 1984 Don Rogers, Cleveland (No. 18)
- 1986 Mike Sherrard, Dallas (No. 18)
- 1988 Gaston Green, L.A. Rams (No. 14)

- 1989 Troy Aikman, Dallas (No. 1)
- 1991 Eric Turner, Cleveland (No. 2)
- 1992 Tommy Maddox, Denver (No. 25)
- 1994 Jamir Miller, Arizona (No. 10)
- 1995 J.J. Stokes, San Francisco (No. 10)
- 1996 Jonathan Ogden, Baltimore (No. 4)
- 1998 Shaun Williams, New York (No. 24)
- 1999 Cade McNown, Chicago (No. 12)
- 2001 Freddie Mitchell, Philadelphia (No. 25)
- 2002 Robert Thomas, St. Louis (No. 31)
- 2006 Marcedes Lewis, Jacksonville (No. 28)

\*Lost choice due to ineligibility \*\*Member of AFL at time of draft



## **UCLA'S ALL-TIME PROFRESSIONAL ROSTER**

Name	Pos	Years in Pro Football	
Abdul-Jabbar, Karim	TB	96-99 Miami, 99 Cleveland, 00 Indianapolis	
Adams, John	E-FB	59-62 Chicago, 63 Los Angeles	
Adams, Tom Aikman, Troy	E	56-57 Ottawa (CFL) 89-00 Dallas	
Ale, Arnold	QB LB	93 Seattle (Dev.), 94 Kansas City, 96 Scottish	
7 40, 7 4 11014	20	Claymores (WL), 96 San Diego	
Alexander, Kermit	DB	63-69 San Francisco, 70-71 Los Angeles, 72-	
		73 Philadelphia	
Allen, Jimmy	DB	74-77 Pittsburgh, 78-81 Detroit	
Anderson, Avery	WR	96 (IR) Indianapolis	
Anderson, Marques	DB	02-03 Green Bay, 04 Oakland, 05 Denver, 05 San Francisco	
Anderson, Willie	WR	88-94 Los Angeles (Rams), 95 Indianapolis,	
Anderson, vvinie	***	96 Washington, 97 Denver	
Andrusyshyn, Zenon	P-PK	71-77 Toronto (CFL), 78 Kansas City, 79	
		Hamilton (CFL), 80-82 Toronto	
		(CFL), 83-85 Tampa Bay (USFL)	
Anthony, Corwin	TE	91 Los Angeles (Rams) Dev., 91-92 New	
Auburlde Chaules	TE	York (Jets) Dev.	
Arbuckle, Charles	TE	90 New Orleans (IR), 91 San Diego Dev., 92-95 Indianapolis	
Armstrong, Bill	OG	43 Brooklyn	
Armstrong, Levi	DB	78 New York (Jets)	
Atkins, Larry	S	99-02 Kansas Čity, 03 Oakland	
Austin, Randy	TE	91 Atlanta Dev.	
Austin, Terrence	WR	10-11 Washington	
Ayanbadejo, Brendon	LB	00 Winnipeg (CFL), 01 Amsterdam (NFL	
		Europe), 02 British Columbia,	
		Toronto (CFL), 03-04 Miami, 05- 07 Chicago, 08-11 Baltimore	
Ayers, Akeem	LB	I I Tennessee	
Baldwin, Burr	OE/DE	47-49 Los Angeles (AAFC)	
Ball, Dave	DE	04 San Diego, 05 San Diego, 05-06 New	
		York Jets, 08-11 Tennessee	
Ball, Eric	RB	89-94 Cincinnati, 95 Oakland	
Ballou, Mike Barnes, Bruce	LB PK	70 Boston 73-74 New England	
Baska, Rick	LB	76-77 Denver	
Bates, Patrick	DB	93-94 Los Angeles, 96 Atlanta	
Beban, Gary	QB/HB/WR	68-69 Washington	
Bell, Jason	DB	01 Dallas, 02-05 Houston, 06 NY Giants	
Bell, Kahlil	RB	09-11 Chicago	
Bennett, Drew	WR	01-06Tennessee, 07-08 St. Louis	
Bennett, Tommy Bergey, Bruce	DB DE	96-00 Arizona, 01 Detroit 71 Kansas City, 72-73 Toronto (CFL)	
Bergmann, Paul	TE	84 Jacksonville (USFL), 85 Oakland (USFL),	
		86 Kansas City	
Blanton, Ed	OL	06 New York Jets (PS)	
Bono, Steve	QB	85-86 Minn., 87-88 Pitts., 89-93 San Fran.,	
		94-96 Kansas City, 97 Green Bay,	
Boschetti, Ryan	DL	98 St. Louis, 99 Carolina 04-08 Washington	
Bosworth, Korey	DE	10 Detroit (IR)	
Bosworth, Kyle	LB	10-11 Jacksonville (IR)	1
Boyd, Brent	C/OG	80-86 Minnesota	
Boyd, Verdi	OG	36 Brooklyn	
Bragg, Craig	WR	05 Green Bay, 05 New York, 05 Chicago,	
Bright, James	DB	06 Amsterdam (NFLE) 74 Southern California (WFL)	1
Brown, Keith	RB	00 Denver (PS)	
Brown, Kevin	DT	08 Seattle (PS)	
Brown, Theotis	RB	79-81 St. Louis, 81-83 Seattle, 83-84 Kansas City	1
Burks, Ray	LB	77 Kansas City	
Butler, Homer	SE	78 Dallas, 78-79 Saskatchewan (CFL)	
Cameron, Paul Cantor, Leo	DB DB/HB/FB	54 Pittsburgh, 56-58 British Columbia (CFL) 42 New York (Giants), 45 Chicago (Cardinals)	
Carney, Cormac	WR	84-85 Memphis (USFL)	
Carter, David	DL	I I Arizona	
Case, Ernie	DB/QB	47 Baltimore	
Cassel, Marcus	СВ	06 Carolina (PS/IR)	
Cephous, Frank	RB	84 New York (Giants)	
Chaffin, Jeff Chalenski, Mike	DT DT	85 San Antonio (USFL) 93-95 Philadelphia (94 IR), 96 New York	
Chalenski, mike		(Jets), 97 Miami, 98 Detroit	
Champhana Bill	OT/OG	48-49 New York Yankees, 51 Montreal (CFL)	
Chambers, Bill			1
Chillar, Brandon	LB TE	04-07 St. Louis, 08-010 Green Bay 72 Buffalo	

Nama	Rec	Years in Pro Football
Name	Pos OG	
Clark, Eugene Clark, Matthew	DB	77-78 Toronto (CFL) 00 Cologne (NFLE)
Cobbs, Anthony	DB	97 New Orleans (Dev.), 98 Frankfurt, 00
, ,		Frankfurt (NFL Europe)
Coffman, Ricky	WR	82 Los Angeles (Rams), 85 San Antonio (USFL)
Coleman, Kenyon	DL	02 Oakland, 03-06 Dallas, 07-08 NY (Jets),
<b>C C</b>	\A/D	09-10 Cleveland, 11 Dallas
Cooper, Gwen	WR WR	70 Ottawa (CFL)
Copeland, Ron Coppens, Gus	OT	69 Chicago 78 Los Angeles, 79 New York (Giants), 83-
Coppens, Cus	01	84 Los Angeles (USFL)
Cornish, Frank	С	90-91 San Diego, 92-93 Dallas, 94 Min-
		nesota, 94 Dallas, 95 Jacksonville,
		95 Philadelphia
Corral, Frank	PK	78-81 Los Angeles, 83 Chicago (USFL), 84
Craig Paco	WR	Arizona (USFL) 88 Detroit, 91 Sacramento (WL)
Craig, Paco Crecion, Gabe	TE	03 Barcelona (NFL Europe), 04 San Francisco
Cross, Randy	C/OG	76-88 San Francisco
Cureton, Hardiman	OG	56 Toronto (CFL), 57-59 Ottawa (CFL),
		60-64 Hamilton (CFL)
Curran, Willie	WR	82-84 Atlanta
Dalby, Dave	C	72-85 Los Angeles (Raiders)
Daluiso, Brad	PK	91 Atlanta, 91 Buffalo, 92 Denver, 93-00 New York (Giants), 01 Oakland
Darby, Matt	SS	92-95 Buffalo, 96-97 Arizona
Davenport, Bob	FB	56 Winnipeg (CFL)
Davis, Bruce	OT	79-87 Los Angeles (Raiders), 87-89 Houston
Davis, Bruce	LB	08 Pittsburgh, 09 New England (PS), 10 San
		Francisco (PS), 10 Oakland, 11
5		Oakland, San Francisco (PS)
Davis, Milt	DB	54 Detroit, 57-60 Baltimore
Dial, Alan Dufour, Dan	DB C	89 Philadelphia 83-84 Atlanta
Durden, Mike	DB	84 Edmonton (CFL)
Easley, Kenny	S	81-87 Seattle
Eatman, Irv	OT	83-84 Philadelphia (USFL), 85 Baltimore
		(USFL), 86-90 Kansas City, 91-92
		New York (Jets), 93 Los Angeles
Eals Kaith	00	(Rams), 94 Atlanta, 95-96 Houston
Eck, Keith Edwards, Donnie	OG LB	78 Washington, 79 New York (Giants) 96-01, 07 Kansas City, 02-06 San Diego, 07-
Edwards, Donnie	LD	08 Kansas City
Elias, Lou	DB	58 Hamilton (CFL), 58 Toronto (CFL), 59
		Saskatchewan (CFL)
Ellena, Jack	OG/LB	55-56 Los Angeles, 57 Toronto (CFL)
Ellis, Allan	DB	73-77, 79-80 Chicago, 81 San Diego
Emanuel, Ben		05 Carolina, 05 San Francisco, 06 Cleveland 94-97 Atlanta, 99-98 Tampa, 00 Miami, 01
Emanuel, Bert	WR	Detroit, 01 New England
Farmer, Danny	WR	00-02 Cincinnati
Farmer, George	WR	70-75 Chicago, 75 Detroit
Farr, Mel, Sr.	HB	67-73 Detroit
Farr, Mel, Jr.	FB	89 Los Angeles (Rams), 91 Sacramento (WL)
Farr, Mike	WR	90-92 Detroit, 93 New England (inj.)
Farris, Kris		99 Pittsburgh (IR), 01 Buffalo, 02 Atlanta 48-56 Los Angeles
Fears, Tom Fenenbock, Chuck	OE/DB TB/HB/WB	43-45 Detroit, 46-48 Los Angeles (Dons), 48
Tenenboek, endek	10/110/110	Chicago (Rockets), 50 Calgary (CFL)
Ferrell, Bobby	FB/HB	76-80 San Francisco
Finlay, Jack	OG/LB	47-51 Los Angeles
Flanagan, Mike	С	96-97 (IR) Green Bay, 98-05 Green Bay,
	TE	06-07 Houston
Fletcher, Bryan	TE	02 Chicago (PS), 03 Berlin (NFL Europe), 04-07 Indianapolis
Kai Forbath	PK	I I Dallas (IR)
Foster, DeShaun	ТВ	02 Carolina (IR), 03-07 Carolina, 08 San
,		Francisco
Francisco, Kent	OT	66 Edmonton (CFL), 66-67 Toronto (CFL)
Frazier, Cliff	DT	77 Kansas City
Gaines, Gene	DB	61 Montreal (CFL), 62-69 Ottawa (CFL), 70-
Galigher Ed	DT/DE	76 Montreal (CFL) 72-76 New York (lets) 77-78 San Francisco
Galigher, Ed Geddes, Bob	LB	72-76 New York (Jets), 77 -78 San Francisco 72 Denver, 73-75 New England
Goebel, Joe	C	87 San Diego
Goodman, Brian	OG	73-74 Houston, 75 Denver
Goodwin, Marvin	SS	94 Philadelphia, 96 Barcelona (WL),
		96 Scottish WLAF

## **UCLA'S ALL-TIME PROFRESSIONAL ROSTER**

Name	Pos	Years in Pro Football	Name	Pos	Years in Pro Football
Grant, Wes	DE/DT	71 Buffalo, 71 Cleveland, 71 San Diego,	Lodish, Mike	NT	90-94 Buffalo, 95-00 Denver
		72 Cleveland, 72 Montreal (CFL),	Long, Bob	LB/DE	55-59 Detroit, 60-61 Los Angeles, 62 Dallas
		73 Houston	Loudd, Rommie	LB	56 British Columbia (CFL), 60 Los Angeles,
Grau, Jeff	LS	02 Dallas, 03 Miami			60 San Diego, 61-62 Boston
Gray, Carlton	DB	93-96 Seattle, 97 Indianapolis, 98 New York	Love, Duval	OG	85-91 LA (Rams), 92-94 Pitts., 95-96 Arizona
		Giants, 99-00 Kansas City	Luster, Marv	E	61-64 Montreal (CFL), 64-72 Toronto
Green, Gaston	RB	88-90 LA (Rams), 91-92 Denver, 93 LA (Raid-		-	(CFL), 73-74 Montreal (CFL)
	<b>C</b> D	ers), 96 London Monachs (WL)	Lyman, Del	Т	41 Green Bay, 44 Cleveland
Greenwood, Carl	CB	95-96 New York (Jets)	Lynn, Johnny	DB	79-86 New York (Jets)
Grieb, Mike	TE CB	00 Amsterdam (NFL Europe)	Maddox, Tommy	QB	92-93 Denver, 94 LA (Rams), 95 New York (Giants), 01-05 Pittsburgh
Guidry, Paul Haffner, Mike	WR	97 Baltimore 68-70 Denver, 71 Cincinnati	Maggia Kirk	Р	91-92 Birmingham (WL)
Hansen, Howie	HB	51 Edmonton (CFL)	Maggio, Kirk Manning  r., Ricky	CB	03-05 Carolina, 06-07 Chicago, 08 St. Louis
Havner, Spencer	TE/LB	06-07 Green Bay (PS), 08-10 Green Bay, 10	Manumaleuga, Frank	LB	79-81 Kansas
riaviter, spericer	TL/LD	Detroit	Matheny, Jim	C	57 Toronto (CFL)
Henderson, Othello	DB	93-94 New Orleans	Mathews, Ned	В	40-43 Detroit
Henley, Darryl	CB	89-94 Los Angeles (Rams)	McAlister, James	HB	74 Southern California (WFL), 75-76 Phila-
Henry, Wally	WR	77-82 Philadelphia, 83 Arizona (USFL)	· · · · <b>, j</b> . · · ·		delphia, 78 New England
Herman, John	DB	56 New York (Giants), 56 Baltimore	McBride, Tod	DB	99-02 Green Bay, 03 Atlanta (IR), 04 Seattle,
Herrera, Efren	PK	74-78 Dallas, 79-81 Seattle, 82 Buffalo, 84			04 St. Louis
		Oklahoma (USFL)	McChesney, Bob	OE/DE	36 Boston, 36-42 Washington
Heydenfeldt, Bob	E/P	55 Edmonton (CFL)	McDougall, Gerry	FB	57-61 Hamilton (CFL), 62 Toronto (CFL), 62-
Hicks, Skip	RB	98-00 Washington, 01 Tennessee, 02 Carolina			64 San Diego, 66 Hamilton (CFL),
Holloway, Chuck	HB	58 Calgary (CFL)			67 Edmonton (CFL), 68 San Diego
Horton, Chris	S	08-10 Washington	McElroy, Jim	WR	99 Berlin (NFL Europe)
Horton, Myke	OG	75 Toronto (CFL), 79-80 Calgary (CFL), 83 Wash-	McKinnely, Phil	OT/TE	76-80 Atlanta, 81 LA, 82 Chicago, 84 Memphis
		ington (USFL), 84 Memphis (USFL)		_	(USFL), 85 Birmingham (USFL)
Hosea, Bobby	DB	79 Montreal (CFL), 80-81 Saskatchewan (CFL),	McLaughlin, Leon	С	51-55 Los Angeles
	50	83 LA (USFL), 84 Jacksonville (USFL)	McNeil, Freeman	RB	81-92 New York (Jets)
leremia-Stansbury, Ed		02 Houston	McNeill, Fred	LB	74-85 Minnesota
Isaia, Sale	OG	96 Baltimore, 97-98 Baltimore IR, 99	McNown, Cade	QB	99-00 Chicago, 01 Miami, 02 San Fran. (IR)
		Oakland IR, 00 Frankfurt (NFL	Medlock, Justin	PK OT	07 Kansas City 48 49 San Empired, 52 53 Calgary (CEL)
Jackson, Billy Don	LB	Europe), 00 New England 83 Boston (USFL)	Mike, Bob Miller, Chuckie	DB	48-49 San Francisco, 52-53 Calgary (CFL)
Jackson, Billy Don Jenkins, Robert (Cox)		87-93 Los Angeles (Rams), 94 Los Angeles	Miller, Jamir	OLB	88 Indianapolis 94-98 Arizona, 99-01 Cleveland, 02 Cleve. (IR)
Jenkins, Robert (COX)		(Raiders), 95-96 Oakland	Miller, Scott	WR	91-96 Miami
Jenson, Roy	G	51-55 Calgary (CFL), 56-57 Brit. Columbia (CFL)	Mitchell, Freddie	WR	01-04 Philadelphia
Johnson, Jim	DB/FL	61-76 San Francisco	Mitchell, Hal	OT/OG	52 New York (Giants)
Johnson, Kermit	HB	74 Southern California (WFL), 75-76 San	Mohl, Curt	OT	81 Oakland
johnson, recrime	110	Francisco	Montgomery, Blanchard		83-85 San Francisco, 85 Buffalo
Johnson, Mitch	OT/OG	65 Dallas, 66-68, 72 Washington	Montoya, Max	OT	79-89 Cincinnati, 90-94 LA (Raiders)
Johnson, Norm	PK	82-90 Seattle, 91-94 Atlanta, 95-98 Pitts-	Moomaw, Donn	LB	53 Toronto (CFL), 55 Ottawa (CFL)
		burgh, 99 Philadelphia	Moore, Rahim	DB	11 Denver
Jones, Brian	LB	91 Indiana, 95-98 New Orleans	Moore, Reggie	WR	91-92 New York (Jets) Dev.
Jones, Greg	HB	70-71 Buffalo	Moore, Reynaud	DB	71 New Orleans
Jones, Jimmie	HB	74 Detroit, 76 Hamilton (CFL)	Morgan, Karl	NG	83-84 Saskatchewan (CFL), 84-86 Tampa Bay,
Jones-Drew, Maurice		06-11 Jacksonville			86 Houston
Jordan, Kevin	WR	96 Arizona, 96 Cincinnati	Morton, Dave	DT	78 Los Angeles
Keeble, Joe		3 37 Cleveland	Moss, Martin	DT	82-85 Detroit
Keeton, Rocen	LB	92 Orlando (WL)	Myers, Jack	FB/LB	48-50 Philadelphia, 52 Los Angeles
Kendall, Chuck	DB	60 Houston	Nagel, Ray	QB	53 Chicago
Kendricks, Marv	E	73 Toronto (CFL)	Nece, Ryan	LB	02 Tampa Bay (IR), 03-07 Tampa Bay, 08 Detroit
Keyes, Dennis	S	08 Arizona (PS)	Nelson, Kevin	RB	84-85 Los Angeles (USFL)
Kezirian, Ed Kilmer, Bill	OT QB	74-75 Southern California (WFL) 61-62 San Francisco, 64-66 San Fran., 67-70	Neufeld, Ryan	FB/TE	99 Dallas, 00 Rhein (NFL Europe), 00 Miami (PS), 00 Jacksonville, 03-07 Buffalo
NIIIICI, DIII	QD	New Orleans, 71-78 Washington	Neuheisel, Rick	QB	84-85 San Antonio (USFL), 87 San Diego, 87
Kirschke, Travis	DL	97-02 Detroit, 03 San Fran., 04-09 Pittsburgh	recurcisci, mick	<b>~</b> -	Tampa Bay
Kluwe, Chris	P	05-11 Minnesota	Nevadomsky, Jason	LB	99 Amsterdam (NFL Europe)
Knox, Ronnie	QB	56 Calgary (CFL), 56 Hamilton (CFL), 57	Norrie, David	QB	87 New York (Jets)
. ,		Chicago, 58-59 Toronto (CFL)	Norris, Trusse	ÕE	60 Los Angeles
Kocher, Ken	DT	02 New England	Norton, Ken	LB	88-93 Dallas, 94-00 San Francisco
Kuehn, Art	С	75 Southern California (WFL), 76-83 Seattle, 83	Novitsky, Craig	OG	94-96 New Orleans
		New Eng. 84-85, Memphis (USFL)	O'Garro, Pete	E	57-59 Toronto (CFL), 62 Toronto (CFL)
Kurrasch, Roy	OE/DE	47 New York (Yankees), 48 Pittsburgh	Ogden, Jonathan	OG/T	96-07 Baltimore
Kuykendall, Fulton	LB	75-84 Atlanta, 85 San Francisco	Oesterling, Tim	OT	72 Saskatchewan (CFL)
LaChapelle, Sean	WR	93 LA (Rams), 96 Scottish Claymores (WL),	Oglesby, Paul	DT	60 Oakland
		96 Kansas City, 97 Kansas City IR	Olsen, Carl	OT	42 Chicago
Lake, Carnell	SS	89-98 Pittsburgh, 99 Jacksonville, 00 Jack-	Olson, Drew	QB	06 Baltimore (PS), 07 Carolina, 07 San Fran.
	CP	sonville (IR), 01 Baltimore	Otey, Dave	C	83 Arizona (USFL), 84 Jacksonville (USFL)
Lambert, Dion	CB	92-93 New England, 94-95 Seattle	Overhauser, Chad	ОТ	98-99 Chicago, 00 Seattle, 01 Atlanta (PR),
Lee, John	PK	86 St. Louis	Owens law	DD	02 Houston
Lee, Larry	OG	81-85 Detroit, 85-86 Miami, 87-88 Denver	Owens, James	RB	79 San Francisco, 81-84 Tampa Bay
Leisle, Rodney	DT	04-06 New Orleans, 08 NY Giants (IR), 09 New Orleans	Pace, Gayle Page, Jarrad	C S	52 Edmonton (CFL) 06-09 Kansas City, 10 New England, 11 Phila.
Lewis, Marcedes	TE	06-11 Jacksonville	Page, Jarrad Palmer, Steve	S C	56 British Columbia (CFL)
Livingston, Cliff	LB/DE	54-61 NY (Giants), 62 Minn., 63-65 Los Angeles	Parker, Vaughn	OG	94-03 San Diego, 04 Washington
Lockett, Bret	S	09 New England, 10-11 New England (IR)	Patton, Marveus	OLB	90-94 Buffalo, 95-98 Washington, 99-02
					Kansas City

## **UCLA'S ALL-TIME PROFRESSIONAL ROSTER**

Name	Pos	Years in Pro Football	Name	Pos	Years in Pro Football
Paul, Don	LB/C	48-55 Los Angeles	Sullivan, Tom	DB	83-85 Denver (USFL)
Paulsen, Logan	TE	10-11 Washington	Tautolo, John	OG	81 New England, 82-83 New York (Giants),
Pederson, Don	TE	78 Los Angeles			85 Portland (USFL)
Penaranda, Jairo	RB	81 LA (Rams), 83 Oakland (USFL), 84 Mem-	Tautolo, Terry	LB	76-79 Philadelphia, 80-81 San Francisco, 81-
-		phis (USFL), 85 Philadelphia			82 Detroit, 83 Miami, 84 Detroit
Pentecost, John	OG	65 Ottawa (CFL), 67 Minnesota, 68-69 Win-	Taylor, Tommy	LB	87 Los Angeles (Rams)
		nipeg (CFL)	Tennell, Derek	TE	87, 89 Cleveland, 91 Lions, 92 Minnesota, 92
Perry, Tab	WR	05-07 Cincinnati, 08 Miami (IR)			Dallas, 93 Minnesota
Peters, Doug	HB	56 British Columbia (CFL)	Tenningkeit, Tim	DT	79 Saskatchewan (CFL)
Peterson, Cal	LB	74-75 Dallas, 76 Tampa Bay, 79-81 Kansas	Thomas, Robert	LB	02-04 St. Louis, 05 Green Bay, 06-08 Oakland
		City, 82-83 Los Angeles (Raiders)	Thompson, Harry	OG/DL/LB	50-54 Los Angeles, 55 Chicago
Phifer, Roman	LB	91-94 Los Angeles (Rams), 95-98 St. Louis,	Townsell, Jojo	FL	83-85 Los Angeles (USFL), 85-90 NY (Jets)
		99-00 NY (Jets), 01-04 New	Toy, Maury	RB	92 Pittsburgh (Dev.)
		England, 05 NY (Giants)	Tuiasosopo, Manu	DT	79-83 Seattle, 84-86 San Francisco
Pifferini, Bob	LB	72-75 Chicago, 77 Los Angeles	Turner, Eric	FS	91-95 Cleveland, 96 Baltimore, 97-99 Oakland
Pitts, Ron	DB	85-87 Buffalo, 88-90 Green Bay	Turner, Jimmy	DB	83-86 Cincinnati, 86-87 Atlanta
Potter, Ken	PK	85 Portland (USFL)	Turner, Marcus	CB	89-91 Phoenix, 92-94 NY (Jets), 95 Green Bay
Price, Brian	DT	10-11 Tampa Bay	Tyler, Wendell	HB	77-82 LA (Rams), 83-86 San Francisco
Price, Dennis	DB	88-90 LA (Raiders), 90-92 New York (Jets)	Verner, Alterraun	CB	10-11 Tennessee
Primus, James	RB	88-89 Atlanta	Vieira, Steven	OL	05 Cincinnati
Profit, Mel	E	66-71 Toronto (CFL)	Villanueva, Primo	QB	55-58 British Columbia (CFL)
Ramsey, Tom	QB	83-84 LA (USFL), 84 Oakland (USFL), 84-88	Von Sonn, Andy	LB	64 Los Angeles
<b>D</b> 14		New England, 89 Indianapolis	Wahler, Jim	DT	89-92 Phoenix, 92-93 Washington
Reese, Marcus	LB	03 San Francisco (PS), 03 Chicago (PS), 04-	Walen, Mark	DT	87-89 Dallas
	OT	05 Chicago	Walendy, Craig	FB	00 New York (Giants)
Richards, David	OT	88-92 San Diego, 93 Detroit, 94-96 Atlanta,	Walker, Bruce	NT	94-95 New England, 97 Frankfurt (NFL Europe)
Diskandaran Dak		96 New England	Walker, Rick	TE	77-79 Cincinnati, 80-85 Washington 73-75 Dallas
Richardson, Bob	DB DT	66 Denver, 67-68 Hamilton (CFL)	Walton, Bruce	OT/OG/C	
Richardson, John	WR	67-71 Miami, 72-73 St. Louis	Ward, Phillip	OLB	97 Indianapolis IR, 98 St. Louis, 99 Berlin (NFL
Richardson, Paul	LB	93 Philadelphia 81-86 Houston, 87 Pittsburgh	Ware, Matt	DB	Europe), 00 New Orleans (PS) 04-05 Philadelphia, 06-10 Arizona
Riley, Avon	LB		,	DB	
Robinson, Jerry	DB	79-84 Philadelphia, 85-91 LA (Raiders) 84-85 Cleveland	Washington, James	HB/DB	88-89 LA (Rams), 90-94 Dallas, 95 Washington
Rogers, Don Butladga, Craig	DB	87 Los Angeles (Rams)	Washington, Kenny Waterfield, Bob	QB/DB	46-48 Los Angeles 45 Cleveland, 46-52 Los Angeles, Head
Rutledge, Craig Saffer, Mike	OT	03 Atlanta	vvater neid, bob	QB/DB	Coach, Los Angeles 60-62
Salsbury, Jim	OG/OT	55-56 Detroit, 57-58 Green Bay	Welch, Herb	DB	85-88 New York (Giants), 89 Washington,
Sanchez, Lupe	DB	84 Arizona (USFL), 85 Orlando (USFL), 86-	vveich, herb		90-91 Detroit, 92 Sacramento
Sanchez, Lupe	DB	88 Pittsburgh			(WL), 92 Barcelona (WL)
Sandifer, Dan	DB	50 San Francisco	Werner, Matt	DT	94 Seattle (Dev.)
Sandifer, Bill	DT/DE	74-76 San Francisco, 77-78 Seattle	West, Doug	LB	84-85 Jacksonville (USFL)
Schroeder, Jay	QB	84-88 Washington, 88-92 LA (Raiders), 93	White Ir., Manuel	RB	05-06 Washington (IR)
Seni Ocder, jay	QD	Cincinnati, 94 Arizona	Wilkinson, Bob		5 51-52 New York (Giants)
Sciarra, John	DB	76-77 Brit. Columbia (CFL), 78-83 Philadelphia	Williams, Dokie	WR	83-87 Los Angeles (Raiders)
Scribner, Rob	HB	73-76 Los Angeles	Williams, Kevin	RB	93 Denver, 93 Green Bay
Seidman, Mike	TE	03-06 Carolina, 07 Indianapolis (IR)	Williams, Michael	DB	93 San Diego (Dev.), 95 San Francisco
Serwanga, Wasswa	DB	99 San Francisco, 00 Amsterdam (NFL	Williams, Shaun	DB	98-05 New York Giants, 06 Carolina
<b>0</b> .,		Europe), 00-01 Minnesota	Willis, Matt	WR	07 Baltimore, 08 Baltimore (PS), 09-11 Den-
Sharpe, Luis	OT	82-84 St. Louis, 85 Memphis (USFL), 85-87 St.	-,		ver
, , , , , , , , , , , , , , , , , , ,		Louis, 88-93 Phoenix, 94 Arizona	Wingle, Blake	OG	83-85 Pittsburgh, 85 Green Bay, 87 Cleveland
Sherrard, Mike	WR	86-88 Dallas (injured 87-88), 89-92 San Fran.,	Witcher, Dick		66-73 San Francisco
		93-95 NY (Giants), 96 Denver	Wrightman, Tim	TE	83 Chicago (USFL), 84 Arizona (USFL), 85-
Shinnick, Don	LB	57-69 Baltimore	•		86 Chicago
Shipkey, Jerry	FB/DB/LB	48-52 Pittsburgh, 53 Chicago	Young, Michael	WR	85-88 LA (Rams), 89-92 Denver, 93 Kansas
Shirk, Marshall	DT	65-71 Ottawa (CFL)			City, 93 Philadelphia, 94 Kansas City
Slagle, Larry	OG	68-71 Winnipeg (CFL)	Yount, Christian	LS	II Tampa Bay, II Cleveland
Slater, Matthew	WR/KR	08-11 New England	Zeno, Lance	C/OG	92 Sacramento (WL), 92-93 Cleveland, 93 Green
Smith, Bobby	DB	62-65 Los Angeles, 65-66 Detroit			Bay, 96 Scottish Claymores (WL)
Smith, Earl	E	61 Saskatchewan (CFL)			
Smith, Hal	DT	60 Boston, 60 Denver, 61 Oakland			
Smith, Kevin	TE/FB	92-94 LA (Raiders), 95 Oakland, 96 Green Bay			
Smith, Milt	OE/DB	45 Philadelphia			
Smith, Ray	HB	60-62 Saskatchewan (CFL)		-	
Snelling, Ken	FB/LB	45 Green Bay			
Sommers, Jack	C/LB	47 Washington			
Sparlis, Al	G/LB	46 Green Bay			•
Stanley, Matt	FB	04 San Francisco 81 San Francisco 81 Now Orleans			
Stauch, Scott Stoffon Jim	FB	81 San Francisco, 81 New Orleans		*	
Steffen, Jim Stephens, Frank	DB LB	59-60 Detroit, 61-65 Washington 79-80 Toronto (CFL)			
Stevens, Matt	QB	87 Kansas City		1	
Stits, Bill	QB DB/HB	54-56 Detroit, 57-58 San Francisco, 59		· · · · · · · · · · · · · · · · · · ·	
Suus, Dii		Washington, 59-61 NY(Giants)			
Stokes, J.J.	WR	95-02 San Francisco, 03 Jacksonville, 03			
		New England			
Strode, Woody	OE/DE	46 Los Angeles, 47 CFL, 48-49 Calgary (CFL)			
Stroschein, Breck	DE	51 New York (Yankees)			
,					

## **UCLA'S TEAM-BY-TEAM NFL ROSTER**

Name, Position, Last Year Lettered at UCLA (Years with NFL team)



#### **ARIZONA CARDINALS**

David Carter, DL 2010 (2011) Matt Ware, DB 2003 (2006-10) Dennis Keyes, DB, 2007 (2008 PS) Tommy Bennett, DB 1995 (1996-2000) Jamir Miller, LB 1993 (1994-98) Matt Darby, DB 1991 (1996-97) Irv Eatman, OL 1982 (1995-96) Duval Love, OL 1984 (1995-96) Kevin Jordan, WR 1995 (1996) Norm Johnson, PK 1981 (1991-94) Jay Schroeder, QB 1980 (1994) Luis Sharpe, OL 1981 (1982-84, 85-94) Jim Wahler, DL 1988 (1989-92) Marcus Turner, DB 1988 (1989-91) John Lee, PK 1985 (1986) Theotis Brown, RB 1978 (1979-81) John Richardson, DL 1966 (1972-73) Harry Thompson, G 1949 (1955) Ray Nagel, B 1949 (1953) Leo Cantor, B 1941 (1945) Carl Olsen, OT 1941 (1942)



#### **ATLANTA FALCONS** Tod McBride, DB 1998 (2003) Mike Saffer, OT 2002 (2003) Kris Farris, OT 1998 (2002) David Richards, OL 1987 (1994-96) Irv Eatman, OL 1982 (1994)

Norm Johnson, PK 1981 (1991-94) Brad Daluiso, PK 1981 (1991-94) Brad Daluiso, PK 1990 (1991) Randy Austin, TE 1990 (1991D) James Primus, RB 1987 (1988-89) Jimmy Turner, DB 1982 (1983-84) Fulton Kuykendall, LB 1974 (1975-84) Willie Curran, WR 1981 (1982-84) Phil McKinnely, OL 1975 (1976-80)



#### **BALTIMORE RAVENS**

Brendon Ayanbadejo, LB, 1998 (2008-11) Matt Willis, WR 2006 (2007-08 PS) Drew Olson, QB 2005 (2006 PS) Jonathan Ogden, OL 1995 (1996-07) Carnell Lake, DB 1988 (2001) Paul Guidry, DB 1996 (1997) Eric Turner, DB 1990 (1996) Sale Isaia, OL 1994 (1996)



#### **BUFFALO BILLS**

Ryan Neufeld, TE 1998 (2003-07) Kris Farris, OL 1998 (2001) Matt Darby, DB 1991 (1992-95) Mike Lodish, DL 1989 (1990-94) Marvcus Patton, LB 1989 (1990-94) Brad Daluiso, PK 1990 (1991) Ron Pitts, DB 1984 (1986-87) Blanchard Montgomery, LB 1982 (1985) Efren Herrera, PK 1973 (1982) Bob Christiansen, TE 1971 (1972) Greg Jones, RB 1969 (1970-71) Wes Grant, DL 1969 (1971)



#### CAROLINA PANTHERS

Drew Olson, QB 2005 (2007) Shaun Williams, DB 1997 (2006) Marcus Cassel, DB 2005 (2006) Mike Seidman, TE 2002 (2003-06) DeShaun Foster, RB 2001 (2002-06-07) Ben Emanuel, S 2004 (2005 PS) Ricky Manning Jr., CB 2002 (2003-05) Steve Bono, QB 1984 (1999)



#### CHICAGO BEARS

Kahlil Bell, RB 2008 (2009-11) Ricky Manning, Jr., CB 2002 (2006-07) Brendon Ayanbadejo, LB 1998 (2005-07) Marcus Reese, LB 2002 (2004-05) Bryan Fletcher, TE 2001 (2002 PS) Cade McNown, QB 1998 (1999-00) Chad Overhauser, OL 1997 (1998-99) Tim Wrightman, TE 1981 (1985-86) Phil McKinnely, OL 1975 (1982) Allan Ellis, DB 1972 (1973-77, 79-80) George Farmer, WR 1969 (1970-75) Bob Pifferini, LB 1971 (1972-75) Ron Copeland, WR 1968 (1969) Ronnie Knox, B 1955 (1957) Jerry Shipkey, FB 1947 (1953)



#### **CINCINNATI BENGALS**

Tab Perry, WR 2004 (2005-07, 2008 IR) Steven Vieira, OL 2004 (2005 IR/PS) Danny Farmer, WR 1999 (2000-02) Kevin Jordan, WR 1995 (1996) Eric Ball, RB 1988 (1989-94) Jay Schroeder, QB 1980 (1993) Max Montoya, OL 1978 (1979-89) Jimmy Turner, DB 1982 (1983-86) Rick Walker, TE 1976 (1977-79) Mike Haffner, WR 1964 (1971)



#### **CLEVELAND BROWNS**

Christian Yount, LS 2010 (2011) Kenyon Coleman, DT 2001 (2009-10) Ben Emanuel, S 2004 (2006) Jamir Miller, LB 1993 (1999-02) Karim Abdul-Jabbar, RB 1995 (1999) Eric Turner, DB 1990 (1991-95) Lance Zeno, OL 1990 (1992-93) Derek Tennell, TE 1986 (1987, 89) Blake Wingle, DT 1982 (1987) Don Rogers, DB 1983 (1984-85) Wes Grant, DL 1969 (1972)



#### DALLAS COWBOYS

Cowboys cont'd... Ryan Neufeld, TE 1998 (1999) Frank Cornish, OL 1989 (1992-93, 94) James Washington, DB 1987 (1990-94) Ken Norton, LB 1987 (1988-93) Derek Tennell, TE 1986 (1992) Mark Walen, DL 1985 (1987-89) Mike Sherrard, WR 1985 (1986-88) Homer Butler, WR 1977 (1978) Efren Herrera, PK 1973 (1974-75) Bruce Walton, OL 1972 (1973-75) Bruce Walton, OL 1974 (1965) Bob Long, LB 1954 (1962)



#### **DENVER BRONCOS**

Rahim Moore, DB 2010 (2011) Matt Willis, WR 2006 (2009-11) Marques Anderson, DB 2001 (2005) Keith Brown, TB 1999 (2000 PS) Mike Lodish, DL 1989 (1995-00) Willie Anderson, WR 1987 (1997) Mike Sherrard, WR 1985 (1996) Tommy Maddox, QB 1991 (1992-93) Brad Daluiso, PK 1990 (1992) Gaston Green, RB 1987 (1991-92) Michael Young, WR 1984 (1989-92) Larry Lee, OL 1980 (1987-88) Rick Baska, LB 1973 (1976-77) Brian Goodman, OL 1971 (1975) Bob Geddes, LB 1969 (1972) Mike Haffner, WR 1964 (1968-70) Bob Richardson, DB 1965 (1966) Hal Smith, DL 1956 (1960)



#### **DETROIT LIONS**

Korey Bosworth, DE 2009 (2010 IR) Spencer Havner, LB 2005 (2010) Ryan Nece, LB 2001 (2008) Travis Kirschke, DL 1996 (1997-02) Tommy Bennett, DB 1995 (2001) Mike Chalenski, DL 1992 (1998) David Richards, OL 1987 (1993) Mike Farr, WR 1989 (1990-92) Derek Tennell, TE 1986 (1991) Herb Welch, DB 1984 (1990-91) Paco Craig, WR 1987 (1988) Martin Moss, DT 1981 (1982-85) Larry Lee, OL 1980 (1981-85) Terry Tautolo, LB 1975 (1981-82, 84) Jimmy Allen, DB 1973 (1978-1981) George Farmer, WR 1969 (1975) Jimmie Jones, RB 1973 (1974) Mel Farr, Sr., RB 1966 (1967-73) Bobby Smith, DB 1961 (1965-66) Jim Steffen, DB 1958 (1959-60) Bob Long, E 1954 (1955-59) Bill Stits, B 1953 (1954-56) Jim Salsbury, OL 1954 (1955-56) Milt Davis, HB 1953 (1954) Chuck Fenenbock, B 1939 (1943-45) Ned Mathews, B 1940 (1941-43)



#### **GREEN BAY PACKERS**

Brandon Chillar, LB 2003 (2008-10) Spencer Havner, LB/TE 2005 (2006 PS, 2007-10) Craig Bragg, WR 2004 (2005 PS) Mike Flanagan, OL 1995 (1998-05) Marques Anderson, DB 2001 (2002-03) Tod McBride, DB 1998 (1999-02) Steve Bono, QB 1984 (1997) Kevin Smith, FB 1991 (1996)

#### Packers cont'd...

Marcus Turner, DB 1988 (1995) Kevin Williams, RB 1992 (1993) Lance Zeno, OL 1990 (1993) Ron Pitts, DB 1984 (1988-90) Blake Wingle, OL 1982 (1985) Jim Salsbury, OL 1954 (1957-58) Al Sparlis, G 1945 (1946) Ken Snelling, B 1942 (1945) Del Lyman, T 1940 (1941)



HOUSTON TEXANS Mike Flanagan, C 1995 (2006-07) Jason Bell, DB 2000 (2002-05) Chad Overhauser, OL 1997 (2002) Ed Ieremia-Stansbury, FB 2001 (2002)



#### **INDIANAPOLIS COLTS**

Mike Seidman, TE 2002 (2007 IR) Bryan Fletcher, TE 2001 (2004-07) Karim Abdul-Jabbar, RB 1995 (2000) Phillip Ward, LB 1996 (1997 IR) Carlton Gray, DB 1992 (1997) Avery Anderson, WR 1995 (1996 IR) Willie Anderson, WR 1987 (1995) Charles Arbuckle, TE 1989 (1992-95) Tom Ramsey, QB 1982 (1989) Chuckie Miller, DB 1986 (1988) Don Shinnick, LB 1956 (1957-69) Milt Davis, DB 1953 (1957-60) John Hermann, B 1955 (1956) Ernie Case, B 1946 (1947)



#### JACKSONVILLE JAGUARS

Kyle Bosworth, LB 2009 (2010-11 IR) Maurice Jones-Drew, RB 2005 (2006-11) Marcedes Lewis, TE 2005 (2006-11) J.J. Stokes, WR 1994 (2003) Ryan Neufeld, TE 1998 (2000) Carnell Lake, DB 1988 (1999) Frank Cornish, OL 1989 (1995)



**KANSAS CITY CHIEFS** Justin Medlock, PK 2006 (2007) Donnie Edwards, LB 1995 (1996-01, 2007-08) Jarrad Page, S 2005 (2006-09) Larry Atkins, LB 1998 (1999-02) Marvcus Patton, LB 1989 (1999-02) Carlton Gray, DB 1992 (1999-00) Steve Bono, QB 1984 (1994-96) Sean LaChapelle, WR 1992 (1996) Arnold Ale, LB 1992 (1994) Michael Young, WR 1984 (1993,94) Irv Eatman, OL 1982 (1986-90) Matt Stevens, QB 1986 (1987) Paul Bergmann, TE 1983 (1986) Theotis Brown, RB 1978 (1983-84) Cal Peterson, LB 1973 (1979-81) Zenon Andrusyshyn, P-PK 1969 (1978) Ray Burks, LB 1976 (1977) Cliff Frazier, DL 1975 (1977 Bruce Bergey, DE 1970 (1971)

## UCLA'S TEAM-BY-TEAM NFL ROSTER



#### MIAMI DOLPHINS

Tab Perry, WR 2004 (2008 IR) Brendon Ayanbadejo, LB 1998 (2003-04) Jeff Grau, LS 2001 (2003) Cade McNown, QB 1998 (2001) Karim Abdul-Jabbar, RB 1995 (1996-99) Mike Chalenski, DL 1992 (1997) Scott Miller, WR 1990 (1991-96) Larry Lee, OL 1980 (1985-86) Terry Tautolo, LB 1975 (1983) John Richardson, DL 1966 (1967-71)



#### **MINNESOTA VIKINGS**

Chris Kluwe, P 2004 (2005-11) Wasswa Serwanga, DB 1997 (2000-01) Frank Cornish, OL 1989 (1994) Derek Tennell, TE 1986 (1992-93) Steve Bono, QB 1984 (1985-86) Brent Boyd, OL 1979 (1980-86) Fred McNeill, LB 1973 (1974-85) John Pentecost, OL 1964 (1967) Cliff Livingston, LB 1951 (1962)



#### NEW ENGLAND PATRIOTS

Jarrad Page, S 2005 (2010) Bret Lockett, S 2008 (2009, 10 IR, 11 IR) Matthew Slater, WR/KR 2007 (2009-10) Bruce Davis, OLB 2007 (2009 PS) Roman Phifer, LB 1990 (2001-04) J.J. Stokes, WR 1994 (2003) Ken Kocher, DL 2001 (2002) Sale Isaia, OL 1994 (2000) David Richards, OL 1987 (1996) Bruce Walker, DL 1992 (1994-95) Dion Lambert, DB 1991 (1992-93) Tom Ramsey, QB 1982 (1984-88) Art Kuehn, OL 1974 (1983) John Tautolo, OL 1980 (1981) James McAlister, RB 1973 (1978) Bob Geddes, LB 1969 (1973-75) Bruce Barnes, PK 1972 (1973-74) Mike Ballou, LB 1969 (1970) Rommie Loudd, LB 1955 (1961-62) Hal Smith, DL 1956 (1960)



#### NEW YORK JETS Kenyon Coleman, DT 2001 (2007-08) Ed Blanton, OT 2005 (2006) Dave Ball, DE 2003 (2005-06) Craig Bragg, WR 2004 (2005 PS) Roman Phifer, LB 1990 (1999-2000) Mike Chalenski DL 1992 (1996)

Mike Chalenski, DL 1992 (1996) Carl Greenwood, DB 1994 (1995-96) Marcus Turner, DB 1988 (1992-94) Irv Eatman, OL 1982 (1991-92) Corwin Anthony, TE 1990 (1991-92 D) Reggie Moore, WR 1990 (1991-92 D) Dennis Price, DB 1987 (1990-92) Jojo Townsell, VVR 1982 (1981-92) Jojo Townsell, VVR 1982 (1985-90) David Norrie, QB 1985 (1987) Johnny Lynn, DB 1978 (1979-86) Levi Armstrong, DB 1977 (1978) Ed Galigher, DL 1971 (1972-76)



#### NEW ORLEANS SAINTS

Rodney Leisle, DT 2003 (2004-06, 2009) Anthony Cobbs, WR 1996 (1997 D) Craig Novitsky, OL 1993 (1994-96) Othello Henderson, DB 1992 (1993-94) Charles Arbuckle, TE 1989 (1990 IR) Scott Stauch, RB 1980 (1981) Reynaud Moore, DB 1970 (1971) Bill Kilmer, QB 1960 (1967-70)



#### **NEWYORK GIANTS**

Rodney Leisle, DT 2003 (2008 IR) Jason Bell, DB 2000 (2006) Shaun Williams, DB 1997 (1998-05) Brad Daluiso, PK 1990 (1993-00) Craig Walendy, RB 1998 (2000) Carlton Gray, DB 1992 (1998) Tommy Maddox, QB 1991 (1995) Mike Sherrard, WR 1985 (1993-95) Herb Welch, DB 1984 (1985-88) Frank Cephous, RB 1983 (1984-85) John Tautolo, OL 1980 (1982-83) Gus Coppens, OL 1977 (1979) Keith Eck, OL 1977 (1979) Cliff Livingston, LB 1953 (1954-61) Bill Stits, DB 1953 (1959-61) John Herman, DB 1955 (1956) Hal Mitchell, OL 1951 (1952) Bob Wilkinson, B 1950 (1951-52) Leo Cantor, B 1941 (1942)



#### **OAKLAND RAIDERS**

Bruce Davis, LB 2007 (2010) Robert Thomas, LB 2001 (2006-08) Marques Anderson, S 2001 (2004) Larry Atkins, LB 1998 (2003) Kenyon Coleman, DL 2001 (2002) Eric Turner, DB 1990 (1997-99) Robert Cox, OL 1985 (1994-96) Eric Ball, RB 1988 (1995) Kevin Smith, TE 1991 (1992-95) Max Montoya, OL 1978 (1990-94) Gaston Green, RB 1987 (1993) Jay Schroeder, QB 1980 (1988-92) Jerry Robinson, LB 1978 (1985-91) Dennis Price, DB 1987 (1988-90) Bruce Davis, OL 1978 (1979-87) Dokie Williams, WR 1982 (1983-87) Dave Dalby, C 1971 (1972-1985) Cal Peterson, LB 1973 (1982-83) Curt Mohl, OL 1980 (1981) Hal Smith, DL 1956 (1961) Paul Oglesby, DL 1959 (1960)



#### PHILADELPHIA EAGLES

Jarrad Page, DB 2005 (2011) Matt Ware, CB 2003 (2004-05) Freddie Mitchell, WR 2000 (2001-04) Norm Johnson, PK 1981 (1999) Mike Chalenski, DL 1992 (1993-95) Frank Cornish, OL 1989 (1995)

#### Eagles cont'd...

Marvin Goodwin, DB 1993 (1994) Michael Young, WR 1984 (1993) Paul Richardson, WR 1991 (1993) Alan Dial, DB 1987 (1989) Jairo Penaranda, RB 1980 (1985) Jerry Robinson, LB 1978 (1979-84) John Sciarra, DB 1975 (1978-83) Wally Henry, WR 1976 (1977-1982) Terry Tautolo, LB 1975 (1976-79) James McAlister, RB 1973 (1975-76) Kermit Alexander, DB 1962 (1972-73) Jack Myers, B 1947 (1948-50) Milt Smith, E 1942 (1945)



#### **PITTSBURGH STEELERS**

Travis Kirschke, DL 1996 (2004-09) Bruce Davis, OLB 2007 (2008) Tommy Maddox, QB 1991 (2001-05) Kris Farris, OT 1998 (1999 IR) Carnell Lake, DB 1988 (1989-98) Norm Johnson, PK 1981 (1995-97) Duval Love, OL 1984 (1992-94) Maury Toy, RB (1991 (1992 D) Steve Bono, QB 1984 (1987-88) Lupe Sanchez, DB 1983 (1986-88) Avon Riley, LB 1980 (1987) Blake Wingle, OL 1982 (1983-85) Jimmy Allen, DB 1973 (1974-77) Paul Cameron, DB 1973 (1954) Jerry Shipkey, B 1947 (1948-52) Roy Kurrasch, E 1946 (1948)



#### **ST. LOUIS RAMS**

Ricky Manning, Jr. 2002 (2008) Drew Bennett, WR 2000 (2007-08) Brandon Chillar, LB 2003 (2004-07) Tod McBride, DB 1998 (2004) Robert Thomas, LB 2001 (2002-04) Steve Bono, QB 1984 (1998) Roman Phifer, LB 1990 (1991-98) Phillip Ward, LB 1996 (1998) Willie Anderson, WR 1987 (1988-94) Darryl Henley, DB 1988 (1989-94) Tommy Maddox, QB 1991 (1994) Sean LaChapelle, WR 1992 (1993) Irv Eatman, OL 1982 (1993) Corwin Anthony, TE 1990 (1991 D) Robert Cox, OL 1985 (1987-93) Duval Love, OL 1984 (1985-91) Gaston Green, RB 1987 (1988-90) Mel Farr, Jr., RB 1987 (1989) James Washington, DB 1987 (1988-89) Michael Young, WR 1984 (1985-88) Craig Rutledge, DB 1986 (1987) Tommy Taylor, LB 1985 (1987) Ricky Coffman, WR 1981 (1982) Wendell Tyler, RB 1976 (1977-82) Frank Corral, PK 1977 (1978-81) Phil McKinnely, OL 1975 (1981) Jairo Penaranda, RB 1980 (1981) Don Pederson, TE 1977 (1978) Rob Scribner, RB 1972 (1973-76) Gus Coppens, OL 1977 (1978) Dave Morton, DL 1977 (1978) Bob Pifferini, LB 1971 (1977) Kermit Alexander, DB 1962 (1970-71) Cliff Livingston, LB 1951 (1963-65) Bobby Smith, DB 1961 (1962-65) Andy Von Sonn, LB 1962 (1964) Bob Long, LB 1954 (1960-61) Rommie Loudd, LB 1955 (1960) Trusse Norris, WR 1959 (1960) Jack Ellena, OL 1954 (1955-56) Tom Fears, E 1947 (1948-56)

#### Rams cont'd...

Leon McLaughlin, C 1949 (1951-55) Don Paul, LB 1947 (1948-55) Harry Thompson, G 1949 (1950-54) Jack Myers, FB 1947 (1952) Bob Waterfield, B 1944 (1945-52) Jack Finlay, OL 1942 (1947-51) Kenny Washington, B 1939 (1946-48) Woody Strode, E 1939 (1946) Del Lyman, T 1940 (1944) Joe Keeble, B 1933 (1937)



#### SAN DIEGO CHARGERS

Donnie Edwards, LB 1995 (2002-06) Dave Ball, DE 2003 (2004-05) Vaughn Parker, OL 1993 (1994-03) Arnold Ale, LB 1992 (1996) David Richards, OL 1987 (1988-92) Charles Arbuckle, TE 1989 (1991 D) Frank Cornish, OL 1989 (1990-91) Joe Goebel, OL 1986 (1987) Rick Neuheisel, QB 1983 (1987) Allan Ellis, DB 1972 (1981) Wes Grant, DL 1969 (1971) Gerry McDougall, RB 1955 (1962-64) Rommie Loudd, LB 1955 (1960)



#### SAN FRANCISCO 49ERS

Bruce Davis, LB 2007 (2010 PS) DeShaun Foster, RB 2001 (2008) Drew Olson, QB 2005 (2007) Ben Emanuel, S 2004 (2005) Matt Stanley, TE 2000 (2004) Gabe Crecion, TE 2000 (2004) Travis Kirschke, DL 1996 (2003) Cade McNown, QB 1998 (2002) J.J. Stokes, WR 1994 (1995-02) Ken Norton, LB 1987 (1994-00) Wasswa Serwanga, DB 1997 (1999) Michael Williams, DB 1992 (1995) Steve Bono, QB 1984 (1989-93) Mike Sherrard, WR 1985 (1989-92) Randy Cross, OL 1975 (1976-88) Manu Tuiasosopo, DL 1978 (1984-86) Wendell Tyler, RB 1976 (1983-86) Fulton Kuykendall, LB 1974 (1985) Blanchard Montgomery, LB 1982 (1983-85) Terry Tautolo, LB 1975 (1980-81) Bobby Ferrell, RB 1972 (1976-80) James Owens, RB 1978 (1979-80) Ed Galigher, DL 1971 (1977-78) Jim Johnson, DB 1960 (1961-76) Kermit Johnson, RB 1973 (1975-76) Bill Sandifer, DL 1973 (1974-76) Dick Witcher, WR 1965 (1966-73) Kermit Alexander, DB 1962 (1963-69) Bill Kilmer, QB 1960 (1961-62, 64-66) Bill Stits, DB 1953 (1959) Bob Mike, OT 1947 (1948-49)

## **UCLA'S TEAM-BY-TEAM NFL ROSTER/NFL DRAFT**



#### SEATTLE SEAHAWKS

Kevin Brown, 2007 (2008 PS) Tod McBride, 1998 (2004) Chad Overhauser, 1997 (2000) Carlton Gray, DB 1992 (1993-96) Dion Lambert, DB 1991 (1994-95) Matt Werner, DT 1993 (1994 D) Arnold Ale, LB 1992 (1993) Norm Johnson, PK 1981 (1982-90) Kenny Easley, DB 1980 (1981-87) Theotis Brown, RB 1978 (1981-83) Manu Tuiasosopo, DL 1978 (1979-83) Art Kuehn, OL 1974 (1976-82) Brien Herrera, PK 1973 (1978-81) Bill Sandifer, DL 1973 (1977-78)



#### TAMPA BAY BUCCANEERS

Brian Price, DT 2009 (2010-11) Ryan Nece, LB 2001 (2002-07) Rick Neuheisel, QB 1983 (1987) Karl Morgan, DL 1982 (1984-86) James Owens, RB 1978 (1981-84) Cal Peterson, LB 1973 (1976)



TENNESSEE TITANS Akeem Ayers, LB 2010 (2011) Alterraun Verner, CB 2009 (2010-11) Dave Ball, DE 2003 (2008-09, 11) Drew Bennett, WR 2000 (2001-06) Skip Hicks, RB 1997 (2001) Bruce Davis, OL 1978 (1987-89) Karl Morgan, DL 1982 (1986) Avon Riley, LB 1980 (1981-86) Brian Goodman, OL 1971 (1973-74) Chuck Kendall, DB 1958 (1960)



WASHINGTON REDSKINS

Terrence Austin, WR 2009 (2010-11) Logan Paulsen, TE 2009 (2010-11) Chris Horton, S 2007 (2008-10) Ryan Boschetti, DL 2003 (2004-08) Manuel White, RB 2004 (2005-06 PS) Vaughn Parker, OL 1993 (2004) Skip Hicks, RB 1997 (1998-00) Marvcus Patton, LB 1989 (1995-98) Willie Anderson, WR 1987 (1996) James Washington, DB 1987 (1996) Jim Wahler, DL 1988 (1992-93) Herb Welch, DB 1984 (1989) Jay Schroeder, QB 1980 (1984-88) Rick Walker, TE 1976 (1980-85) Keith Eck, OL 1976 (1978) Bill Kilmer, QB 1960 (1971-78) Mitch Johnson, OL 1964 (1966-68, 72) Gary Beban, QB 1967 (1968-69) Jim Steffen, DB 1958 (1961-65) Bill Stits, DB 1953 (1959) Jack Sommers, C 1940 (1947) Bob McChesney, E 1935 (1937-42)

## UCLA IN THE NFL DRAFT (from 1963-Present)

Player, Pos.	RdPick	Team	Player, Pos.	RdPick	Team
1963			Brad Lyman,WR	12-287	Houston Oilers
Kermit Alexander, B	1-8	San Francisco 49ers	Bruce Barnes, P	12-290	New England Patriots
Mel Profit. E	9-113	Los Angeles Rams	John Smith, WR	13-332	Dallas Cowboys
1.6.1.1.6.1.4	*AFL Draft*	2007 1180100 1 141110	Reggie Echols, WR	15-386	Green Bay Packers
Kermit Alexander, HB	1-5	Denver Broncos			
Mel Profit, E	16-128 (f)	Dallas Texans	1974		
	19-145	Oakland Raiders	Bill Sandifer, DT	1-10	San Francisco 49ers
Tony Fiorentino, G	19-145	Uakiana Kaiders	Fred McNeill, LB	1-17	Minnesota Vikings
1964			Cal Peterson, LB	3-72	Dallas Cowboys
AI Geverink, HB	8-101 (f)	Dallas Cowboys	Al Oliver, OT	3-76	Los Angeles Rams
Kent Francisco, T	14-196	Chicago Bears	Jimmy Allen, DB	4-100	Pittsburgh Steelers
,	*AFL Draft*		James McAlister, RB	6-148	Oakland Raiders
Kent Francisco, T	24-191 (f)	Oakland Raiders	James Bright, DB	6-151	Dallas Cowboys
,	= , . ()		Kermit Johnson, RB	7-166	San Francisco 49ers
1965			Efren Herrera, PK	7-169	Detroit Lions
Mitch Johnson,T	17-229	Dallas Cowboys	Ed Kezirian, OT	11-281	Cincinnati Bengals
1966			Gerry Roberts, DE	11-286	Miami Dolphins
	8-119	San Francisco 40ana	Roger Freberg, OG	12-310	Los Angeles Rams
Dick Witcher, E		San Francisco 49ers		12-510	Los Angeles Nams
	*AFL Draft*		1975		
Don Davis,T	1	San Diego Chargers	Fulton Kuykendall, LB	6-132	Atlanta Falcons
Ray Jones, HB	12	San Diego Chargers	Eugene Clark, OG	9-222	Pittsburgh Steelers
1967			Art Kuehn, C	15-384	Washington Redskins
Mel Farr. HB	1-7	Detroit Lions	Myke Horton, OT	17-428	New England Patriots
John Richardson, DT	9-216	Miami Dolphins	,		
•	7-210	Thain Dolphins	1976		
1968			Cliff Frazier, DT	2-41	Kansas City Chiefs
Gary Beban, QB	2-30	Los Angeles Rams	Randy Cross, C	2-42	San Francisco 49ers
Larry Slagle, OG	11-285	St. Louis Cardinals	John Sciarra, DB	4-103	Chicago Bears
Don Manning, LB	17-436	Cincinnati Bengals	Phil McKinnely, OT	9-246	Atlanta Falcons
		8	Norm Andersen, WR	11-299	Chicago Bears
1969			Terry Tautolo, LB	13-353	Philadelphia Eagles
Larry Agajanian, DT	7-168	Green Bay Packers	Brett White, PK	15-412	Philadelphia Eagles
Ron Copeland, FL	7-169	Chicago Bears	Dale Curry, LB	15-430	Dallas Cowboys
Harold Busby,WR	14-362	Oakland Raiders	,		
1970			1977		
George Farmer,WR	3-54	Chicago Bears	Wendell Tyler, RB	3-79	Los Angeles Rams
Mike Ballou, LB	3-54	Boston Patriots	Rick Walker, TE	4-85	Cincinnati Bengals
,			Ray Burks, LB	12-318	Kansas City Chiefs
Wes Grant, DE	4-97	New York Giants	1978		
Greg Jones, RB	5-129	Minnesota Vikings		2 70	Les Angeles Dense
Bill Bolden, RB	9-216	Cincinnati Bengals	Frank Corral, P	3-78	Los Angeles Rams
Zenon Andrusyshyn, PK	9-231	Dallas Cowboys	Levi Armstrong, DB	7-169	New York Jets
Gordon Bosserman,T	10-258	Oakland Raiders	Homer Butler, WR	8-222	Dallas Cowboys
Bob Geddes, LB	14-360	Los Angeles Rams	Gus Coppens, OT	12-330	Los Angeles Rams
1971			1979		
Tim Oesterling, DT	10-253	Oakland Raiders	Manu Tuiasosopo, DT	1-18	Seattle Seahawks
	14-354		Jerry Robinson, LB	1-21	Philadelphia Eagles
Bruce Bergey, DE	14-334	Kansas City Chiefs	James Owens, WR	2-29	San Francisco 49ers
1972			Theotis Brown, RB	2-29	St. Louis Cardinals
Ed Galigher, DE	4-89	New York lets		4-98	
Dave Dalby, C	4-100	Oakland Raiders	Johnny Lynn, DB		New York Jets
Bob Christiansen, TE	5-125	Los Angeles Rams	Max Montoya, OT	7-168	Cincinnati Bengals
Bob Pifferini, LB	6-133	Chicago Bears	Bruce Davis, OT	11-294	Oakland Raiders
	0-155	Cincago Dears	1980		
1973			Brent Boyd, C	3-68	Minnesota Vikings
Allan Ellis, DB	5-107	Chicago Bears	2. 6. 6. 2. 974, 0		
Bruce Walton, OT	5-126	Dallas Cowboys			

## UCLA IN THE NFL DRAFT

Player, Pos.	RdPick	Team	Player, Pos
1981			Maury Toy, RB
Freeman McNeil, RB	1-3	New York Jets	Matt Darby, SS
Kenny Easley, DB	1-4	Seattle Seahawks	James Malone, ILE
Larry Lee, OG	5-129	Detroit Lions	Kevin Smith, FB
Avon Riley, LB	9-243	Houston Oilers	1993
Curt Mohl, OT Ronnie DeBose,TE	9-248 11-286	Oakland Raiders San Francisco 49ers	Carlton Gray, CB
Jairo Penaranda, RB	12-328	Los Angeles Rams	Sean LaChapelle,
1982			Kevin Williams, RI Othello Henderso
Luis Sharpe, OT	1-16	St. Louis Cardinals	
Tim Wrightman, TE	3-62	Chicago Bears	1994
Martin Moss, DE	8-208	Detroit Lions	Jamir Miller, OLB Bruce Walker, DL
Joe Gary, DT	9-249	Dallas Cowboys	Vaughn Parker, O
Ricky Coffman, SE	11-285	Los Angeles Rams	Craig Novitsky, O
1983			Marvin Goodwin,
Blanchard Montgomery, LB	3-59	San Francisco 49ers	1995
Jojo Townsell, WR	3-78	New York Jets	J.J. Stokes, WR
Jimmy Turner, DB Dokie Williams, WR	3-81 5-138	Cincinnati Bengals	Carl Greenwood,
Irv Eatman, OT	8-204	Los Angeles Raiders Kansas City Chiefs	1996
Blake Wingle, OG	9-244	Pittsburgh Steelers	Jonathan Ogden, (
Tom Ramsey, QB	10-267	New England Patriots	Karim Abdul-Jabb
1984			Mike Flanagan, C
Don Rogers, DB	1-18	Cleveland Browns	Donnie Edwards,
Jay Schroeder, QB	3-83	Washington Redskins	1998
Frank Cephous, RB	11-283	New York Giants	Shaun Williams, FS
Steve Gemza, OT	11-302	Seattle Seahawks	Skip Hicks, TB
Harper Howell,TE	12-319	New England Patriots	Chad Overhauser
1985			1999
Steve Bono, QB	6-142	Minnesota Vikings	Cade McNown, C
Mike Young, WR	6-161	Los Angeles Rams	Kris Farris, OT
Ron Pitts, DB	7-169	Buffalo Bills	Larry Atkins, S
Duval Love, OT	10-275	Los Angeles Rams	2000
Neal Dellocono, LB Herb Welch, DB	-297  2-326	Dallas Cowboys New York Giants	Danny Farmer, W
	12-520		2001
1986	1.10	Dellas Cauta au	Freddie Mitchell,
Mike Sherrard, SE John Lee, PK	1-18 2-32	Dallas Cowboys St. Louis Cardinals	2002
Mark Walen, DT	3-74	Dallas Cowboys	Robert Thomas, L
Tommy Taylor, LB	4-97	San Diego Chargers	DeShaun Foster, T
Robert Cox, OT	6-144	Los Angeles Rams	Marques Anderso
Steve Jarecki, LB	8-195	Los Angeles Rams	Kenyon Coleman,
David Norrie, QB	11-291	Seattle Seahawks	Bryan Fletcher, TE
1987			Jeff Grau, LS
Derek Tennell, TE	7-185	Seattle Seahawks	2003
Chuckie Miller, CB	8-200	Indianapolis Colts	Mike Seidman, TE
Joe Goebel, C Margue Greenwood EP	-283  2-310	San Diego Chargers San Diego Chargers	Ricky Manning, Jr.,
Marcus Greenwood, FB	12-310	San Diego Chargers	2004
1988	1.14		Matt Ware, DB Brandon Chillar, L
Gaston Green,TB Ken Norton, LB	1-14 2-41	Los Angeles Rams Dallas Cowboys	Dave Ball, DE
Willie Anderson, SE	2-46	Los Angeles Rams	Rodney Leisle, DT
David Richards, OT	4-98	San Diego Chargers	2005
Dennis Price, CB	5-131	Los Angeles Raiders	Manuel White Jr.,
James Washington, S	5-137	Los Angeles Rams	Ben Emanuel II, S
James Primus, FB	9-222	Atlanta Falcons	Tab Perry, WR
Mel Farr, FB Pace Craig SE	9-248 10-254	Denver Broncos Detroit Lions	Craig Bragg, WR
Paco Craig, SE Ben Hummel, OLB	12-317	Dallas Cowboys	2006
			Marcedes Lewis, 7
1989 Trov Ailman OR	1-1	Dallas Cowboys	Maurice Drew, RE
Troy Aikman, QB Carnell Lake, LB	2-34	Dallas Cowboys Pittsburgh Steelers	Jarrad Page, S
Eric Ball, TB	2-35	Cincinnati Bengals	2007
Darryl Henley, CB	2-53	Los Angeles Rams	Justin Medlock, Pł
Jim Wahler, ŃG	4-94	Phoenix Cardinals	2008
Marcus Turner, CB	11-283	Kansas City Chiefs	Bruce Davis, DE
Eric Smith, LB	12-326	New York Giants	Matthew Slater, K
1990			Chris Horton, SS
Charles Arbuckle, TE	5-125	New Orleans Saints	2010
Frank Cornish, C	6-143	San Diego Chargers	Brian Price, DT
Marvcus Patton, OLB Mike Lodish, DT	8-208	Buffalo Bills Buffalo Bills	Alterraun Verner,
Mike Lodish, DT Kirk Maggio, P	10-265 12-325	Green Bay Packers	Terrence Austin, V
	12-323	Green Day Fackers	2011
	1.2	Churchend	Akeem Ayers, LB
Eric Turner, FS Roman Phifer OLR	1-2	Cleveland Browns	Rahim Moore, FS
Roman Phifer, OLB Randy Austin, TE	2-31 8-199	Los Angeles Rams Atlanta Falcons	David Carter, DT
Scott Miller, WR	9-246	Miami Dolphins	
Rocen Keeton, OLB	11-288	New York Jets	
1992			
Tommy Maddox, QB	1-25	Denver Broncos	
Dion Lambert, CB	4-90	New England Patriots	

ayer, Pos.	RdPick	Team
-	5.112	
ry Toy, RB t Darby, SS	5-113 5-139	Indianapolis Colts Buffalo Bills
es Malone, ILB	6-148	Tampa Bay Buccaneers
in Smith, FB	7-185	Los Angeles Raiders
93		5
lton Gray, CB	2-30	Seattle Seahawks
LaChapelle,WR	5-122	Los Angeles Rams
n Williams, RB	5-126	Denver Broncos
ello Henderson, FS	7-193	New Orleans Saints
94		
r Miller, OLB	1-10	Arizona Cardinals
ce Walker, DL ghn Parker, OT	2-37 2-63	Philadelphia Eagles San Diego Chargers
ig Novitsky, OG	5-143	New Orleans Saints
vin Goodwin, SS	5-144	Philadelphia Eagles
95		
tokes,WR	1-10	San Francisco 49ers
l Greenwood, CB	5-142	New York Jets
96		
than Ogden, OT	1-4	Baltimore Ravens
m Abdul-Jabbar, TB	3-80	Miami Dolphins
e Flanagan, C	3-90	Green Bay Packers
inie Edwards, LB	4-98	Kansas City Chiefs
98		
un Williams, FS	1-24	New York Giants
Hicks,TB d Overhauser, OT	3-69 7-217	Washington Redskins Chicago Bears
	/-21/	Chicago Dears
<b>99</b> e McNown, QB	1-12	Chicago Boors
Farris, OT	3-74	Chicago Bears Pittsburgh Steelers
y Atkins, S	3-84	Kansas City Chiefs
00		,
ny Farmer, WR	4-103	Pittsburgh Steelers
DI		0
Idie Mitchell,WR	1-25	Philadelphia Eagles
02	. 20	
ert Thomas, LB	1-31	St. Louis Rams
haun Foster, TB	2-34	Carolina Panthers
ques Anderson, S	3-92	Green Bay Packers
yon Coleman, DE	5-147	Oakland Raiders
an Fletcher,TE	6-210	Chicago Bears
Grau, LS	7-230	Washington Redskins
<b>03</b>	2.7/	Constinue Densities
e Seidman, TE zy Manning, Jr., CB	3-76 3-82	Carolina Panthers Carolina Panthers
	5 62	Carolina Fanchers
<b>04</b> t Ware, DB	3-89	Philadelphia Eagles
ndon Chillar, LB	4-130	St. Louis Rams
e Ball, DE	5-133	San Diego Chargers
ney Leisle, DT	5-139	New Orleans Saints
05		
uel White Jr., RB	4-120	Washington Redskins
Emanuel II, S	5-171	Carolina Panthers
Perry, WR ig Bragg, WR	6-190 6-195	Cincinnati Bengals Green Bay Packers
	0-175	Green Day Fackers
06 aadaa Lauvia TE	1.20	la alva a muilla, la gua na
cedes Lewis, TE rrice Drew, RB	1-28 2-60	Jacksonville Jaguars Jacksonville Jaguars
ad Page, S	7-228	Kansas City Chiefs
07		,
n Medlock, PK	5-160	Kansas City Chiefs
08		
ce Davis, DE	3-88	Pittsburgh Steelers
thew Slater, KR/S	5-153	New England Patriots
is Horton, SS	7-249	Washington Redskins
10		
n Price, DT	2-35	Tampa Bay Buccaneers
rraun Verner, CB	4-104	Tennessee Titans
ence Austin, WR/KR	7-219	Washington Redskins
11		
em Ayers, LB	2-39	Tennessee Titans
im Moore, FS id Carter, DT	2-45 6-184	Denver Broncos Arizona Cardinals
		, anzona Cal ulliais

BRUIN FOOTBALL - THEN... NOW... FOREVER

## EASTON AND UCLA ATHLETICS.

## TOGETHER, WE'RE BUILT TO WIN.





In 1954, UCLA fielded the finest football team in the school's history. The 1954 Bruins compiled a perfect 9-0 record and were voted National Champions by *United Press International* at the end of the season.

Most of the key players from the 1953 Bruins, who posted a record of 8-2, returned for the 1954 season, led by legendary head coach Henry R. "Red" Sanders. During his nine seasons in Westwood, Sanders' winning percentage was .773 and he won three Pacific Coast Conference titles.

The Bruins opened the 1954 season on Sept. 18 with a 67-0 victory over San Diego Navy at the Coliseum. The point total was the highest in school history at the time. The following week, the Bruins improved to 2-0 with a 32-7 victory at Kansas.

On Friday night, Oct. I, amid much pre-game hype, defending national champion Maryland invaded the Coliseum. Playing in front of 73,376 fans, Bob Davenport rushed for 87 yards and both touchdowns in a 12-7 Bruin victory.

The next week, UCLA received its sternest test of the year. Playing Washington on the road in Seattle, UCLA built a 21-0 lead. However, the Husky passing attack brought the home team within striking distance and a missed PAT turned out to be the difference in a 21-20 Bruin win.

Stanford was next on the hit parade and the Indians were hit often. The Bruins rushed for 418 yards and threw for 59 more. Defensively, UCLA intercepted Stanford, led by future NFL quarterback John Brodie, eight times. UCLA scored early and often en route to a 72-0 win and a victory margin that remains as the school record.

The carnage continued the following week as the Bruins won 61-0 at Oregon State. UCLA accounted for 593 yards of total offense, including 498 on the ground.

The following week, California scored the only touchdown UCLA's defense allowed in the season's final five games, but it wasn't nearly enough. The Bruins won 27-6 in Berkeley, behind 113 yards rushing and 120 yards passing by Primo Villanueva.

The Bruins improved to 8-0 on the season the following week, shutting out Oregon, 41-0, in the Coliseum.

On Nov. 20, the Bruins faced USC before 102,548 fans in the sold out Coliseum. UCLA held a 7-0 lead entering the fourth quarter before exploding for 27 points in the final 15 minutes to finish the season with a perfect 9-0 record.

UCLA did not play in the Rose Bowl following that magical season because of the "no-repeat" rule. It was voted No. I on the *United Press International* poll and shared the national championship with Ohio State (the *Associated Press* champ).

The 1954 team set numerous records, including points in a season (367), points in a game (72) and touchdowns in a season (55). It led the nation in scoring offense (40.8 average) and scoring defense (4.4 average). Today, it still ranks No. I in school history in rushing defense (659 yards), total defense (1,708 yards) and scoring defense (40 points) while its 40.8 scoring average ranks second in school history.

Tackle Jack Ellena, who finished seventh in the 1954 Heisman Trophy balloting, along with guard Jim Salsbury, fullback Bob Davenport and halfback Primo Villanueva each earned first-team All-America honors, as well as All-Coast and All-PCC acclaim. Eight other Bruins were named All-America honorable mention, including guard Sam Boghosian, who earned Academic All-America honors and was first-team All-Coast. Terry Debay was the team's most valuable player and a second-team Academic All-American.

Other All-America honorable mentions included Hardiman Cureton (All-Coast and All-PCC second team), John Peterson (All-Coast second team), Bob Heydenfeldt (All-Coast second team), Jim Decker (All-PCC second team), Joe Ray (All-Coast and All-PCC second team) and Rommie Loudd. Bob Long was selected second-team All-Coast and All-PCC while Gil Moreno and Warner Benjamin earned All-Coast honorable mention.

Decker led the team and ranked fifth in the PCC in rushing with 508 yards, followed by Villanueva with 486 and Davenport with 479. Villanueva passed for 400 yards and five touchdowns to lead the team while Davenport led the PCC in scoring with 11 touchdowns and Sam Brown led the league in punt returns (26.2 average and three touchdowns). Heydenfeldt ranked second in punting (39.9).

Tommy Prothro, who would later become head coach at UCLA (1965-70) after a successful stint at Oregon State, was a key assistant coach on this team. He was inducted into the National Football Foundation Hall of Fame in 1991.



**BRUIN FOOTBALL - THEN... NOW... FOREVER** 

#### **TROY AIKMAN**

UCLA's starting quarterback from 1987-88 ... Consensus All-American in 1988 ... Inducted into the National Football Foundation Hall of Fame in 2008 ... 1988 winner of the Davey O'Brien National Quarterback Award ... Third in the 1988 Heisman Trophy voting ... Ranks fifth in school history in career touchdown passes (41) and completions (406) and sixth in yardage (5,298) despite playing just two years after transferring from Oklahoma ... Led UCLA to a two-year record of 20-4 and two bowl victories ... His 24 touchdown passes in 1988 rank third (tied) on that UCLA list ... No. I selection in the 1989 NFL Draft by the Dallas Cowboys ... Won three Super Bowls in his 12-year NFL career ... Only the second Bruin to be selected for the NFF and Pro Football Halls of Fame.

#### **GARY BEBAN**

UCLA's starting quarterback from 1965-67 ... Only UCLA player to win Heisman Trophy (1967) ... Consensus All-American in 1967 ... Inducted into the National Football Foundation Hall of Fame in 1988 ... Ranks 10th in career passing yards with 4,087 and sixth in career total offense with 5,358 yards ... Ranks fifth in school history with 35 career touchdowns and 11th in scoring ... Led the team in passing and total offense three times ... Charter member of UCLA Athletic Hall of Fame.

#### **RANDY CROSS**

One of the best linemen to play at UCLA, Randy lined up at both center and guard during the 1973-74-75 seasons ... Named All-American in 1975 ... Starter in 28 of his 34 career games, including the final 23 ... Named team's outstanding lineman in 1974 and 1975 ... Member of the 1976 Rose Bowl team which defeated top-ranked Ohio State ... Team went 24-7-3 in his three seasons ... Second-round selection of the 49ers in the '76 NFL draft ... Played with San Francisco from 1976-88 and was on Super Bowl championship teams in '82, '85 and '89 ... Works as an NFL and college television analyst for CBS/CBS College Sports, Sirius Sports radio ... Inducted into the National Football Foundation Hall of Fame in 2010.

#### **TERRY DONAHUE**

Served as head coach for 20 years (1976-95) ... The winningest coach in school history with a record of 151-74-8 and the winningest coach in Pacific-10 Conference history with 98 league victories ... The first coach in NCAA history to win a bowl game in seven consecutive seasons (1982-88) ... His teams went on to win eight straight bowls overall ... Led UCLA to five Pac-10 titles, four Rose Bowls and a post-season record of 8-4-1 ... Won his final five games against USC, becoming the first coach in the history of the series to win five consecutive games, and finished with a 10-9-1 record in the series ... Inducted into the National Football Foundation Hall of Fame in 2000 ... Inducted into the UCLA Athletic Hall of Fame in 2001.

#### **KENNY EASLEY**

Played free safety for UCLA from 1977-1980 ... Became a starter in the second game of his freshman year... One of two three-time consensus All-Americans in UCLA and Pac-10 history (1978-80) ... First defensive four-time first-team All-Pac-10 player (1977-80) ... Ranks first on UCLA career interception list with 19 and fourth in career tackles with 374 ... Inducted into the UCLA Athletic Hall of Fame in 1991 ... Inducted into the National Football Foundation Hall of Fame in 1991.

#### **TOM FEARS**

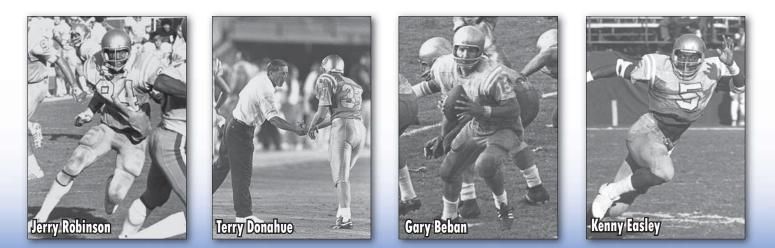
Tom played wide receiver in 1946-47 ... Earned All-Coast recognition as a senior ... Starred with the Los Angeles Rams of the NFL ... Inducted into the UCLA Athletic Hall of Fame in 1989 ... Inducted into the National Football Foundation Hall of Fame in 1976 ... First Bruin in the NFF and Pro Football Halls of Fame.

#### BILL KILMER

Bill played single-wing halfback in 1958-59-60 ... Named All-American in 1960 ... Team MVP in 1960 ... Led the nation in total offense that season ... Led UCLA in total offense, passing and punting in 1959-60 and both rushing and scoring in 1960 ... Went on to a highly successful NFL career as a quarterback with San Francisco, New Orleans and Washington ... Played in the 1973 Super Bowl with the Redskins ... Inducted into the National Football Foundation Hall of Fame in 1999.

#### DONN MOOMAW

Starting linebacker/center for UCLA from 1950-52 ... Earned All-American honors in 1950 and consensus honors in 1952 ... All-Conference from 1950-52 ... Fourth in the 1952 Heisman Trophy balloting ... Inducted into the National Football Foundation Hall of Fame in 1973 ... 1952 Academic All-American ... First round draft choice of Los Angeles Rams in 1953 NFL Draft ... Charter member of UCLA Athletic Hall of Fame and the GTE Academic All-America Hall of Fame.



#### JONATHAN OGDEN

Played offensive tackle in 1992-93-94-95 ... Consensus All-American in 1995 ... Twice selected All-Pac-10 (1994-95) ... Four-year starter ... Winner of 1995 Outland Trophy ... Runner-up for 1995 Lombardi Award ... Did not allow a sack as a senior and just one in his final two years ... Moved into the starting lineup midway through his true freshman season ... Selected in first round (No. 4 overall) by the Baltimore Ravens in the 1996 NFL Draft ... Selected to play in 11 Pro Bowls ... Played in the 2001 Super Bowl ... Retired on June 12, 2008 after 12 NFL seasons ... UCLA jersey was retired in Feb. of 1997 ... Selected to the National Football Foundation Hall of Fame in 2012.

#### **TOMMY PROTHRO**

Served as head coach from 1965-70 ... Compiled record of 41-18-3 and his winning percentage of .686 ranks second in UCLA history (three years minimum) ... Led UCLA to its first bowl win, a 14-12 victory over Michigan State in the 1966 Rose Bowl ... Four of his six teams ranked in the final UPITop 10 ... Coached UCLA's only Heisman Trophy winner (Gary Beban) ... Inducted into the UCLA Athletic Hall of Fame in 1986 ... Inducted into the National Football Foundation Hall of Fame in 1991.

#### **JERRY ROBINSON**

Starting linebacker for UCLA from 1976-78 and a reserve receiver in 1975 ... The nation's first three-time consensus All-American since SMU's Doak Walker in 1947-49 and the first-ever in Pac-10 and UCLA history (1976-78) ... All-Conference from 1976-78 ... Ranks first on UCLA career tackles list with 468 and first (161), second (159) and third (147) on the single-season lists ... 10th in the 1978 Hesiman Trophy balloting ... Inducted into the UCLA Athletic Hall of Fame in 1991 ... Inducted into the National Football Foundation Hall of Fame in 1996.

#### **RED SANDERS**

Served as head coach from 1949 through 1957, passing away shortly before the 1958 season ... Led UCLA to its only national championship in 1954 ... Compiled a record of 66-19 and his winning percentage of .773 is the highest in UCLA history ... Won three Pacific Coast Conference titles ... Charter member of the UCLA Athletic Hall of Fame ... Inducted into the National Football Foundation Hall of Fame in 1996.

#### **AL SPARLIS**

Al played guard in 1941-42-45 ... Named an All-American following the 1945 season ... Starter on UCLA's first Rose Bowl team in 1943 ... Returned to UCLA after a three-year stint in the U.S.Air Force ... Named team MVP in '45 ... Inducted into the National Football Foundation Hall of Fame in 1983.

#### **KENNY WASHINGTON**

Played halfback for UCLA from 1937-1939 ... UCLA's first All-American in 1939 ... All-Conference in 1939 ... Inducted into the National Football Foundation Hall of Fame in 1956, the first UCLA player so honored ... Ranks 16th on UCLA career rushing list with 1,915 yards (he ranked first from 1939 through 1972) and 16th in total offense with 3,206 yards ... Led the team in passing and rushing three straight seasons ... Charter member of the UCLA Athletic Hall of Fame.

## UCLA'S PRO FOOTBALL HALL OF FAME INDUCTEES

#### **TROY AIKMAN**

Inducted in 2006 ... Aikman was the quarterback for the Dallas Cowboys from 1989-2000 ... No. I selection of the 1989 NFL Draft ... First quarterback in NFL history to win three Super Bowls in a four-year span ... Winningest starting quarterback of any decade with 90 of 94 career wins occurring in 1990s ... Passed for 32,942 yards and 165 touchdowns in his 165 starts ... Posted 13 regular season and four playoff 300-yard passing games ... Named to six Pro Bowls.

#### **TOM FEARS**

Inducted in 1970 ... Fears played wide receiver for the Los Angeles Rams from 1948-56 ... During his career, he made 400 receptions for 5,397 yards and 38 touchdowns ... Led all NFL receivers in each of his first three seasons (1948-50) ... In 1950, he made 84 receptions for 1,116 yards and seven touchdowns ... Set a single-game record (since broken) with 18 receptions ... The first Bruin in the Pro Football and College Football Hall of Fame ... Passed away in 2000.

#### JIMMY JOHNSON

Inducted in 1993 ... Johnson played cornerback for the San Francisco 49ers from 1961-76 ... During his career, he made 47 interceptions for 615 yards... Played in five Pro Bowls ... Opponents usually avoided throwing in his area ... Brother of 1960 Olympic gold medalist Rafer Johnson.

#### **BOB WATERFIELD**

Inducted in 1965 (third Hall of Fame class) ... Waterfield played for the Cleveland Rams in 1945 and the Los Angeles Rams in 1946-52 ... Named NFL Most Valuable Player as a rookie in 1945 while leading the Rams to the league championship ... Led the NFL in passing in 1946 and 1951 and in touchdown passes in 1945 and 1946 ... Played both ways and made 20 career interceptions ... Led the NFL in field goals made in three separate seasons ... Passed away in 1983.



Bob Waterfield, 1965 \*Induction photos courtesy of Pro Football Hall of Fame



Tom Fears, 1970



Jimmy Johnson, 1993



Troy Aikman, 2006

Here is UCLA's list of all-time All-Americans. UCLA has had 94 first-team All-American selections (84 players), headed by three-time consensus choices Jerry Robinson and Kenny Easley. Robinson (1976-77-78), an inside linebacker, and Easley (1978-79-80), a free safety, are the only three-time consensus All-Americans in Pac-10 history.


The list also includes 1967 Heisman Trophy winner Gary Beban, 1988 Davey O'Brien Award winner Troy Aikman, Outland Trophy winners Jonathan Ogden (1995) and Kris Farris (1998), 1998 Unitas Award winner Cade McNown, 2005 Mackey Award winner Marcedes Lewis, 2009 Groza Award winner Kai Forbath and two-time All-Americans Donn Moomaw, Paul Cameron, Bob Davenport, John Lee, Rahim Moore and Chris Sailer. Sailer is the only Bruin to earn first-team All-America honors at two positions in the same season.

a	it two	o pos	sitions in the same season.				
	38		John Ryland, g (third team)	1980	*	Kenny Easley, s	2000
	39		Kenny Washington, h			Freeman McNeil, tb	
	42		Jack Lescoulie, g (third team)	1981	*	Tim Wrightman, te	2001
	45		Al Sparlis, g			Luis Sharpe, ot	
19	46	*	Burr Baldwin, e	1982		Tom Ramsey, qb (second team)	
			Ernie Case, b (second team)			Cormac Carney, wr (second team)	2002
			Don Paul, c (second team)			Karl Morgan, ng (second team)	2003
			Jerry Shipkey, b (second team)	1983	*	Don Rogers, s	
			Don Malmberg, g (second team)			Paul Bergmann, te (second team)	2004
19	47		Tom Fears, e (second team)			Mike Sherrard, wr (second team)	2005
			Mike Dimitro, g (third team)	1004		Duval Love, ot (third team)	*@
	50		Donn Moomaw, Ib	1984		John Lee, pk	2006
	51	*	Donn Moomaw, Ib (second team)			Duval Love, ot (second team)	
19	52	-1-	Donn Moomaw, Ib	1005	*	Neal Dellocono, lb (third team)	2007
			<b>Paul Cameron, hb</b> Ernie Stockert, e (second team)	1985	-1-	John Lee, pk	2007
10	53	*	Paul Cameron, hb			Mark Walen, dt (second team) James Washington, s (second team)	
	55	*	Jack Ellena, t			Jim McCullough, og (third team)	
17	77		Jim Salsbury, g	1986		Gaston Green, tb (second team)	2008
			Bob Davenport, fb	1700		Ken Norton, Jr., Ib (second team)	2000
			Primo Villanueva, b (second team)			James Washington, s (third team)	2009 ^:
19	55		Bob Davenport, fb	1987		Gaston Green, tb	2007
	55	*	Hardiman Cureton, g	1707		Ken Norton, Jr., Ib	
			Rommie Loudd, e			Troy Aikman, qb (second team)	
			Jim Brown, g			Carnell Lake, lb (second team)	2010
			Sam Brown, b (second team)			David Richards, ot (second team)	2010
19	56		Jim Matheny, c (second team)	1988	*#	Troy Aikman, gb	
			Esker Harris, g (second team)	1700		Charles Arbuckle, te	
19	57	*	Dick Wallen, e		*	Darryl Henley, cb	(First team
	•		Bill Leeka, t (second team)			Carnell Lake, lb	(
19	58		Bill Leeka, t			Frank Cornish, c (second team)	*Consensus
	60		Bill Kilmer, hb			Alfredo Velasco, pk (third team)	†Heisman Ti
	61		Ron Hull, c	1989		Frank Cornish, c	#Davey O'B
	62		Kermit Alexander, hb			Kirk Maggio, p	&Outland Tr
	65		John Richardson, dt (second team)			Charles Arbuckle, te (second team)	%Johnny Un @John Mac
19	66	*	Mel Farr, hb	1990		Roman Phifer, olb	^Lou Groza
19	66		John Richardson, dl			Eric Turner, s	
19	67		Gary Beban, qb			Scott Miller, wr (third team)	
		*	Don Manning, Ib	1991		Matt Darby, s	
			Larry Slagle, ot			Sean LaChapelle, wr (second team)	
19	69	*	Mike Ballou, Ib			Carlton Gray, cb (third team)	
			Floyd Reese, dt	1992	*	Carlton Gray, cb	66
19	70		Dave Dalby, c (third team)			Vaughn Parker, ot (second team)	3,
	71		Dave Dalby, c	1993		Marvin Goodwin, s	11
19	73		Jimmy Allen, db		*	Bjorn Merten, pk	DIT
			Efren Herrera, k		*	Jamir Miller, olb	D.L
		*	Kermit Johnson, rb			Craig Novitsky, og	
			James McAlister, rb			Vaughn Parker, ot	510
			Fred McNeill, de	100.4	*	J.J. Stokes, wr	
			Al Oliver, ot	1994		Kevin Jordan, fl	
19	75		Randy Cross, og			Donnie Edwards, olb (second team)	1
		*	Cliff Frazier, ng	1005		Darren Schager, p (second team)	1000
10	7/	*	John Sciarra, qb	1995	*0	Karim Abdul-Jabbar, tb	
19	76		Jeff Dankworth, qb		ň	Jonathan Ogden, ot	1
		*	Oscar Edwards, db Jerry Robinson, lb	1997		Mike Flanagan, c (third team) <b>Skip Hicks, tb</b>	1-1
10	77			177/	*	•	43
19	//		Jerry Robinson, lb			Chad Overhauser, ot	
			Manu Tuiasosopo, dt (second team) Gus Coppens, ot (third team)			Chris Sailer, pk Chris Sailer, p	100
10	78	*	Kenny Easley, s			Shaun Williams, fs	and a
17	/0		Jerry Robinson, lb			Larry Atkins, ss (second team)	and the
			Manu Tuiasosopo, dt (second team)			Cade McNown, qb (third team)	
19	79	*	Kenny Easley, s	1998	*&	Kris Farris, ot	Cha
.,			Freeman McNeil, tb (third team)			Cade McNown, qb	GIU
					/0	Larry Atkins, ss (second team)	

2000	*	Freddie Mitchell, wr
		Brian Polak, og (second team)
2001	*	Robert Thomas, lb
		DeShaun Foster, tb (second team)
		Kenyon Coleman, dt (third team)
2002		Mike Saffer, ot (second team)
2003	*	Dave Ball, de
		Brandon Chillar, lb (third team)
2004		Spencer Havner, lb
2005	*	Maurice Drew, kr
	*@	Marcedes Lewis, te
2006		Bruce Davis, de
	*	Justin Hickman, de
	*	Justin Medlock, pk
2007		Chris Horton, s
		Matthew Slater, kr
		Bruce Davis, de (second team)
		Trey Brown, cb (second team)
2008		Kai Forbath, pk (third team)
		Alterraun Verner, cb (fourth team)
2009	۸*	Kai Forbath, pk
		Rahim Moore, s
		Brian Price, dt
		Alterraun Verner, cb
2010		Rahim Moore, s
		Akeem Ayers, lb (second team)
		leff Locke, p (third team)


n selections in boldface, other selections noted)

us Selection Trophy Winner )'Brien Quarterback Award Winner Trophy winner Jnitas Award winner ackey Award winner za Award winner



## **UCLA'S FIRST-TEAM ALL-AMERICANS**

(Listed in alphabetical order)



#### KARIM ABDUL-JABBAR

Karim played tailback in 1992-94-95 ... Earned All-America honors in 1995 ... Set UCLA single-season rushing record with 1,567 yards in 1995 despite missing virtually two entire games ... The only player in school history to rush for over 200 yards in three consecutive games ... His 261 rushing yards at Stanford ranks No. 5 at UCLA ... Seventh player in Pac-10 history and first Bruin to rush for over 1,200 yards in back-to-back seasons ... Tied school record with eight games of 100+ yards in 1995, including four of at least 180 yards ... Ended his career ranked No. 3 in rushing with 3,182 yards (now No. 4) ... Selected in the third round of the 1996 NFL Draft by the Miami Dolphins and rushed for over 1,000 yards as a rookie ... Traded to the Cleveland Browns in 1999 and was also with the Indianapolis Colts.



#### **BURR BALDWIN**

Burr played end in 1941-42-46 ... Consensus All-American in 1946 ... UCLA's first consensus All-American ... 1946 team MVP and co-captain ... Seventh in 1946 Heisman Trophy balloting ... Played in UCLA's first two Rose Bowls ... Starter on UCLA's first regular-season unbeaten team (1946) ... Jersey number is retired ... Member of UCLA Athletic Hall of Fame.



#### **TROY AIKMAN**

Troy played quarterback in 1987-88 ... Earned consensus All-America honors in 1988 ... Won the Davey O'Brien award as the nation's top quarterback in 1988 and placed third in Heisman Trophy balloting ... Posted a 20-4 two-year record as a starter ... Led the Bruins to wins in the Aloha and Cotton Bowls ... Set school records with 24 touchdown passes in a season and four (tied) in a game (both since broken)  $\ldots$ Set school marks with 228 completions (since broken) in a season and 32 (since broken) in a game ... In his two-year career, he completed 406 passes (No. 5) for 5,298 yards (No. 6) and 41 touchdowns (No. 5) ... Named UCLA offensive MVP in 1988 ... Selected as the No. 1 pick of the 1989 NFL draft by the Dallas Cowboys and played from 1989-2000 ... First quarterback in NFL history to win three Super Bowls in a four-year span ... Inducted into the UCLA Athletics Hall of Fame in 1999 ... Inducted into the Pro Football Hall of Fame in 2006 ... Inducted into the National Football Foundation Hall of Fame in 2008.



#### DAVE BALL

Played defensive end in 2000-01-02-03, starting the final three seasons ... Earned consensus All-America honors as a senior (2003) ... Selected ABC-Chevrolet National Defensive Player of the Year ... One of five finalists for the Bronko Nagurski Trophy for National Defensive Player of the Year ... One of four finalists for the Lombardi Award, presented to the Nation's Top Lineman ... One of six finalists for the Ted Hendricks National Defensive End of the Year Award ... Winner of the Pop Warner Award as Top Senior Player on the West Coast ... Named Pac-10 Defensive Player of the Year by league's coaches ... Defensive winner of Morris Trophy, awarded to Pac-10's top lineman ... Tied for the national lead with 16.5 quarterback sacks in 2003, setting a new UCLA record ... Finished career with a school-record 30.5 sacks ... Made 27.5 sacks in his final two years (25 games)  $\ldots$  His 20.5 tackles for losses in 2003 rank No.5 on UCLA's single-season list and his 43.5 career tackles for losses rank No. 3 all-time ... Selected in the fifth round (first pick) of the 2004 NFL draft by the San Diego Chargers ... Has also been with the Carolina Panthers, New York Jets and Tennessee Titans.



#### KERMIT ALEXANDER

Kermit played halfback in 1960-61-62 ... Earned All-American honors in 1962 ... Two-time team MVP and All-Around Excellence award winner ... Team leader in pass receiving and kickoff returns in '61 and '62 ... 1962 rushing leader ... Also one of the team's top defensive players ... A first-round selection in the NFL draft by San Francisco ... Enjoyed a long NFL career from 1963-76 with San Francisco, Los Angeles and Philadelphia.



#### MIKE BALLOU

Mike played middle linebacker in 1967-68-69 ... Earned consensus All-America honors in 1969 ... Started 29 of 30 games in his career ... 1969 tri-captain ... Served as captain of his team in the Shrine All-Star Game ... Played the 1970 season with the Boston Patriots.



#### JIMMY ALLEN

Jimmy played defensive back in 1972-73... NamedAll-American in 1973... Started all 22 games in his career and the team posted a 17-5 record ... Team interception leader and Rookie of the Year in 1972... 1973 Leadership award winner... Set UCLA record with 100-yard interception return vs. California in 1973... Drafted in the fourth round by the Pittsburgh Steelers in 1974... Played for Pittsburgh and the Detroit Lions from 1974-81... Appeared in the 1975-76 Super Bowls with the Steelers.



#### **GARY BEBAN**

Gary quarterbacked the Bruins in 1965-66-67 ... Earned consensus All-America honors in 1967 ... Heisman Trophy winner in 1967 ... Three-time All-Coast performer ... Led team in total offense, passing and scoring in 1965-67 ... Finished fourth in the 1966 Heisman Trophy balloting ... Inducted into the National Football Foundation Hall of Fame in 1988 ... Still ranks in the top 10 all-time at UCLA in career passing yards (No. 10 with 4,087 yards), total offense (No. 6 with 5,358 yards) and touchdowns scored (No. 5 with 35) ... One of eight players to have his number retired ... A charter member of UCLA's Hall of Fame ... A second-round selection by the Los Angeles Rams, he also played a couple of seasons with the Washington Redskins.



#### **CHARLES ARBUCKLE**

Charles played tight end in 1986-87-88-89 ... Earned All-America honors as a junior in 1988 ... Second-team All-American in 1989 ... Led the team in receiving in 1989 (33) ... Had 73 career receptions, No. 3 among tight ends ... Selected in the fifth round of the 1990 NFL Draft by the New Orleans Saints ... Also a member of the San Diego Chargers and Indianapolis Colts ... Works as a college football analyst for ESPNU.



#### JIM BROWN

Jim played guard in 1954-55 ... Earned All-American honors in '55 ... Transferred from Santa Clara, which dropped its program ... Teamed with Hardiman Cureton to form perhaps the nation's top guard tandem ... Member of the 1954 National Championship team ... Team went 18-2 in his two seasons.



#### PAUL CAMERON

Paul played halfback in 1951-52-53 and earned consensus All-America honors in 1953 ... Team MVP in '51 and '53 ... Conference total offense leader in 1951 ... Rushing and scoring leader in 1953 ... Led Bruins to the 1954 Rose Bowl game ... Third in the '53 Heisman Trophy balloting and sixth in 1952 ... Bruins went 21-6-1 in his three seasons ... Had his jersey number retired ... Played in the NFL and the Canadian Football League.



#### JEFF DANKWORTH

Jeff played quarterback in 1974-75-76 ... Earned All-America honors in 1976 ... 1974 Rookie of the Year ... 1976 total offense leader and tri-captain ... Team offensive MVP in 1976 ... Finished 10th in Heisman Trophy balloting in 1976 ... Team posted 24-7-4 record in his three seasons ... NCAA Post-Graduate Scholarship winner ... NCAA Top 10 award winner ... Football Foundation Hall of Fame Scholarship winner.



#### FRANK CORNISH

Frank played center in 1986-87-88-89 ... Earned All-America honors in 1989 ... Three-year starter (1987-88-89) and started all 35 games during that span ... UCLA's offensive MVP in 1989 ... All-Pac-10 first-team in 1988 and second-team in 1989 ... Selected in the sixth round of the 1990 NFL Draft by the San Diego Chargers ... Played for San Diego, Dallas, Minnesota, Jacksonville and Philadelphia ... Played in the 1993 and 1994 Super Bowls with the Cowboys.




#### **BOB DAVENPORT**

Bob played fullback in 1953-54-55 ... First Bruin to earn backto-back All-American honors in 1954 and '55 ... Scored 25 touchdowns in 26 games during his three years ... Played for three Pacific Coast Conference champions and was a member of the 1954 National Championship team ... Member of two Rose Bowl teams ... 1955 team MVP ... Team posted a 26-4 record in his three seasons ... Went on to play a season in the Canadian Football League.



#### RANDY CROSS

Randy played center and guard in 1973-74-75 ... Named All-American in 1975 ... Starter in 28 of his 34 career games, including the final 23 ... Named team's outstanding lineman in 1974-75 ... Member of the 1976 Rose Bowl team which defeated top-ranked Ohio State ... Team went 24-7-3 in his three seasons ... Second-round selection of the 49ers in '76 NFL draft ... Played with San Francisco from 1976-88 and was on Super Bowl champion teams in '82, '85 and '89 ... Works as NFL television analyst ... Inducted into the National Football Foundation Hall of Fame in 2010.



#### **BRUCE DAVIS**

Four-year letterman (2004-05-06-07) as a defensive end and linebacker ... As a starting defensive end in 2006, he earned first-team All-America honors from CollegeFootballNews. com and SI.com ... Earned second-team honors (Walter Camp Foundation) in 2007 ... Twice second-team All-Pac-10 (2006-07) ... As a junior, ranked fourth (tied) in NCAA with 12.5 quarterback sacks and 18th in tackles for loss (1.35 average - 17.5) ...Tied for first in Pac-10 in sacks and was No. 2 in the conference in tackles for loss ... As a senior, made 12.0 sacks and 15.5 TFL ... Ranks tied for third (2006) and seventh (2007) on UCLA's season sack list and second with 29.0 career sacks ...Ranks fourth on UCLA list with 42.5 career TFL ... Made 47 tackles as a junior ... Made at least one sack in each of the final six regular-season games in 2006 ... Made 45 tackles as a senior ... In Las Vegas Bowl, made seven tackles, including 3.5 TFL and 2.5 sacks ... Selected by Pittsburgh in the third round of the 2008 NFL draft.



#### HARDIMAN CURETON

Hardiman played guard in 1953-54-55 and earned consensus All-America honors in 1955 ... 1955 team captain ... Member of the 1954 National Championship team ... Played on three Pacific Coast Conference championship teams ... Three-year starter on teams which produced a 26-4 record ... Played both offensive and defensive line ... Went on to play several years in the Canadian Football League ... A 2005 UCLA Hall of Fame inductee.




#### DAVE DALBY

Dave played center in 1969-70-71 ... EarnedAll-America honors in 1971 ... Started all 31 career games ... 1970-71 All-Coast selection ... 1971 co-captain and team MVP ... Enjoyed a long professional career with the Raiders from 1972-85 after being selected in the fourth round ... Appeared in the 1977, '81 and '84 Super Bowls.



#### KENNY EASLEY

Kenny played free safety in 1977-78-79-80 ... First player in Pac-10 history to be named a first-team All-League selection in four straight years ... UCLA's second three-time consensus All-American ... UCLA's all-time interception leader (19) ... Ranks fourth in career tackles (374) ... 1977 Rookie of the Year ... 1978 Most Improved Player ... 1979 Outstanding Player of the USC game ... 1980 Leadership award winner ... 1979-80 Defensive team MVP ... Finished ninth in the 1980 Heisman Trophy balloting ... His No.5 jersey has been retired ... First-round pick and No.4 selection overall by Seattle in the 1981 NFL draft ... Played from 1981-87 with the Seahawks ... Inducted into the National Football Foundation Hall of Fame and the UCLA Athletics Hall of Fame in 1991.



#### MATT DARBY


Matt played strong safety in 1988-89-90-91 ... Earned All-America honors in 1991 ... Four-year starter ... Led the team in tackles in 1991 with 85, including a team-best eight tackles for loss ... Finished his career seventh all-time in tackles with 332 (now No. 8) ... Selected by the Buffalo Bills in the fifth round of the 1992 NFL Draft and played in two Super Bowls with the Bills ... Played with the Arizona Cardinals in 1996-97.



#### OSCAR EDWARDS

Oscar played defensive back in 1975-76 ... Earned All-American honors in 1976 ... 1976 team MVP on defense ... 1976 tri-captain ... Had highs of 14 tackles each against USC and Arizona State in 1976 ...1975 Outstanding Defensive Player award ... Second team All-Coast selection in 1975 ... Had 165 tackles and the team posted a 18-4-2 record in his two seasons ... Transferred from Riverside City College.

## ALL-AMERICAN BRUINS



#### **JACK ELLENA**

Jack played tackle in 1952-53-54 ... Named a consensus All-American in 1954 ... An All-Conference performer in all three seasons ... Alternate team captain in 1954 ... Keyed the defense of UCLA's undefeated 1954 national championship team ... Finished seventh in the 1954 Heisman Trophy balloting ... Team posted 25-3 record in his three seasons ... Two-time Pacific Coast Intercollegiate Heavyweight wrestling champion ... Went on to play in both the NFL and the Canadian Football League.




#### CARLTON GRAY

Carlton played cornerback in 1989-90-91-92... Earned consensus All-America honors in 1992 ... Also named a GTEAcademic All-American in '92 ... Four-year starter ... Ranks second in UCLA history with his 16 career interceptions ... Picked off 11 passes in 1991 to set a UCLA single-season record ... National Football Foundation and College Hall of Fame Scholar-Athlete ... Won the NCAA "Today's Top Six" Award ... Chosen in the second round of the 1993 NFL draft by the Seattle Seahawks .. Played with the Seahawks, the Indianapolis Colts, the New York Giants and the Kansas City Chiefs ... Inducted into the UCLA Athletics Hall of Fame in 2004.



#### MEL FARR, SR.

Mel played halfback in 1964-65-66 ... Earned consensus All-American acclaim in '66 ... Named All-Coast in '65-66 ... Named Most Improved Player in '65 ... Named team MVP in '66 ... Team leader in rushing in '65-66 ... Seventh in the '66 Heisman Trophy balloting ... Team went 21-9-1 in his three seasons ... First-round pick and No.7 overall selection in the '67 NFL draft by Detroit ... Played with the Lions from 1967-73 and was NFL Rookie of the Year in 1967.



#### GASTON GREEN

Gaston played tailback in 1984-85-86-87 ... Named All-American in 1987 ... Ended his career as the all-time leading rusher at UCLA with 3,731 yards and the most 100-yard games with 20 ... Set a single-season record for most rushing yards with 1,405 (still No. 2), most rushing TDs with 17 (since broken) and most 100-yard games with eight ... Offensive MVP in '86 and '87 ... Eighth in the '87 Heisman Trophy balloting ... Team went 36-10-2 in his four seasons ... First-round selection (No. 14) of the LA Rams in the 1988 NFL draft ... Played in 1988-90 with the Rams, 1991-92 with the Denver Broncos and 1993 with the Raiders.



#### **KRIS FARRIS**

Kris played offensive left tackle in 1996-97-98 ... Started all 35 games of his career ... As a junior in 1998, he became UCLA's second-ever Outland Trophy winner ... Also selected one of 12 semi-finalists for the Rotary Lombardi Award ... Earned consensus All-America honors as a junior in 1998 ... Selected in the third round of the 1999 NFL Draft by the Pittsburgh Steelers ... Was also a member of the Buffalo Bills and Atlanta Falcons. ... Earned MBA from UCLA's Anderson School of Business in June 2009.



SPENCER HAVNER Four-year starter (2002-03-04-05) at linebacker ... Earned first-team All-America honors from cbssportsline.com and collegefootballnews.com as a junior in '04 ... Also named second-team All-American by Walter Camp Football Foundation ... Concluded his senior season ranked No. 3 on UCLA career tackles list (402)  $\dots$  Set a school record at the time with four career defensive touchdowns (three interceptions, one fumble recovery) ... Made II career interceptions, 2005, led UCLA with 99 tackles ... As a junior, led the Pac-10 and placed No. 7 (tied) in NCAA with his average of 11.36 tackles/g... His 125 tackles in '04 ranked 10th (tied) on UCLA's single-season list ... Semifinalist for Butkus Award (Nation's top linebacker) and Rotary Lombardi Award (nation's top lineman) as a junior and a senior ... Member of the Green Bay Packers in 2006-10.



#### **KAI FORBATH**

Kai was the Bruin place kicker in 2007-08-09-10 ... Earned consensus All-America honors in '09 ... Won Lou Groza Collegiate Place-Kicker Award as the nation's top place kicker in '09 ... Led nation in field goals per game (2.15) in '09 and his 28 field goals in '09 ranked No. 2 in UCLA history ... Tied NCAA record for best Fg% in under-40 yard kicks (19-19, 2009) ... Set an NCAA record by making two or more field goals in 31 games ... Had a streak of 40 straight made field goals from inside 50 yards over the 2009-2010 seasons ... Finished his Bruin career ranked tied for first in career field goals (85) and tied for second in career scoring (357) ... Made a school record total of 10 field goals of at least 50 yards during his career ... His .842 career field goal percentage is second in school history.



**CLIFF FRAZIER** Cliff played nose guard in 1974-75 ... Earned All-American honors for the 1975 season ... One of three captains for the 1975 squad ... Member of the 1976 Rose Bowl team which defeated top-ranked Ohio State ... 1975 team defensive MVP ... Second-round pick of the Kansas City Chiefs in the 1976 draft.



#### **DARRYL HENLEY**

Darryl played cornerback in 1985-86-87-88 ... Earned consensus All-America honors in 1988 ... Ranked fifth in the nation as a punt returner with a 13.3 average in 1988 ... Had scoring returns of 89 and 75 yards in '88 ... Also had a 74-yard scoring return in the 1987 season ... His 654 return yards set a school record (still No.4) ... Finished his career No.2 in career punt returns with 66 (now No. 5) ... Credited with 51 tackles and a team-high 16 pass breakups in 1988 ... Team went 37-9-2 in his four seasons ... Selected in the second round of the 1989 NFL draft by the Los Angeles Rams ... Played for the Rams from 1989-94.

#### **EFREN HERRERA**



Efren was the Bruin place-kicker in 1971-72-73 ... Named All-American in 1973 ... UCLA's scoring leader in 1971-72 ... Set seven school kicking records ... Connected on 121 of 127 PATs and 24 of 47 field goals in his career ... His 24 made field goals rank tied for 10th on the school career list ... His 193 career points rank No. 13 all-time at UCLA ... Drafted by the Detroit Lions in the seventh round in 1974 ... Played from 1974-82 with the NFL's Dallas, Seattle and Buffalo franchises ... Appeared in the 1978 Super Bowl with the Cowboys.



#### **MARVIN GOODWIN**

Marvin played safety in 1991-92-93 ... Earned All-America honors as a junior in 1993 ... Selected All-Pac-10 in 1993 ... Led Pac-10 with six interceptions during the regular season ... Led team in tackles (83) ... Made key theft at end of game to preserve 27-21 victory over USC that clinched Rose Bowl berth ... Two-year starter (1992-93) who started 23 straight games ... Selected in the fifth round of the 1994 NFL Draft by the Philadelphia Eagles.

**BRUIN FOOTBALL - THEN... NOW... FOREVER** 

107



#### SKIP HICKS

Skip played tailback in 1993-94-96-97 ... Earned first-team All-America as a senior ... Set a Pac-10 single-season record with 25 touchdowns as a senior and also became the Pac-10's all-time single-season scoring leader with 150 points (26 and 156 including the Cotton Bowl) ... Concluded his career as the all-time Pac-10 leader in touchdowns with 55 ... Finished his career with 3,140 yards (No. 6 in school history) and 330 points (No. 4) ... Only player in UCLA history to net over 100 yards in both rushing and receiving in a game ... Scored a school record four touchdowns in a game five times in his career ... Selected in the third round of the 1998 NFL draft by the Washington Redskins ... Also was with the Bears, Titans, Bengals and Panthers.



#### **JUSTIN HICKMAN**

Three-year starter (2004-05-06) at defensive end ... Earned consensus All-America honors as a senior in 2006 ... Named first-team All-America by Walter Camp Foundation, Sporting News and FWAA and second-team by Associated Press, SI.com and CollegeFootballNews.com ... One of six finalists for Ted Hendricks National Defensive End of the Year award Defensive winner of UCLA's Red Sanders Award for Most Valuable Player ... All-Pac-10 first-team in 2006 ... As a senior, ranked fourth (tied) in NCAA with 12.5 quarterback sacks and 10th in tackles for loss (19.0) ... Tied for first in Pac-10 in sacks and led conference in tackles for loss ... Ranks third (tied) on UCLA's season sack list and 10th with 19.5 career sacks ...Ranks sixth (tied) on UCLA's season TFL list and tied for 18th with 31.0 career TFL ... Made 42 tackles as a senior ... Made three sacks against Notre Dame as a senior.



#### CHRIS HORTON

Two-year starter (2006-07) and four-year letterman (2004-05-06-07) at strong safety ... As a senior, he earned first-team All-America acclaim from The Sporting News ... Also named first-team All-Pac-10 by the league's coaches and was defensive co-winner of UCLA's Paul I. Wellman Award for All-Around Excellence Ranked second on team as a senior with 90 tackles and his average of 6.92 was 24th in the Pac-10 ... Made 44 tackles in his final six games (7.3 avg.) ... Totaled a career-high 16 tackles at Washington State and had 3.0 sacks versus Arizona State . Started all 13 games ... As a junior in 2006, he started all 13 games and led the team with 95 tackles ... His average of 7.31 stops ranked ninth in the Pac-10 ... Led the team in tackles in six of the last eight games ... Started the final two games in 2005 after missing the first part of the season due to injury and was a key reserve in 2004 ... Made 238 tackles and three interceptions during his career ... Selected by the Washington Redskins in the seventh round of the 2008 NFL draft.



#### RON HULL

Ron played center in 1959-60-61 ... Earned All-American honors in 1961 ... 1961 team captain ... Last of the single-wing centers ... Conference champions in 1959 and '61 ... Member of the '62 Rose Bowl team which played Minnesota ... Team posted a 19-10-2 record in his career.

## KERMIT JOHNSON

#37

Kermit played running back in 1971-72-73 ... Named a con-sensus All-American in 1973 ... All-Coast selection in 1972-73 . Finished 10th in the 1973 Heisman Trophy balloting ... 1972 All-Around Excellence award winner ... 1973 tri-captain and MVP ... Set seven individual game, season and career records .. Had Pac-10 record 7.53 yards per carry average (since broken) in 1973 ... First Bruin to rush for over 1,000 yards in a single season (1,129 in 1973) ... Broke Kenny Washington's 34-year old UCLA career rushing record with 2,495 yards and still ranks 12th on the career list ... Went on to play a couple of seasons with the San Francisco 49ers after being a seventh-round selection in the 1974 draft.



#### MAURICE JONES-DREW

Two-year starter (2004-05) at tailback ... Earned unanimous first-team All-America honors as a kick returner as a junior (2005) ... Set NCAA record by averaging 28.5 yards on his 15 punt returns, including returns for touchdowns of 72, 66 and 81 yards ... Set a school record with 1,863 all-purpose yards (since broken) as a junior ... Also holds UCLA's career record with 4,688 all-purpose yards ... As a junior, he scored 20 touchdowns (T-No.2 on single-season list) and his 39 career touchdowns rank No. 4 ... Sixteen of those TDs measured at least 40 yards  $\dots$  Also ranks No. 2 (tied) for single-season scoring (120 points) and No. 10 on the career list (234)  $\dots$ Rushed for 1,007 yards as a sophomore and totaled 914 as a junior ... His 2,503 career rushing yards rank No. 11 on that list ... Semifinalist for the Doak Walker Award ... Second-round pick by Jacksonville in the 2006 NFL Draft ... Led the NFL in rushing in 2011.

#### **KEVIN JORDAN**

Kevin played wide receiver in 1992-93-94-95 ... Earned All-America honors as a junior in 1994 ... Led Pac-10 in receptions in 1994 ... Set a then-UCLA record with 1,228 receiving yards in 1994 ... Set regular-season record with 73 receptions in 1994 ... Completed his career ranked No. I at UCLA with 179 receptions (now No. 2) and 2,548 yards (now No. 3) ... Only Bruin to make at least 40 receptions in three seasons... Winner of UCLAAward for All-Around Excellence in 1995 after leading team with 43 receptions ... Played with the Arizona Cardinals, Cincinnati Bengals and Denver Broncos.



ഷ

#### **BILL KILMER**

Bill played single-wing halfback in 1958-59-60 ... Named All-American in 1960 ... Team MVP in 1960 ... Led the nation in total offense that season ... Led UCLA in total offense, passing and punting in 1959-60 and both rushing and scoring in 1960 ... Finished fifth in the 1960 Heisman Trophy balloting ... Went on to a highly successful NFL career as a quarterback with San Francisco, New Orleans and Washington ... Played in the 1973 Super Bowl with the Redskins ... Inducted into the National Football Foundation Hall of Fame in December 1999.



#### CARNELL LAKE

Carnell played linebacker in 1985-86-87-88 ... Earned All-America honors in 1988 ... National Football Foundation Hall of Fame Scholar Athlete award winner  $\dots$  Semifinalist for the Butkus Award and Lombardi Trophy  $\dots$  Finalist for the NCAA Top Six award ... Credited with 78 tackles and 12.5 tackles for loss in 1988 ... Led the Pac-10 in sacks in 1987 with 13, a then-UCLA record ... Totaled 25.5 career sacks, which ranks fourth all-time at UCLA ... Team went 37-9-2 in his four seasons ... Drafted in the second round by Pittsburgh in 1989, was an All-Pro defensive back for the Steelers and signed with Jacksonville in 1999 ... Inducted into the UCLA Athletics Hall of Fame in 2000 ... Played with the Baltimore Ravens in 2001 ... Served as Bruin assistant coach in 2009 season and joined the Steelers' coaching staff in 2011.



#### JOHN LEE

John served as the Bruin place-kicker in 1982-83-84-85 ... Named All-American in 1984 and consensus All-American in 1985 ... He was the fifth Bruin multi-year All-American ... Ended his career as the most prolific PAT and field goal specialist in NCAA, Pac-10 and Bruin history ... In 47 games, he booted 85 field goals in 100 attempts and converted 135 of 136 PATs, for career field goals in 100 accentings and converted 100 of 100 rots, for career field goals, accuracy (.857) and most field goals in a season ... UCLA's career scoring leader with 390 points ... Second-round selection of the St. Louis Cardinals in the 1986 NFL draft ... Played with the Cardinals in 1986.

#### BRUIN FOOTBALL - THEN... NOW... FOREVER

## **ALL-AMERICAN BRUINS**



#### BILL LEEKA

Bill played tackle in 1956-57-58 ... NamedAll-American in 1958 ...All-Coast selection in 1957 and '58 ... Quick and consistent player who went both ways ... Coach Red Sanders called him "one of the best tackles he had ever coached."




20

#92

#### JAMES McALISTER

James played running back in 1972-73 ... Named All-American in 1973 ... Teamed with Kermit Johnson to form one of the best backfields in school history ... Averaged 5.3 yards per carry and gained 1,492 yards in his career ... Team went 17-5 in his two seasons ... His 27-0 1/2 long jump has been a school record mark since 1973 ... Played in the NFL with the Philadelphia Eagles in 1975-76 and the New England Patriots in 1978 after being a sixth-round pick of the Raiders in 1974.



#### MARCEDES LEWIS

Three-year starter (2003-04-05) at tight end ... Won John Mackey Award as nation's top tight end as a senior ... Named first-teamAll-America by FWAA,Walter Camp Foundation and *The Sporting News* as a senior in 2005 ... First-team All-Pac-10 ... As a senior, he set UCLA season records for receptions (58), yards (741) and touchdown catches (10) by a tight end ... His career totals of 126 catches, 1,571 yards and 21 touchdowns are also UCLA tight end records ... His 21 career touchdown receptions rank No. 2 in school history behind J.J. Stokes while his 126 receptions rank No. 10 on the all-time list ... His 58 receptions in 2005 rank No. 8 (tied) on UCLA's single-season list ... As a junior, he was one of three finalists for the Mackey Award and earned second-team All-Pac-10 honors ... Made 32 receptions of 402 yards and seven touchdowns ... Caught 30 passes for 377 yards as a sophomore ... First-round pick by Jacksonville in 2006 NFL Draft.



#### **ROMMIE LOUDD**

Rommie played end in 1953-54-55 and was namedAll-American in 1955 ... Leading pass receiver on the '54 National Championship team ... Member of two Rose Bowl teams and three Pacific Coast Conference title teams ... Also played defense ... Team posted a 26-4 record in his three seasons ... Played in the NFL and the Canadian Football League.



#### **KIRK MAGGIO**

Kirk played punter for the Bruins in 1986-87-88-89 ... Earned All-America honors in 1989 ... Also selected first-teamAll-Pac-10 (1989) ... In his lone season as a regular, Kirk averaged 45.2 yards on 45 punts ... Ranked second in the nation with that 45.2 average and still ranks fourth on UCLA's single-season list.



#### DON MANNING

Don played linebacker in 1965-66-67 ... Earned consensus All-American honors in 1967 ... Named All-Coast in 1966-67 ... Team interception leader in 1966 ... Team posted a threeyear record of 24-5-2 ... Played in UCLA's first Rose Bowl victory following the 1965 season ... He and Gary Beban became the first Bruins to make consensus All-American in the same year.



#### **FREEMAN McNEIL**

Freeman played tailback in 1977-78-79-80 ... Earned All-America honors in 1980 ... Named All-Conference in 1979-80 ... 1979-80 UCLA rushing leader ... 1980 team scoring leader and Offensive Player vs. USC ... 1979-80 Offensive team MVP ... 1978 Most Improved Player ... Ended career as UCLA's top single-season rushing leader with 1,396 in 1979 (now No.3) and all-time career ball carrier with 3,195 yards (now second) ... First-round pick and No.3 selection overall by the NY Jets in the 1981 NFL draft ... Played from 1981-92 with the Jets.

#### FRED McNEILL

Fred played defensive end in 1971-72-73 ... Named All-American in 1973 ... Selected All-Coast in 1972-73 ... 1971 Rookie of the Year ... 1972 Leadership award winner ... 1972 team tackle leader ... 1973 team tri-captain ... Firstround pick (17th overall) of the Minnesota Vikings in the 1974 NFL draft ... Team advanced to the 1975 and '77 Super Bowls ... Played with the Vikings from 1974-85 ... Selected for induction into the UCLA Athletics Hall of Fame in 2012.

#### CADE McNOWN

Cade started 44 of his 47 career games as the Bruin quarterback in 1995-96-97-98, including the final 43 straight ... Earned consensus All-America honors in 1998 ... As a senior, he won the Johnny Unitas Golden Arm Award, placed third in balloting for the Heisman Trophy and was a finalist for the Davey O'Brien National Quarterback Award ... Set UCLA season records for passing yards (3,470), touchdown passes (25, since broken) and total offense (3,652) as well as single-game records in the same three categories (513, five, since broken, and 515) ... UCLA's career leader in total offense (11,285 yards - a Pac-10 record, since broken), passing yards (10,708) and touchdown passes (68) ... Compiled a record of 30-14 as a starter and led UCLA to a school-record 20 consecutive victories during his junior and senior seasons ... Finished eighth in the 1997 Heisman Trophy balloting ... Selected in the first round (No. 12) of the 1999 NFL Draft by the Chicago Bears ... Was also a member of the Miami Dolphins and San Francisco 49ers.

#### JUSTIN MEDLOCK

Four-year starter (2003-04-05-06) at place kicker ... Earned consensus All-America honors as a senior in 2006 ... Named first-team All-America by Associated Press, AFCA, Sporting News, FWAA, CollegeFootballNews.com and Scout.com ... A second-teamWalter Camp Foundation selection ... GrozaAward semifinalist in 2004-06... First-team All-Pac-10 in 2004-06 and second-team in 2005 ... As a senior, made 28 of 32 field goals (.875) ... Led NCAA in field goals per game (2.15) and ranked ninth (tied) in scoring (8.69 average) ... His 28 field goals rank No. 2 (tied) on UCLA's season list behind John Lee's 32 in 1984 and his 113 points rank fifth on UCLA's season list and second among kickers ... On UCLA's career lists, he ranks tied for second in points (357) and third in field goals with 70 (on 88 attempts) ... Set UCLA career records with 147 PATs and 148 PAT attempts and set another mark with a string of 113 consecutive PATs ... The first kicker in school history with two field goals of 50+ yards in the same game ... Had six 50-yard field goals in all ... Selected by Kansas City in the fifth round of the 2007 NFL draft.





#### **BJORN MERTEN**

Bjorn was the Bruin place kicker for four years (1993-94-95-96) ... Earned All-America honors in 1993 ... The only freshman in UCLA history to earn first-team All-America honors ... Became only the fourth player in NCAA history to earn first-team All-America honors as a freshman ... Made 21 of 26 field goals and ranked second in NCAA in field goals per game in 1993 ... His 21 field goals in 1993 rank sixth on the season list ... Ranks fourth at UCLA in career field goals (57) and fifth in career scoring (301 points).



#### **JAMIR MILLER**

Jamir played linebacker in 1991-92-93 ... Earned All-America honors in 1993 ... One of three finalists for the Butkus award ... Finalist for Football News' Defensive Player of the Year ... 1993 UCLA Defensive MVP and first-team All-Pac-10 Conference ... His 12.5 sacks that season ranks third (tied) on the all-time list and his 18.0 tackles for loss ranks eighth (tied) ... His 4.5 sacks in the 1993 BYU game set a school single-game record ... Sixth on the all-time sacks list (23.5) and tied for 11 th on the tackles for loss list (35.0)... Selected in the first round (No. 10) of the 1994 NFL Draft by the Arizona Cardinals and went on to earn All-Pro honors with the Cleveland Browns.



#### FREDDIE MITCHELL

Played wide receiver in 1998-99-00 ... Earned All-America honors in his junior season (2000) ... One of three finalists for the Biletnikoff Award ... Set a UCLA season record with 1,494 receiving yards in 2000, including a Bruin bowl record of 180 in the Sun Bowl ... The 1,494 receiving yards were the fifth-most in Pac-10 single-season history ... Ranked second nationally that season with his average of 119.45 receiving yards per game ... During his career, he made 119 receptions (No. 12) for 2,135 yards, sixth-most in school history, and 10 touchdowns ... Also threw four touchdown passes ... Selected in the first round (No.25 overall) of the 2001 NFL Draft by the Philadelphia Eagles ... Played in the 2005 Super Bowl.



#### **CRAIG NOVITSKY**

Played offensive guard and tackle in 1990-91-92-93 ... Earned All-America honors in 1993 ... All-Pac-10 in 1993 ... Sophomore All-American in 1991 ... Set UCLA record by starting 46 consecutive games — every game of his career ... Started his career at left tackle and shifted to left guard midway through 1992 season ... Started at guard, center and tackle as a senior ... Selected in the fifth round of the 1994 NFL Draft by the Saints ... Also a member of the Denver Broncos.



#### JONATHAN OGDEN

Jonathan played offensive tackle in 1992-93-94-95 ... Earned consensus All-America honors in 1995 ... Twice selected All-Pac-10 (1994-95) ... A four-year starter at left tackle ... Winner of 1995 Outland Trophy ... Runner-up for Lombardi Award ... Did not allow a sack as a senior and just one in his final two years ... Moved into the starting lineup midway through his true freshman season and was a fixture for the rest of his career ... Selected to the first round (No. 4 overall) by the Baltimore Ravens in the 1996 NFL Draft and earned All-Rookie honors ... Selected to play in 11 Pro Bowls ... Played in the 2001 Super Bowl ... Retired on June 12, 2008 after 12 NFL seasons ... His UCLA jersey was retired in Feb. of 1997 ... Selected to the National Football Foundation Hall of Fame in 2012 ... Also an NCAA champion (1996) shot putter.

#### AL OLIVER

Al played offensive tackle in the 1972 and 73 seasons ... Named an All-American in 1973 ... Transferred to UCLA from Cerritos College ... Started 10 games as a senior in 1973 ... Helped clear the way for running back Kermit Johnson who ran for 1,129 yards that season and set seven school marks ... Team went 9-2 in 1973 and was ranked 12<sup>th</sup> in the final AP poll ... Started three games in 1972 ... The Bruins defeated No. I-ranked Nebraska in 1972 to open the season and went on to post an 8-3 record ... Selected in the third round of the 1974 NFL draft by the Los Angeles Rams.



#### DONN MOOMAW

Donn played linebacker in 1950-51-52... Named an All-American in 1950 and a consensus All-American in 1952 ... UCLA's first two-time All-American ... Team posted a 19-7-1 record in his three seasons ... Twice named team MVP in '50 and '52 ... Co-captain in 1952 ... Fourth in the Heisman Trophy balloting in 1952 .... Had his jersey number retired ... National Football Foundation Hall of Fame member ... A first-round draft choice by the Los Angeles Rams in 1953.



#7/0

#### CHAD OVERHAUSER

Chad played on the Bruin offensive line in 1994-95-96-97 ... Earned All-America acclaim at tackle from the Associated Press, The Sporting News and Football Writers Assn. of America as a senior ... He started in 42 of his 46 career games, including the last 30 in a row ... 1997 season captain ... Played guard, tackle and center during his career ... Selected in the seventh round of the 1998 NFL draft by the Chicago Bears ... Also was a member of the Seattle Seahawks and the Houston Texans.



#### RAHIM MOORE

Rahim started all 37 games of his career (2008-10) at free safety ... Earned first-team All-America honors from Scout. com and second-team from AP and Walter Camp in 2009 and first-team honors from Sporting News in 2010 ... Led the nation with his 10 interceptions in 2009, the most by an NCAA FBS player since 2003 ... His total was one shy of the UCLA season record, set by All-American Carlton Gray in 1991 ... Concluded his three-year career ranked No. 4 (tied) in school history with 14 career interceptions...Second-round selection by the Denver Broncos in the 2011 NFL Draft.



#### VAUGHN PARKER

Vaughn played offensive tackle in 1990-91-92-93 ... One of UCLA's few four-year starters ... Earned All-America honors in 1993 ... One of just seven Bruins to earn first-team All-Pac-10 acclaim three times (1991-92-93) since the advent of two-platoon football in the early 1960s ... Second-team All-American in 1992 ... Started 43 games, including the final 32 of his career ... Selected in the second round of the 1994 NFL Draft by the San Diego Chargers ... Played in the 1995 Super Bowl ... Played II years in the NFL with Chargers and Washington Redskins.



#### KEN NORTON, JR.

Ken played linebacker in 1984-85-86-87 ... Earned All-America honors in 1987 ... Team's leading tackler in '86 (106 stops) and in '87 (125) ... Finalist for the Butkus Award in '87 ... Defensive MVP in '87 ... Twice named outstanding defensive player of the USC game ... Team went 36-10-2 in his four seasons ... Selected in the second round of the '88 NFL draft by the Cowboys ... Played for Dallas in 1988-93 and with the 49ers from 1994-2000 ... Only player in NFL history to play on three consecutive Super Bowl champions ('93 and '94 with Dallas, '95 with San Francisco).



#### **ROMAN PHIFER**

Roman played linebacker in 1987-88-90 ... Earned All-America honors in 1990 ... Selected All-Pac-10 in 1990 ... Ranked third on the team with 71 tackles ... Led team with nine tackles for losses ... Selected in the second round of the 1991 NFL Draft by the Los Angeles Rams ... Also played with the New York Jets ... Was a member of three Super Bowl championship teams, '02, '04 and '05, with the New England Patriots ... Has worked as an assistant coach with the Denver Broncos.


#### **BRUIN FOOTBALL - THEN... NOW... FOREVER**

# **ALL-AMERICAN BRUINS**



### **BRIAN PRICE**

Brian was a two-year starter and three-year contributor at defensive tackle (2007-08-09) ...As a junior in 2009, he earned first-team All-America honors from the AFCA and SI.com ... Named 2009 Pac-10 Conference Pat Tillman Defensive Player of the Year ... Selected UCLA's defensive MYP ... Ranked No. 3 (tied) in NCAA and No. 1 in Pac-10 with 23.5 tackles for loss in 2009 ...That total ranks No. 2 in UCLA history ...Also ranks No. 2 at UCLA with 44.5 career TFL, all in his final 29 games ... Semifinalist for the Bednarik Award for nation's top defensive player in '09 ...Selected in the second round of the 2010 NFL Draft by the Tampa Bay Buccaneers.



### FLOYD REESE

Floyd played defensive tackle and middle guard in 1967-68-69 ... Started in 28 of his 30 career games ... Earned All-America honors in 1969 ... Named Rookie of the Year in 1967 and team MVP in 1969 ... 1969 tri-captain and keyed one of UCLA's all-time best defenses ... Served as general manager of the Tennessee Titans from 1994-2006 ... Has worked on NFL coverage for ESPN ... Now an executive in the front office of the New England Patriots.



### JOHN RICHARDSON

John played defensive line in the 1964-65-66 seasons ... Named an All-American in 1966 ... Started all 10 games in 1966 for a team that finished fifth in the AP rankings and posted a 9-1 record ... Only one opponent scored more than 16 points against the Bruins that season ... At 254 pounds, he was the largest defensive lineman, to date, in school history ... Named a second-team All-American following the 1965 season in which he started each game, including the 1966 Rose Bowl win, UCLA's first bowl victory, over No. 1-ranked Michigan State ... Played both sides of the ball during the 1964 season ... Selected in the ninth round of the 1967 NFL draft by the Miami Dolphins ... Played with the Dolphins from 1967-71 and from 1972-73 with the Cardinals ... Was a member of the Dolphins' 1972 Super Bowl championship team.



### **CHRIS SAILER**

Served as the Bruin punter in 1995-96-97-98 and the punter/ place kicker in 1997-98 ... One of three finalists for the Lou Groza Award as the nation's top place kicker in 1997 when he made 15 straight field goals during the season ... Earned All-America acclaim as both a punter and place kicker in 1997 ... Set a school record with a 56-yard field goal vs. Oregon in 1997 ... Concluded his career ranked fourth (now seventh) in school history in field goals (33), fifth (now ninth) in punting average (41.99) and seventh (now 12th) in scoring (213 points) ... Set school records for punts (241) and yardage (10,120) which have since been broken ... One of just four players in school history to score over 100 points in a season twice.



#64

### JIM SALSBURY

Jim was a four-year letterwinner who played guard in 1951-52-53-54 ... Earned All-American honors in 1954 ... Named All-Coast in 1952 and 1954 ... An outstanding and dominating blocker ... A big reason the 1954 national champions averaged over 40 points per game ... Team posted 30-6-1 record in his four seasons ... Went on to play for the Detroit Lions and the Green Bay Packers from 1955-58.



### **JOHN SCIARRA**

John played quarterback in 1972-73-74-75 ... Named a consensusAll-American in 1975 ... 1973 LeadershipAward winner ... Team Offensive MVP in 1974-75 ... 1975 tri-captain ... Led Bruins to a win in the 1976 Rose Bowl over top-ranked Ohio State and was named Player of the Game ... Ranks tenth in career total offense (4,464 yards), 21st in career passing (148 completions) and 20th in rushing (1,813 yards) ... Finished seventh in the 1975 Heisman Trophy balloting ... Team went 32-10-3 in his four seasons ... NCAA Post-Graduate scholarship winner ... National Football Foundation Scholar-Athlete ... NCAA Top 10 award winner ... Played in the Canadian Football League and with the Philadelphia Eagles from 1978-83 ... Member of the 1981 Eagles Super Bowl team.



### JERRY ROBINSON

Jerry played linebacker in 1976-77-78 after lettering as a receiver in 1975 ... First Bruin to earn consensus All-American honors in three straight years (1976-77-78) and the nation's first since Doak Walker of SMU in 1947-48-49 ... Led team in tackles in 1977-78 ... Still holds the UCLA record for career tackles (468) and ranks one, two and three on the season list ... Finished 10th in the 1978 Heisman Trophy balloting ... His No. 84 has been retired ... 1979 first-round draft choice by Philadelphia ... Played for the Eagles in the 1981 Super Bowl and enjoyed a 13-year NFL career with the Eagles and Raiders ... Inducted into the UCLA Athletics Hall of Fame in 1991 ... Inducted into the National Football Foundation Hall of Fame in December 1996.



### **DON ROGERS**

Don played safety in 1980-81-82-83 ... Named consensus All-American in 1983 ... Team leader in tackles in three straight seasons and ranks No. 2 with 405 career tackles ... Ranks fourth (tied) with 14 career interceptions ... Selected co-Player of the Game in the 1983 Rose Bowl ... Chosen outstanding player of the 1983 USC game ... Named Defensive MVP of the 1983 season ... Appeared in two straight Rose Bowl games and was credited with 16 tackles and two interceptions ... Team posted 33-11-3 record in his four seasons ... First-round selection by Cleveland in the 1984 NFL draft ... Played with the Browns in 1984-85.



### LUIS SHARPE

Played offensive tackle for the Bruins in 1978-79-80-81 ... Named All-American in 1981 ... UCLA's Rookie of the Year for the 1978 season ... Team Offensive MVP and Leadership award winner in 1981 ... Played on two bowl teams, Fiesta (1978) and Bluebonnet (1981) ... First-round pick (No. 16 overall) of the St. Louis Cardinals in the 1982 NFL draft ... Played with the Cardinals in 1982-84 and again in 1985-94 ... Three-time Pro Bowl selection.

### LARRY SLAGLE

Larry played offensive line in the 1965-66-67 seasons ... Named an All-American in the 1967 season ... Co-captain of the 1967 Bruin team which featured Heisman Trophy winner Gary Beban ... Earned honorable mention all-conference honors in 1966 ... Started for most of the '65 season and was a member of the '66 Rose Bowl winning Bruin team... Team went 24-5-2 in his three seasons ... Selected in the 11 th round of the '68 NFL draft by the St. Louis Cardinals ... Played from 1968-71 in the Canadian Football League for Winnipeg.

111

£777




### MATTHEW SLATER

Earned two letters (2006 and 2007) and was a member of the squad for four seasons (2004-05-06-07) ... As a senior, he earned first-team All-America honors as a kick returner from SI.com ... Enjoyed a spectacular season returning three kickoffs for touchdowns ... Led the Pac-10 and ranked 12th in the NCAA with his average of 29.00 yards on 34 kickoff returns ... His season average set a new school record, as did his 986 return yards and his 34 returns (both since broken) ...Scored on kickoff returns of 85 (Washington), 100 (at Arizona) and 89 yards (Arizona State) ... The three touchdowns set UCLA records for a season and a career ... His 986 return yards rank sixth on UCLA's career list as well as No. 4 on the season list ...Also made 25 tackles, mostly on special teams coverage units ... Played both defensive back (2006-07) and wide receiver (2004-05) during his career, and blossomed on special teams as a senior ... Selected in the fifth round of the 2008 NFL Draft by the New England Patriots and played in the 2012 Super Bowl.



### AL SPARLIS

Al played guard in 1941-42-45 ... Named an All-American following the 1945 season ... Starter on UCLA's first Rose Bowl team in 1943 ... Returned to UCLA after a three-year stint in the U.S. Air Force ... Named team MVP in '45 ... Inducted into the National Football Foundation Hall of Fame in 1983 ... Was a pilot in three wars and earned 11 military campaign medals.



#1

#82

### ALTERRAUN VERNER

Alterraun was a three-year starter and four-year contributor (2006-07-08-09) at defensive back ... Earned first-team All-America honors from Rivals.com ... The epitome of the student-athlete, on-and-off the field ... Scored five touchdowns in his career - four interceptions and a blocked field goal return. tying the school record for defensive TDs ... Made 37 starts at cornerback ... His 13 career interceptions rank No.8 (tied) on that UCLA list ... Made 279 career tackles to rank No. 19 on that chart ... Twice named first-team Pac-10 All-Academic and second team once ... Selected in the fourth round of the 2010 NFL Draft by the Tennessee Titans and started as a rookie.

### **DICK WALLEN**

Dick played end for three seasons from 1956-57-58 ... He was named a consensus All-American in 1957 ... Team MVP in the 1957 season ... Led the team in pass receiving for three straight years ... Led the team in interceptions in 1957 and in scoring in 1958 ... Made a then-school record 10 catches in a game vs. Florida in 1958.

# *∰*18

### J.J. STOKES

J.J. played wide receiver in 1991-92-93-94 ... Earned consensus All-America honors as a junior in '93 ... Seventh in the Heisman Trophy balloting in 1993 ... Finalist for Football News Offensive Player of the Year award ... 1993 Pac-10 Conference Offensive Player of the Year ... Set a school record with 82 catches in 1993 ... His 17 touchdown passes established a school record and tied the conference mark ... Set a Rose Bowl game record in 1994 contest with 14 catches for 176 yards ... Ranks No. I at UCLA with 28 career touchdown receptions, No. 4 in yardage (2,469) and No. 4 in receptions (154) ... Selected in first round (No. 10) of the 1995 NFL Draft by the 49ers ... Played with Jacksonville and the Super Bowl champion New England Patriots in 2003.



### **ROBERT THOMAS**

Played middle linebacker in 1998-99-00-01 ... Earned consensus All-America honors as a senior (2001) ... One of three finalists for the Butkus Award, presented annually to the nation's top linebacker ... Selected Pacific-10 Conference Defensive Player of the Year by the league's coaches ... Set a school record with 26.0 tackles for loss in 2001 and finished his career with 41 tackles for loss, now No.6 on the career list ... Led UCLA with III tackles and his average of 10.1 tackles per game ranked No. I in the Pac-10 ... Ranks 13th on career tackles list with 293 ... Made 18 tackles vs. Washington State as a senior in 2001 Selected in the first round of the 2002 NFL draft by the St. Louis Rams ... Also played with the Raiders and Redskins.



### **ERIC TURNER**

Eric played free safety at UCLA 1987-88-89-90 ... Earned All-America honors in '90 ... Jim Thorpe Award semifinalist in '90 ... Selected UCLA's defensive MVP ... Three-year starter (1988-90) ... Led team in tackles in '90 (93) and ranked second in '89 (141) ... Led team in interceptions in '90 ... Fifth in career tackles (369); fourth (tied) in interceptions (14) ... First-team Freshman All-American (1987) and Sophomore All-American (1988) ... No.2 selection in the 1991 NFL Draft by the Cleveland Browns ... Played with the Browns/Ravens from 1991-96 and with the Oakland Raiders from 1997-99 ... Inducted into the UCLA Hall of Fame in 2008.



### **KENNY WASHINGTON**

Kenny played halfback in 1937-38-39 ... UCLA's first football All-American in 1939 ... Team MVP in '37 and '39 ... National total offense leader with 1,370 yards in '39 ... Career rushing total of 1,915 yards was a UCLA record which stood for 34 years (still No. 17) ... His No. 13 jersey was the first to be retired at UCLA ... Inducted into the National Football Foundation Hall of Fame in 1956 ... Played for the L.A. Rams in 1946-48, breaking the NFL color barrier that had stood since 1934.



601


### SHAUN WILLIAMS

Played safety in 1994-95-96-97 ... Earned All-America honors in his senior season ... Three-year starter ... Named to the 1997 first-team all-conference team ... Ranked among the team's top three tacklers in the 1995-97 seasons ... Tied for the team tackle lead in 1997 ... Rated as the nation's top free safety by The Sporting News ... Named Outstanding Defender in the 1996 USC game ... First-round selection of the New York Giants in the 1998 NFL draft ... Played in the 2001 Super Bowl ... Played nine seasons in the NFL.



Tim played tight end in 1978-79-80-81 ... Named consensus All-Américan in 1981 ... Named All-Pac-10 in 1980-81 ... UCLA's Rookie of the Year in 1978 ... Leading receiver in 1979 ... Winner of the team All-Around Excellence award in 1979 and 1981 ... Finished his Bruin career as the No. 2 all-time receiver with 73 catches ... Named to the 1981 Academic All-American team ... Third-round selection of the Bears in the 1982 NFL draft ... Member of the 1986 Chicago Bears Super Bowl team ... Played in the United States Football League (first member of the Chicago Blitz) and then with the Bears again in 1985-87... Inducted into the UCLA Athletics Hall of Fame in 2003.

# **UCLA & THE HEISMAN TROPHY**




Drew Olson finished eighth in the 2005 Heisman Trophy voting after a senior season that saw him finish No. 5 in the nation in passing efficiency (161.60) and No. 2 nationally in touchdown passes (34). His 301.3 passing efficiency rating in the 2005 Arizona State game (27 att., 22 comp., 510 yards, 0 int., 5 tds) set a Pac-10 record.


# UCLA's Top 10 Heisman Trophy Finishes

Player, Pos.	Year	Place
Drew Olson, qb	2005	8th
Cade McNown, qb	1998	3rd
Cade McNown, qb	1997	8th
J.J. Stokes, wr	1993	7th
Troy Aikman, qb	1988	3rd
Gaston Green, rb	1987	8th
Tom Ramsey, qb	1982	7th
Kenny Easley, db	1980	9th
Jerry Robinson, Ib	1978	l 0th
Jeff Dankworth, qb	1976	l 0th
John Sciarra, qb	1975	7th
Kermit Johnson, rb	1973	l 0th
Gary Beban, qb	1967	lst
Gary Beban, qb	1966	4th
Mel Farr, Sr., rb	1966	7th
Billy Kilmer, hb	1960	5th
Jack Ellena, t	1954	7th
Paul Cameron, hb	1953	3rd
Donn Moomaw, Ib	1952	4th
Paul Cameron, hb	1952	6th
Burr Baldwin, e	1946	7th

THE HEISMAN MEMORIAL TROPHY AWARDED ANNUALLY TO THE OUTSTANDING COLLEGE FOOTBALL PLAYTER IN A UNITED STATES BY THE DOWNTOWN ATHLETIC CLUB OF NEW YORK CITY, IN







# **GARY BEBAN – 1967 HEISMAN TROPHY WINNER**

# PASSING 1967

Opponent	PA	PC	Pct	PI	Yds	Tds
Tennessee	20	9	.450	2	107	0
at Pittsburgh	10	5	.500	0	69	0
at Washington State	14	7	.500	0	128	1
at Penn State	16	10	.625	1	108	0
California	14	10	.714	0	133	2
at Stanford	7	3	.429	1	50	0
Oregon State	18	10	.555	1	157	0
Washington	22	14	.636	I	289	3
at USC	24	16	.667	1	301	2
Syracuse	11	3	.273	I	17	0
Totals	156	87	.558	8	1,359	8

# **RUSHING 1967**

Opponent	Att	<b>Net Yds</b>	Tds
Tennessee	21	72	2
at Pittsburgh	13	15	2
at Washington State	10	10	1
at Penn State	19	I	I.
California	13	51	1
at Stanford	21	81	2
Oregon State	16	21	I.
Washington	7	44	1
at USC	16	-59	0
Syracuse	9	-9	0
Totals	145	227	11

# **BEBAN'S CAREER PASSING**

Year	PA	PC	Pct	Yds	TD
1967	156	87	.558	1,359	8
1966	157	78	.497	1,245	6
1965	152	78	.513	1,484	9
Totals	465	243	.523	4,087	23


# **BEBAN'S CAREER RUSHING**

Year	Att	<b>Net Yds</b>	Tds	
1967	145	227	11	
1966	123	454	10	
1965	194	590	14	
Totals	462	1,271	35	

114

# **BEBAN NOTES ...**

- 1967 Heisman Trophy winner
- 1967 Maxwell Award winner
- 1967 Columbus Touchdown Club Player
   of the Year
- 1967 Washington, D.C. Touchdown Club Player of the Year
- 1967 National Football Foundation Scholar-Athlete
- 1967 Unanimous All-American
- 1967 First-team All-AAWU
- 1966 Fourth-place finisher in Heisman Trophy voting
- 1966 First-team All-AAWU
- 1965 Third-team All-American
- 1965 First-team All-AAWU
- Led team to a record of 24-5-2 in his three varsity seasons



# **UCLA AWARD WINNERS**

# TROY AIKMAN – 1988 DAVEY O'BRIEN NATIONAL QB AWARD WINNER 1088 STATISTICS

1/00 5171151							
Opponent	PA	PC	Pct	PI	Yds	Tds	Lg
San Diego State	18	14	.778	0	163	3	43
Nebraska	22	13	.591	I	205	3	57
Long Beach State	25	17	.680	0	272	3	69
at Washington	26	16	.615	I.	175	I.	48
Oregon State	36	24	.667	2	288	4	30
at California	32	21	.656	0	322	2	52
at Arizona	29	20	.690	I.	283	3	55
Washington State	44	27	.614	1	325	1	33
at Oregon	23	12	.522	0	114	I.	20
Stanford	24	13	.542	I.	135	0	27
USC	48	32	.667	I.	317	2	26
Arkansas (Cotton Bowl)	27	19	.704	I.	172	I	35
Totals	354	228	.644	9	2,771	24	69

## AIKMAN'S CAREER PASSING NUMBERS

/	PA	PC	Pct	PI	Yds	Tds
1988	354	228	.644	9	2,771	24
1987	273	178	.652	8	2,527	17
Totals	627	406	.648	17	5,298	41

## **AIKMAN NOTES**.

• No. I selection in 1989 NFL Draft (Dallas)

- 1988 Davey O'Brien National Quarterback Award winner (UCLA's first)
- 1988 Quarterback Club of Washington, D.C. National Quarterback Award winner
- 1988 Third-place finisher in Heisman Trophy voting
  One of three 1988 finalists for AFCA "Coaches Choice" Player of the Year
- 1988 Consensus All-American (UPI, Walter Camp Foundation, The Sporting News, Football News)
- 1988 UPI West Coast Player of the Year
- 1987 Pac-10 Offensive Player of the Year
- 1987 Second-team All-American
- Led team to 20-4 record in two years
- Played 12 seasons for the Dallas Cowboys, leading them to three Super Bowl championships

# CADE McNOWN – 1998 JOHNNY UNITAS GOLDEN ARM AWARD WINNER



Cade McNown with Johnny Unitas

# **1998 STATISTICS**

Opponent	PA	PC	Pct	PI	Yds	Tds	Lg
Texas	30	20	.667	1	339	3	79
at Houston	32	17	.531	1	315	1	61
Washington State	27	14	.519	1	205	1	51
at Arizona	24	10	.417	0	171	2	64
Oregon	36	20	.556	2	395	3	60
at California	27	15	.556	0	182	2	35
Stanford	31	19	.613	2	254	1	53
at Oregon State	37	23	.622	1	377	4	61
at Washington	24	12	.500	0	233	0	61
USC	20	12	.600	2	146	1	42
at Miami	35	26	.743	0	513	5	77
Wisconsin (Rose Bowl)	34	19	.559	1	340	2	44
Totals	357	207	.580	П	3,470	25	79

# McNOWN'S CAREER PASSING NUMBERS

	PA	PC	Pct	PI	Yds	Tds
1998	357	207	.580	11	3,470	25
1997	312	189	.606	6	3,116	24
1996	336	176	.524	16	2,424	12
1995	245	122	.498	8	1,698	7
Totals	1,250	694	.555	41	10,708	68

- McNOWN NOTES ... No. 12 selection in 1999 NFL Draft (Chicago Bears)
- 1998 Johnny Unitas Golden Arm Award winner (UCLA's first)
- 1998 Quarterback Club of Washington, D.C. National Quarterback Award winner
- 1998 Third-place Heisman Trophy finisher
- 1998 First-Team All-American (Kodak, Associated Press)
- 1998 Pop Warner Award winner (top player on West Coast)
- 1998 Pac-10 Offensive co-Player of the Year
- Led team to a school-record 20 consecutive victories during the '97 and '98 seasons
- Finished his career ranked No. 1 in total offense (11,285 yards) and No.3 in career passing yards (10,708) in the Pac-10 Conference
- UCLA career leader in total offense (11,285 yards), passing yards (10,708), touchdown passes (68), completions (694) and attempts (1,250)

**BRUIN FOOTBALL - THEN... NOW... FOREVER** 

- UCLA season leader in total offense (3,652 yards) and passing yards (3,470)
- UCLA single-game leader in total offense (515 yards), passing yards (513) and touchdown passes (5)
- Bruins went 32-15 in his four seasons



Troy Aikman and former Cotton Bowl president Jim Brock

# JONATHAN OGDEN - 1995 OUTLAND TROPHY WINNER



## **OGDEN NOTES** ...

- Selected for National Football Foundation Hall of Fame in 2012
- Member of '01 Super Bowl Champion Baltimore Ravens
- I I-time Pro Bowl NFL lineman
- In 1997, became the eighth Bruin to have his jersey retired
- No. 4 selection in 1996 NFL Draft (Baltimore)
- 1995 Outland Trophy Winner (UCLA's first)
- 1995 Columbus Touchdown Club Lineman of the Year
- 1995 UPI Lineman of the Year
- 1995 Morris Trophy Winner
- 1995 Rotary Lombardi Award runner-up
- 1995 Unanimous First-team All-American (AFCA, AP, Walter Camp, UPI, Football News, College Sports, The Sporting News, College & Pro Football Newsweekly, Football Writers Assn. of America) • 1995 First-team All-Pac-10
- UCLA's Red Sanders Award for Most Valuable Player 1995
- In 1995, led UCLA to its Highest Rushing Average (4.7) since 1976
- 1994 Third-team All-American
- 1994 First-team All-Pac-10
- 1993 Second-team Sophomore All-American
- 1992 First-team Freshman All-American




Jonathan Ogden and former UCLA head coach Terry Donahue

# **KRIS FARRIS – 1998 OUTLAND TROPHY WINNER**

# **FARRIS NOTES** ....

- 1998 Outland Trophy Winner
- 1998 First-team All-American (Walter Camp Football Foundation, Associated Press, Football Writers Association of America, The Sporting News, Football News, College & Pro Football Newsweekly, Football Digest)
- · One of 12 semi-finalists for the Rotary Lombardi Award
- Led UCLA to its second-highest rushing average (4.5) since 1986
- · Did not allow a sack during his junior season on a unit that allowed just 10 during the regular season
- Third-round selection (No. 74) in 1999 NFL Draft (Pittsburgh Steelers); Also was a member of the Buffalo Bills and the Atlanta Falcons
- · Bruins went 25-10 during his three seasons
- · Earned his MBA from UCLA's Anderson School of Business in June 2009





116

# **UCLA AWARD WINNERS**

# MARCEDES LEWIS – 2005 JOHN MACKEY AWARD WINNER

# **LEWIS NOTES** ...

- No. 28 selection in first round of 2006 NFL Draft (Jacksonville)
- 2005 John Mackey Award Winner (UCLA's first)
- 2005 first-team All-American by FWAA, Walter Camp, Sporting News
- 2005 first-team All-Pac-10 Conference selection
- Set school single-season tight end records for receptions (58), receiving yards (741) and touchdown receptions (10)
- Set UCLA career tight end records for receptions (126), receiving yards (1,571) and touchdown receptions (21)
- No. 2 in UCLA history in career touchdown receptions (21)
- No. 8 on UCLA all-time receptions list (126)
- Played in 2006 Senior Bowl
- 2004 John Mackey Award finalist (one of three)

Years	No	Yds	Avg	TD	Lg
2002	6	51	8.5	I	16
2003	30	377	12.6	3	38
2004	32	402	12.6	7	29
2005	58	741	12.8	10	40
Totals	126	1,571	12.5	21	40

### **Career Highs**

Receptions: 11 vs.Arizona, 2005 Receiving Yards: 131 vs.Arizona, 2005, San Diego State, 2005 Receiving Touchdowns: 3 vs.Arizona, 2004



E@World

6



Marcedes Lewis with John Mackey

# KAI FORBATH - 2009 LOU GROZA AWARD WINNER

# FORBATH NOTES ....

- 2009 Lou Groza Award Winner (UCLA's first)
- 2009 first-team All-American by AFCA, Walter Camp, Sporting News, FWAA, Phil Steele, Rivals.com
- 2009 first-team All-Pac-10 Conference selection
- 2010 second-team All-Pac-10 Conference selection
- Led the nation in field goals per game in 2009 (2.15)
- Tied NCAA record for best Fg% in under-40 yard kicks (19-19, 2009)
- Made 28 of 31 field goal attempts and 24 of 25 PATs for 108 points in 2009
- No. I (tied) in UCLA career field goals with 85, two shy of the NCAA record at the time his career ended
- No. 2 (tied) in UCLA career scoring with 357 points
- No. I in UCLA career field goals of 50 or more yards (10)
- Set numerous NCAA records, such as:
- most field goals by a freshman (25 in 2007);
- highest percentage of field goals made, under 40 yards, in a season tied (1.000% - 25 of 25 in 2009);
- most times kicking two or more field goals in a game for a season tied (10 in 2007);
- most times kicking two or more field goals in a game for a career (31)
- Most times kicking three or more field goals in a game for a career tied  $({\rm I}\,{\rm 3})$

Years	Total	1-19	20-29	30-39	40-49	50+	Lg	PAT	РТ
2007	25-30	0-0	7-9	8-8	5-8	5-5	54	30-30	105
2008	19-22	2-2	6-7	6-7	4-5	1-1	53	21-22	78
2009	28-31	0-0	8-8	11-11	6-6	3-6	53	24-25	108
2010	13-18	0-0	2-2	4-4	6-11	-	51	27-27	66
Totals	85-101	2-2	23-26	29-30	21-30	10-13	54	102-104	357

**BRUIN FOOTBALL - THEN... NOW... FOREVER** 

# **#5 KENNY EASLEY**

Played free safety for UCLA from 1977-1980 and started from the second game of his freshman year... Only the second three-time consensus All-American in UCLA and Pac-10 history (1978-80) ... First and only defensive four-time first-team All-Pac-10 player in league history (1977-80) ... Ranks first on UCLA career interception list with 19 and fourth in career tackles with 374 ... Also ranks ninth in career punt returns (45) ... 1981 first-round draft choice of Seattle Seahawks (No. 4 pick) ... AFC Defensive Player of the Year in 1984 ... Played in five Pro Bowls and wasAll-Pro four times ... Inducted into the UCLA Athletic Hall of Fame in 1991 ... Inducted into the National Football Foundation Hall of Fame in December 1991.

# **#13 KENNY WASHINGTON**

Played halfback for UCLA from 1937-1939 ... Named UCLA's firstAll-American in 1939 ... All-Conference in 1939 ... Inducted into the National Football Foundation Hall of Fame in 1956, the first UCLA player so honored ... Ranks 16th on UCLA career rushing list with 1,915 yards (he ranked first from 1939 through 1972) and 16th in total offense with 3,206 yards ... Led the team in passing and rushing three straight seasons ... Charter member of the UCLA Athletic Hall of Fame ... Played for the L.A. Rams in 1946-48, breaking the NFL color barrier that had stood since 1934.

# **#16 GARY BEBAN**

UCLA's starting quarterback from 1965-67 ... Only UCLA player to win HeismanTrophy (1967) ... Consensus All-American in 1967 ... All-Conference in 1965-67 ... Inducted into the National Football Foundation Hall of Fame in 1988 ... Ranks ninth in UCLA career passing yards with 4,087 and sixth in career total offense with 5,358 yards ... Ranks fifth in school history with 35 career touchdowns scored and 11th in scoring (214 points) ... Led the team in passing and total offense from 1965-67 ... Charter member of UCLA Athletic Hall of Fame.

# **#34 PAUL CAMERON**

Starting tailback in 1951-53 ... Consensus All-American in 1953 and All-Conference from 1951-53 ... Led team in passing and total offense three times and rushing twice ... Ranks ninth on UCLA's career touchdown passes list (25), 14th on career total offense list (3,332 yards) and 23rd on the career passing list with 141 completions—good for 1,881 yards ... Ranks 30th in career rushing with 1,451 yards ... Finished third in the 1953 Heisman Trophy balloting; sixth in 1952 ... Charter member of UCLA Athletic Hall of Fame.

# **#38 BURR BALDWIN**

Played offensive end for UCLA in 1941, 1942 and 1946 ... First UCLA consensus All-American in 1946 when he led team in receiving ... Seventh in the 1946 Heisman Trophy balloting ... 1946 team MVP and co-captain ... Played in UCLA's first two Rose Bowls .... Starter on UCLA's first regular-season unbeaten team (1946) ... Inducted into the UCLA Athletic Hall of Fame in 1986.

# **#79 JONATHAN OGDEN**

Four-year starter at offensive tackle in 1992-93-94-95 ...Selected into the National Football Foundation Hall of Fame in 2012 ... Consensus All-American in 1995 ... Two-time All-Pac-10 selection (1994-95) ... 1995 Outland Trophy winner ... 1996 first round draft choice of the Baltimore Ravens (#4 overall) and earned All-Rookie team honors ... 11-time NFL Pro Bowl lineman ... Played in the 2001 Super Bowl ... 1996 NCAA indoor shot put champion.

## #80 DONN MOOMAW

Starting linebacker/center for UCLA from 1950-52 ... Earned All-American honors in 1950 and consensus honors in 1952 ... All-Conference from 1950-52 ... Finished fourth in the 1952 HeismanTrophy balloting ... Inducted into the National Football Foundation Hall of Fame in 1973 ... 1952 Academic All-American ... First round draft choice of Los Angeles Rams in 1953 NFL Draft ... Charter member of UCLAAthletic Hall of Fame and the GTE Academic All-America Hall of Fame.

# **#84 JERRY ROBINSON**

Starting linebacker for UCLA from 1976-78 and a reserve receiver in 1975 ... The nation's first three-time consensus All-American since SMU's Doak Walker in 1947-49 and the first ever in Pac-10 and UCLA history (1976-78) ... All-Conference from 1976-78 ... 1979 first-round draft choice of Philadelphia Eagles (21st pick) ... Played in the 1981 Super Bowl ... Enjoyed a 13-year NFL career with the Eagles and the Raiders ... Ranks first on UCLA career tackles list with 468 and first (161), second (159) and third (147) on the singleseason list ... Inducted into the UCLA Athletic Hall of Fame in 1991 ... Inducted into the National Football Foundation Hall of Fame in December 1996.








# **ALL-CONFERENCE/ALL-COAST HONOREES**


- 1931 Leonard Wellendorf, e
- 1932 Homer Oliver, c
- 1933 Lee Coats, c
- 1934 Verdi Boyer, g
- 1935 Chuck Cheshire, h; Sherman Chavoor, c
- 1938 John Ryland, c
- 1939 Woody Strode, e; Kenny Washington, h
- 1942 Bob Waterfield, q; Jack Lescoulie, g
- 1943 Don Malmberg, t
- 1944 John Roesch, h
- 1945 Al Sparlis, g; Cal Rossi, h
- 1946 Burr Baldwin, e; Don Malmberg, t; Ernie Case, q; Don Paul, c; Bill Chambers, t
- 1947 Tom Fears, e; Mike Dimitro, g; Don Paul, c; Bill Chambers, t
- 1949 Bob Wilkinson, e; Ernie Johnson, h
- 1950 Bob Wilkinson, e; Donn Moomaw, Ib; Breck Stroschein, t
- 1951 Donn Moomaw, Ib; Paul Cameron, h; Hal Mitchell, t; Ernie Stockert, e
- 1952 Donn Moomaw, Ib; Paul Cameron, h; Ernie Stockert, e; Ed Flynn, g; Ike Jones, e; Chuck Doud, t; Jack Ellena, t; Myron Berliner, e; Jim Salsbury, g; Bill Stits, f
- 1953 Chuck Doud, t; Jack Ellena, t; Paul Cameron, h
- 1954 Jack Ellena, t; Jim Salsbury, g; Bob Davenport, fb; Primo Villanueva, h; Bob Long, e; Sam Boghosian, g
- 1955 Sam Brown, h; Hardiman Cureton, g; Steve Palmer, c; Bob Davenport, fb; Rommie Loudd, e; Jim Brown, g
- 1956 Esker Harris, g; Jim Matheny, c
- 1957 Dick Wallen, e; Bill Leeka, t
- 1958 Bill Leeka, t
- 1959 Ray Smith, fb; Harry Baldwin, c
- 1960 Bill Kilmer, h; Marv Luster, e; Jack Metcalf, g; Steve Bauwens, t; Marshall Shirk, t
- 1961 Ron Hull, c; Bobby Smith, h
- 1962 Kermit Alexander, h; Andy Von Sonn, c
- 1963 Mel Profit, e
- 1964 Kurt Altenberg, e; Russ Banducci, g; Kent Francisco, ot
- 1965 Kurt Altenberg, e; Russ Banducci, t; Gary Beban, qb; Jim Colletto, e; Mel Farr, h; John Richardson, g; Bob Stiles, h
- 1966 Gary Beban, qb; Rich Deakers, g; Mel Farr, h; Don Manning, lb; John Richardson, g


- 1967 Zenon Andrusyshyn, p-pk; Gary Beban, qb; John Erquiaga, c; Mark Gustafson, dhb; Don Manning, lb; Dennis Murphy, g; Larry Slagle, t
   1968 Larry Agajanian, dt; Mark Gustafson, dhb
- 1969 Dennis Alumbaugh, og; Mike Ballou, Ib; Gordon Bosserman, ot; Ron Carver, dhb; Gwen Cooper, oe; Wes Grant, de; Greg Jones, ohb; Floyd Reese, dt
- 1970 Dave Dalby, c; Bob Pifferini, lb; Tim Oesterling, dt
- 1971 Dave Dalby, c; Bob Christiansen, oe
- 1972 Bruce Barnes, p; Allan Ellis, db; Kermit Johnson, rb; Steve Klosterman, og; James McAlister, rb; Fred McNeill, de; Bruce Walton, ot
- 1973 Jimmy Allen, db; James Bright, db; Kermit Johnson, rb; Ed Kezirian, ot; Steve Klosterman, og; Fulton Kuykendall, lb; Fred McNeill, de; John Nanoski, db; Al Oliver, ot; Cal Peterson, de
- 1974 Norm Andersen, se; Gene Clark, ot; Fulton Kuykendall, Ib
- 1975 John Sciarra, qb; Randy Cross, g; Phil McKinnely, g; Cliff Frazier, ng
- 1976 Levi Armstrong, db; Theotis Brown, rb; Frank Corral, k; Jeff Dankworth, qb; Oscar Edwards, db; Mitch Kahn, c; Jerry Robinson, lb; Manu Tuiasosopo, dt; Wendell Tyler, rb; Rick Walker, te
- 1977 Levi Armstrong, db; Gus Coppens, ot; Kenny Easley, s; Jerry Robinson, lb; Manu Tuiasosopo, dt
- 1978 Peter Boermeester, pk; Theotis Brown, rb; Kenny Easley, s; Jerry Robinson, lb; Manu Tuiasosopo, ng
- 1979 Kenny Easley, s; Freeman McNeil, tb
- 1980 Kenny Easley, s; Irv Eatman, dt; Avon Riley, lb; Tim Wrightman, te; Larry Lee, og; Freeman McNeil, tb
- 1981 Cormac Carney, se; Irv Eatman, dt; Luis Sharpe, ot; Tim Wrightman, te
- 1982 Cormac Carney, se; Karl Morgan, ng; Tom Ramsey, qb
- 1983 Paul Bergmann, te; Neal Dellocono, olb; Duval Love, ot; Kevin Nelson, tb; Don Rogers, s; Lupe Sanchez, cb; Mike Sherrard, se
- 1984 Kevin Buenafe, p; John Lee, pk; Duval Love, ot; Tommy Taylor, ilb
- 1985 Mike Hartmeier, og; John Lee, pk; Tommy Taylor, ilb; Terry Tumey, ng; Mark Walen, dt
- 1986 Gaston Green, tb; Craig Rutledge, s; Terry Tumey, ng


- 1987 Troy Aikman, qb; Gaston Green, tb; Carnell Lake, olb; Ken Norton, Jr., ilb; David Richards, ot; Terry Tumey, ng; Alfredo Velasco, pk
- 1988 Troy Aikman, qb; Frank Cornish, c; Darryl Henley, cb; Chance Johnson, ilb; Carnell Lake, olb
   1989 Kirk Maggio, p
- 1990 Eric Turner, s; Roman Phifer, olb
- 1991 Matt Darby, s; Sean LaChapelle, wr;Vaughn
- Parker, ot
- 1992 Carlton Gray, cb;Vaughn Parker, ot
- 1993 Marvin Goodwin, ss; Bjorn Merten, pk; Jamir Miller, olb; Craig Novitsky, og;Vaughn Parker, ot; Darren Schager, p; J.J. Stokes, se
- 1994 Donnie Edwards, lb; Mike Flanagan, c, Jonathan Ogden, ot; Darren Schager, p
- 1995 Karim Abdul-Jabbar, tb; Mike Flanagan, c; Jonathan Ogden, ot
- 1996 Bjorn Merten, pk
- 1997 Skip Hicks, tb; Chad Overhauser, ot; Chris Sailer, pk; Shaun Williams, fs
- 1998 Larry Atkins, fs; Brendon Ayanbadejo, olb; Danny Farmer, fl; Mike Grieb, te; Andy Meyers, og; Cade McNown, qb; Shawn Stuart, c
- 2000 DeShaun Foster, tb; Ricky Manning, Jr., cb; Freddie Mitchell, wr
- 2001 Kenyon Coleman, de; Nate Fikse, p; DeShaun Foster, tb; Ricky Manning, Jr., cb; Robert Thomas, Ib
- 2002 Nate Fikse, p; Ricky Manning, Jr., cb; Mike Saffer, ot; Mike Seidman, te
- 2003 Dave Ball, de; Brandon Chillar, lb
- 2004 Matt Clark, cb; Justin Medlock, pk
- 2005 Maurice Drew, kr; Marcedes Lewis, te
- 2006 Justin Hickman, de; Justin Medlock, pk
- 2007 Chris Horton, s; Matthew Slater, kr
- 2008 Aaron Perez, p; Brian Price, dt
- 2009 Reggie Carter, lb; Kai Forbath, pk; Rahim Moore, s; Brian Price, dt; Alterraun Verner, cb
- 2010 Akeem Ayers, Ib; Rahim Moore, s

### (First-team selections only)









# **NCAA Post-Graduate** Scholarships (17)

### (Football only)

1966-67 — Ray Armstrong*
1966-67 — Dallas Grider
1969-70 — Greg Jones
1973-74 — Steve Klosterman
1975-76 — John Sciarra
1976-77 — Jeff Dankworth
1977-78 — John Fowler
1982-83 — Cormac Carney
1983-84 — Rick Neuheisel
1985-86 — Mike Hartmeier
1989-90 — Rick Meyer
1992-93 — Carlton Gray
1995-96 — George Kase
1998-99 — Chris Sailer
Shawn Stuart
1999-00 — Danny Farmer
2007-08 — Chris Joseph

ESPN The Magazine/CoSIDA Academic All-America First-Team (16)

<b>(Football only)</b> 1952 — Ed Flynn, G,
Donn Moomaw, LB
1953 — Ira Pauly, C
1954 — Sam Boghosian, G
1966 — Ray Armstrong, E
1975 — John Sciarra, QB
1977 — John Fowler, LB
1981 — Cormac Carney, WR
Tim Wrightman, TE
1982 — Cormac Carney,WR
1985 — Mike Hartmeier, OG
1992 — Carlton Gray, CB
1995 — George Kase, NG
1998 — Shawn Stuart, C
2006 — Chris Joseph, OG

2007 — Chris Joseph, C

## ESPN The Magazine/CoSIDA Academic All-America Hall of Fame (8)

- 1988 Donn Moomaw, football 1990 Jamaal Wilkes, basketball
- 1994 Bill Walton, basketball
- 1994 Coach John Wooden, basketball 1999 John Fowler, football
- 2005 Cormac Carney, football
- 2011 Julie Bremner Romias, volleyball

2009 — Karch Kiraly, volleyball

## National Football Foundation and Hall of Fame Scholarships (8)

1967-68 — Gary Beban 1969-70 — Dennis Dummit 1973-74 — Mark Harmon 1975-76 — John Sciarra 1976-77 — Jeff Dankworth 1988-89 — Carnell Lake 1991-92 — Brian Kelly 1992-93 — Carlton Gray

# NCAA Top Eight Awards (14)


1975-76 — John Sciarra, football
1976-77 — Jeff Dankworth, football
1981-82 — Karch Kiraly, volleyball
1982-83 — Cormac Carney*, football
1988-89 — Carnell Lake*, football
1989-90 — Jill Andrews**, gymnastics
1992-93 — Carlton Gray, football
1992-93 — Scott Keswick**, gymnastics
1993-94 — Julie Bremner*, volleyball
1993-94 — Lisa Fernandez, softball
1996-97 — Annette Salmeen, swimming
2002-03 — Stacey Nuveman, softball
2003-04 — Onnie Willis, gymnastics
2006-07 — Kate Richardson, gymnastics
* Fall finalist
**Spring finalist

# NACDA/Disney Scholar-AthleteAwards (2)


1992-93 — Carlton Gray, football 1993-94 — Julie Bremner, volleyball

## **Rhodes Scholarships (5)**

- 1924-25 John Olmsted, tennis 1961-62 William Zeltonoga, wrestling 1968-69 — Harold Griffin, football
- 1996-97 Annette Salmeen, swimming 2008-09 Chris Joseph, football



Corimac Cariney



## UCLA BOWL RESULTS (14-16-1 OVERALL, 11-9 IN LAST 20 APPEARANCES)





UCLA's first ever bowl appearance did not end on a successful note, as the No. I-ranked Bulldogs defeated the Bruins. Playing one of its best games of the season, UCLA held the Bulldogs scoreless for three quarters. However, the powerful UGA defense held the Bruins without any points as well. On the first play of the fourth quarter, Georgia's Red Boyd blocked Bob Waterfield's punt deep in the end zone for a safety. Georgia added a touchdown following an interception of a Waterfield pass by Clyde Ehrhardt. The Bulldogs'All-American Frankie Sinkwich powered over from the one-yard line for the lone touchdown in the contest.

### Scoring

Attendance: 90,000.						
UCLĂ	0	0	0	0	—	0
Georgia	0	0	0	9	_	9

**Scoring: UGA**—Red Boyd blocks BobWaterfield's punt for an automatic safety. **UGA**—Frankie Sinkwich, one-yard run. Leo Costa converts.

### Statistics

Georgia		UCLA
24	First Downs	5
61/212	Carries/Net Yards Rushing	
161	Net Yards Passing	
	Passes Att./Comp./Int	

### **Top Individuals**

Rushing — Trippi (G) 27-115-0; Snelling (U) 5-41-0; Sinkwich (G) 11-33-1.



# \*January I, 1947 — Rose Bowl\* Illinois 45, UCLA 14

The Bruins scored their first ever post-season points when quarterback Ernie Case scored on a sneak to give the Bruins a slim 7-6 first-quarter lead. However, it was the fourth-ranked Illini who tallied quickly and often, outscoring unranked UCLA 39-7 from that point on en route to a 45-14 victory. Illinois dominated the Bruins on the ground, compiling 320 yards to the Bruins 62. UCLA's Al Hoisch returned Illinois kicker Don Maechtle's kickoff 103 yards, establishing a Rose Bowl record which still stands today.

Scoring

Illinois	6	19	0	20	_	45
UCLA	7	7	0	0	_	14
Attendance: 93, 000.						

Scoring: IL—Julius Rykovich, one-yard run. Kick failed. UCLA—Ernie Case, one-yard sneak. Case converts. IL—Buddy Young, two-yard run. Don Maechtle converts. IL—Paul Patterson four-yard run. Kick failed. IL—Perry Moss one-yard sneak. Kick blocked. UCLA—AI Hoisch returns Maechtle's kickoff 103 yards. Case converts. IL—Young, one-yard run. Maechtle converts. IL—Ruck Steger, 68-yard interception return. Kick failed. IL—Stan Green, 20-yard interception return. Maechtle converts.

### Statistics

Illinois		UCLA
23	First Downs	
64/320	Carries/Net Yards Rushing	
78	Net Yards Passing	
	Passes Att./Comp./Ĭnt	
	Total Plays/Total Yards	

### Top Individuals

Rushing — Rykovich (I) 18-103-1; Young (I) 20-103-2; Patterson (I) 5-57-1; Hoisch (U) 4-27-0; Rossi (U) 10-23-0; Passing — Case (U) 24-11-2-165-0; Moss (I) 8-3-0-65-0.



# \*January I, 1954 — Rose Bowl\* Michigan State 28, UCLA 20

Fifth-ranked UCLA completely dominated the first half of the game and capitalized on two Spartan fumbles to score the first 14 points in the contest. However, a missed blocking assignment allowed MSU's Ellis Duckett room to block a Paul Cameron kick and score from the Bruin six-yard line with 4:45 left in the half. The Bruins left the field at halftime ahead 14-7 after allowing No. 3 Michigan State only one completed pass, for a seven-yard loss, and a net gain of 56 total yards. MSU outscored the Bruins 14-0 after two long third quarter drives to grab a 21-

MSU outscored the Bruins 14-0 afer two long third quarter drives to grab a 21-14 lead. After another Spartan fumble, Cameron connected on a 28-yard pass to Rommie Loudd who made a great leaping catch. The reception pulled the Bruins to within one point, 21-20 with 12:36 to play in the fourth quarter. UCLA failed on its conversion attempt, leaving the Spartans clinging to a one-point lead. Bruin hopes of regaining the lead were thwarted when Billy Wells returned a Cameron punt 62 yards for a touchdown with 4:51 left in the game.

### Scoring

Michigan State	0	7	14	7	_	28
UCLĂ	7	7	0	6	_	20
NAC 41 C A44		100 50	^			

Weather: Sunny. Attendance: 100,500.

Scoring: UCLÁ—Bill Stits I 3-yard pass from Paul Cameron. John Hermann converts. UCLA— Cameron, two-yard run. Hermann converts. **MSU**—Ellis Duckett, six-yard blocked punt return. Evan Slonac converts. **MSU**—LeRoy Bolden, one-yard run. Slonac converts. **MSU**—Billy Wells, two-yard run. Slonac converts. **UCLA**—Rommie Loudd, 28-yard pass from Cameron passes 28 yards to Rommie Loudd. Kick failed. **MSU**—Wells, 62-yard punt return. Slonac converts.

## Statistics

Michigan State		UCLA
14	First Downs	
53/195	Carries/Net Yards Rushing	40/90
11	Net Yards Passing	
	Passes Att./Comp./Int	
63/206		64/242

### Top Individuals

Rushing — Wells (M) 14-80-1; Bolden (M) 14-52-1; Stits (U) 5-25-0; Davenport (U) 8-22-0; Dailey (U) 7-20-0; Villaneuva (U) 5-17-0; Passing — Cameron (U) 22-9-1-152-2; Yewcic (M) 8-2-1-11-0; Receiving — Stits (U) 2-46-1; Hermann (U) 2-15-0; Heydenfeldt (U) 1-33-0; Loudd (U) 1-28-1; Bolden (M) 1-18-0.



## \*January I, 1956 — Rose Bowl\* Michigan State 17, UCLA 14

17

14

David Kaiser's field goal with seven seconds remaining provided a sensational finish to a spectacular game as the second-ranked Spartans earned a 17-14 decision over fourth-ranked UCLA. The Bruins scored first when fullback Bob Davenport scored from the two-yard line four plays after Jim Decker picked off an Earl Morral pass. Michigan State scored the next two touchdowns but the Bruins tied the score at 14 in the fourth quarter when Doug Peters dove over from the one-yard line. With time running out in the game, UCLA was called for an intentional grounding infraction which pushed the ball back to its own one-yard line. A poor punt gave the Spartans the ball at the UCLA 40. However, the Bruins were cited for interference with the kick returner and the Spartans received the ball at the Bruin 19, setting up Kaiser's game-winning 41-yard field goal.

# Scoring Michigan State 0 7 0 10 UCLA 7 0 0 7

Attendance: 100,809.

Scoring: UCLA—Bob Davenport, two-yard run.Jim Decker converts. MSU—Clarence Peaks, 13-yard pass from Earl Morral. Gerald Planutis converts. MSU—John Lewis, 67-yard pass from Peaks. Planutis converts. UCLA—Doug Peters, one-yard run. Decker converts. MSU—David Kaiser, 41-yard field goal.

### Statistics

Michigan State		UCLA
18	First Downs	
50/251	Carries/Net Yards Rushing	42/136
33	Net Yards Passing	61
18/6/2	Passes Att./Comp./Int	10/2/1
68/381		52/197

### **Top Individuals**

Rushing — Kowalczyk (M) 13-88-0; Planutis (M) 12-66-0; S. Brown (U) 14-63-0; Davenport (U) 10-26; Passing — Knox (U) 8-2-1-61-0; Morral (M) 15-4-2-38-1; Peaks (M) 2-1-0-67-1; Receiving — Peaks (M) 3-40-1; Decker (U) 1-47; Loudd (U) 1-14.



## \*January I, 1962 — Rose Bowl\* Minnesota 21, UCLA 3

With 16 players returning from their 1961 Rose Bowl loss, the Golden Gophers were primed and ready for the 1962 renewal, and they used that experience to defeat the Bruins, 21-3. The Bruins opened the scoring when Bobby Smith kicked a 28-yard field goal at the 8:40 mark of the first quarter. However, that was all the offense the Bruins could muster and Minnesota scored touchdowns in the first, second, and fourth quarters.

Scoring						
Minnesota	7	7	0	7	_	21
UCLA	3	0	0	0	_	3

Weather: Sunny. Attendance: 98,214.

Scoring: UCLA—Bobby Smith, 28-yard field goal. MINN—Sandy Stephens, one-yard run. Tom Loechler converts. MINN—Bill Munsey, three-yard run. Loechler converts. MINN—Stephens, two-yard run. Loechler converts.

### Statistics

Minnesota		UCLA
21	First Downs	8
55/222	Carries/Net Yards Rushing	
	Net Yards Passing	
/7/0	Passes Att./Comp./Int	
	Total Plays/Total Yards	

### Top Individuals

Rushing — Alexander (U) 10-48-0; Stephens (M) 12-46-2; Dickson (M) 12-45-0; Smith (U) 10-8-0. Passing — Stephens (M) 11-7-0-75-0; B. Smith (U) 5-2-0-22-0; Singleton (U) 2-2-0-18-0. Receiving — Alexander (U) 3-26-0; Cairns (M) 2-24-0; Zeno (U) 1-14-0; Hauck 1-12-0.



Fifth-ranked UCLA earned its first Rose Bowl victory by upsetting No. I-ranked and previously unbeaten, Michigan State. Quarterback Gary Beban ran for two touchdowns and threw for 147 yards in leading the Bruins to victory. UCLA took a 7-0 lead on the first play of the second quarter on a one-yard run by Beban after John Erquiaga had recovered a fumbled punt return. A successful onside kick was recovered by Dallas Grider at the MSU 42-yard line. A 21-yard run by Mel Farr and a 20-yard pass from Beban to Kurt Altenberg gave the Bruins the ball at the one-yard line. On the next play, with 11:50 left in the first half, Beban sneaked in for a touchdown and a 14-0 lead. Michigan State finally got on the scoreboard in the fourth quarter when Bob Apisa scored on a 38-yard run at the 6:13 mark but the Spartans failed on a two-point pass attempt. On the next series, Bubba Smith partially blocked Larry Cox's punt to give MSU the ball at the UCLA 49. Steve Juday finished off a 14-play scoring drive with a one-yard sneak with 31 seconds to play. Bob Stiles and Grider stopped Apisa short of the goal line on the two-point try.

### Scoring

Michigan State	0	0	0	12	_	12
UCLĂ	0	14	0	0	_	14

Weather: Sunny 65°. Attendance: 100,087.

Scoring: UCLA—Gary Beban, one-yard run. Kurt Zimmerman converts. UCLA—Beban, one-yard run. Zimmerman converts. MSU—Bob Apisa, 38-yard run. Steve Juday's pass failed. MSU—Juday, one-yard run. Apisa run failed.

### Statistics

Michigan State		UCLA
13	First Downs	
46/204	Carries/Net Yards Rushing	41/65
	Net Yards Passing	
22/8/3	Passes Att./Comp./Int	
68/314		61/212

### **Top Individuals**

Rushing — C. Jones (M) 20-113-0;Apisa (M) 4-49-1;Lee (M) 15-41-0;Farr (U) 10-36-0;Beban (U) 25-14-2; Horgan (U) 5-12-0. Passing — Beban (U) 20-8-0-147-0; Juday (M) 18-6-3-80-0; Raye (M) 4-2-0-30-0. Receiving — Washington (M) 4-81-0;Altenberg (U) 3-55-0; Nelson (U) 2-29-0.



## \*January 1, 1976 — Rose Bowl\* UCLA 23, Ohio State 10



On Jan. 1, 1976, the 11th-ranked Bruins returned to Pasadena to take on Woody Hayes' top-ranked Ohio State Buckeyes and two-time Heisman Trophy winner Archie Griffin. During a first half in which Ohio State had the ball for 20 of the 24 minutes, kicker Tom Klaban provided the only points with a second-quarter field goal, giving the Buckeyes a 3-0 halftime lead. The Bruins tied the game early in the third quarter on a 33-yard field goal by Brett White. On UCLA's next possession, John Sciarra and Wally Henry hooked up on a 16-yard touchdown play. CSU's Pete Johnson countered with a three-yard touchdown but Wendell Tyler, who rushed for 172 yards, countered with a 54-yard touchdown. Sciarra was named Rose Bowl MVP for completing 13-of-19 passes for 212 yards and two touchdowns.

### Scoring

Ohio State	3	0	0	7	_	10
UCLA	0	0	16	7	_	23
Weather: Clear 60°.	Attenda	nce: IC	)5,464.			

Scoring: OSU—Tom Klaban, 42-yard field goal. UCLA—Brett White, 33-yard field goal. UCLA—Wally Henry, 16-yard pass from John Sciarra. White kick failed. UCLA—Henry, 67yard pass from Sciarra. White converts. OSU—Pete Johnson, three-yard run. Klaban converts. UCLA—Wendell Tyler, 54-yard run. White converts.

### Statistics

Ohio State		UCLA
20	First Downs	
51/208	Carries/Net Yards Rushing	47/202
90	Net Yards Passing	
18/7/2	Passes Att./Comp./Int	
69/298	Total Plays/Total Yards	

### **Top Individuals**

Rushing — Tyler (U) 21-172-1; Griffin (O) 17-93-0; Johnson (O) 19-70-1. Passing — Sciarra (U) 19-13-2-212-2; Greene (O) 18-7-2-90-0; Receiving — Henry (U) 5-113-2; Andersen (U) 3-39-0; Baschnagel (O) 3-26-0.



The 1976 Liberty Bowl marked the first time the Bruins participated in a bowl game other than the Rose, but were soundly defeated by the Crimson Tide in a game played in windy and near-freezing conditions. No. 16 Alabama took control early, scoring 17 first quarter points on a Bruin team that had allowed only 23 all year. Alabama pulled away to a 30-0 lead before running back Theotis Brown dashed 61yards for the lone score by the No. 7 Bruins. UCLA totaled 380 offensive yards, but commited four turnovers and was stopped on downs inside the Alabama five-yard line on two occasions. Brown (1,092) and Wendell Tyler (1,003) became the school's first twin-thousand yard rushers for a season during the contest.

### Scoring

Alabama	17	7	3	9	_	36
UCLA	0	0	0	6	_	6
Weather Windy 34	° Attend	ance: 52	736			

Scoring: ALA—Buckey Berrey, 37-yard field goal. ALA—Barry Krauss 44-yard interception return.Berrey converts.ALA—Johnny Davis, two-yard run.Berrey converts.ALA—Jack O'Rear, 20-yard pass from Tony Nathan.Berrey converts.ALA—Berrey, 25-yard field goal.ALA—Berrey, 28-yard goal. UCLA—Theotis Brown 61-yard run. Corral kick failed. ALA—Rick Watson, one-yard run. Berrey pass failed.

### **S**tatistics

Alabama		UCLA
23	First Downs	
52/268	Carries/Net Yards Rushing	
104	Net Yards Passing	
I I/8/0	Passes Att./Comp./Int	
63/372	Total Plays/Total Yards	67/380

### **Top Individuals**

Rushing — Brown (U) 16-102-1; Nathan (A) 9-67-0; Dankworth (U) 15-60-0; Tyler (U) 17-59-0; Davis (A) 11-59-1. Passing — Dankworth (U) 17-10-3-147-0; Rutledge (A) 7-5-0-53-0. Receiving — Brown (U) 3-24-0; Newsome (A) 2-13-0; Walker (U) 2-44-0; O'Rear (A) 2-16-1; Neal (A) 2-45-0.

# **BRUIN FOOTBALL - THEN... NOW... FOREVER**



# December 25, 1978 — Fiesta Bow UCLA 10,Arkansas 10

On this Christmas day in Tempe, AZ, the 15th-ranked Bruins and eighth-ranked Razorbacks played to a 10-10 tie. Running back James Owens ran for 121 yards and Theotis Brown added 84 as offensive standouts for the Bruins. After Arkansas grabbed a 10-0 halftime lead, the Bruin defense took charge, and the offense produced the game-tying points in the second half on a field goal by Peter Boermeester and a 15-yard run by quarterback Steve Bukich, making his only start of the season.

Scoring						
Arkansas	0	10	0	0	_	10
UCLA	0	0	3	7	_	10

Weather: Sunny 70°. Attendance: 55,202.

Scoring: ARK—Roland Sales, four-yard run. Ismael Ordonez converts. ARK—Ordonez, 37yard field goal. UCLA—Peter Boermeester, 41-yard field goal. UCLA—Steve Bukich, 15-yard run. Boermeester converts.

### Statistics

Arkansas		UCLA
19	First Downs	
51/200	Carries/Net Yards Rushing	55/255
78	Net Yards Passing	61
24/13/2	Passes Att./Comp./Int	

### **Top Individuals**

Rushing — Owens (U) 17-121-0; Cowins (A) 24-89-0; Brown (U) 11-84-0. Passing — Calcagni (A) 16-11-0-49-0; Bukich (U) 11-4-2-61-0. Receiving — Clay (A) 3-11-0; Eckwood (A) 3-(-1)-0; Recee (U) 2-36-0. Tackles — Muro (U) 19; Robinson (U) 15; Tuiasosopo (U) 13.



# December 31, 1981 — Bluebonnet Bowl\* Michigan 33, UCLA 14

In what would be their last bowl defeat for over a decade, No. 19 UCLA was held to 33 yards rushing in the 33-14 loss to No. 16 Michigan. Despite its inability to move the ball, UCLA trailed by only five points midway through the final period. With 7:37 remaining in the contest, the Bruins closed to within 19-14 when Tom Ramsey threw his second touchdown pass of the game, 16th of the year, covering nine yards to Tim Wrightman. Michigan answered with a couple of touchdowns in the final five minutes, including one with just eight seconds remaining in the game, to produce the deceptively large final margin.

Scoring

Michigan	10	0	3	20	_	33
UCLĂ	0	0	7	7	_	14
Weather: 72° (indoors). Attendance: 40,309.						

Scoring: MICH—All Haji-Sheikh, 24-yard field goal. MICH—Anthony Carter, 50-yard pass from Steve Smith. Haji-Sheikh converts. UCLA—Jojo Townsell, I7-yard pass from Tom Ramsey. Norm Johnson converts. MICH—Haji-Sheikh, 47-yard field goal. MICH—Butch Woolfolk, one-yard run. Run failed. UCLA—Tim Wrightman, nine-yard pass from Ramsey. Johnson converts. MICH—Smith, nine-yard run. Haji-Sheikh converts. MICH—B.J. Dickey, five-yard run. Haji-Sheikh converts.

Statistics Michigan		UCLA
	First Downs	
54/315	Carries/Net Yards Rushing	
	Net Yards Passing	
	Passes Att./Comp./Int	

### **Top Individuals**

Rushing — Woolfolk (M) 27-186-1; Smith (M) 10-64-1; Nelson (U) 18-33-0. Passing — Smith (M) 15-9-0-152-1; Ramsey (U) 25-12-1-162-2. Receiving — Carter (M) 6-127-1; Carney (U) 5-89-0; Townsell (U) 3-37-1. Tackles — Rogers (U) 13; Montgomery (U) 11.



# \*January I, 1983 — Rose Bowl\* UCLA 24, Michigan 14

The fifth-ranked Bruins began their record-setting bowl streak by defeating the 19th-ranked Michigan Wolverines, 24-10, in the 1983 Rose Bowl. Earlier in the year, the two teams had played in Ann Arbor and the Bruins had rallied from a 21-0 second-quarter deficit for a 31-27 victory. UCLA, 9-1-1 during the regular season, outscored the Wolverines 10-0 in the first half on Tom Ramsey's one-yard touchdown run and John Lee's 39-yard field goal. Michigan closed the gap to three points early in the third quarter, but Danny Andrews countered with a nine-yard touchdown scamper. The Bruins put the game out of reach with just over eight minutes remaining when Blanchard Montgomery intercepted a pass and returned it 11 yards to make the score 24-7. Ramsey was voted Player of the Game, completing 18 of 25 passes for 162 yards.

### Scoring

Michigan	0	0	7	7	_	14
UCLĂ	7	3	7	7	_	24
Weather: Clear 70°	Attend	ance 10	4 99 1			

Scoring: UCLA—Tom Ramsey, one-yard run. John Lee converts. UCLA—Lee kicks 39-yard field goal. MICH—Eddie Garrett, one-yard pass from Dave Hall. Ali Haji-Sheikh converts. UCLA—Danny Andrews, nine-yard run. Lee converts. UCLA—Blanchard Montgomery II-yard interception return. Lee converts. MICH—Dan Rice, four-yard pass from Hall. Haji-Sheikh converts.

### Statistics

Michigan		UCLA
19	First Downs	
38/110	Carries/Net Yards Rushing	
209	Net Yards Passing	
	Passes Att./Comp./Ĭnt	
72/319		

### **Top Individuals**

Rushing — Ricks (M) 23-88-0; Nelson (U) 11-48-0; Cephous (U) 8-46-0; Andrews (U) 12-42-1. Passing — Ramsey (U) 25-18-0-162-0; Hall (M) 24-13-2-155-2; Smith (M) 9-6-0-54-0. Receiving — Bergmann (U) 6-48-0; Dunaway (M) 5-110-1; Carter (M) 5-59-0; Townsell (U) 4-45-0. Tackles — Rogers (U) 11; Montgomery (U) 9; Knowles (U) 9.



# \*January 2, 1984 — Rose Bowl\* UCLA 45, Illinois 9

Unranked UCLA won its fourth straight Rose Bowl, upsetting highly-favored No. 4 Illinois (10-1 entering the game). Quarterback Rick Neuheisel, who was ill the previous night, was the star, completing 22 of 31 passes for 298 yards and four touchdowns. Don Rogers' interception 43 seconds into the game led to Neuheisel's first TD pass, a three-yarder to Paul Bergmann. After an Illini field goal made the score 7-3, UCLA scored 21 points in the next eight minutes. Kevin Nelson ran 28 yards for a score, Neuheisel found Karl Dorrell with a 16-yard TD pass following another Rogers interception and Mike Young's 53-yard touchdown reception made it 28-3 at intermission. Neuheisel tossed another touchdown to make the final score 45-9.

# Scoring 0 3 0 6 9 Illinois 0 3 0 6 9 UCLA 7 21 10 7 45 Weather: Sunny 84°. Attendance: 103,217. 10 7 10

Scoring: UCLA—Paul Bergmann, three-yard pass from Rick Neuheisel. John Lee converts. IL—Chris White, 41-yard field goal. UCLA—Kevin Nelson 28-yard run. Lee converts. UCLA—Karl Dorrell, 16-yard pass from Neuheisel. Lee converts. UCLA—Mike Young, 53yard pass from Neuheisel. Lee converts. UCLA—Dorrell, 15-yard pass from Neuheisel. Lee converts. UCLA—Lee, 29-yard field goal. IL—Thomas Rooks, five-yard pass from Jack Trudeau. Pass failed. UCLA—Bryan Wiley, eight-yard run. Lee converts.

### Statistics

Illinois		UCLA
16	First Downs	
17/0	Carries/Net Yards Rushing	52/213
205	Net Yards Passing	
47/25/4	Passes Att./Comp./Int	
	Total Plays/Total Yards	

### **Top Individuals**

Rushing — Cephous (U) 12-86-0; Nelson (U) 18-69-1. Passing — Neuheisel (U) 31-22-0-298-4; Trudeau (I) 39-23-3-178-1. Receiving — Williams (I) 10-88-0; Rooks (I) 6-35-1; Young (U) 5-129-1; Dorrell (U) 5-61-2. Tackles — Knowles (U) 10; Taylor (U) 7; Rogers (U) 6.



## \*January I, 1985 — Fiesta Bowl\* UCLA 39, Miami (FL) 37

UCLA, ranked 14th, rallied from a fourth-quarter deficit to earn its third consecutive New Year's Day victory, defeating 13th-ranked Miami 39-37, in the Fiesta Bowl. Tailback Gaston Green, in his first career start, rushed for 144 yards and scored two touchdowns and was named Offensive Player of the Game. James Washington intercepted his fifth pass of the year to earn Defensive Player of the Game honors. With Miami leading 21-7 in the second quarter, Green's 72-yard run and two John Lee field goals gave UCLA a 22-21 halftime lead. Miami rallied, taking a 37-36 lead with 2:58 remaining, but Steve Bono moved the Bruins down the field and Lee kicked a 22-yard field goal for the winning points. Miami mounted one last charge but Terry Tumey forced a fumble after a sack of Bernie Kosar to seal the win.

Scoring					
Miami	14	7	3	13	_
UCLA	7	15	7	10	_
Weather: Sunny 51	°. Attend	ance: 60	),310.		

Scoring: UCLA—Gaston Green, six-yard run. John Lee converts. MIA—Darryl Oliver 34-yard run. Greg Cox converts. MIA—Ed Brown, 68-yard punt return. Cox converts. MIA—Brian Blades, 48-yard pass from Bernie Kosar. Cox converts. UCLA—Green 72-yard run. Lee converts. UCLA—Shinnick tallies safety. UCLA—Lee, 51-yard field goal. UCLA—Lee, 33-yard field goal. MIA—Cox, 31-yard field goal. UCLA—Mike Sherrard, 10-yard pass from Steve Bono. Lee converts. UCLA—Mike Young, 33-yard pass from Bono. Lee converts. MIA—Melvin Bratton, 19-yard run. Kosar pass failed. MIA—Bratton, three-yard pass from Kosar. Cox converts. UCLA—Lee kicks 22-yard field goal.

37 39

28

45

### Statistics

Miami		UCLA
23	First Downs	
33/129	Carries/Net Yards Rushing	
294	Net Yards Passing	
	Passes Att./Comp./Ĭnt	
77/423		

### **Top Individuals**

Rushing — Green (U) 21-144-2; Oliver (M) 8-75-1; Bratton (M) 12-56-2. Passing — Bono (U) 27-18-0-243-2; Kosar (M) 44-31-1-294-2. Receiving — Bratton (M) 9-42-1; W. Smith (M) 8-61-0; Sherrard (U) 5-94-1; Green (U) 5-47-0. Tackles — Price (U) 10; Taylor (U) 8; Washington (U) 7.



Redshirt freshman Eric Ball rushed for 227 yards, the second highest total in Rose Bowl annals, and four touchdowns to lead 13th-ranked UCLA to a 45-28 victory, its fourth in as many years on New Year's Day. The tailback was not the only star of the day. Junior quarterback Matt Stevens, starting in place of injured David Norrie, completed 16 of 26 passes for 189 yards and one touchdown and scored UCLA's last TD on a fourth-quarter sneak. James Washington, Tommy Taylor and Ken Norton, with 10 tackles each, led a Bruin defense that limited the fourth-ranked Hawkeyes to 13 points during a 45-minute span in which the Bruin offense was scoring 45 points.

### Scoring

lowa	7	3	7	11	—
UCLA	10	14	7	14	_
Weather: Overcast	71° ∆tte	ndance	· 103 292	2	

Scoring: IOWA—David Hudson, one-yard run. Rob Houghtlin converts. UCLA—Eric Ball, 30-yard run. John Lee converts. UCLA—Lee, 42-yard field goal. IOWA—Houghtlin, 24-yard field goal. UCLA—Ball, 40-yard run. Lee converts. UCLA—Ball, six-yard run. Lee converts. IOWA—Chuck Long four-yard run. Houghtlin converts. UCLA—Mike Sherrard, six-yard pass from Matt Stevens. Lee converts. UCLA—Ball, 32-yard run. Lee converts. IOWA—Houghtlin, 52-yard field goal. UCLA—Stevens, one-yard run. Lee converts. IOWA—Bill Happel, II-yard pass from Long. Harmon run.

### Statistics

lowa		UCLA
25	First Downs	
34/82	Carries/Net Yards Rushing	55/299
319	Net Yards Passing	
38/29/1	Passes Att./Comp./Int	
72/401		

### **Top Individuals**

Rushing — Ball (U) 22-227-4; R. Harmon (I) 14-55-0; Hudson (I) 13-53-1; Green (U) 13-46-0. Passing — Long (I) 37-29-1-319-1; Stevens (U) 26-16-1-189-1. Receiving — R. Harmon (I) 11-102-0; Happel (I) 6-89-1; Sherrard (U) 4-48-1; Dorrell (U) 3-59-0. Tackles — Washington (U) 10; Norton (U) 10; Taylor (U) 10.



## December 30, 1986 — Freedom Bowl\* UCLA 31, Brigham Young 10

For the fifth consecutive year, No. 15 UCLA capped a successful campaign with a post-season victory, defeating BYU, 31-10. Tailback Gaston Green had a recordsetting performance against the Cougars and the Bruin defense held BYU without a touchdown until just under two minutes remained in the contest. Green scored three touchdowns and passed for a fourth en route to setting a major-bowl record with 266 net yards rushing. By the end of the third quarter, he had already rushed for 262 yards and three scores. UCLA led just 7-3 at halftime, but the Bruins broke the game open with 17 third-quarter points.

### Scoring

BYU	3	0	0	7	_	10
JCLA	7	Ō	17	7	_	31
Weather: Clouds 68	Attend	dance: 5	5,422.			

Scoring: BYU—Leonard Chitty, 32-yard field goal. UCLA—Gaston Green three-yard run. Dave Franey converts. UCLA—Green, one-yard run. Franey converts. UCLA—Franey, 49-yard field goal. UCLA—Green, 79-yard run. Franey converts. UCLA—Karl Dorrell, 13-yard pass from Green. Franey converts. BYU—Bruce Hansen three-yard run. Chitty converts.

### **S**tatistics

BYU		UCLA
18	First Downs	
43/73	Carries/Net Yards Rushing	49/423
221	Net Yards Passing	
	Passes Att./Comp./Int	
86/294		

### **Top Individuals**

Rushing — Green (U) 33-266-3; Greenwood (U) 5-104-0; Heimuli (B) 11-40-0; B. Hansen (B) 8-36-1. Passing — Jensen (B) 31-18-3-124-0; Stevens (U) 20-7-1-82-0. Receiving — Heimuli (B) 8-66-0; Dorrell (U) 6-83-1; Parker (B) 5-27-0. Tackles — Norton (U) 17; Lake (U) 11; Bolin (U) 10; Wahler (U) 9.





UCLA became only the fifth school in college football history to win six consecutive bowl games with its 20-16 triumph over Florida in the Aloha Bowl. Florida built a 10-3 lead in the second quarter, but the 10th-ranked Bruins mounted an 81-yard drive over the final four minutes which resulted in Brian Brown's one-yard TD run with three seconds remaining in the half. The Bruins took the lead for good with 1:18 remaining in the third quarter as tailback Danny Thompson grabbed a tipped pass in the end zone for a 17-10 lead. Velasco's second field goal of the contest made the score 20-10, but Kerwin Bell's second touchdown pass of the day, with 7:51 remaining, closed the gap to four points, 20-16.

# Scoring Florida 7 3 0 6 — UCLA 3 7 7 3 — Weather: Sunny 78°. Attendance: 24,839. — — —

Scoring: UCLÁ—Alfredo Velasco, 34-yard field goal. FLA—Stacey Simmons, seven-yard pass from Kerwin Bell. Robert McGinty converts. FLA—McGinty, 32-yard field goal. UCLA—Brian Brown, one-yard run. Velasco converts. UCLA—Danny Thompson, five-yard pass from Troy Aikman. Velasco converts. UCLA—Velasco, 32-yard field goal. FLA—Anthony Williams, 14yard pass from Bell. Kick blocked.

16

20

Statistics		
Florida		UCLA
24	First Downs	15
38/185	Carries/Net Yards Rushing	41/48
188	Net Yards Passing	
	Passes Att./Comp./Int	
	Total Plays/Total Yards	

### **Top Individuals**

Rushing — Smith (F) 17-128-0; Ball (U) 23-49-0; W.Williams (F) 8-43-0; Brown (U) 10-29-1. Passing — Aikman (U) 30-19-0-173-1; Bell (F) 38-19-0-188-2. Receiving — Anderson (U) 4-52-0; Smith (F) 4-19-0; Snead (F) 3-62-0; Pickert (U) 3-37-0. Tackles — Washington (U) 12; Johnson (U) 11; Dial (U) 10.

# **BRUIN FOOTBALL - THEN... NOW... FOREVER**



## January 2, 1989 — Cotton Bowl\* UCLA 17, Arkansas 3

UCLA became the first school in college football history to win seven consecutive bowl games with its 17-3 triumph over Arkansas in the Cotton Bowl.In addition,Terry Donahue became the first coach in history to accomplish that feat. No.9 UCLA built a 14-0 halftime lead on a one-yard run by Mark Estwick and Troy Aikman's one-yard pass to Corwin Anthony. Eighth-ranked Arkansas got on the board late in the third quarter when Kendall Trainor kicked a 49-yard field goal. UCLA's Alfredo Velasco countered with a 32-yard three-pointer with just under six minutes remaining in the game. UCLA held Arkansas to just 42 net yards and four first downs on 36 plays. Tailback Shawn Wills became the first freshman in the history of the Cotton Bowl game to rush for over 100 yards (120).

Scoring							
Arkansas		0	0	3	0	_	3
UCLA		0	14	0	3	_	17

Weather: Cloudy 65°. Attendance: 74,304.

Scoring: UCLA—Mark Estwick, one-yard run. Alfredo Velasco converts. UCLA—Corwin Anthony, one-yard pass from Troy Aikman. Velasco converts. ARK—Kendall Trainor, 49-yard field goal. UCLA—Velasco, 32-yard field goal.

### Statistics

Arkansas		UCLA
4	First Downs	
22/21	Carries/Net Yards	55/199
21	Net Yards Passing	
	Passes Att./Comp./Int	
36/42	Total Plays/Total Yards	82/371

### Top Individuals

Rushing — Wills (U) 18-120-0; Brown (U) 16-56-0; Grovey (A) 7-19-0. Passing — Aikman (U) 27-19-1-172-1; Grovey (A) 7-2-0-10-0. Receiving — Farr (U) 4-48-0; McCracken (U) 2-16-0. Tackles — Kline (U) 8; Davis (U) 6; Wahler (U) 6.



No. 22 UCLA increased its record of consecutive bowl victories to eight with a 6-3 victory over Illinois in the John Hancock Bowl. UCLA took a 3-0 lead in the first quarter on a 32-yard Louis Perez field goal, after Michael Williams blocked a punt by Illinois' Forrey Wells. Illinois tied the score in the third quarter on a 27-yard field goal by Chris Richardson. The game remained tied until the fourth quarter, when the Bruin special teams unit came through again, with senior Randy Cole recovering a fumbled punt by Filmel Johnson on the Illini 11-yard line to set up a game-winning 19-yard field goal by Perez. The Illini took the ensuing kickoff and drove all the way to the UCLA 29, but were stopped when senior linebacker Stacy Argo intercepted a Jason Verduzco pass and returned it to the UCLA 34. Linebacker Arnold Ale, who made a first-quarter goal-line interception, was named the game's MVP.

### Scoring

Illinois 0 0 3 0 -UCLA 3 0 0 3 -Weather: Clear 57°. Attendance: 42,281.

Scoring: UCLA—Louis Perez, 32-yard field goal. IL—Chris Richardson, 27-yard field goal.

UCLA—Perez, 19-yard field goal.

3

## Statistics

Illinois		UCLA
19	First Downs	
26/119	Carries/Net Yards Rushing	41/92
189	Net Yards Passing	
38/17/3	Passes Att./Comp./Int	
64/308	Total Plays/Total Yards	

### **Top Individuals**

Rushing — Feagin (I) 12-71-0; Williams (U) 23-52-0; Carter (U) 6-22-0. Passing — Maddox (U) 28-17-1-176-0; Verduzco (I) 38-17-3-189-0. Receiving — Wright (I) 9-94-0; LaChapelle (U) 5-69-0; Davis (U) 4-41-0; Bell (I) 4-19-0; Williams (U) 3-13-0. Tackles — Darby (U) 8; Henderson (U) 5; Cole (U) 5.



## \*January I, 1994 — Rose Bowl\* Wisconsin 21, UCLA 16

UCLA was playing in its 10th bowl in 13 seasons, but despite a record-setting performance by receiver J.J. Stokes, the 14th-ranked Bruins were unable to pull out a victory against the ninth-ranked Badgers. Putting the finishing touches on his All-American season, Stokes set Rose Bowl records for receptions (14) and receiving yards (176) in the Bruins' losing effort. Playing only days after a serious bout with the flu caused him to miss three practices during game week, UCLA quarterback Wayne Cook passed for 288 yards while completing 28 passes, the third-highest total in school history at the time. UCLA trailed most of the game, but pulled to within five points with 3:38 remaining in the game. On its next possession, UCLA moved from its own 38-yard line to the Badger 15-yard line as the clock ticked away the final seconds.

### Scoring

UCLA 3 0 0 13 — 16 Wisconsin 7 7 0 7 — 21 Weather: Haze 73°. Attendance: 101,237.

Scoring: UCLA—Bjorn Merten, 27-yard field goal. WISC—Brent Moss three-yard run. Rick Schnetzky converts. WISC—Moss, one-yard run. Schnetzky converts. UCLA—Ricky Davis 12-yard run. Merten converts. WISC—Darrell Bevell 21-yard run. Schnetzky converts. UCLA—Mike Nguyen, five-yard pass from Wayne Cook. Pass failed.

### Statistics Wisconsi

Wisconsin		UCLA
21	First Downs	
46/250	Carries/Net Yards Rushing	
96	Net Yards Passing	
20/10/1	Passes Att./Comp./Int	
66/346	Total Plays/Total Yards	

### **Top Individuals**

Rushing — Moss (W) 36-158-2; Davis (U) 13-88-1; Hicks (U) 8-67-0. Passing — Cook (U) 43-28-1; Bevell (W) 20-10-1-96-0. Receiving — Stokes (U) 14-176-0; Dawkins (W) 4-33-0; Allen (U) 4-32-0; Jordan (U) 3-34-0. Tackles — Miller (U) 9; Bennett (U) 8; Collier (U) 8.



# \*December 25, 1995 — Aloha Bowl\* Kansas 51, UCLA 30

30

51

It was Terry Donahue's final game as head coach of the Bruins, but I I th-ranked Kansas dominated it from the start. The Jayhawks, moving the ball on the ground and in the air, built a 17-0 halftime lead en route to the victory. Early in the third quarter, Kansas built the lead to 23 points. The unranked Bruins came back to put numbers on the scoreboard. A Cade McNown touchdown pass to Brad Melsby capped a 10-play, 80-yard drive that narrowed the Kansas lead to 23-7. Trailing 37-7 entering the fourth quarter, the Bruins staged a fourth-quarter rally that made things interesting. Behind the passing and scrambling of McNown, the Bruins scored 23 points in the quarter but it wasn't enough to avert defeat.

# Scoring 0 0 7 23 - UCLA 0 0 7 23 - Kansas 7 10 20 14 - Weather: Sunny 84°. Attendance: 41,112. - -

Scoring: KU—Jim Moore, nine-yard pass from MarkWilliams. Jeff McCord converts. KU—June Henley, 49-yard run. McCord converts. KU—McCord, 27-yard field goal. KU—Henley, twoyard run. McCord kick fails. UCLA—Brad Melsby, eight-yard pass from Cade McNown. Bjorn Merten converts. KU—Isaac Byrd, 77-yard pass from Williams. McCord converts. KU—Andre Carter, 27-yard pass from Williams. McCord converts. UCLA—Kevin Jordan, eight-yard pass from McNown. Merten converts. UCLA—Karim Abdul-Jabbar, five-yard run. Melsby pass from McNown. KU—Williams, six-yard run.McCord converts. UCLA—Melsby, seven-yard pass from McNown. Abdul-Jabbar run. KU—Eric Vann, 67-yard run. McCord converts.

### Statistics

UCLA		KU
21	First Downs	
45/286	Carries/Net Yards Rushing	43/277
136	Net Yards Passing	
38/15/0	Passes Att./Comp./Int	
83/395		71/548

### **Top Individuals**

Rushing — Abdul-Jabbar (U) 26-152-1; Henley (K) 13-108-2; McNown (U) 11-82-0; Vann (K) 5-78-1. Passing — Williams (K) 27-18-3-288-1; McNown (U) 34-13-3-121-0; R.Walker (U) 4-2-0-15-0. Receiving — Byrd (K) 4-116-1; Henley (K) 3-41-0; Melsby (U) 5-35-2; Abdul-Jabbar (U) 4-34-0. Tackles — Williams (U), 8; Bennett (U), Edwards (U), Nevadomsky (U) 5.



## \*January I, 1999 — Rose Bowl\* Wisconsin 38, UCLA 31

Despite setting the single team Rose Bowl record for total yards, the sixth-ranked Bruins were unable to overcome Ron Dayne's four touchdowns as No. 9 Wisconsin defeated the Bruins 38-31 in front of 93,872. Both teams started slowly offensively before exploding midway through the first quarter. The teams would shatter the old record of 931 combined yards of offense, combining for 1,035 yards before the game ended. In the second quarter, UCLA took its only lead of the game (21-14) with back-to-back touchdowns. Freddie Mitchell hit a wide open Durell Price with a 61-yard bomb on a halfback pass and on UCLA's next possession, Danny Farmer slipped behind the defense and caught a 41-yard touchdown pass from Cade Mc-Nown. Wisconsin scored the final 10 points of the half to take a three-point lead (24-21). The teams traded touchdowns in the third quarter. Wisconsin grabbed a 10-point fourth quarter lead following an interception return, and UCLA could manage to score only a field goal the remainder of the period. In his final game, McNown passed for 340 yards, the fourth-highest total in bowl history, and UCLA finished with 538 yards, 418 in the air.

Scoring						
Wisconsin	7	17	7	7	_	38
UCLA	7	14	7	3	_	31
Weather: Sunny 74	° Attend	ance 93	872			

Weather: Sunny /4: Attendance: 73,0/2. Scoring: WISC-Ron Dayne, 54-yard run. Matt Davenport converts. UCLA-Jermaine Lewis, 38-yard pass from Cade McNown. Chris Sailer converts. WISC-Dayne, seven-yard run. Davenport converts. UCLA—Durell Price, 61-yard pass from Freddie Mitchell. Sailer converts. UCLA—Danny Farmer, 41-yard pass from McNown. Sailer converts. WISC—Dayne, 10-yard run. Davenport converts. WISC—Davenport, 40-yard field goal. WISC—Dayne, 22-yard run. Davenport converts. UCLA—Lewis, 10-yard run. Sailer converts. WISC—Jamar Fletcher, 46-yard interception return. Davenport converts. UCLA—Sailer, 30-yard field goal.

### Statistics

Wisconsin		UCLA
22	First Downs	
48/343	Net Yards Rushing	
154	Net Yards Passing	
17/9/0	Passes Att/Comp/Int	
65/497	Total Plays/Total Yards	

### Top Individuals

Rushing — Dayne (W) 27-246-4; Samuel (W) 13-65-0; Lewis (U) 10-50-1; Foster (U) 10-38-0. Passing — McNown (U) 19-34-1-2-340; Samuel (W) 9-17-0-0-154. Receiving — Farmer (U) 7-142-1; Price (U) 3-102-1; Melsby (U) 3-66-0. Tackles — Atkins (U) 9, Hicks (U) 9, Thomas (U) 8, Nece 8 (U), White (U) 8.



In their first bowl game under second-year coach Bob Toledo, the No. 5 Bruins fell behind 16-0 before making a dramatic second half comeback to beat 20th-ranked Texas A&M, 29-23. Trailing 16-0 late in the first half, the Bruins faced a third-and-thirteen at the Aggie 42 with twenty-four seconds to go. McNown hit Danny Farmer over the middle with a twenty-yard pass, and two plays later, hit Jim McElroy for a touchdown with two seconds to go before halftime. On UCLA's first possession of the second half, Skip Hicks took a McNown pass 41 yards to cut the deficit to 16-14. Hicks would finish the day with 193 all-purpose yards (140 on the ground and 53 receiving). After an Aggie touchdown, McNown's 20-yard touchdown run made the score 23-21. In the fourth quarter, the Bruins defense stepped it up. The Aggies had no first downs in the fourth quarter and had minus-one yard of total offense. The Bruins finally took the lead when Ryan Neufeld took a reverse and ran five yards into the end zone. McNown carried in the two-point conversion and it was 29-23 UCLA. The Bruins stopped the Aggies on their final two possessions and ran out the clock for the win.

Scoring					
UCLA	0	7	14	8	_
Texas A&M	7	9	7	0	_

Weather: Cloudy 53°. Attendance: 59,215.

Scoring:A&M—Brandon Jennings, 64-yard interception return after lateral from Dat Nguyen. Kyle Bryant converts. A&M—Safety, Cade McNown sacked in end zone by Zerick Rollins. A&M—Dante Hall, 74-yard run. Bryant converts. UCLA—Jim McElroy, 22-yard pass from Achown. Chris Sailer converts. UCLA—Skip Hicks, 41-yard pass from McNown. Sailer converts. A&M—Chris Sole, 43-yard run. Bryant converts. UCLA—McNown, 20-yard run. Sailer converts. UCLA-Ryan Neufeld, five-yard run. McNown runs for conversion.

29 23

### Statistics

UCLA		Texas A&M
23	First Downs	
48/154	Carries/Net Yards Rushing	
239	Net Yards Passing	55
30/16/1	Passes Att/Comp/Int	
78/393	Total Plays/Total Yards	54/247

### Top Individuals

Rushing — Hicks (U) 31-140-0; Hall (T) 7-93-1. Passing — McNown (U) 16-29-1-239-2; Stewart (T) 4-8-0-30-0; McCown (T) 3-6-1-25-0. **Receiving** — McElroy (U) 5-84-1; Farmer (U) 4-40-0; Hicks (U) 3-53-1; Cole (T) 4-32-0; Oliver (T) 3-23. **Tackles** — Magee (U) 12, Williams (U) 10, Willmer (U) 9, Guidry (U) 8.



## \*December 29, 2000 — Sun Bowl\* Wisconsin 21, UCLA 20

The already hobbled Bruins lost five starters during the course of the game to injury, including quarterback Cory Paus, and dropped a one-point decision. After the Badgers opened the scoring, Paus teammed up with Freddie Mitchell on a 64-yard scoring play and Chris Griffith followed with a field goal to give the Bruins a 10-7 lead. DeShaun Foster rushed for 100 yards in the first half, including a seven-yard scoring run which gave the Bruins a 17-7 halftime lead. However, the Bruins would return to the field without Paus, who suffered a broken collarbone on the final play of the first half.Also missing were starting cornerbacks Jason Bell (foot) and Rick Manning (concussion). By the time the game was over, the Bruins would also be playing without safety Marques Anderson (ankle) and linebacker Robert Thomas (foot). Back-up Scott McEwan completed four of five passes on the initial drive of the second half, and Griffith booted a field goal which gave UCLA a 20-7 lead. The Badger offense began to frustrate the depleted Bruin defense as the game wore on, and the UW defense held Foster to just seven second-half rushing yards. After UW closed to 20-14 on a late third quarter scoring pass, the Badgers drove 70 yards in 12 plays for the go-ahead score on its first possession of the fourth quarter. Later in the quarter, Mitchell grabbed his ninth pass of the day good for 180 receiving yards, which set a Sun Bowl game record.

### Scoring

21 20 Wisconsin 0 7 7 ó 10 3 UCLA

Weather: Clear 52°. Attendance: 49,093. Scoring: WISC—Lee Evans, 54-yard pass from Brooks Bollinger. Vitaly Pisetsky converts. UCLA—Freddie Mitchell,64-yard pass from Cory Paus. Chris Griffith converts. UCLA—Griffith. 31-yard field goal. UCLA—DeShaun Foster, seven-yard run. Griffith, converts. UCLA—Griffith, 25-yard field goal. WISC—Chris Chambers, three-yard pass from Bollinger. Pisetsky converts. WISC—Michael Bennett, six-yard run. Pisetsky converts.

......

### Statistics

Wisconsin		UCLA
18	First Downs	
44/177	Carries/Net Yards Rushing	
130	Net Yards Passing	
	Passes Att/Comp/Int	
	Total Plays/Total Yards	

### **Top Individuals**

Rushing — Foster (U) 26-107-1; Bennett (W) 16-83-1. Passing — Paus (U) 15-8-0-147-1; McEwan (U) 18-12-1-135-0; Bollinger (W) 16-8-0-107-2. Receiving - Mitchell (U) 9-180-1; Poli-Dixon (U) 7-50-0; Seidman (U) 2-33-0; Chambers (Wisc) 4-30-1. Tackles - Nece (U) 11, Thomas (U) 8, Reese (U) 7, White (U) 7.



UCLA won its 10th bowl game in its last 14 outings with a 27-13 defeat of New Mexico in the Sega Sports Las Vegas Bowl. Interim head coach Ed Kezirian guided the Bruin team to victory in a game dominated by the defenses. Neither team managed an offensive touchdown until the fourth quarter. A 74-yard punt return for a touchdown by Craig Bragg turned the momentum to the Bruin's side after New Mexico was forced to punt on its first possession of the second half. True freshman safety Jarrad Page added a 29-yard interception return for a touchdown early in the fourth quarter, and Tyler Ebell made it 27-6 with a one-yard scoring run with 10:40 left. Senior Chris Griffith converted following Page's touchdown and in the process set a school record for most career extra points (136). In the first half, Nate Fikse connected on a pair of field goals and tied the score at six-all at the half. The successful kicks marked his 11th and 12th consecutive made field goals of the season. After Fikse's 49-yarder in the first quarter, Desmar Black intercepted a Drew Olson pass and returned it 55 yards for a touchdown. The extra point, attempted by Katie Hnida, the first woman to play in a Division I-A football game, was blocked by Brandon Chillar.

### Scoring New Mexico

6 0 0 7 14 UCLA 3 Weather: Clear 50°. Attendance: 30,324.

Scoring: UCLA—Nate Fikse, 49-yard field goal. NMX—Desmar Black, 55-yard interception return. Hnida's kick blocked. UCLA-Fikse, 39-yard field goal. UCLA-Craig Bragg, 74-yard punt return. Fikse converts. UCLA-Jarrad Page, 29-yard interception return. Chris Griffith converts. UCLA-Tyler Ebell, one-yard run. Fikse converts. NMX-Joe Manning, 11-yard pass from Casey Kelly. Kenny Byrd converts.

13

27

## Statistics

New Mexico		UCLA
15	First Downs	9
34/45	Carries/Net Yards Rushing	
237	Net Yards Passing	
	Passes Att/Comp/Int	
	Total Plays/Total Yards	

### Top Individuals

Rushing — Ebell (U) 25-70-1;White (U) 9-23; Moore (NM) 14-17. Passing — Moore (U) 16-9-0-80-0; D. Olson (U) 6-3-1-14-0; Kelly (NM) 32-18-1-237-1. Receiving — Bragg (U) 4-38-0; Taylor (U) 4-19-0; Counter (NM) 5-78-0; Farrell (NM) 4-78-0. Tackles - Reese (U) 8, Page (U) 8, Havner (U) 6.



Fresno State scored early and held off a determined second half effort by UCLA to gain a 17-9 win in the Silicon Valley Football Classic, played on a crisp and wet evening at San Jose State's Spartan Stadium. Fresno State led 14-0 after one quarter, and a Bulldog field goal early in the second quarter made it 17-0. It was not until late in the quarter that the Bruin offense gained some momentum. UCLA managed a 97-yard drive to narrow the gap to 17-7 at the half. With 20 seconds remaining in the half, Drew Olson connected with Craig Bragg, who made a spectacular diving catch in the right side of the end zone for a 27-yard touchdown. UCLA began the second half by driving to Fresno State's 29-yard line, but Justin Medlock's 47-yard attempt fell short in the poor weather and sloppy field conditions. However, the Bruin defense held tough and Asi Faoa broke free and blocked Fresno State's punt for a safety to pull UCLA within 17-9 with 7:11 left to play in the ball at their own 25-yard line with 3:55 to play. After a couple of completions to Marcedes Lewis, Olson had a pass deflected at the line and intercepted to end the Bruin hopes.

### Scoring

JCLA	0	7	2	0	_
Fresno State	14	3	0	0	—

Weather: Cool, Wet 50°. Attendance: 20, 126

Scoring: Fresno—Bryson Sumlin, one-yard run. Brett Visintainer converts. Fresno—Sumlin, 44-yard pass from Paul Pinegar. Visintainer converts. Fresno—Visintainer, 36-yard field goal. UCLA—Craig Bragg, 27-yard pass from Drew Olson. Justin Medlock converts. UCLA—Team safety, after punt blocked by Asi Faoa.

9 17

### Statistics

UCLA		FSU
11	First Downs	
25/68	Carries/Net Yards Rushing	
96	Net Yards Passing	
	Passes Att/Comp/Int	
56/164	Total Plays/Total Yards	

### **Top Individuals**

Rushing — Davis (FS) 13-77-0, Drew (U) 17-65-0, Wright (FS) 13-58-0. Passing — Pinegar (FS) 26-12-1-133-1, D. Olson (U) 31-11-1-96-1. Receiving — Bragg (U) 5-71-1, Wood (FS) 3-33-0, Cowan (U) 3-16-0, Lewis (U) 2-13-0. Tackles — Leisle 10, Ohaeri 9.



UCLA played most of the game without starting quartback Drew Olson, who left the contest in the second quarter with a sprained knee. Linebacker Spencer Havner, the Pac-10's leading tackler, did not dress for the game due to injury. David Koral took over for Olson and added a spark to the UCLA offense. Throwing just the second college pass of his career, Koral scrambled out of the pocket and connected with Craig Bragg for a 17-yard touchdown to stake UCLA to a 14-10 lead at the half. The two connected on another scoring play in the third quarter to propel the Bruins to a 21-10 lead. The pair of scoring catches by Bragg tied the Bruin bowl game record. Wyoming mounted a late comeback, using a trick play early in the fourth quarter as Jovon Bouknight threw a 22-yard scoring pass to J.J. Raterink off a reverse. Later in the quarter, faced with a fourth-and-one at the Bruins' 27, Wyoming used a quarterback sneak to keep a drive alive. A pass interference call against Matt Clark moved the Cowboys to the 12-yard line, setting up a game-winning touchdown pass with just 0:57 on the clock.

Scoring						
Wyoming	10	0	0	14	_	24
UČLA	0	14	7	0	_	21

Weather: Partly cloudy 42°. Attendance: 29,062

Scoring:Wyoming—Deric Yaussi, 39-yard field goal. Wyoming—Tyler Holden, 10-yard pass from Corey Bramlett. Yaussi converts. UCLA—Junior Taylor, 29-yard pass from Drew Olson. Justin Medlock converts. UCLA—Craig Bragg, 17-yard pass from David Koral. Medlock converts. UCLA—Bragg, 25-yard pass from Koral. Medlock converts. Wyoming—J.J. Raterink, 22-yard pass from Bouknight. Yaussi converts. Wyoming—John Wadkowski, 12-yard pass from Bramlet. Yaussi converts.

### Statistics

Wyoming		UCLA
19	First Downs	
30/76	Carries/Net Yards Rushing	
329	Net Yards Passing	
	Passes Att/Comp/Int	
68/405	Total Plays/Total Yards	66/311

### **Top Individuals**

Rushing — Drew (U) 25-126-0, Harris (W) 13-27-0. Passing — Bramlet (W) 34-20-1-307-2, Koral (U) 12-7-0-89-2, D. Olson (U) 12-6-0-96-1. Receiving — Bouknight (W) 5-107-0, Holden (W) 4-115-1, Bragg (U) 7-95-2, Lewis (U) 2-41-0. Tackles — London 6, T. Brown 6, Morgan 4, Page 4.

# Mahr

## \*December 30, 2005 — Sun Bowl\* UCLA 50, Northwestern 38

The Bruins rebounded from an early 22-point deficit to record the biggest comeback in school history, as they defeated Northwestern 50-38 in El Paso, TX. Led by a pair of young running backs, true soph Chris Markey and true freshman Kahlil Bell, the Bruins racked up 310 yards on the ground. Senior quarterback Drew Olson, who threw just three interceptions during the regular season, struggled early as he was picked off three times in the first quarter. Two were returned for TDs, while the third set up a Northwestern scoring drive. Down 22-0, UCLA got on the board after a five-yard run by Bell. In the second quarter, the Bruins scored 22 unanswered points, highlighted by a 58-yard strike from Olson to freshman tight end Ryan Moya. In the third quarter, Northwestern managed a field goal, while junior Michael Pitre tacked on seven more points for the Bruins on a scoring pass. With most of the fourth quarter gone, Northwestern scored first (2:29 remaining) on an eight-yard pass play. On the ensuing kickoff, an onside kick bounced up into the hands of receiver Brandon Breazell who returned it 42 yards for a score. With 24 seconds to play, the Wildcats scored to close to within 43-38. Another onside kick by the Wildcats was picked up by Breazell, who this time ran 45 yards for a touchdown. The two schools combined to set a Sun Bowl record for total yards (1,037) and highest combined score (88). Markey and Bell were named the game's co-MVPs, while Breazell was named the SpecialTeams Player of the Game. Junior tailback Maurice Drew, who was sidelined by an injury early in the game, broke the NCAA record for punt-return average after recording his 15th punt return of the season (28.5 avg. yards).

### Scoring

Second,		22	~	-	12		20
Northw	vestern	22	0	3	13	_	38
UCLA		7	22	7	14	_	50
14/	Cl F/9	A		171			

Weather: Clear 56°. Attendance: 50,426 Scoring: NW—Joel Howells,33-yard field goal. NW—Kevin Mims,30-yard interception return. Howells' kick blocked. NW—Mark Philmore, 19-yard run. Howells' kick failed. NW—Nick Roach, 35-yard interception return. Howells converts. UCLA—Kahlil Bell,five-yard run. Jimmy Rotstein converts. UCLA—Ryan Moya, 58-yard pass from Drew Olson. Rotstein converts. UCLA—Bell, six-yard run. Lewis, pass from Olson. UCLA—Marcus Everett eight-yard pass from D.Olson.Rotstein converts. UCLA—Michael Pitre, five-yard pass from D.Olson.Rotstein converts.NW—AmadoVillarreal, 31-yard field goal.NW—Mark Philmore, eight-yard pass from Brett Basanez. Basanez conversion pass intercepted. UCLA—Brandon Breazell, 42-yard kickoff return. Brian Malette converts. NW—Shaun Herbert, five-yard pass from Basanez. Villarreal converts. UCLA—Breazell, 45-yard kickoff return. Rotstein converts.

Statistics		
Northwestern		UCLA
33	First Downs	
32/168	Carries/Net Yards Rushing	50/310
	Net Yards Passing	
	Passes Att/Comp/Int	
	Total Plays/Total Yards	

### **Top Individuals**

Rushing — Markey (U) 23-150-0, Bell (U) 19-136-2, Sutton (N) 18-84-0. Passing — Basanez (N) 70-38-2-416-2, D. Olson (U) 24-10-3-143-3. Receiving — Lane (N) 7-136-0, Sutton (N) 7-67-0, Herbert (N) 7-61-1, Drew (U) 2-29-0. UCLA Tackles — C.Taylor 12, Horton 10.



In front of a sold out, predominantly Bruin-friendly crowd at AT&T Ball Park in San Francisco, the Bruins dropped a 44-27 decision to Florida State in the Emerald Bowl. Despite an impressive offensive performance, the Bruins couldn't overcome a 21-0 run by FSU in the fourth quarter. The Seminoles scored game's first touchdown, but UCLA then scored 10 unanswered points, highlighted by Patrick Cowan's 78-yard touchdown strike to Brandon Breazell, to end the first quarter up 10-7. The defense held Florida State to just two second quarter field goals, while the Bruins put up 10 more points on an amazing seven-yard touchdown catch by Junior Taylor and a 19-yard field goal by Justin Medlock to head into halftime up 20-13. The Seminoles opened the second half with a field goal, then tacked on seven more points after a UCLA punt was blocked and returned 25-yards for a touchdown. UCLA's Chane Moline rushed for an eight-yard touchdown to put the Bruins up, 27-23, at the end of the third quarter. Florida State held the Bruins scoreless in the fourth, scoring 21 unanswered points, capped off by an 86-yard interception return for a score. In the game, UCLA racked up 434 yards of total offense with Cowan throwing for 240 yards. Running back Chris Markey broke the 1,000-yard rushing (11 th Bruin to do so) mark with his 144-yard performance. The Bruin defense was led by Alterraun Verner, who equaled his career-high with nine tackles.

### **Scoring** Florida State

UCLA	10	10	7	0	_	
Weather: Clear and V	Vindy 55°	Attend	ance: 4	10 331		

Scoring: FSU—Lorenzo Booker, 25-yard run. Gary Cismesia converts. UCLA—Brandon Breazell, 78-yard pass from Pat Cowan. Justin Medlock converts. UCLA—Medlock, 46-yard field goal. FSU—Cismesia, 39-yard field goal. UCLA—Junior Taylor, 7-yard pass from P. Cowan. Medlock converts. UCLA—Medlock, 19-yard field goal. FSU—Cismesia, 21-yard field goal. FSU—Cismesia, 36-yard field goal. FSU—Lawrence Timmons, 25-yard blocked punt return. Cismesia converts. UCLA—Chane Moline, 8-yard run. Medlock converts. FSU—Greg Carr, 30-yard pass from Drew Weatherford. Cismesia converts. FSU—Booker, 3-yard run. Cismesia converts. FSU—Tony Carter, 86-yard inter. return. Cismesia converts.

7 6 10 21 —

### Statistics

FSU		UCLA
21	First Downs	
30/105	Carries/Net Yards Rushing	
325	Net Yards Passing	
43/21/1	Pass Att/Comp/Int	
73/430	Total Plays/Total Yards	71/434

### **Top Individuals**

Rushing - Markey (U) 19-144-0, Booker (F) 22-91-2; **Receiving** - Booker (F) 5-117-0, Breazell (U) 1-78-1; **Passing** - Weatherford (F) 43-21-1-325-1, Cowan (U) 36-15-2-240-2; **UCLATackles** - Verner 9, C. Taylor 8, Horton 6, Van 5, McNeal 4, R. Carter 4, Davis 4.



In the second meeting of the season between the two schools, the Cougars came out on top in Las Vegas. The first quarter saw the teams trade field goals. BYU took a 10-3 lead early in the second quarter on a touchdown pass. Another field goal by Kai Forbath pulled the Bruins to within four, but BYU once again marched down the field to score on a pass play for a 17-6 advantage. A Cougar fumble, just before the end of the first half, gave the Bruins the ball on BYU's four-yard line. UCLA took advantage of the opportunity, scoring on a four-yard pass play from McLeod Bethel-Thompson to Brandon Breazell to close to within four at the break. After a scoreless third quarter, UCLA tacked on another field goal with 6:24 remaining to trail by just one, 17-16. The Bruin offense got the ball back one last time with two minutes to play and marched down the field to set up a potential game-winning field goal try with just seconds remaining. However, the Cougars blocked the attempt. Chris Markey led all rushers with 117 yards. Kyle Bosworth led the defense with 12 tackles, while Bruce Davis tallied 2.5 sacks.

Scoring						
UCLA	3	10	0	3	-	16
BYU	3	14	0	0	-	17
Weather: Clear, Cool and Calm 42°, Attendance: 40.712						

Scoring: UCLA—Kai Forbath, 22-yard field goal. **BYU**—Mitch Payne, 29-yard field goal. **BYU**—Austin Collie, 14-yard pass from Max Hall. Payne converts. **UCLA**—Forbath, 52-yard field goal. **BYU**—Mitchael Reed, 13-yard pass from Hall. Payne converts. **UCLA**—Forbath, 52-yard Breazell, 4-yard pass from McLeod Bethel-Thompson. Forbath converts. **UCLA**—Forbath, 50-yard field goal.

### Statistics

UCLA		BYU
18	First Downs	
47/162	Carries/Net Yards Rushing	
154	Net Yards Passing	
29/11/1	Pass Att/Comp/Int	
	Total Plays/Total Yards	

### Top Individuals

Rushing - Markey (U) 27-117-0, Tonga (B) 3-21-0; Receiving - Breazell (U) 4-44-1, Collie (B) 6-107-1; Passing - Bethel-Thompson (U) 11-27-1-154-1, Hall (B) 21-35-0-231-2; UCLA Tackles - Ky. Bosworth 12, Keyes 9, Horton 7, Davis 7, R. Carter 6, Taylor 6.

## UCLA BOWL RESULTS

## (14-16-1 OVERALL, 11-9 IN LAST 20 APPEARANCES)

(14-10-1 UVER	ALL, II	-7 IN LAST.	20 AFFEARAINCES	
Date	W/L	Game Sc	ore	Bowl
Dec. 31, 2011	L	UCLA 14	Illinois 20	Kraft Fight Hunger Bowl
Dec. 29, 2009	W	UCLA 30	Temple 21	EagleBank Bowl
Dec. 22, 2007	L	UCLA 16	Brigham Young 17	Las Vegas Bowl
Dec. 27, 2006	L	UCLA 27	Florida State 44	Emerald Bowl
Dec. 30, 2005	W	UCLA 50	Northwestern 38	Sun Bowl
Dec. 23, 2004	L	UCLA 21	Wyoming 24	Las Vegas Bowl
Dec. 30, 2003	L	UCLA 9	Fresno State 17	Silicon Valley
Dec. 25, 2002	W	UCLA 27	New Mexico 13	Las Vegas Bowl
Dec. 29, 2000	L	UCLA 20	Wisconsin 21	Sun Bowl
Jan. I, 1999	L	UCLA 31	Wisconsin 38	Rose Bowl
Jan. I, 1998	W	UCLA 29	Texas A&M 23	Cotton Bowl
Dec. 25, 1995	L	UCLA 30	Kansas 51	Aloha Bowl
Jan. I, 1994	L	UCLA 16	Wisconsin 21	Rose Bowl
Dec. 31, 1991	W	UCLA 6	Illinois 3	Hancock Bowl
Jan. 2, 1989	W	UCLA 17	Arkansas 3	Cotton Bowl
Dec. 25, 1987	W	UCLA 20	Florida 16	Aloha Bowl
Dec. 30, 1986	W	UCLA 31	Brigham Young 10	Freedom Bowl
Jan. I, 1986	W	UCLA 45	Iowa 28	Rose Bowl
Jan. I, 1985	W	UCLA 39	Miami 37	Fiesta Bowl
Jan. 2, 1984	W	UCLA 45	Illinois 9	Rose Bowl
Jan. I, 1983	W	UCLA 24	Michigan 14	Rose Bowl
Dec. 31, 1981	L L	UCLA 14	Michigan 33	Bluebonnet Bowl
Dec. 25, 1978	Т	UCLA 10	Arkansas 10	Fiesta Bowl
Dec. 20, 1976	L L	UCLA 6	Alabama 36	Liberty Bowl
Jan. I, 1976	W	UCLA 23	Ohio State 10	Rose Bowl
Jan. I, 1966	W	UCLA 14	Michigan State 12	Rose Bowl
Jan. I, 1962	L L	UCLA 3	Minnesota 21	Rose Bowl
Jan. I, 1956	L L	UCLA 14	Michigan State 17	Rose Bowl
Jan. I, 1954	L	UCLA 20	Michigan State 28	Rose Bowl
Jan. I, 1947	L L	UCLA 14	Illinois 45	Rose Bowl
lan   1943		UCLA 0	Georgia 9	Rose Bowl



## December 29, 2009 — EagleBank Bowl\* UCLA 30, Temple 21

UCLA rallied from a 21-7 second-quarter deficit to win the second-ever EagleBank Bowl in Washington DC. It was UCLA's fourth win in a five-game span and the first bowl victory under head coach Rick Neuheisel. In cold and windy RFK Stadium, Temple jumped to an early lead but UCLA tied the game when quarterback Kevin Prince and Nelson Rosario hooked up for a 46-yard touchdown. The Owls then scored the next two TDs, but UCLA drove for a field goal at the end of the half to make the score 21-10 at the break. Early in the third quarter, Terrence Austin digoal early in the final quarter brought the Bruins to within one at 21-20. With just over six minutes left, linebacker Akeem Ayers picked off an Owl pass at the two-yard line and score 30-21. UCLA's defense allowed just 41 net yards and no points in the second-half of the come-from-behind win.

# Scoring UCLA 7 3 7 13 30 Temple 7 14 0 0 21 Weather: Cold, windy 30°. Attendance: 23,072

Scoring: TEM—Steve Maneri, 26-yard pass from V. Charlton. B. McManus converts. UCLA—Nelson Rosario, 46-yard pass from Kevin Prince. Kai Forbath converts. TEM—Bernard Pierce, 11-yard run. McManus converts. TEM—Matt Brown, 2-yard run. McManus converts. UCLA—Forbath, 40-yard field goal. UCLA—Terrence Austin, 32-yard pass from Prince. Forbath converts. UCLA—Forbath, 42-yard field goal. UCLA—Akeem Ayers, 2-yard interception. Rosario, conversion pass from Prince. UCLA—Safety.

## Statistics

UCLA		IEM
13	First Downs	
28/93	Carries/Net Yards Rushing	
221	Net Yards Passing	
	Pass Att/Comp/Int	
59/314	Total Plays/Total Yards	

### Top Individuals

Rushing - Brown (T) 20-83-1, Moline (U) 15-69-0, Pierce (T) 12-53-1; Receiving - Rosario (U) 4-66-1, Moline (U) 3-44-0, Pierce (T) 3-33-0, Paulsen (U) 3-31-0; Passing - Prince (U) 16-31-1-221-2, Charlton (T) 13-23-2-159-1; UCLA Tackles - Ayers 9, Ky. Bosworth 7, Verner 7, R. Carter 7, Ko. Bosworth 6.

ecember 31, 2011 — Kraft Fight Hunger Bowl\* UCLA 14, Illinois 20

UCLA dropped a 20-14 decision to Illinois in the Kraft Fight Hunger Bowl in San Francisco. After a scoreless first quarter, the Bruins jumped out to a 7-0 lead on a 16-yard scoring pass from Kevin Prince to Taylor Embree. The Bruin defense held the Fighting Illini to a field goal on the final drive of the first half after the Big 10 squad had a first-and-goal from the Bruin five-yard line. After the teams traded missed field goals in the third quarter, Prince had a pass intercepted and returned for a touchdown in the final minute of the quarter which gave Illinois a 10-7 lead heading into the final 15 minutes. The Illini offense then scored on its next two possessions, adding a field goal, early in the fourth quarter, and a touchdown, on a long scoring pass, for a 20-7 lead with 5:32 to play. The Bruins answered by driving 84 yards on nine plays to score on a Prince to Nelson Rosario 38-yard pass with 29 seconds remaining. Illinois recovered the subsequent on-side kick attempt and ran out the clock. Prince finished with 201 yards passing on the day, but the stingy Illinois defense yielded just 18 Bruin yards on the ground. Linebackers Jordan Zumwalt and Eric Kendricks led the UCLA defense with 10 tackles each.

Scoring						
UCLA	0	7	0	7	-	14
Illinois	0	3	7	10	-	20
Weather: Partly	/ Clou	udy, 63°	Atter	ndance	e: 29,	878

Scoring: UCLA—Taylor Embree, 16-yard pass from Kevin Prince.Tyler Gonzalez converts. ILL—Derek Dimke, 36-yard field goal. ILL—Terry Hawthorne, 39-yard interception return. Dimke converts. ILL—Dimke, 37-yard field goal. ILL—A.J. Jenkins, 60-yard pass from Nathan Scheelhaase. Dimke converts. UCLA—Nelson Rosario, 38-yard pass from Prince. Gonzalez converts.

### Statistics

UCLA		ILL
14	First Downs	
30/18	Carries/Net Yards Rushing	
201	Net Yards Passing	
29/14/1	Pass Att/Comp/Int	
59/219	Total Plays/Total Yards	

### **Top Individuals**

Rushing - Scheelhaase (I) 22-110-0, Young (I) 12-45-0, Coleman (U) 9-39-0, Franklin (U) 8-34-0; Receiving - Jenkins (I) 6-80-1, Fauria (U) 5-36-0, Smith (U) 3-60-0, Rosario (U) 3-55-1, Evans (U) 1-29-0; Passing - Prince (U) 14-29-1-201-2, Scheelhaase (I) 18-30-1-139-1; UCLA Tackles - Zumwalt 10, Kendricks 10, Love 8, Hilliard 7, Graham 6.

# BRUIN FOOTBALL - THEN... NOW... FOREVER

# Largest Overall Comeback Win

Dec. 30, 2005 -	UCLA	50,	Northw	estern	38	at Sun	Bow
Northwestern	22	0	3	13		38	
UCLA	7	22	7	14		50	
Attn.: 50,426	Wea	ther	: Clear (56°)				

(22-point deficit in the first quarter) UCLA trailed Northwestern 22-0 with 4:21 remaining in the first quarter of the Sun Bowl game in El Paso, TX before rallying for a 50-38 win, completing the largest comeback in school history.

The Bruins began their comeback with 15 seconds left in the first quarter when running back Kahlil Bell scored on a five-yard run. UCLA tallied three touchdowns in the second quarter on a 58-yard pass play from Drew Olson to tight end Ryan Moya with 13:57 to play in the quarter; a six-yard run by Bell with 8:26 to play and an eight-yard scoring pass from Olson to wide receiver Marcus Everett with 29 seconds left before the half to take a 29-22 lead into the locker room at intermission.

Michael Pitre grabbed a five-yard scoring pass from Olson as the Bruins extended their lead to 36-22 midway through the third quarter. Northwestern closed to 36-25 after a third quarter (4:40) field goal. In the fourth quarter, the Wildcats narrowed the margin to 36-31 after a touchdown pass with 2:29 left in the game, but misfired on a two-point conversion pass.

Breazell then returned the onside kickoff 42 yards for a touchdown to make it 43-31 Bruins. Northwestern drove down the field and scored with 24 seconds to play and kicked the extra point to make the score 43-38. Breazell then repeated his earlier feat by fielding the onside kickoff attempt and returning it 45 yards for a touchdown.

# Largest Fourth-Quarter Comeback Win

Oct. 29, 2005 -	UCLA	30, S	tanfoi	rd 27 a	t Sta	nford,	CA
UCLA	0	3	0	21	6	_	30
Stanford	7	0	7	10	3	—	27
Attn.: 42,850	We	ather: Pa	artly Clo	udy (70°)			
(21	. C	1					· ·

(21-point deficit in the fourth quarter) UCLA trailed Stanford 24-3 after the Cardinal converted a Bruin fumble into a score with 8:26 remaining in the fourth quarter of the contest.

UCLA began its comeback on a Maurice Drew six-yard run with 7:04 to play in the fourth quarter, culminating a 65-yard drive which took just 1:22 off the clock. The Bruin defense then forced Stanford to punt without a first down. This time it took just 34 seconds to drive 72 yards, with Drew Olson hitting Drew for a 22yard gain, Marcus Everett for 19 more and Joe Cowan for a 31-yard touchdown. Stanford made one first down on its subsequent possession before kicking the ball back to the Bruins. UCLA took over at its own 34-yard line with 2:30 showing on the clock. On a third-and-five, Olson found Marcedes Lewis for 20 yards to the Stanford 41-yard line. Two consecutive pass interference calls moved the ball to the Cardinal 14-yard line. On fourth-and-one at the six-yard line, Olson found Cowan at the one for a first down. Drew scored on the next play with 46 seconds remaining on the clock.

In overtime, Stanford kicked a 42-yard field goal after Justin Hickman recorded his third sack on a third-and-three play at the 18-yard line. On the second play of UCLA's possession, Olson found Brandon Breazell in the left corner of the end zone for a 23-yard touchdown and the victory.

# Largest Comeback Win Versus USC

Nov. 23, 19	96 - UCLA	. 48, L	JSC 4	l at Ro	ose Bo	wl	
USC	10	14	7	7	3	0	<u> </u>
UCLA	0	7	14	17	3	7	<u> </u>
Attn.: 80,644	We	ather: L	ight Fog	(74°)			

(17-point deficit in fourth quarter) Do you believe in miracles? Now you do, after the Bruins rallied from a 17-point, fourth quarter deficit to secure their sixth straight win in the city-series, 48-41, in overtime, before 80,644 spectators in the Rose Bowl.

After the teams traded field goals in the first overtime period, Skip Hicks scored the game-winner on a 25-yard run, breaking several Trojan tackles, on the first play of the second overtime period. UCLA then clinched the win when Anthony Cobbs intercepted a fourth-down pass in the end zone and the four-hour, 23-minute battle was over.

USC dominated the game for three quarters, like UCLA had for the previous five seasons — forcing turnovers and making the big play on offense. The Trojans marched out to a 17-0 lead in the first 21 minutes of the game, and led 31-21 entering the fourth quarter and 38-21 after R. Jay Soward streaked down the right sideline on his way to a 78-yard scoring play with 11:06 to play in the game.

The Bruins narrowed the deficit to 38-24 on a 47-yard field goal by Bjorn Merten with 6:12 remaining. The Bruins quickly got the ball back after pinning USC against its own goal-line and forcing a short punt. Nine plays and 41 yards later, freshman Keith Brown scored from the one-yard line to slice the margin to 38-31 at the 2:49 mark.

The ensuing onside kick was recovered by USC. Two plays later the Trojans had a first-and-ten at the Bruin 41 with less than two minutes to play. However, on the next play, junior linebacker Danjuan Magee reached in and hit running back LaVale Woods as he was about to break away from the pack, forcing a fumble. Senior cornerback Kusanti Abdul-Salaam recovered and returned the ball to the Bruin 44. UCLA had 1:27 left on the clock and a single timeout remaining to negotiate 56 yards, trailing 38-31.

Quarterback Cade McNown began the drive by connecting with Jim McElroy for 17 yards and three plays later lofted a 23-yarder to Rodney Lee, who made a spectacular diving grab at the USC 11. On the next play, Skip Hicks found the end zone on a burst up the middle. The game was tied when Merten sent the extra point through the uprights and 39 seconds showed on the clock.

USC had one last chance to win the game in regulation, after a 39-yard pass play and a pass interference penalty put the ball at the UCLA 23. But Adam Abrams' 40-yard field goal attempt sailed into the Bruin line, and it was on to overtime for the first time in the series.

### LARGEST UCLA COME-FROM-BEHIND LARGEST OPPONENT COME-FROM-BEHIND VICTORIES (Since 1957) VICTORIES (Since 1957) **Deficit Year Deficit Year** Opponent Trailed / Qtr. Won Opponent Trailed / Qtr. Won 7-28 / Second 22 21 1996 42-34 2005 Northwestern (Sun Bowl) 0-22 / First 50-38 21 Arizona State 2005 at Stanford 3-24 / Fourth 30-27ot 21 1989 Washington 0-21 / Second 28-27 21 21 21 20 18 1988 Washington State 6-27 / Third 34-30 2005 7-28 / Second 44-41 ot 21 at Washington State 19 21-40 / Fourth 2000 Arizona State 0-21 / Second 38-31 1970 Oregon 41-40 1982 at Michigan 0-21 / Second 31-27 1998 at Miami 21-38 / Third 49-45 1979 37-33 California 7-27 / Third 28-27 1995 at Arizona State 10-27 / Third 1986 0-18 / Third 32-25 1959 6-21 / Fourth 25-21 Arizona at Pittsburgh 17 17 at Washington 7-24 / First 2004 37-31 1996 USC 21-38 / Fourth 48-41 16 1997 Texas A&M ('98 Cotton Bowl) 0-16 / Second 29-23 LARGEST UCLA COME-FROM-BEHIND TIES (Since 1957) Tied


DeficitYearOpponentTrailed / Qtr.161985at Tennessee10-26 / Fourth161983Arizona State10-26 / Fourth

# BRUIN FOOTBALL - THEN... NOW... FOREVER

26-26

26-26

# **UCLA'S LETTERMEN**



## <u>A</u>

Abbott, Andrew '09-10-1 Abdellatif, Hazem '89 Abdul Azziz, Ali '97-98-99 Abdul-Jabbar, Karim '92-94-95 Abdul-Salaam, Kusanti '93-94-95-96 Abraham, Brian '04-05-06-07 Abrams, Leslie '20 Adams, Bryan '90-91-93-94 Adams, Chuck '86 Adams. Tom '55 Adkins, Bryce '76-77 Adkins, James '28 Agajanian, Larry '66-67-68 Agnew, James '43 Aikman, Troy '87-88 Akers, Arthur '77-78-79-80 Albany, Tony '60 Alder, Eugene '39-40-41 Aldrich, Troy '93 Ale, Arnold '90-91-92 Alexander, Chris '91-92 Alexander, Jim '84-85-86 Alexander, Kelton '84-86-87-88 Alexander Kermit '60-61-62 Alexander, Kirk '83-84-85-86 Allen, Brian '90-91-92-93 Allen Damien '97 Allen, David '09-10-11 Allen, Dick '60-61-62 Allen, Jimmy '72-73 Allington, Robert '34 Almquist, Glen '57-58-59 Altenberg, Kurt '63-64-65 Alumbaugh, Dennis '68-69 Amundson, Matt '03 Andersen, Chris '93-94 Andersen, Foster '59-60-61 Andersen, Norm '73-74-75 Anderson, Aaron '91-92-93-94 Anderson, Art '40-41 Anderson, Avery '92-93-94-95 Anderson, Dave '48 Anderson, Ed '99-00-01 Anderson, Marques '97-98-00-01 Anderson, Theo '93 Anderson, Wilbert '56 Anderson, Willie '84-85-86-87 Andrasick, Greg '94-95-96 Andrews, Bob '43 Andrews, Danny '81-82-83-84 Andrews, Fred '52 Andrusyshyn, Zenon '67-68-69 Angle, Robert '26-27-28 Anthony, Corwin '87-88-89-90 Anyanwu, Chinonso '07-08-09 Arbuckle, Charles '86-87-88-89 Arceneaux, Whitney '50-52 Argo, Stacy '88-89-90-91 Armstrong, Bill '40-41-42 Armstrong, James '26 Armstrong, Levi '75-76-77 Armstrong, Ray '64-65-66 Armstrong, Sean '83 Arnold, Jason '93 Arnold, Mike '67 Asher, Tom '44-45-46 Atkins, Larry '95-96-97-98 Attar, Audie '99-00-01 Audelo, Dave '89 Austin, Edward '31-32-34 Austin, Randy '87-88-89-90 Austin, Terrence '06-07-08-09 Avery, Tom '56-57

130

Ayers, Akeem '08-09-10 Ayers, Derek '93-94-95-96 Ayers, Eddie '73-74-75

## В

Baaden, Steve '83 Baca, leff '08-09-11 Baggott, Bill '74-75 Baggott, Brian '76-77-78-79 Baida, John '36-37-38 Bailey, Jeff '88-89-90-91 Bailie, Ed '30 Bajema, Ken '67 Baldwin, Burr '41-42-46 Baldwin, Clarence '32-33-35 Baldwin, Harry '58-59-60 Ball, Dave '00-01-02-03 Ball, Eric '85-86-87-88 Ball, Mat '00-01-02-03 Ball, Russell '74 Ballard, Bob '54-55 Ballou, Mike '67-68-69 Banducci, Eric '91 Banducci, Russ '63-64-65 Banning, Wayne '19-21 Baran, Dave '81-82-83-84 Barbee, Mike '79-80-81-82 Barber, Pete '36 Barkate, Harold '86-87-88 Barnes, John '92 Barnhill, Gordon '36 Barnes, Bruce '70-71-72 Barocio, Librado '11 Barr, Anthony '10-11 Barr, Robert '34-35-36 Barrett, Jordan 'I I Barta, Charles '26-27-28 Bartlett, Bob '68-69-70 Bartlett, Ray '39-40 Bashore, Rick '76-77-78-79 Bashore, Ted '64 Baska, Rick '71-72-73 Bates, Patrick '89 Batchkoff, Frank '83-84-85-86 Baumgartner, Andrew '05-06 Bauwens, Joe '60-61-62 Bauwens, Steve '59-60-61 Beamon, Willie '74-75 Beardsley, Harold '46-47 Beban, Gary '65-66-67 Beck, Julius '25-26-27 Beling, Willard '43 Bell, Darius '10 Bell, Jason '96-97-98-00 Bell, Kahlil '05-06-07-08 Bell, Raymond '75-76-77 Benjamin, Warner '52-53-54 Bennett, Brandon '08-09 Bennett, Drew '97-98-99-00 Bennett, Tom '63 Bennett, Tommy '92-93-95 Benstead, Roy '58 Benton, Carl '46-47 Berg, Jim '70-71 Bergdahl, Bob '54-55-56 Bergdahl, Lenny '30-31-32 Bergdahl, Mike '66 Bergey, Bruce '68-69-70 Bergman, Jim '60-61-62 Bergmann, Paul '82-83 Berliner, Myron '51-52-53 Bernstein, Gary '67 Berry, Joe '32

Bethel-Thompson, McLeod '07 Betts, Dean '58-59 Beverly, Randy '86-87-88-89 Bickers, Gary '64 Biddle, Brooks '44-45 Billington, Barry '56-57 Binney, John '19-20 Birlenbach, Scrib '25-26-27 Birren, Don '55-56 Bischof, Vince '67-68-69 Bishop, George '23-24-25-26 Bishop, Harold '27-28-29 Blake, Tom '07-08 Blanton, Ed '02-03-04-05 Bleymaier, Gene '72-74 Blinn, Steve '91-92-93 Block, Chris '83-84 Blower, Albert '44 Boermeester, Peter '77-78-79 Boghosian, Sam '52-53-54 Bohlander, Bryce '99-00-01-02 Bolden, Bill '67-68-69 Bolin, Greg '83-84-85-86 Bonds, Jim '88-89-90-91 Bono, Steve '80-81-83-84 Boom Herbert '44-45-46 Borden, Don '43-46 Boschetti, Ryan '02-03 Bosserman, Gordon '67-68-69 Bosworth, Korey '06-07-08-09 Bosworth, Kyle '05-06-07-09 Bowens, Isaiah '10-11 Boyd, Brent '75-77-79 Boyd, Jack '43-44-45 Boyer, Verdi '32-33-34 Boze, Dave '73-74 Bradford, Conor '11 Bradley, Doug '54-55-56 Bragg, Craig '01-02-03-04 Braly, Harold '48-49 Brant, Kevin '00-01-02-03 Brant, Michael '77-78-79-80 Braunbeck, Dick '54 Bray, James '85 Breazell, Brandon '04-05-06-07 Breeding, Ed '42-46 Breeland, Oran '51 Brehaut, Richard '09-10-11 Breiniman, Ansel '29 Brennan, Brent '93-94 Bresee, Horace '23-24-25 Bright, Jim '71-72-73 Brigida, Andrew '89 Briley, Dave '73 Brisbin, Kent '76-77-78 Britten, Larry '51-52-53 Broadwell, Brewster '36-37-38 Brockington, Fred '77 Brown, Brian '87-88-89-90 Brown, Carl '27-28-29 Brown, Dave '43 Brown, Don '36 Brown, George '47 Brown, Jack '46-47-48 Brown, Jayson '97-98 Brown, Jefferson '23-24 Brown, Jim '54-55 Brown, Jim '74-75-76 Brown, Joe '38 Brown, John '56-57-58 Brown, Keith '96-97-98-99 Brown, Kevin '03-04-06-07 Brown, Sam '53-54-55 Brown, Theotis '76-77-78 Brown, Trey '04-05-06-07 Browne, Henry '86 Bruno, Frank '80-81-82 Bryan, Jack '29 Bryson, Brad '86-87-89 Buchanan, Jim '49-50 Buck. Steve '96 Buenafe, Kevin '81-82-83-84 Bukich, Steve '74-76-77-78 Burkley, Laurence '87-88-89 Burks, Raymond '73-74-75-76 Burnett, Anthony '87-88 Busby, Harold '66-67-68 Bussell, Elmer '22 Butler, Dick '57-58 Butler, Homer '76-77 Butler, Ron '80-81-82-84 Butler, Steve '63-64-65


С Cabrera, Oscar '97-98-99-00 Caldwell, Cheyane '95-96-97-98 Caldwell, Jack '33 Callahan, Brian '05 Callies, Gary '62-63-64 Cameron, Paul '51-52-53 Campbell, Craig '70-71 Campbell, Gary '70-71-72 Campbell, Merle '43 Campbell, William '45 Cannon, Glenn '77-78-79-80 Cantor, Izzy '36-37-38 Cantor, Leo '39-40-41 Capella, Greg '10-11 Capp, Don '46-47 Caragher, Ron '86-87-88-89 Carey, Nick '01-02-03 Cargo, Dave '73-74 Carney, Cormac '80-81-82 Carroll, Frank '38-39 Carroll, Randall '09-10-11 Carter, David '08-09-10 Carter Donovan '10-11 Carter, Kaleaph '89-90-91-92 Carter, Keith '02-04 Carter, Raymond '08 Carter, Reggie '06-07-08-09 Carver, Ron '69-70-71 Cascales, Charles, '38-39 Casciaro, Greg '10 Case, Ernie '41-45-46 Cashon, Charles '24-25 Cass, Greg '92-93-94 Cassaday, Ray '02 Cassel, Marcus '02-03-04-05 Cephous, Frank '80-81-82-83 Chaffin, Jeff '81-83 Chai, Robert '03-04-05-06 Chalenski, Mike '90-91-92 Chambers, Bill '46-47 Champion, Cornell '64-66 Champion, John '66 Chandler, Nate '08-09-10-11 Charles, Russel '72-73-74 Chavoor, Sherman '34-35-36 Cheshire, Chuck '33-34-35 Childers, Marion '45 Chillar, Brandon, '00-01-02-03 Christensen, James '91-92-94-95 Christiansen, Bob '69-70-71 Christiansen, Gregg '78-79-80 Chudy, Craig '57-59-60 Cid, Alberto '11 Claman, Alan '65-66-67 Clark, Gene '71-73-74 Clark, Jamal '93-94-95-96 Clark, Jeff '90-91-92-93 Clark, Kenneth '24-25-26 Clark, Matt '01-02-03-04 Clark, Walter '32-33 Clayton, Mike '70-71 Clayton, Tyson '01-02-03 Cleary, Robert '02-04-05 Clemente, Vito '95-96 Clements, Bill '45-46-47-48 Clements, Larry '98 Cline, Darren '95-96-97 Clinton, David '83-84-85-86 Coats, Lee '31-32-33 Cobbs, Anthony '93-94-95-96 Cochran, Mike '71 Cochran, Rod '57-58-59 Coffman, Ricky '78-79-80-81 Cogswell, Don '49-50 Cohen, Jack '39-40 Cole, Randy '90-91 Coleman, Derrick '08-09-10-11 Coleman, Dick '43 Coleman, Kenyon '97-98-99-01 Colletto, Jim '63-64-65 Collier, Travis '90-91-92-93 Collins, Donald '19-20 Collins, Vernon '23-24 Collins, Willie '53 Compton, Lynn '41-42 Cook, Wayne '91-92-93-94 Cooper, Gwen '67-68-69 Cope, Bill '51 Copeland, Ron '67-68 Coppens, Gus '75-76-77 Cornish, Frank '86-87-88-89 Corral, Frank '76-77 Cory, Frank '36 Cotti, Dan '96-97

Cowan, Joe '03-04-05-07 Cowan, Patrick '06-07-08 Cox, Chris '84 Cox, Larry '64-65-66 Cox, Robert '84-85 Craft Kevin '08-09 Craig, Bradley '90-91-92-93 Craig, Paco '84-85-86-87 Crawford, Bob '74-75-76 Crawford, Lyndon '80-81-82-83 Crecion, Gabe '96-97-99-00 Crestman, John '68 Cress, Robert '38 Cronin, Kevin '84 Cross, Randy '73-74-75 Cureton, Hardiman '53-54-55 Cureton, Mickey '68-69 Curran, Willie '78-79-80-81 Curry, Dale '73-74-75 Curti, Noah '40-41 D Dabov, Dave '59-60 Dailey, Pete '51-52-53 Dalby, Dave '69-70-71 Daluiso, Brad '89-90 Daly, Marcus '95 Daly, Rick '89-90-91-92 Damron, Jeff '85-86-87 Daniels, Tom '70-72 Dankworth, Jeff '74-75-76 Danoff, Troy '98-99-00-01 Darby, Matt '88-89-90-91 Dathe, Walt '61-62-63 Davenport, Bob '53-54-55 Davidson, Dick '68 Davis, Akil '95-96-97 Davis, Bruce '04-05-06-07 Davis, Bruce '75-76-77-78 Davis, Chuck '62-63-64 Davis, Craig '86-87-88-89 Davis, Elvin '26-27 Davis, John '57-58 Davis, Milt '52-53 Davis, Richard '26 Davis, Ricky '90-91-92-93 Davis, Ron '77-78-79 Davis, Steve '84 Dawson, Jim '56-57-58 Deakers, Rich '64-65-66 Dean, Aundre '08 Dean, Jake '08-09 Debay, Terry '51-52-53-54 DeBose, Ronnie '78-79-80 Debrow, David '46-47-48 Decker, Jim '54-55 Decker, Robert '30-31-32 DeFrancisco, Nate '39-40-41 Dellocono, Neal '81-82-83-84 DeMartinis, Jack '74-75 Denis, Joe '34 Denison, Micah '95 Dennis, Ted '28-29 Denton. Wes '86-87-88 Derflinger, Paul '67 Devlin, Thomas '25-26 DeWitt, Brad '80 Dial, Alan '84-85-86-87 Dias, Bob '83 Dickerson, George '34-35-36

Dickey, Kevin '91-92-93

Dickmann, Jeff 'I I

Coulter, Michael '75-76-77




## E

Dye, Tony '08-09-10-11

Easley, Kenny '77-78-79-80 Eatman, Irv '79-80-81-82 Eaton, Edward '47-48-49 Ebell, Tyler '02-03 Eby, Josh '94-95 Echols, Reggie '70-71-72 Eck. Keith '74-75-76 Edgar, Anthony '78-79 Edison, Justin '08-09-10-11 Edwards, Donnie '92-93-94-95 Edwards, Joshua '07-08 Edwards, Oscar '75-76 Efseaff, Eyoseph '01-02-03-04 Ehrlich, Lyman '51 Ekbatani, Nick '06-08-09 Elias, Chris '77-78-79-80 Elias, Lou '56 Ellena, Jack '52-53-54 Elliott, Stacey '87-88 Ellis, Alan '70-71-72 Emanuel, Ben '01-02-03-04 Embree, Taylor '08-09-10-11 Enger, Bob '55 Ennen, Henry '47 Epenesa, Seali'i '10-11 Epstein, Herman '26-27-28 Erlich, Mickey '65 Erquiaga, John '65-66-67 Escher, Erik '78 Escher, Werner '50-51 Estwick, Mark '87-88-89 Evans, Mike '70 Evans, Ron '86-87 Evans, Shaquelle 'I I Everett, Marcus '04-05-06-08

# **BRUIN FOOTBALL - THEN...NOW...FOREVER**

# UCLA'S LETTERMEN



Fade, Bill '44-45 Fagerholm, Rod '58 Fahl, Matt '73-74-75 Faoa, Asi '00-01-02-03 Farber, Stu '56 Fareed, Justin '10 Farmer, Danny '96-97-98-99 Farmer, George '67-68-69 Farr, Andre '88-89-90-91 Farr, Mel '64-65-66 Farr Jr., Mel '84-85-86-87 Farr, Mike '86-87-88-89 Farris, Kris '96-97-98 Fauria, Joseph '10-11 Fears, Charles '40-41-42 Fears, Tom '46-47 Feldman, Rudy '51-52-53 Fenenbock, Charles '38-39 Ferguson, Donvel '35-36-37 Ferguson, Mark '79-81-82 Ferrell, Bobby '72 Fields, Earl '26-27-28 Fields, Jerry '49 Fien, Ryan '92-94-95 Fikse, Nate '99-00-01-02 Finlay, Jack '40-41-42 Finn, Charles '19 Finstad, Jim '62 Fiorentino, Tony '60-61-62 Fitterer, Scott '93 Flanagan, Mike '93-94-95 Fleming, Joe '26-27-28 Fletcher, Anthony '98-99-00-01 Fletcher, Bryan '98-99-00-01 Fletcher, John '31-32 Florence, John '50-51 Flores, Mike '71 Flynn, Ed '50-51-52 Forbath, Kai '07-08-09-10 Forbes, Ted '40-41 Forcier, Chris '08 Ford, Greg '94 Ford, Jim '68-69 Forde, Weldon '95-96-97 Forge, James '77-78-79-81 Forster, George '28-29-30 Foster, DeShaun '98-99-00-01 Foster, Don '51-53 Fowler, John '75-76-77 Fox, Dennis '01 Francis, Don '62-63-64 Francisco, Kent '62-63-64 Francois, Greg '83-84-85 Franey, David '86 Frankel, Lorry '71 Franklin, Johnathan '09-10-11 Franklin, Scott '83-84-85 Frankovich, Lee '36-37 Frankovich, Mike '32-33-34 Frawley, John '36-38-39 Fraychineaud, Chuck '50-51 Frazier, Cliff '74-75 Freedman, Morris '65 Freitas, Steve '68-70 French, Marion '27-28-29 Frost, Wallace '22-24-25-26 Fry, Art '72 Frye, Stuart '36 Fryer, Mike '72-73 Fuller, Rick '89-90-91-92 Funk, Fred '34-35-36 Funke, Sigfried '33-34 Fyson, Ed '45

### G Gaines, Gene '58-59-60

Galigher, Ed '70-71 Gallagher, Clay '72 Gallatin, Donovan '92-93 Gamble, Robert '90-91-92-93 Gane, Luke 'I I Garcia, Robert '04 Gardner, Earle '23-24-25 Garibaldi, Bob '83-84-85-86 Garratt, Mike '67-68-69 Gary, Joe '78-79-80-81 Gary, Richard '34 Gaschler, Randy '70-71-72 Gasser, Joe '82-83-84-85 Gaston, Dave '40-41 Geddes, Bob '68-69 Geitner, Adam '99 Gelfand, Chuck '55 Gemza Steve '80-81-82-83 Gertsman, Steve '56-57-58 Geverink, Al '61-62-63 Ghezzi, James '98-99 Ghormley, Dan '62 Gibbs, Dave '61-62-63 Gibbs, Johnny '77-78-79 Gibson, Alfred '28-29 Gideon, Aron '89-90-91-92 Gilbert, Dan '72 Gilbert, Fred '89 Gilmore, Dale '37-38-39 Givens, Quentin '92 Glasser, Jeff '84-85-86-87 Glicksberg, Scott '05-06-07-08 Goebel, Joe '83-84-85-86 Golper, Todd '11 Gomer, Dave '78 Gonzalez, Tyler 'I I Goodman, Brian '70-71 Goodrich, Paul '67 Goodstein, Maurice '28-29-30 Goodwin, Marvin '91-92-93 Gordon, Ike '78-79-80-81 Gordon, Scott '82-83 Gould, Stanley '26-27-28 Goynes, Chester '80 Graham, Danny '68-69 Graham, Doug '44 Graham, Jamie '11 Graham, Keenan '10-11 Grant, Wes '68-69 Grau, Jeff '98-99-00-01 Graves, Ryan '06-07-08 Gray, Carlton '89-90-91-92 Gray, Rex '81-82 Greedy, Garrett '90-91-92-93 Green, Gaston '84-85-86-87 Green, Jason '91-92-93-94 Green, Sandy '65-66-67 Greenwood, Carl '91-92-93-94 Greenwood, Marcus '84-85-86 Grider, Dallas, '65-66 Grieb, Mike '95-96-97-98 Griffin, Edison '56 Griffin, Harold '66-67-68 Griffith, Chris '99-00-01-02 Griffith, Kim '67-68 Griswold, Hoxie '42-46 Grossman, Aubrey '29-31 Grounds, Randy '77 Grounds, Randy Groves, J.D. '02-03 Grubb, Gerald '40-41 Gueringer, Ron '77 Gueringer, Tony '78

Guidry, Javelin '94-95-96-97 Guidry, Paul '93-94-95-96 Gully, Sean '94-95-96-97 Gunther, Rich '72 Gustafson, Mark '66-67-68 Gutman. Tom '60-61 Guyton, Brent '93-94 Guzman, Frank '10

H Hackett, Kyle '83 Haffner, Mike '61-63-64 Haight, Leslie '30 Hair, J.J. '04-05-06 Hakes, Randy '98-99 Hale, John '05-06-07-08 Hale, Lynn '49 Hale, Tre '11 Hall, John '00 Hall, Larry '79-80 Hall, Santi '98-99 Hampton, Kerns '30-32 Hampton, Russ '54-55 Hansen, Howard '48-49-50 Hanson, Bob '44-45 Haralson, Burnett '19-20-22-23 Haradon, Howard '34 Harden, Wilbur '75-76 Hardin, Harold '74-75-76 Harkey, Cory '08-09-10-11 Harmon, Mark '72-73 Harper, Joe '56-57-58 Harris, Ákil '00-01-02-03 Harris, Earl '35-36-37 Harris, Esker '55-56 Harris, Merle '36-38 Harris, Mike '08-09-10-11 Harrison, Jason '02-04 Harrison, Morrie '42 Hartmeier, Mike '82-83-84-85 Harvey, Clarence '43 Harwell, Brigham '04-05-06-08 Haslam, Fred '31-32-33 Haslam, Warren '38 Hassler, Edgar '31-32-33 Hastings, Charles '24-25-26 Hastings, John '34-35-36 Hatcher, Orville '46 Hauck, Bill '61-62-63 Havner, Spencer '02-03-04-05 Heater, Adam '08 Helm, John '78-79 Henderson, Bob '25-26-27 Henderson, Othello '90-91-92 Henderson, Scott '71 Henderson, Ted '85 Hendricks, Phil '70 Hendry, Robert '31-32-33 Henley, Darryl '85-86-87-88 Henry, Wally '74-75-76 Hermann, Johnny '53-54-55 Herrera, Andy '65-66-67 Herrera, Efren '71-72-73 Herrera, Mike '75 Hershman, Leo '49-50 Hesse, Don '39 Hester, Aaron '10-11 Heydenfeldt, Bob '52-53-54 Hickman, Gale '62-63 Hickman, Justin '04-05-06 Hicks, Chuck '59-60-61 Hicks, DuVal '95-96-97-98 Hicks, Skip '93-94-96-97 Hill, Austin 'I I Hill, Ernest '37-38-39 Hilliard, Dalton '09-10-11 Hinshaw, Lynn '67 Hirshon, Hal '36-37-38 Hohl, Mason '43 Hoisch, Alan '46-47 Holcomb, Eric '93-94-95 Holland, Pete '96-97-98-99 Holland, Tyler '07 Hollaway, Chuck '55-56 Hollingsworth, Cece '23-24-25 Holman, H. R. '43 Holmes, Damien '09-10-11 Holmes, Fred '04-05-07 Hookano, Steve '71-72 Hopwood, Don '77-78 Horgan, Paul '63-64-65 Horta, Joe '50 Horton, Chris '04-05-06-07 Horton, Myke '73-74 Horton, Troy '43


Hosea, Bobby '77-78 Houston, Lovell '99 Howard, Bob '52 Howard, Jack '43 Howard, Sean '88-89 Howell, Harper '80-81-82-83 Hoyt, Bill '46-47 Hubbard, Phil '76-77-78-79 Hudson, James '25-26-27 Hudspeth, Marcus '84-85-86 Huff, Doug '68-69-70 Huff, Robert '20 Hull, Ron '59-60-61 Huma, Ramogi '95-97-98 Hummel, Ben '87 Hunt, Howard '41-46 Hunt, Don '47-48-49 Hunter, Joe '99-00-01-02 Huse, Russell '28-29 Hutchins, Adam '83-86 Hutt, Eddie '64-65-66 leremia-Stansbury, Ed '98-99-00-01 Ioia, Bob '96 Inglis, Bill '52 Ippolito, Tony '97-99 Irvin, P.J. '06-07 Irvine, Gifford '84-85-86 Irwin, Ed '40-41 Isaia, Sale '91-92-93-94 Izmirian. Albert '42 ackson, Chris '99-00 Jacobs, Brian '89-90 acobson, Abe '19 acobson, Don '28-29-31 acobson, Keith '88-89 Jacoby, Mike '74 Jackson, Billy Don '77-78-79 Jackson, John '24-25-26 Jackson, Melvin '84-85-86-87 ackson, Warren '62-63 James, Gary '73 James, Jordon 'I I James, Mil'Von '03-04 James, Stewart '20 Jarecki, Steve '82-83-84-85 Jarvis, William '24

Jaso, Jerry '69-70 Jasper, Shane '91-92-93-94 Jennings, Charles '23-24-25 Jensen, Keith '61 Jensen, Roy '48-49-50 Jessen, James '02 Jessup, Morris '25 Johns, Gerald '63-64 Johnson, Bret '89 Johnson, Chance '85-86-87-88 Johnson, Chris '04 Johnson, Dominique '07-08 Johnson, Ernie '46-47-48-49 Johnson, Jerry '10 Johnson, Jim '58-59-60 Johnson, John '41-46 Johnson, Kermit '71-72-73 Johnson, Mitch '62-63-64 ohnson, Mitch '85 Johnson, Norm '78-79-80-81 lohnston. Dan '67 Jolly, Mike '80-81 Jondle, Riley '03-04-05-06 Jones, Anthony '94 Jones, Arthur '22-23-24-25 Jones, Brian '86 ones, Carl '62-63 lones, Datone '08-09-11 Jones, Dick '45 Jones, Eugene '72-73 ones, Frank '69-70 Iones, Gerald '78 ones, Gordon, '30-31-32 Jones, Greg '67-68-69 Jones, Ike '50-51-52 ones, Ivory '59-60 Jones, Jimmie '72-73 ones, Malcolm '10-11 Jones, Ted '39-40 Jordan, Al '89-91-92 ordan, Fritz '86-87-88 Jordan, Kevin '92-93-94-95

Jorgensen, Bruce '68-69 Joseph, Chris '04-05-06-07 loyce, Cody '98-99-00-01

Kahn, Mitch '74-75-76 Kase, George '92-93-94-95 Kealey, Pat '71-72 Keane, Andy '10 Keating, David '86-87-88 Keeble, Joseph '31-32-33 Keefer, Robert '44-46-47 Keeton, Rocen '87-88-89-90 Keim, Paul '22 Kelly, Brian '88-89-90-91 Kelly, Jon '89-90 Kendall, Chuck '57-58 Kendricks, Eric 'I I Kendricks, Marv '70-71 Kennedy, Paul '91-92-93-94 Ketchum, Gavin '05-06-08-09 Key, R. F. (Ted) '34 Keyes, Dennis '04-05-06-07 Keyes, Luther '50-51 Keyler, Courtney '90-91-92-93 Kezirian, Blane '01-02-03 Kezirian, Ed '72-73 Kezirian, Rob '75-76 Kia, Micah '06-07-08 Kibbe, George '26 Kibble Robert '05 Kidder, John '84-85-86-87 Kiefer, Ken '44-45-46 Kilmer, Bill '58-59-60 Kimble, Phil '74 King, Bob '57-58 King, Nelson '44-45 Kinney, Jack '40 Kipnis, Howard '77-78 Kirby, Dean '49-51 Kirschke, Travis '93-94-95-96 Kitchen, Bill '41 Kjeldgaard, Kipp '87-88-89 Klein, Jerry '64-65 Kline, Doug '85-86-87-88 Klosterman Steve '72-73 Kluwe, Chris '03-04 Knowles, Lee '82-83-84 Knox. Milton '09 Knox, Ronnie '55 Knudson, Laddie '23 Knupper, Max '70-71 Kocher, Ken '98-99-00-01 Koral, David '04-05 Kordakis, James '84 Koster, Jared '11 Krall, Luke '00-01 Krehbiel, Don '43 Kroeber, George '51 Kroener, Frank '36-37 Kuehn, Art '72-73-74 Kukulica, Rick '73-74 Kurrasch, Roy '42-45-46 Kuykendall, Fulton '72-73-74 Kvitky, Ben '39-40 Kyzivat, Louis '37-38-39

LaBrucherie, Bert '26-27-28 LaChapelle, Sean '89-90-91-92 Laidman, Dan '51-52 Lake, Carnell '85-86-87-88 Lambert, Dion '88-89-90-91



Lane, Herb '50-51 Lang, Walter '80-81-82 Langston, Guy '77 Lanis, Aleksey '06-07 Larimore, Patrick '09-10-11 LaRose, Chad '91-92 Lassalette, Tom '88-91 Lassner, Jack '70-71-72 Lauter, Danny '80-81-82 Lawhorn, Kim '90-91-92-93 Lawrence, Teddy '92-93-94-95 Leal, Russ '70-71-72 Leckman, Arnold '49 Lee, Eugene '43-44-45 Lee, Kenny '74-75-76 Lee, John '82-83-84-85 Lee, Larry '78-79-80 Lee, Rodney '94-96-97 Leeka, Bill '56-57-58 Leggins, Bobby '79 Lehmann, Shane '00-01-02-03 Leisle, Rodney '00-01-02-03 Lembeck, Bert '26 Lemmerman, Alan '70-71-72 Leonard, Robert '46 Leoni, Eugene '81-82 Lepisto, Garrett '01-02-03 Lepisto, Vic '64-66-67 Lescoulie, Jack '40-41-42 Lesley, Jason '93 Leventhal, Barry '63-64-65 Levy, Dave '52-53 Lewand, Ray '48-50-51 Lewin, Kurt '57 Lewis, Jermaine '97-98-99-00 Lewis, Marcedes '02-03-04-05 Lightner, Clifford '33 Lilyquist, Rodney '28 Link, Dennis '00-01-02-03 Linn, Mike '89-90-91 Lippman, Melville '19-20 Littleton, Nkosi '90-91-92-93 Livesay, Ransom '32-33-34 Livingston, Cliff '50-51 Lloyd, Glenwood '29 Locke, Jeff '09-10-11 Lockett, Bret '05-06-07-08 Lockwood, Brian '87-88-89-90 Lo'Curto, John '61-62-63 Lodish, Mike '86-87-88-89 Lombard, Kenneth '05-06-07 Lombard, Kory '98-99-00 London, Justin '02-03-04-05 Long, Bob '52-53-54 Long, Don '56-57-58 Long, Freeman '25-26 Longo, Tony '58-59-60 Lorier, Benjamin '03-04 Lott, Sinclair '32-33-34 Loudd, Rommie '53-54-55 Love, Duval '81-82-83-84 Love, Glenn '08-09-10-11 Luster, Marv '58-59-60 Lyman, Brad '69-70-72 Lyman, Dell '38-39-40 Lynn, Johnny '75-76-77-78 Lyons, Damion '90

Macari, Frank '59-60-61 Mackey, Clarence '41 MacLachian, Bruce '48-49-50 MacPherson, Don '38-39-40 Maddox, Tommy '90-91

Iordan Wes '83

Magee, Danjuan '94-95-96-97 Maggio, Kirk '86-87-88-89 Mahan, Mike '83 Mahlstedt, Don '80-81-82 Maiava, Kai '09-11 Main, Jim '76-77-78-79 Maizlish, Bryan '82 Makakaufaki, Saia '99-00-01-02 Malmberg, Don '42-43-45-46 Malone, James '88-89-90-91 Mancini, Dom '71 Mandula, Francis '49-50 Manning, Bob '68-69-70 Manning, Don '65-66-67 Manning Jr., Ricky '99-00-01-02 Mannon, Mark '82-83-84 Manumaleuna, Frank '74 Marienthal, Mike '42-43 Markel, Art '43 Markey, Chris '04-05-06-07 Markham, Dean '44-45 Markowitz, Barry '74 Marlett, Walter '41 Marsh, Cassius '10-11 Marston, Charles '21 Martin, Travis '07 Martinez, Mike '73-74 Marty, Pat '78 Marvin, Joe '49-50-51 Marvray, Ricky '10-11 Mascarenas, Alex '10-11 Mascola, Lou '76 Mason, Bill '57 Mason, Mike '79-80-81 Massey, Thaddeus '93-95-96 Mastera, Jim '84-85-86 Matheny, Dwight '24-25-26 Matheny, Jim '55-56 Matheson, Martin '38-39-40 Matheson, Tory '67-68 Mathews, Ned '38-39-40 Mathis, Wendell '02 Matthews, West '46-47-48-49 Maurer, Mark '47 Mayer, Vic '78-79 Mayfield, Paul '66 Maxwell, William '31-32-33 McAlister, James '72-73 McAteer, Tim '64-65-66 McBride, Tod '95-96-97-98 McCabe, Mike '44 McCann, Ryan '99-00-01 McChesney, Bob '32-34-35 McClave, Andrew '91-92-93 McCloskey, Mike '02-03-04-05 McClure, Darren '93-94-95-96 McConnaughy, James '47 McConnell, Lawrence '34-35-37 McCracken, Brendan '85-86-87-88 McCullough, Abdul '93-94-95-96 McCullough, Jim '82-83-84-85 McDermott, Kevin '10-11 McDonald, Tevin '11 McDougall, Gerry '54-55 McDougall, Thomas '24-25-26 McElroy, Jim '94-95-96-97 McElroy, Lee '67-68-69 McEwan, Scott '99-00-01 McFarland, Matt '77-78-79-80 McGaffrey, Mike '66 McGaugh, Eugene '84 McGee, Jeremy '06 McGill, Mark '86-87-88-89 McGue, Delbert '32-33 McIntire, Ken '63 McKay, Jack '54 McKay, Stan '10-11 McKenzie, Leonard '42 McKenzie, Stuart '40-41 McKinnely, Phil '73-74-75 McLandrich, Greg '68-69 McLaughlin, Leon '46-47-48-49 McMillan, Lloyd '29-30-31 McNairy, Louis '36 McNeal, Eric '03-04-05-06 McNeal, Jeff '96 McNeil, Freeman '77-78-79-80 McNeill, Fred '71-72-73 McNown, Cade '95-96-97-98 McPherson, Pat '88-89-90 McSween, Alton '72-73 Meadows, Chris '07-08 Medina, Ryan 'I I Medlock, Justin '03-04-05-06

Mefferd, Frank '43 Mehr, Steve '85-86-87-88 Meigs, Raymond '19 Melsby, Brad '95-97-98-99 Mena, Xavier '46-50 Menifield, Bobby '85-86-87-88 Merrill, Mike '92 Merrill, William '32 Merten, Bjorn '93-94-95-96 Metcalf, Jack '58-59-60 Mewborn, Gene '81-82-83 Meyer, Rick '86-87-88-89 Meyers, Andy '95-96-97-98 Mike, Robert '46-47 Milum, Edward '29-30 Millan, Chad '94 Miller, Andy '87-88-89 Miller, Chuckie '83-84-85-86 Miller, Ed '50-51 Miller, Jamir '91-92-93 Miller, Jeff '08-09 Miller, Jim '63-64-65 Miller, Mitch '93-94 Miller, Scott '89-90 Miller, Willie '73 Milliner, James '92-93-94-95 Michel, Howard '33 Mitchell, Freddie '98-99-00 Mitchell, Hal '49-50-51 Mitchell, Jim '37-38-39 Mociler, Paul '01-02-03-04 Mohl, Curt '77-78-79-80 Mok, Vince '70-71-72 Molina, Mike '76-77-78 Moline, Chad '07 Moline, Chane '06-07-08-09 Moline, Chase '05-06-07-08 Molrine, Ron '23 Monahan, Steve '73-74 Montgomery, Blanchard '79-80-81-82 Montgomery, Jack '36-37-38 Montoya, Max '77-78 Moomaw, Donn '50-51-52 Moore, Bob '50-51 Moore, Jeff '98 Moore, Jevone '94-95 Moore, Matt '02-03 Moore, Michael '90-91 Moore, Rahim '08-09-10 Moore, Reggie '87-88-89-90 Moore, Reynaud '69-70 Moore, Terry '83-84 Moreau, Ismael '92 Morehead, Terry '81-82 Moreno. Gil '53-54-55 Morgan, George '50 Morgan, Karl '79-80-81-82 Morgan, Kyle '04-05 Morgan, Steve '99-00-01-02 Morris, Marvin '77-78 Morris, Nate '87 Morton, Dave '76-77 Morze, Mark '72 Moss, Idris '03 Moss, Martin '78-79-80-81 Moutra, Antwon '08-09 Moya, Ryan '05-06-08-09 Moyneur, Paul '70-71-72 Mugler, Charles '25 Muir, Larry '90 Mulhaupt, Richard '29-30-31 Muller, Walter '32-33 Munro, Jack '43 Murdock, Lawrence '35-36-37 Muro, Jeff '75-77-78 Murphy, Dennis '65-66-67 Murphy, Rex '48 Murphy, Tom '76 Murphy, William '33-34-35 Myers, Jack '44-46-47 Naar, Joe '46

# <u>N</u>

Nader, Jim '68-69-70 Nagel, Ray '46-47-48-49 Nanoski, John '73-74 Narleski, Ted '50-51-52 Nash, Robert '36-37 Nece, Ryan '98-99-00-01 Neighbor, Richard '44 Nelson, Byron '63-64-65 Nelson, Dan '45-46-47 Nelson, Danny '04-05-06 Nelson, Don '45

Nelson, Glenn '29 Nelson, Harvey '28-29 Nelson, Kevin '80-81-82-83 Nelson, Paul '99 Neufeld, Ryan '95-96-97-98 Neuheisel, Rick '81-82-83 Nevadomsky, Jason '95-97 Nguyen, Mike '91-92-93-94 Nichols, Perry '76 Nielsen, Ron '91-92 Nikcevich, John '46-47-48-49 Niusulu, C.J. '02-03-04 Noble, Eugene '27-28-29 Nordli, Phil '32-33 Norfleet, Greg '72-73-74 Norfleet, Haughton '30-31-32 Norrie, David '82-83-84-85 Norris, Clarence '53-54 Norris, Michael '04-05-07-08 Norris, Trusse '57-58-59 Norton, Ken '84-85-86-87 Norton, Pat '01-02-03-04 Novitsky, Craig '90-91-92-93 Nowinski, Jeff '84-85 Noyes, Dave '63 Nuttall, Dave '66-67 Nwoke, Ted '92-93-94-95

# Ο

Oatis, Shawn '06-07 Obbema, Rick '76-77 Obidine, John '41-42 Odighizuwa, Owamagbe '10-11 Oesterling, Tim '69-70 O'Garro, Pete '51-55-56 Ogden, Beverly '29 Ogden, Jonathan '92-93-94-95 Oglesby, Paul '57-58-59 Ohaeri, Nnamdi '02-03 Okuneff, Gerry '53-54 Olaniyan, Aremide 'I I O'Leary, Prentice '62-63-64 Oliver, Al '72-73 Oliver, Homer '30-31-32 Oliver, Jim '67 Olmstead, Remington '33-34-35 Olson, Ben '06-07-08 Olson, Carl '34-35-41 Olson, Drew '02-03-04-05 Olson, Harold '19-20-21 Olson, Milo '26 Onwutuebe, Emmanuel '88-89-90-91 O'Quinn, Carrick '90-91-92-93 Oram, Phil '60-61-62 Oredugba, Olukayode '04-05 Otey, Dave '77-78-80-81 Overhauser, Chad '94-95-96-97 Overlin, Bill '38-39-40 Owen, Dave '51-52 Owens, James '75-76-77-78 Owens, Jerry '00 Oxford, Rex '41


Page, Charles '47 Page, Kenny '80-82-83 Page, Jarrad '02-03-04-05 Pagni, Mike '92 Pahulu, Otieni '86 Paige, Bill '86-87-88-89 Painter, Earl '30 Palmer, Steve '53-54-55 Pankopf, Tory '83-84-85-86 Paopao, Tony '76 Pardi, Don '43 Parisi, Tillie '23-24 Parker, Maury '23 Parker, Vaughn '90-91-92-93 Parslow, Phil '56-57-58 Pastre, George '46-47-48-49 Paton, George '88-89-90-91 Paton, Tom '59-60-61 Patterson, Ernest '32-33 Patton, Marvcus '86-87-88-89 Patton, Thomas '03 Paul, Don '43-44-46-47 Paul, Rick '65-66 Paulsen, Logan '05-06-07-09 Pauly, Ira '51-52-53 Paus, Cory '99-00-01-02 Pavich, Mike '69-70-71 Peak, Loran '22-23-24-25 Pearce, Kent '73-74

Pearman, Greg '69-70-71 Pearson, Wade '65-66-67 Peddie, Will '43 Pederson, Don '73-75-76-77 Pedrini, Tom '43 Peeke, Gerald '72-73 Peers, Ray '35-36 Pele, Pete '75-76 Penaranda, Jairo '79-80 Penner, Gerald '55-56 Pentecost, John '62-63-64 Perez, Aaron '05-06-07-08 Perez, Louis '91-92 Pernecky, Paul '90-91-92-93 Perry, Tab '00-01-02-04 Person, Barney '74-75 Pertulla, Rick '68 Peters, Adam '01 Peters, Doug '54-55 Peterson, Cal '71-72-73 Peterson, Dan '55-57 Peterson, Dan '82 Peterson, Dave '56-57-58 Peterson, Dick '62-63-64 Peterson, Earl '70-71 Peterson, Elwin '25-26-27 Peterson, John '51-52-53-54 Peterson, Marion '45 Petrie, Roger '86 Pfeiffer, George '36-37-38 Phelan, Matt '97-98-99 Phifer, Roman '87-88-90 Phillips, Art '57-58-59 Phillips, George '41-42-44 Phillips, Sean '99-00-01-02 Phillips, Tony '82-83-84-85 Phinny, Sherm '37-38 Pickert, Joe '85-86-87 Pieper, Billy '98-99 Pierce, Tyrone '94-95-96-97 Pierovich, John '57-58-59 Pierson, Ray '41-42 Pifferini, Bob '69-70-71 Pike, Charles '34-35-36 Pinkston, Pat '56 Pitre, Michael '04-05-06 Pitts Ron '81-82-83-84 Piver, Arthur '32 Plemmons, Brad '77-78-80-81 Polak, Brian '97-98-99-00 Poli-Dixon, Brian '97-98-00-01 Polizzi, Ignatius '46-48 Porter, Jack '45 Potter, Ken '82-83-84 Pottios, Moe '94 Presley, Morrell '09-10 Preston, Steve '68-69 Price, Brian '07-08-09 Price, Dennis '84-85-86-87 Price, Durell '96-97-98-99 Price, Sheldon '09-10-11 Primus, James '84-85-86-87 Prince, Kevin '09-10-11 Profit, Mel '61-62-63 Pryor, Jon '86-87-88-89 Puffer, Jeff '97 Purdy, Rick '66-67-68 Putnam, Bill '44

# Quinby, Roy '21

Quarles, Bernard '79

**R** Rae, James '88 Raffee, Alan '5 I Rafferty, Thomas '31-32-33 Ramirez, Christian '06-07-09-10 Ramsey, Herschel '72-73-74 Ramsey, Tom '79-80-81-82 Randle, David '82-83-84 Raney, Jack '33 Raney, Matt '05 Rasmus, Bob '27-28-29 Rasshan, Osaar '07 Ray, Billy '85-86-87-88 Ray, George '25 Ray, Joe '52-53-54 Raymo, Jibril '01-02 Ream, John '01 Record, Clayton '70 Reece, Severn '75-76-77-78 Reed, Jack '62 Reed, Micah '06-07-08



Reel, Stanley '32-33

Reemsten, Brian '90

Rees, Danny '09-10

Reid, Scott '77-78

Reiges, Ben '46-47

Reinhard, Robert '29

Remsberg, John '29 Reyes, Bob '73-74-75

Reynosa, Mark '97-98

Reynolds, Jim '64

Rice, Jr., Jerry 'I I

Richards, David '87

Rile, Glen '35-36

Riley, Avon '79-80 Riley, Dietrich '10-11

Riskas, Mike '57-58

Rohrer, Robert '43

Roof, Mike '64-65-66

Rossell, Eddie '20-2 I

Rotstein, Jimmy '07-08

Rowell, Russell '80-81

Rubinstein, Brian '07

Ruddy, Lorenz '22

Russo, Mario '41

Ruettgers, Joe '38-39 Ruhl, Phillip 'I I Rumbaoa, Phil '79

Ryland, John '36-37-38

Roberts, Dick '45

Rice, Dan '71

Reidt, Eric '93

Reilly, Paul '86

Reese, Floyd '67-68-69

Sabol, Joe '50-51-52 Saenz, Ernie '77 Reese, Devon '99-00-01 Saffer, Mike '99-00-01-02 Sailer, Chris '95-96-97-98 Saipale, Toa '78-79-81-82 Reese, Marcus '99-00-01-02 Reeves, Doug '80 Reichle, Art '35-36 Salsbury, Jim '51-52-53-54 Sanchez, Chris '92-94 Sanchez, Lupe '79-80-82-83 Sandifer, Bill '72-73 Sandifer, Dominic '88-91 San Jose, Bobby '87-88 Sargent, Earl '35-36 Sarpy, James '75-76-77 Sarver, Joe '33 Sauter, Chad '94-95-96-97 Savage, Darius '07-08-09-10 Schager, Darren '91-92-93-94 Schell, Walt '35-36-37 Richards, Brian '92-93-94-95 Schexnayder, Anthony '87-88-89-90 Schmidt, Mark '86-87 Richardson, Bob '63-64-65 Schmidt, Pat '75-76 Richardson, John '64-65-66 Schmitt, Mike '08-09-10 Richardson, Paul '88-89-90-91 Schneider, Bert '46 Riddle, Everett '41-42 Riggs, Darrell '48-49-50 Schoner, Bob '63 Schroeder, Cliff '48-49 Schroeder, Jay '80 Schroeder, Robert '34-35-36 Schroller, Karl '92-93-94 Schuh, Charlie '05 Schuhmann Charlie '72-73-74 Roberts, Gerry '72-73 Roberts, Howard '29-30-31 Schwartz, Randy '62 Schwenk, Vic '46 Robinson, George '35-36 Robinson, G. H. '43 Sciarra, John '72-73-74-75 Sciarra, John '02 Scribner, Rob '70-71-72 Robinson, Jackie '39-40 Robinson, Jerry '75-76-77-78 Robinson, Raymond '78-79 Scott, Burness '81-82 Scott, Eric '95-96-97 Robinson, raymond 7677 Robotham, George '42-45 Roenicke, Josh '02 Roesch, Johnny '43-44-46-47 Rogers, Don '80-81-82-83 Scott, Tyler '95 Seidman, Mike '99-00-01-02 Selecky, Mark '87 Senteno, Rick '78-79 Sergel, Jack '22 Rogers, Eric '83-85-86 Rohlinger, George '88 Rohme, Mike '92-93-94-95 Sermons, Brandon '09-11 Serwanga, Wasswa '96-97 Settles, Gene '72-73-74 Sharpe, Luis '78-79-80-81 Roques, Aaron '94-95-96-97 Shaw, Meech '89-90 Roques, Ryan '96-97-98-99 Rosario, Nelson '08-09-10-11 Sheley, Dale '74 Sheller, Henry '44-46 Sheller, Sean '10-11 Rosenkrans, Joe '59-60-61 Ross, Ben '34 Shelton, Ken '91-92 Sheppard, Craig '07-09 Sherrard, Mike '82-83-84-85 Rossi, Cal '44-45-46-47 Rosskopf, Bob '23 Shinnick, Don '54-55-56 Shinnick, Josh '82-83-84-85 Shipkey, Jerry '44-46-47 Shipman, Travis '92-93-94-95 Rowland, Gene '45-46-47-48 Shirk, Marshall '59-60-61 Rubio, Chris '94-95-96-97 Shoemaker, Steve '75 Short, Dick '48-49-50 Rubio, Garrett '09 Ruckman, Jeff '93-95-96-97 Short, Keith '00-01-02-03 Shubin, John '37 Shubin, William '39 Siewierski, Jerzy '07-08-09 Simpson, Clifton '27-28-29 Simpson, David '85 Russell, Bob '44-45-46-47 Russom, Jerry '27-28-29 Rutledge, Craig '83-84-85-86 Ruziecki, Brian '05-06 Simpson, Robert '39-40-41 Simpson, Sherwood '49 Sims. Arthur '70 Sindell, Steve '63-64 Singler, Jake '26-27-28

Singleton, Ezell '60-61-62

**BRUIN FOOTBALL - THEN... NOW... FOREVER** 

132

# UCLA'S LETTERMEN

Owamagbe Odighizuwa (6)

Xavier Su'a-Filo (13) Sheldon Price (11)

Rahim Moore (12)

Taylor Embree (8)

Cory Harkey (7) Brian Price (5)

Jarrad Page (10) Matt Ware (11) Nate Fikse (11)

Kevin Buenafe

Jojo Townsell Kenny Easley Manu Tuiasosopo \*1972-present

Lupe Sanchez

Íohn Lee

Ricky Manning, Jr. (9) Marques Anderson (5)

Chase Moline (9) Shannon Tevaga (6)

leff Baca (8)

**TRUE FRESHMEN STARTERS\*** 

Pos DE

OT CB FS

OT TE DT

DT OG

S CB P

CB CB

Year 2010

2009 2009

2008

2008

2008

2008 2007

2005 2004

2002

2001 1999

1999

1997

Skaggs, Nathaniel '05-07-08 Slagle, Larry '65-66-67 Slater, Matthew '06-07 Sloan, Steve '08-09-10 Smalley, Rod '91-92-93-94 Smalley, Steve '67-68 Smith, Arthur '26-29 Smith, Bobby '59-60-6 Smith Brian '79 Smith, Charles '30-31 Smith, Chester '29 Smith, Damon '96-97 Smith, Dave '57 Smith, Earl '59-60 Smith, Earl '84-85 Smith. Eric '84-85-86-88 Smith, Frank '43 Smith, Hal '55-56 Smith, Jeff '74-75 Smith, John '45 Smith, John (Cappy) '50-51-52 Smith, John '53-55 Smith, Josh '10-11 Smith Julian '33-34 Smith, Kevin '88-89-90-91 Smith, Lee '77 Smith, Mark '76 Smith, Martin '19 Smith, Milt '40-41-42 Smith, Nathan (Skip) '58-59-60 Smith, Ray '57-58-59 Smith, Rob '61-62 Smith, Ryan '00-01-02-03 Smith, Vic '41-42-44 Smith, Willie '65-67 Snead, William '04-05-06-07 Snelling, Ken '41-42 Snyder, Greg '69-70-71 Soenksen, Matt '92-93-94-95 Sogoian, Justin '95-96 Solari, Al '41-42 Solid, Ken '44-45 Solomon, Edward '27-29-30 Soltis, John '90 Sommers, Jack '38-39-40 Sosnowski Steve '76-77 Spalding, Scott '88-89-90-91 Sparlis, Al '41-42-45 Spaulding, William '34-36 Spielman, Art '42 Spindler, Rich '65-66-67 Spurling, Dennis '68-69 Stabile, Bach '97 Stalwick, Don '51-52-53 Stamper, Bill '45-48 Stanley, Charles '26 Stanley, Jim '60-62-63 Stanley, Matt '99-00-01 Stanley, Steve '65-66-67 Stauch, Scott '77-78-79-80 Stawisky, Sam '33-34-35 Steel, Greg '73 Steele, Scott '68 Steffen, Art '45-46-47-48 Steffen, Jim '57-58 Steiner, Les '46-47-48 Stephens, Frank '75-76-77 Stephens, Jason '98-99-00-01 Stephens, Jimmy '04-05 Steponovich, Tony '67 Stevens, Bob '59-60-61 Stevens, Derek '90-91-92-93 Stevens, Matt '83-84-85-86 Stevens, William '19-20 Stevenson, Scott '86-87 Stewart, Brian '94 Stickel, Walter '31-32 Stiers, William '43 Stiles, Bob '65 Stits, Bill '51-52-53 Stockert, Ernie '50-51-52 Stoeffen, Howard '29 Stokes, J.J. '91-92-93-94 Stokes, Reginald '08-09-10 Story, Al '59 Storey, Sam '33-34 Stout, Dave '60-61-62 Strawn, Dean '44 Stretz, Grady '92-93-94-95 Strode, Woody '37-38-39 Stromsborg, Kevin '01 Stroschein, Breck '48-49-50 Stuart, Shawn '95-96-97-98 Strycula, Joey '97-98-99 Sua, Stephen '98-99-00-01

Su'a-Filo, Xavier '09 Sullivan, John '73-74-75 Sullivan, Tom '79-80-81-82 Sutherland, Lester '36-37-38 Sutherland, Noah '04-05-06-07 Svensgaard, Ira '45 Sweetland, Pat '73-74 Swick, Jim '73-74 Sykes, Jim '64

# т

Taber, Norman '35-36 Tamborski, Steve '70 Tandy, John '26 Tata, Vae '94-95-98 Tauscheck, Russell '44-45 Tautofi, David '02-03 Tautolo, John '77-78-79-80 Tautolo, Ray '79 Tautolo, Terry '74-75 Taylor, Christian '05-06-07 Taylor, Eric '64 Taylor, Greg '74-75-76 Taylor, Junior '02-03-04-06 Taylor, Ryan '10 Taylor, Tommy '82-83-84-85 Tennell, Derek '83-84-85-86 Tenningkeit, Tim '74-75-76 Tepa, luta '09-11 Terry, John '26 Tetrick, Steve '75-76-77 Tevaga, Shannon '04-05-06-07 Theodore, Terry '82-83-84-85 Theriot, Trevor '07-09 Thigpen, Damiem '09-10 Thoe, Rueben '28-29-30 Thomas, Cliff '78-79 Thomas, Jewerl '75-76 Thomas, Jim '51-52 Thomas, Larry '80-81-82 Thomas, Robert '98-99-00-01 Thompkins, Glenn '94-95-96-97 Thompson, Almose '60-61 Thompson, Charles '04 Thompson, Danny '85-86-87-88 Thompson, Harry '48-49 Thursby, Scott '23-24 Tibbs, Burt '51 Tiedemann, Bill '63 Tiesing, Scot '79-81 Tighe, Brian '91-92-93 Timmons, George '24 Tinsley, Phil '46-47-48 Titensor, Glen '76-77 Toland, Don '40 Townsell, Jojo '79-80-81-82 Toy, Maury '88-89-90-91 Treadaway, Jim '82 Treat, Ben '58 Trembley, Vic '72 Tretter, Ron '66-68-69 Tritt, Bill '45 Trotter, Harry '33-34 Troxel, William '37 Truesdell, Steve '61-62-63 Tuala, Siitupe '89-90 Tuiasosopo, Manu '75-76-77-78 Tuinei, Mark '78-79 Tumey, Terry '84-85-86-87 Tunney, Clayton '10 Turner, Eric '87-88-89-90 Turner, lamil '07 Turner, Jimmy '78-80-81-82 Turner, Marcus '85-86-87-88 Turner, Travor '96-97-98-99 Turney, Grayson '24-25 Tyler, Éd '42 Tyler, Randy '70-71-72 Tyler, Wendell '73-74-75-76

# U


Umodu, Tobi '10

Van Rodney '04-05-06-07 Vanis, Mike '99-00 Vannatta, Chuck '43-44 Vassar, Brad '75 Veal, Zeno '71 Velasco, Alfredo '86-87-88-89 Velasco, Louis '28 Velega, Byron '05 Vena, Don '59-60-61

Verner, Alterraun '06-07-08-09 Vernoy, Terry '70-71-72 Versen, Walter '46 Verti, Mark '96-97-98 Vieira, Steven '01-02-03-04 Viger, Joe '38-39 Villalobos, Ray '86-87 Villaneuva, Primo '53-54 Viney, Courtney '08-09-10 Vlack, Russ '46 Von Sonn, Andy '60-61-62 Vujovich, Roy '48-49

### W

Waddell, Tom '72-73-74 Waddleton, Tim '94 Wagner, |im '88-89-90 Wahler, Jim '85-86-87-88 Wai, Francis '37-38 Walen, Mark '82-83-84-85 Walen, Mark 82-83-84-85 Walendy, Craig '95-96-97-98 Walker, Bruce '90-91-92 Walker, John '61-62-63 Walker, Ken '76-77-78 Walker, Kevin '93-94-95 Walker, Rick '74-75-76 Walker, Rob '92-93-94-95 Walker, Wesley '02-03-04-05 Wallace, Jim '57-58-59 Wallen, Dick '56-57-58 Walter, Charlie '20-21 Walton, Bruce '70-71-72 Walton, Cyril '25 Walton, Gary '92-93-94-95 Ward, Chris '10-11 Ward, Jess '06-07-08-09 Ward, Phillip '93-94-95-96 Ware, Aaron '06-07-08-09 Ware, Matt '01-02-03 Ware, Tom '65-66 Warfield, Tim '01-02-03-04 Wargo, John '71 Warnick, Russ '84-85-86-87 Washington, Daron '91-92-93-94 Washington, Kenny '37-38-39 Washington, James '84-85-86-87 Wassel, Doug '84-85-86-87 Waterfield, Bob '41-42-44 Waters, Gene '95-96 Watson, Bob '48-49-50 Watson, Bob 48-47-50 Watson, Jarvis '95 Wats, Jack '44-46 Way, Guy '50 Wayland, Cory '89-90-91 Webb, Josh '97-98-99-00 Webb, Micah '97-98-99-00 Weeden, Bob '57-61 Weisman, Mark '97 Weisstein, Julie '49-50-51 Welch, Herb '83-84 Wellendorf, Leonard '29-30-31 Wentzel, Donald '25-26 Werner, Matt '90-91-92-93 Wescott, Walt '21-22-23 West, Bert '44-45-46 West, Doug '81-82-83 Westgate, Sean '08-09-10-11 Westland, Duke '36 Wetzel, Warren '63 Wheeler, Bob '44-45 White, Brett '74-75 White, Gordon '22 White, John '62-63 White Jr., Manuel '01-02-03-04 White, Roger '53-54-55 White, Tony '97-98-99-00 Whitebook, Milt '39-40 Whitenight, Tom '85-86-87 Whitfield, Clint '56-57-58 Whitfield, Eric '96-97-98-99 Whitney, Jerry '47 Whittington, Aaron '04-05-06-07 Widmer, Don '67-68-69 Wiener, Herb '40-41-42-43 Wikert, Ryan '00 Wilcox, Bryan '87-88 Wilcox, Tom '26-27 Wilder, Marc '88-89-90-91 Wiley, Bryan '81-82-83-84 Wiley, Micheal '96-97-98 Wilford, David '98 Wilkes, Rick '69-70 Wilkins, Ryan '98-99-00 Wilkinson, Bob '48-49-50 Wilks, Deon '90



Williams, Billy Bob '35-36-37 Williams, Dave '50 Williams, Derrick '04-05-06 Williams, Dokie '78-79-80-82 Williams, Eddie '09-10 Williams, Greg '73-74 Williams, Jim '74-76 Williams, Julius '98-99 Williams, Kevin '89-90-91-92 Williams, Lewis '52 Williams, Michael '89-90-91-92 Williams, Robin '39-40 Williams, Rusty '99-00-01-02 Williams, Shaun '94-95-96-97 Williams, Steve '73 Williams, Steve '81-82-83 Willis, Matt '05-06 Willmer, Brian '94-95-96-97 Willoughby, Howard '30 Wills, Duane '59-60 Wills, Shawn '88-89-90-91 Wilson, Al '84-85 Wilson, Kirk '56-57-58 Wilton, Wilton '33-34 Windom, Glenn '78-80-81 Wingle, Blake '80-81-82 Winnek, John '88-89-90-91 Witcher, Dick '64-65 Witt Dean '43-44-46 Woefle, Rod '42-45 Wollard, Ron '76-77 Womble, Wendell '34 Wood, John '32 Woodfin, London '91-92-93-94 Woods, Bill '44-47 Woolley, Don '76 Worley, Blake '99-00 Wright, Doc '21 Wrightman, Tim '78-79-80-81 Wyatt, Harold '20 Wyrick, Clestine '36-37-38

## Υ

Yandall, Wade 'I I Yearick, Clayton '32-33 Yelich, Chris '80-81-82-83 Young, Chuck '44 Young, H. M. '43 Young, Mike '81-82-83-84 Yount, Christian '07-08-09-10 Yturralde, Martin '19 Yurosek, Gary '56

**Z** Zaby, Carl '74-75 Zaby, John '36-39 Zamano, Rosco '96 Zarubica, Mladin '37-38-39 Zdenek, Jason '97-00 Zelinka, Bob '50-51 Zeno, Fric '87 Zeno, Joe '60-61-62 Zeno, Lance '87-88-89-90 Zeno, Larry '62-63-64 Zilinskas, John '88-90 Zimmerman, Kurt '65-66 Zimmerman, Meyer '29 Zumwalt, Jordan '10-11 Zwaneveld, Onno '83-84-85-86

Marques Anderson (5)	CB	1997
Cheyane Caldwell (5)	FB	1995
Cade McNown (9) Chris Sailer (12)	QB P	1995 1995
Javelin Guidry (4)	CB	1994
Jonathan Ogden (5)	OT	1992
Carlton Gray (8) John Lee (12)	CB PK	1989 1982
Lupe Sanchez (8)	CB	1979
Norm Johnson (12)	PK	1978†
Kenny Easley (10)	FS	1977
Billy Don Jackson (7) Manu Tuiasosopo (5)	DL DL	1977 1975
Ray Burks (8)	TE	1973
(Had to start more games than a		
position to be listed) †Kickoffs	only, as a fre	eshman
<b>REDSHIRT FRESH</b>	MEN S	TARTERS*
Player	Pos	Year
Tevin McDonald	S	2011
Keenan Graham Kevin Prince	DE QB	2010 2009
Johnathan Franklin	TB	2009
Jeff Locke	Р	2009
Steve Sloan	LB	2008
Mike Harris Kai Forbath	OT PK	2008 2007
Reggie Carter	LB	2006
Aleksey Lanis	OT	2006
Aaron Perez	P PK	2005
Justin Medlock Tyler Ebell	TB	2003 2002
Spencer Havner	LB	2002
Mike McCloskey	С	2002
Eyoseph Efseaff	OG DT	2001 2000
Rodney Leisle Cory Paus	QB	1999
Mike Saffer	ÓG	1999
Rusty Williams	DE	1999
Blake Worley Santi Hall	OT LB	1999 1998
Ryan Nece	LB	1998
Jason Stephens	SS	1998
Kris Farris Chad Overheusen	OT	1996
Chad Overhauser Bjorn Merten	OT PK	1994 1993
Donnie Edwards	OLB	1992
Carl Greenwood	CB	1991
Craig Novitsky Vaughn Parker	OT OT	1990 1990
Tommy Maddox	QB	1990
Courtney Keyler	P	1990
Bret Johnson	QB	1989
Matt Darby Alfredo Velasco	SS PK	1988 1986
Dennis Price	SS	1984
James Washington	FS	1984
Kevin Buenafe	P FL	1981 1979
Jojo Townsell	ΓL.	17/7
FOUR-YEAR STA	RTERS	*
Player	Pos	Years
Kai Forbath Christian Yount	PK LS	2007-10 2007-10
Reggie Carter	LB	2006-09
Trey Brown	CB	2004-07
Shannon Tevaga	OG	2004-07
Justin Medlock Jarrad Page	PK SS	2003-06 2002-05
Nate Fikse	P	1999-02
Ricky Manning, Jr.	CB	1999-02
Cory Paus	QB	1999-02 1999-02
Mike Saffer Ryan Nece	OT LB	1998-01
Cade McNown	QB	1995-98
Chad Overhauser	OT	1994-97
Bjorn Merten	PK	1993-96
Jonathan Ogden Craig Novitsky	OT OG	1992-95 1990-93
Vaughn Parker	OT	1990-93
Carlton Gray	CB	1989-92
Matt Darby Alfredo Velasco	SS PK	1988-91
Alfredo Velasco James Washington	FS	1986-89 1984-87

SS PK FS PK

P CB

FL FS DL

1982-85

1981-84

1979-82 1977-80 1975-78

1979-80, 82-83

# YEAR-BY-YEAR RECORD (1919-present)

1928: WILLIAM H. SPAULDING

9

9

1919	: FRI	ED V	V. COZENS	
10/3	L	0	at Manual Arts HS	74
10/10	L	6	at Hollywood HS	19
10/17	L	12	at Bakersfield HS	27
10/24	W	7	Occidental Frosh	2
10/30	W	7	Los Angeles JC	0
11/7	L	0	USS Idaho	20
11/14	L	7	Los Angeles JC	21
11/21	L	13	at Occidental Frosh	30
		52	Season totals	193
	W	<u> </u>	L—6,T—0; Pct250	

1920:	HA	RRY	TROTTER	
10/2	L	0	at Pomona	41
10/9	L	0	Occidental	21
10/30	L	21	at Redlands	27
11/13	L	0	Caltech	32
11/20	L	0	at Whittier	103
		21	Season totals	224
	N	/—0,	L—5,T—0; Pct000	

1921	: HA	RRY	TROTTER	
10/8	L	7	Redlands	35
10/15	L	7	Pomona	55
10/29	L	0	at Occidental	35
11/5	L	0	Whittier	62
11/11	L	0	at Caltech	27
		14	Season totals	214
	W	0,	L—5, T—0; Pct000	
1922	: HA	RRY	TROTTER	
10/7	W	24	at San Diego State	6

10/7	W	24	at San Diego State	6
10/14	W	34	at Redlands	9
10/21	L	7	Occidental	14
11/4	Т	6	at Whittier	6
11/18	L	6	at Pomona	20
11/25	L	6	Caltech	7
		83	Season totals	62
	W	·—2.	L-3.T-1:Pct417	

1923	:JA№	1ES	CLINE	
10/13	W	12	San Diego State	0
10/20	W	6	Loyola	0
10/27	L	12	Whittier	14
11/3	L	6	Pomona	27
11/12	L	6	Redlands	12
11/17	L	6	at Occidental	20
11/24	L	6	Caltech(Rose Bowl)	59
		54	Season totals	132
	W	<b>—</b> 2,	L—5,T—0; Pct286	

1924	: JA	MES	CLINE	
10/4	Т	0	Loyola	0
10/11	L	13	La Verne	14
10/18	L	0	at Whittier	6
10/25	L	7	Occidental	20
11/1	L	7	at Pomona	50
11/11	Т	0	at Redlands	0
11/15	Т	13	at San Diego State	13
11/22	L	0	Caltech	6
		40	Season totals	109
	N	/—0,	L—5,T—3; Pct 188	

1925	:WI	LLIA	M H. SPAULDING	
9/26	W	7	San Diego State	0
10/3	W	16	La Verne	3
10/10	W	26	Pomona	0
10/16	L	0	Whittier	7
10/24	W	9	at Occidental	0
10/31	L	0	at St. Mary's	28
11/7	W	23	Redlands	0
11/14	L	0	at Stanford	82
11/21	Т	10	at Caltech	10
		91	Season totals	130
	Ŵ	′—5,	L—3,T—1; Pct611	

1926	:WI	LLIA	M H. SPAULDING	
9/25	W	25	Santa Barbara St.	0
10/9	W	42	San Diego State	7
10/16	L	6	at Whittier	16
10/23	W	27	at Pomona	7
11/6	W	24	Occidental	7
11/13	W	26	at Redlands	3
11/20	L	3	Caltech	7
11/27	L	0	Iowa State	20
		153	Season totals	67
	Ŵ	′—5,	L—3,T—0; Pct625	
1927	:WI	LLIA	M H. SPAULDING	
9/24	W	33	Santa Barbara St.	0
10/1	W	7	Fresno State	0
10/8	W	25	Whittier	6
10/15	W/	8	Occidental	0

10/1	W	7	Fresno State	0
10/8	W	25	Whittier	6
10/15	W	8	Occidental	0
10/28	W	32	Redlands	0
11/5	Т	7	Pomona	7
11/12	W	13	at Caltech	0
11/19	L	13	at Arizona	16
11/26	L	6	Drake	25
		144	Season totals	54
	W	<b>—</b> 6,	L—2,T—1; Pct722	

\*Joined Pacific Coast Conf.\*

9/22 W 19 Santa Barbara St. 0 9/29 Arizona at Caltech 10/6 W 32 0 10/131 7 at Stanford 45 W 29 10/20 0 Pomona 10/27 at Idaho 20 L 6 11/101 0 at Washington St. 38 11/17 W 65 La Verne 0 11/29 L 6 Oregon 26 171 Season totals 136 W-4, L-4, T-1; Pct. .500 9th in PCC 1929: WILLIAM H. SPAULDING 9/28 0 USC 76 1 W 56 10/5 Fresno State 6 10/12 0 Stanford 57 L Ŵ 31 10/19 at Caltech 0 W 20 10/26 0 Pomona at Oregon 11/2 0 27 L 11/16 L. 0 St. Mary's 24 W 14 Montana 0 11/28 121 Season totals 190 W-4, L-4, T-0; Pct. .500 6th in PCC 1930: WILLIAM H. SPAULDING 52 9/27 0 USC L 10/11 W 21 Pomona 0 21 10/17L 6 St. Mary's W 30 Caltech 10/24 0 10/31 0 Stanford 20 L 11/8 L 0 at Oregon 7 Oregon State 19 11/21 0 L 20 77 11/29 W Idaho 6 Season totals 125 W-3, L-5, T-0; Pct. .375 Tied for 8th in PCC 1931: WILLIAM H. SPAULDING 9/25 10/3 Occidental at Washington St. 0 0 Ō 13 L 10/17 0 at Northwestern 19 L Pomona at Stanford 10/24 W 46 0 12 10/31 L 6 11/11 W 12 St. Mary's 0 L 6 W 13 Oregon Florida ||/2|13 0 11/26 83 Season totals 57 W-3, L-4, T-1; Pct. .438 9th in PCC 1932:WILLIAM H. SPAULDING 9/23 W 26 Calif. Aggies 0 9/30 w 6 Idaho 0 10/15 W 12 at Oregon 7 W 0 10/22 51 Caltech 10/29 W 13 Stanford 6 11/11L 7 St. Mary's 14 Montana 11/19 Ŵ 32 0 11/24 L. 0 Washington State 3 12/3L 0 Washington 19 12/17 at Florida 12 L 149 Season totals W-6, L-4, T-0; Pct. .600 61 3rd in PCC 1933: WILLIAM H. SPAULDING 9/23 W 34 Los Angeles JC 0 9/23 W 13 San Diego State 0 9/30 L 0 at Stanford 3 10/6 W 22 Utah Ō W 20 10/21Loyola 7 10/28 Oregon 7 0 L 11/4 ٥ California 0 11/11W 14 at San Diego Marines 13 at Washington 0 11/18 L 10 11/25L. 14 St. Mary's 22 W Washington State 11/30 7 0 123 Season totals 62 W-6, L -4,T-1;Pct. .591 5th in PCC 1934: WILLIAM H. SPAULDING 9/22 W 14 Pomona 0 W 20 9/22 San Diego State 0 9/29 1 3 at Oregon 26 10/13 W 16 Montana 0 10/20 at California 0 3 L 0 W 49 10/27 California Aggies 0 Stanford 11/3 0 27 L 11/12 W 6 W 25 St. Mary's 0 11/24Oregon State 7 W 13 11/29 Loyola 6 Season totals 69 146

W-7, L-3, T-0; Pct. .700 6th in PCC

1935	:WI	LLIA	M H. SPAULDING		194
9/28	W	39	Utah State	0	9/26
0/5	W	20	Oregon State	7	10/4
0/19	W	7	at Stanford	6	10/10
0/26 1/2	W L	33 2	Oregon California	6 14	10/18
1/9	Ľ	ō	SMU	21	11/1
1/15		19	Hawaii	6	11/8
1/23	W	14	Loyola	6	11/15
2/7	W	13	Idaho	6	11/22
2/14	W	13 160	at St. Mary's Season totals	7 79	12/6 12/20
	W		L-2, T-0; Pct800	//	12/20
			ed for 1st in PCC		
			M H. SPAULDING	0	194
9/26 9/26	W	21 26	Occidental Pomona	0	9/25
0/2	Ŵ	30	Montana	Ő	10/3
0/10	Ľ	0	Washington	14	10/10
0/17	W	17	at California	6	10/17
0/24	w	22	Oregon State	13	10/24
0/31	L W	6 7	Stanford at Oregon	19 0	10/31 11/7
1/14	Ľ	7	Washington State	32	11/21
1/26	Ť	7	at USC	7	12/5
		143	Season totals	91	12/12
	Ŵ	′—6,	L—3,T—1; Pct650		1/1
			5th in PCC		
1937	:wi		M H. SPAULDING		
9/24	W	26	Oregon	13	
0/9	L	7	at Stanford	12	
0/16	т	7	at Oregon State	7	
0/23	L	0	Washington State	3	194
0/30	L	14 0	California at Washington	27 26	9/25 10/2
1/20	Ľ	13	SMU	26	10/2
1/27	Ŵ	13	Missouri	0	10/16
2/4	L	13	USC	19	10/30
		93	Season totals	133	11/6
	~~		L—6,T—1; Pct278		11/13
			8th in PCC		11/20
1938	:WI	LLIA	M H. SPAULDING		11/2/
9/23	W	27	lowa	3	
0/1	L	12	at Oregon	14	
0/8 0/15	W L	13 7	Washington at California	0 20	194
0/22	Ŵ	33	Idaho	0	9/23
0/29	W	6	Stanford	0	9/30
1/5	W	21	at Washington St.	0	10/7
1/12	L	7	Wisconsin (15)	14	10/14
1/24 2/10	L	7 6	at USC (14) Oregon State	42 6	10/21
2/26	ŵ	46	at Honolulu Town	õ	11/4
/2	W	32	at Hawaii	7	11/11
		217	Season totals	106	11/18
	W	′—7,	L—4,T—1; Pct625		11/25
			4th in PCC		
1939	ED	WIN	I C. HORRELL		
9/29	W	6	Texas Christian	2	
0/7	W	14	at Washington	7	194
0/14	T	14	at Stanford	14	9/21
0/21 0/28	w	20 16	Montana Oregon	6	9/29 10/5
1/4	Ŵ		(19)California	7	10/13
1/18	Т		(II)Santa Clara (I4)	0	10/19
1/25	Т		(13)Oregon State	13	10/26
1/30	W T		(13)Washington State	7	11/17
2/9	1	127	(9)at USC (3) Season totals	0 62	/24  2/
	Ŵ		L-0,T-4; Pct800	62	12/1
	••	-0,	2nd in PCC		
		R	anked 7th by AP		
10.40	. ED	ALLE	C. HORRELL		10-
940 9/27	L	6	SMU	9	<b>19</b> 4 9/28
0/4	Ľ	6	Santa Clara	9	10/5
0/12	Ē	Õ	Texas A&M	7	10/12
0/19	L	7	at California	2	10/19
0/26	L	0	Oregon State	7	10/26
1/2 1/9	L	14 0	Stanford (6) at Oregon	20 18	/    /9
1/16	Ŵ	34	Washington State	26	11/16
1/23	Ľ	0	Washington (13)	41	11/23
1/30	L	12	at USC	28	11/30
	14	79	Season totals	174	1/1
	VV	—I,	L—9,T—0; Pct100 8th in PCC		
			our in r CC		

1044	ED.			
9/26	W	7	C. HORRELL Washington State	6
10/4	L	0 14	at Stanford	33
10/10 10/18	W L	7	Montana at Washington	7 14
10/25	W L	14	Oregon (16)	7 27
/    /8	L	7 0	California at Oregon State	19
/ 5   /22	W L	29 13	Camp Haan Santa Clara	0 31
12/6	Т	7	USC	7
12/20	W	30 128	at Florida Season totals	27 178
	W	—5,	L—5,T—1; Pct500	170
			d for 5th in PCC	
1942 9/25	: ED\ L	<u> </u>	C. HORRELL Texas Christian	7
10/3	L	7	St. Mary's Pre-Flight	18
10/10 10/17	W	30 21	Oregon State at California	7 0
10/24	W		14)Santa Clara (9)	6
10/31 11/7	W L		11)Stanford 10)at Oregon	7 14
11/21	W		18)Washington	10
12/5 12/12	W		13)Idaho 13)USC	13 7
1/1	L	0 (	13)Georgia	9
		173	(Rose Bowl) Season totals	98
			L—4,T—0; Pct636	
		Ra	Ist in PCC nked I3th by AP	
10.43	- ED)		-	
9/25	L ED	0	C. HORRELL USC	20
10/2	L	7	College of Pacific	19
10/9 10/16	L	7 0	at March Field California	47 13
10/30	L	0	at San Diego Navy	28
/6   / 3	L	7 6	Del Monte Pre-Flight at California	26 13
11/20	w	19	St. Mary's	7
11/27	L	13 59	at USC Season totals	26 199
	W	—I,	L—8,T—0; Pct	
1044	ED)	A/INI	4th in PCC	
<b>1944</b> 9/23	: ED\ T	<mark>//IN</mark> 13	at USC	13
9/23 9/30	T L	13 0	<b>C. HORRELL</b> at USC at California	13
9/23	Т	13	<b>C. HORRELL</b> at USC at California at San Diego Navy	
9/23 9/30 10/7 10/14 10/21	T L W L	13 0 12 39 12	C. HORRELL at USC at California at San Diego Navy St. Mary's St. Mary's Pre-Flight	6 14 0 21
9/23 9/30 10/7 10/14	T L L W L W L	13 0 12 39 12 26 13	<b>C. HORRELL</b> at USC at California at San Diego Navy St. Mary's	6 14 0
9/23 9/30 10/7 10/14 10/21 10/27 11/4 11/11	T L L W L W L W	13 0 12 39 12 26 13 7	C. HORRELL at USC at California at San Diego Navy St. Mary's St. Mary's Pre-Flight Alameda Co. Guard at March Field California	6 14 0 21 13 35 0
9/23 9/30 10/7 10/14 10/21 10/27 11/4	T L L W L W L	13 0 12 39 12 26 13	C. HORRELL at USC at California at San Diego Navy St. Mary's Pre-Flight Alameda Co. Guard at March Field	6 14 0 21 13 35
9/23 9/30 10/7 10/14 10/21 10/27 11/4 11/11 11/18	T L L W L W L W L L	13 0 12 39 12 26 13 7 54 13 189	C. HORRELL at USC at California at San Diego Navy St. Mary's Pre-Flight Alameda Co. Guard at March Field California College of Pacific USC (8) Season totals	6 14 0 21 13 35 0 7
9/23 9/30 10/7 10/14 10/21 10/27 11/4 11/11 11/18	T L L W L W L W L L	13 0 12 39 12 26 13 7 54 13 189	C. HORRELL at USC at California at San Diego Navy St. Mary's St. Mary's Pre-Flight Alameda Co. Guard at March Field California College of Pacific USC (8)	6 14 0 21 13 35 0 7 40
9/23 9/30 10/7 10/14 10/21 10/27 11/4 11/11 11/18 11/25	T L L V L V L V	13 0 12 39 12 26 13 7 54 13 189 4,	C. HORRELL at USC at California at San Diego Navy St. Mary's Sre-Flight Alameda Co. Guard at March Field California College of Pacific USC (8) Season totals L—5,T—1; Pct450	6 14 0 21 13 35 0 7 40
9/23 9/30 10/7 10/14 10/21 10/27 11/4 11/11 11/18 11/25 <b>1945</b> 9/21	T L L W L W L W L W L W L W L W L L W L L W L L W L L W L L W L L W L L W L L W L L W L L W L L W L L W L W L W L W L W L W L W L W L W L W L W L W L W L W L W L W L W L W L W L W L W L W L W L W L W L W L W L W L W L W L W L W L W L W L W L W L W L W L W L W L W L W L W L W L W L W L W L W L W L W L W L W L W L W L W L W L W L W L W L W L W L W L W L W L W L W L W L W L W L W L W L W L W L W L W L W L W L W L W L W L W L W L W W L W L W L W L W L W L W L W L W L W L W L W L W L W W L W L W L W L W L W L W W L W L W L W L W L W L W W L W L W W L W L W W L W W L W W L W W L W W L W W L W W L W W L W W L W W L W W L W W L W W L W W L W W L W W L W W L W W L W W L W W L W W W L W W W L W W W L W W W L W W W L W W W L W W W L W W W L W W W L W W W L W W W W L W W W W W W W W W W W W W W W W W W W W	13 0 12 39 12 26 13 7 54 13 189 	C. HORRELL at USC at California at San Diego Navy St. Mary's St. Mary's Pre-Flight Alameda Co. Guard at March Field California College of Pacific USC (8) Season totals L—S,T—I; Pct450 3rd in PCC aBRUCHERIE USC	6 14 0 21 13 35 0 7 40 149
9/23 9/30 10/7 10/14 10/21 10/27 11/4 11/11 11/18 11/25	T L L W L W L W L W	13 0 12 39 12 26 13 7 54 13 189 —4,	C. HORRELL at USC at California at San Diego Navy St. Mary's Pre-Flight Alameda Co. Guard at March Field California College of Pacific USC (8) Season totals L—5,T—1; Pct450 3rd in PCC aBRUCHERIE	6 14 0 21 13 35 0 7 40 149
9/23 9/30 10/7 10/14 10/21 11/4 11/11 11/18 11/25 <b>1945</b> 9/21 9/29 10/5 10/13	T L L W L W U W U W U W W U W W W	13 0 12 39 12 26 13 7 54 13 189 	C. HORRELL at USC at California at San Diego Navy St. Mary's St. Mary's Pre-Flight Alameda Co. Guard at March Field California College of Pacific USC (8) Season totals L=5,T	6 14 0 21 13 35 0 7 40 149
9/23 9/30 10/7 10/14 10/21 10/27 11/4 11/11 11/18 11/25 <b>1945</b> 9/21 9/29 10/5	T L L W L W L W L W L W W L W W	13 0 12 39 12 26 13 7 54 13 189 	C. HORRELL at USC at California at San Diego Navy St. Mary's Pre-Flight Alameda Co. Guard at March Field California College of Pacific USC (8) Season totals L—5,T—1; Pct450 3rd in PCC aBRUCHERIE USC San Diego Navy College of Pacific	6 14 0 21 13 35 0 7 40 149
9/23 9/30 10/7 10/14 10/21 10/27 11/4 11/11 11/18 11/25 9/21 9/29 10/5 10/13 10/19 10/26 11/17	T L L W L W W L W W L W W L W W	13 0 12 39 12 26 13 7 54 13 189 -4, 6 20 50 13 6 12 13	C. HORRELL at USC at California at San Diego Navy St. Mary's Sre-Flight Alameda Co. Guard at March Field California College of Pacific USC (8) Season totals L—5,T—1; Pct450 3rd in PCC aBRUCHERIE USC San Diego Navy College of Pacific California St. Mary's Pre-Flight Oregon	6 14 0 21 13 35 0 7 40 149
9/23 9/30 10/7 10/14 10/21 10/27 11/4 11/11 11/18 11/25 9/21 9/29 10/5 10/13 10/19 10/26	T L L W L W L W L W L W L W L W	13 0 12 39 12 26 13 7 54 13 189 -4, 6 20 50 13 6 12 13	C. HORRELL at USC at California at San Diego Navy St. Mary's Pre-Flight Alameda Co. Guard at March Field California College of Pacific USC (8) Season totals L—5, T—1; Pct450 3rd in PCC aBRUCHERIE USC San Diego Navy College of Pacific California St. Mary's (Pre-Flight Oregon St. Mary's (5) 12)at California	6 14 0 21 13 35 0 7 40 149 13 14 0 0 13 0
9/23 9/30 10/7 10/14 10/21 10/27 11/4 11/18 11/25 <b>19/45</b> 9/21 9/29 10/5 10/13 10/19 10/26 11/17 11/24		13 0 12 39 12 26 13 7 54 13 189 -4, 6 20 50 13 6 12 13 0 ( 15 13 0 ( 15 13 12 12 12 12 12 12 12 12 12 12	C. HORRELL at USC at California at San Diego Navy St. Mary's Pre-Flight Alameda Co. Guard at March Field California College of Pacific USC (8) Season totals L—5,T—1; Pct450 3rd in PCC <b>aBRUCHERIE</b> USC San Diego Navy College of Pacific California St. Mary's Pre-Flight Oregon St. Mary's (5) 12)at California at USC (16) Season totals	6 14 0 21 13 35 0 7 40 149
9/23 9/30 10/7 10/14 10/21 10/27 11/4 11/18 11/25 <b>19/45</b> 9/21 9/29 10/5 10/13 10/19 10/26 11/17 11/24		13 0 12 39 12 26 13 7 54 13 189 -4, 6 20 50 13 6 12 13 0 ( 15	C. HORRELL at USC at California at San Diego Navy St. Mary's Pre-Flight Alameda Co. Guard at March Field California College of Pacific USC (8) Season totals L—5,T—1; Pct450 3rd in PCC <b>aBRUCHERIE</b> USC San Diego Navy College of Pacific California St. Mary's Pre-Flight Oregon St. Mary's (5) 12)at California at USC (16) Season totals	6 14 0 21 13 35 0 7 40 149 149 13 0 7 6 26
9/23 9/30 10/7 10/14 10/21 11/4 11/11 11/25 9/21 9/29 10/5 10/13 10/19 10/26 11/17 11/24 12/1	T L L W L W W L W W L W W L W W L W W L W W L W W L W W L W W L W W L L W W L L W	13 0 12 39 12 26 13 7 54 13 189 -4, 6 20 50 13 6 12 13 189 -4, 13 189 -4, 15 13 13 189 -5, 13 189 -5, 13 189 -5, 13 189 -5, 13 189 -5, 13 189 -5, 13 189 -5, 13 189 -5, 13 189 -5, 13 189 -5, 13 189 -5, 13 13 189 -5, 13 13 189 -5, 13 13 13 13 13 13 13 13 13 13	C. HORRELL at USC at California at San Diego Navy St. Mary's Pre-Flight Alameda Co. Guard at March Field California College of Pacific USC (8) Season totals L—5, T—1; Pct450 3rd in PCC <b>BRUCHERIE</b> USC San Diego Navy College of Pacific California St. Mary's Pre-Flight Oregon St. Mary's (5) 12) at California at USC (16) Season totals L—4, T—0; Pct555 Sth in PCC	6 14 0 21 13 35 0 7 40 149 149 13 0 7 6 26
9/23 9/30 10/7 10/14 10/21 11/4 11/21 11/4 11/18 11/25 10/19 10/26 11/17 10/26 11/17 10/26 11/17 10/26 11/17 10/26 11/12 11/24 12/1		13         0         12         39         12         26         13         7         54         13         89        4,         6         20         50         13         6         13         6         13         6         13         6         13         6         13         0         13         0         135         -5,         50	C. HORRELL at USC at California at San Diego Navy St. Mary's St. Mary's Pre-Flight Alameda Co. Guard at March Field California College of Pacific USC (8) Season totals L—5,T—1; Pct450 3rd in PCC aBRUCHERIE USC San Diego Navy College of Pacific California St. Mary's Pre-Flight Oregon St. Mary's (5) 12) at California at USC (16) Season totals L—4,T—0; Pct555 Sth in PCC aBRUCHERIE Oregon State	6 14 0 21 13 35 0 7 40 149 13 14 0 0 7 7 6 26 79 7
9/23 9/30 10/7 10/14 10/21 11/4 11/11 11/4 11/25 9/21 9/29 10/5 10/13 10/19 10/26 11/17 11/24 12/1		13         0         12         39         12         39         12         39         12         39         12         39         12         39         13         6         20         50         30         13         6         12         13         6         12         13         6         12         13         6         12         13         6         13         6         13         6         13         6         135         -50         39	C. HORRELL at USC at California at San Diego Navy St. Mary's Pre-Flight Alameda Co. Guard at March Field California College of Pacific USC (8) Season totals L—5,T—1; Pct450 3rd in PCC <b>aBRUCHERIE</b> USC San Diego Navy College of Pacific California St. Mary's Pre-Flight Oregon St. Mary's (5) 12)at California at USC (16) Season totals L—4,T—0; Pct555 Sth in PCC <b>aBRUCHERIE</b> Oregon State at Washington	6 14 0 21 13 35 0 7 40 149 149 13 14 0 13 0 7 6 26 79
9/23 9/30 10/7 10/14 10/21 11/4 11/11 11/28 11/25 10/19 10/25 10/13 10/19 10/26 11/17 10/26 11/24 12/1 11/24 12/1		13         0         12         26         13         7         54         13         7         54         13         89         -4,         6         20         50         13         6         20         50         13         6         20         50         13         6         213         50         39         26         13	C. HORRELL at USC at California at San Diego Navy St. Mary's St. Mary's Pre-Flight Alameda Co. Guard at March Field California College of Pacific USC (8) Season totals L—5,T—1; Pct450 3rd in PCC abRUCHERIE USC San Diego Navy College of Pacific California St. Mary's Pre-Flight Oregon St. Mary's (5) 12) at California at USC (16) Season totals L—4,T—0; Pct555 5th in PCC aBRUCHERIE Oregon State at Washington 5) Stanford (17) 4) at California	6 14 0 21 13 35 0 7 40 149 13 14 0 0 7 13 14 0 7 6 26 79 7 13 6 6 6
9/23 9/30 10/7 10/14 10/21 11/4 11/11 11/25 9/21 9/29 10/5 10/13 10/19 10/26 10/13 10/19 10/24 10/19 10/24 10/5 10/12 10/5 10/12 10/5 10/12 10/12 10/16		13         0         12         39         12         26         13         7         54         13         89         -4,         6         20         50         39         26         13         6         20         50         39         26         13         32         26         133	C. HORRELL at USC at California at San Diego Navy St. Mary's Pre-Flight Alameda Co. Guard at March Field California College of Pacific USC (8) Season totals L—5,T—1; Pct450 3rd in PCC <b>aBRUCHERIE</b> USC San Diego Navy College of Pacific California St. Mary's Pre-Flight Oregon St. Mary's (5) 12)at California at USC (16) Season totals L—4,T—0; Pct555 Sth in PCC <b>aBRUCHERIE</b> Oregon State at Washington S)Stanford (17) 4)at California 5)Santoria (17)	6 14 0 21 13 35 0 7 40 149 149 13 0 7 6 26 79 7 13 6 6 7
9/23 9/30 10/7 10/14 10/21 11/4 11/11 11/25 1/25 1/25 10/12 10/12 10/12 10/12 10/12 10/12 10/27 10/12 10/12 10/12 10/12 10/12 10/12 10/12		13         0         12         26         13         7         54         13         7         54         13         7         54         13         6         20         50         13         6         12         13         6         12         13         6         12         13         6         12         13         6         13         0         15         50         39         26         13         46         14	C. HORRELL at USC at California at San Diego Navy St. Mary's St. Mary's Pre-Flight Alameda Co. Guard at March Field California College of Pacific USC (8) Season totals L—5,T—1; Pct450 3rd in PCC abRUCHERIE USC San Diego Navy College of Pacific California St. Mary's Pre-Flight Oregon St. Mary's (5) 12)at California at USC (16) Season totals L—4,T—0; Pct555 5th in PCC abRUCHERIE Oregon State at Washington 5)Stantord (17) 4)at California 5)Stanta Clara 4)St. Mary's	6 14 0 21 13 35 0 7 40 149 13 14 0 0 7 13 14 0 7 7 13 6 6 7 7 13 6 6 7 20 0 7 149
9/23 9/30 10/7 10/14 10/21 11/4 11/11 11/4 11/25 9/21 9/29 10/5 10/13 10/19 10/26 10/19 10/26 10/19 10/21 10/21 10/21 10/19 10/26		13         0         12         26         13         7         54         13         189         -4,         6         20         50         12         13         6         20         50         33         0 (         15         135         -5,         50         330 (         14 (         61 (	C. HORRELL at USC at California at San Diego Navy St. Mary's Pre-Flight Alameda Co. Guard at March Field California College of Pacific USC (8) Season totals L—5,T—1; Pct450 3rd in PCC at USC San Diego Navy College of Pacific California St. Mary's Pre-Flight Oregon St. Mary's Pre-Flight Oregon St. Mary's (5) 12)at California at USC (16) Season totals L—4,T—0; Pct555 5th in PCC aBRUCHERIE Oregon State at Washington 5)Stanford (17) 4)at California 5)Santa Clara 4)St. Mary's 4)at Oregon 4)Montana	6 14 0 21 13 35 0 7 40 149 13 14 0 13 0 7 6 26 79 7 13 6 6 7 20
9/23 9/30 10/7 10/14 10/21 11/4 11/11 11/25 1/25 1/25 10/12 10/13 10/19 10/26 11/17 11/24 12/1 11/24 12/1 11/24 12/1 11/24 10/19 10/26 11/11 11/24 10/19 10/26 11/11 11/24 11/21 11/24 11/21 11/24 11/21 11/24 11/21 11/24 11/24 11/24 11/24 11/24 11/24 11/24 11/24 11/24 11/24 11/24 11/24 11/24 11/24 11/24 11/24 11/24 11/24 11/24 11/24 11/24 11/24 11/24 11/24 11/24 11/24 11/24 11/24 11/24 11/24 11/24 11/24 11/24 11/24 11/24 11/24 11/24 11/24 11/24 11/24 11/24 11/24 11/24 11/24 11/24 11/24 11/24 11/24 11/24 11/24 11/24 11/24 11/24 11/24 11/24 11/24 11/24 11/24 11/24 11/24 11/24 11/24 11/24 11/24 11/24 11/24 11/24 11/24 11/24 11/24 11/24 11/24 11/24 11/24 11/24 11/24 11/24 11/24 11/24 11/24 11/24 11/24 11/24 11/24 11/24 11/24 11/24 11/24 11/24 11/24 11/24 11/24 11/24 11/24 11/24 11/24 11/24 11/24 11/24 11/24 11/24 11/24 11/24 11/24 11/24 11/24 11/24 11/24 11/24 11/24 11/24 11/24 11/24 11/24 11/24 11/24 11/24 11/24 11/24 11/24 11/24 11/24 11/24 11/24 11/24 11/24 11/24 11/24 11/24 11/24 11/24 11/24 11/24 11/24 11/24 11/24 11/24 11/24 11/24 11/24 11/24 11/24 11/24 11/24 11/24 11/24 11/24 11/24 11/24 11/24 11/24 11/24 11/24 11/24 11/24 11/24 11/24 11/24 11/24 11/24 11/24 11/24 11/24 11/24 11/24 11/24 11/24 11/24 11/24 11/24 11/24 11/24 11/24 11/24 11/24 11/24 11/24 11/24 11/24 11/24 11/24 11/24 11/24 11/24 11/24 11/24 11/24 11/24 11/24 11/24 11/24 11/24 11/24 11/24 11/24 11/24 11/24 11/24 11/24 11/24 11/24 11/24 11/24 11/24 11/24 11/24 11/24 11/24 11/24 11/24 11/24 11/24 11/24 11/24 11/24 11/24 11/24 11/24 11/24 11/24 11/24 11/24 11/24 11/24 11/24 11/24 11/24 11/24 11/24 11/24 11/24 11/24 11/24 11/24 11/24 11/24 11/24 11/24 11/24 11/24 11/24 11/24 11/24 11/24 11/24 11/24 11/24 11/24 11/24 11/24 11/24 11/24 11/24 11/24 11/24 11/24 11/24 11/24 11/24 11/24 11/24 11/24 11/24 11/24 11/24 11/24 11/24 11/24 11/24 11/24 11/24 11/24 11/24 11/24 11/24 11/24 11/24 11/24 11/24 11/24 11/24 11/24 11/24 11/24 11/24 11/24 11/24 11/24 11/24 11/24 11/24 11/24 11/24 11/24 11/24 11/24 11/24 11/24 11/24 11/24 11/24 11/24 11/24 11/24 11/24 11/		13       0         12       39         12       26         13       7         54       13         189       -4         -4       -4         6       20         50       13         6       12         13       0 (0         15       -5         50       39         226 (0       13 (0         13 (13 (13 (13 (13 (13 (13 (13 (13 (13 (	C. HORRELL at USC at California at San Diego Navy St. Mary's St. Mary's Pre-Flight Alameda Co. Guard at March Field California College of Pacific USC (8) Season totals L—5,T—1; Pct450 3rd in PCC aBRUCHERIE USC San Diego Navy College of Pacific California St. Mary's Pre-Flight Oregon St. Mary's (5) 12) at California at USC (16) Season totals L—4,T—0; Pct555 5th in PCC aBRUCHERIE Oregon State at Washington 5) Stantord (17) 4) at California 5) Stanta Clara 4) St. Mary's 9) Stant Clara 4) St. Mary's	6 14 0 21 13 35 0 7 40 149 13 14 0 0 7 13 14 0 7 6 26 79 7 13 6 6 7 20 7 13 14 0 7 6 26 79 7 13 14 0 7 7 14 14 0 7 7 14 14 0 7 7 14 14 0 7 7 14 14 0 7 7 14 14 0 7 7 14 14 0 7 7 14 14 0 7 7 14 0 7 7 14 0 7 7 14 0 7 7 14 0 7 7 14 0 7 7 14 0 7 7 16 26 7 9 7 13 13 0 7 7 13 6 6 7 7 13 6 6 7 13 6 6 7 13 0 7 13 6 6 7 13 6 6 7 13 6 6 7 13 6 6 7 13 6 6 7 13 6 6 7 13 6 6 7 10 0 7 13 6 6 7 10 0 7 13 6 6 7 10 0 7 13 6 6 7 10 0 7 13 6 6 7 10 0 7 13 6 6 7 10 0 7 13 6 6 7 0 7 13 6 6 7 0 7 13 6 6 7 0 7 13 6 6 7 0 7 6 0 7 6 0 7 6 0 0 7 6 0 0 7 6 0 0 7 7 6 0 0 7 10 0 10 10 10 10 10 10 10 10
9/23 9/30 10/7 10/14 10/21 11/4 11/11 11/25 9/21 9/29 10/5 10/13 10/19 10/26 10/13 10/19 10/26 10/12 10/5 10/12 10/5 10/12 10/5 10/12 10/5 10/12 10/5		13       0         12       26         13       7         54       13         13       7         54       13         6       20         50       13         6       12         13       6         13       0 (         15       -5         50       226 (         133       0 (         130       13 (         46 (       (         133 (       14 (         13 (       14 (	C. HORRELL at USC at California at San Diego Navy St. Mary's St. Mary's Pre-Flight Alameda Co. Guard at March Field California College of Pacific USC (8) Season totals L—5, T—1; Pct450 3rd in PCC <b>BRUCHERIE</b> USC San Diego Navy College of Pacific California St. Mary's Pre-Flight Oregon St. Mary's (5) 12) at California at USC (16) Season totals L—4, T—0; Pct555 5th in PCC <b>BRUCHERIE</b> Oregon State at Washington 5) Stantord (17) 4) at California 5) Santa Clara 4) USC (10)	6 14 0 21 13 35 0 7 40 149 13 14 0 13 0 7 6 26 79 7 13 6 6 7 20 0 7 6 20 0 7 6 26 7 9 7 20 13 149 149 149 149 149 149 149 149
9/23 9/30 10/7 10/14 10/21 11/4 11/11 11/25 1/25 1/25 10/12 10/13 10/19 10/26 11/17 11/24 12/1 11/24 12/1 11/24 12/1 11/24 10/19 10/26 11/11 11/24 10/19 10/26 11/11 11/24 11/21 11/24 11/21 11/24 11/21 11/24 11/21 11/24 11/24 11/24 11/24 11/24 11/24 11/24 11/24 11/24 11/24 11/24 11/24 11/24 11/24 11/24 11/24 11/24 11/24 11/24 11/24 11/24 11/24 11/24 11/24 11/24 11/24 11/24 11/24 11/24 11/24 11/24 11/24 11/24 11/24 11/24 11/24 11/24 11/24 11/24 11/24 11/24 11/24 11/24 11/24 11/24 11/24 11/24 11/24 11/24 11/24 11/24 11/24 11/24 11/24 11/24 11/24 11/24 11/24 11/24 11/24 11/24 11/24 11/24 11/24 11/24 11/24 11/24 11/24 11/24 11/24 11/24 11/24 11/24 11/24 11/24 11/24 11/24 11/24 11/24 11/24 11/24 11/24 11/24 11/24 11/24 11/24 11/24 11/24 11/24 11/24 11/24 11/24 11/24 11/24 11/24 11/24 11/24 11/24 11/24 11/24 11/24 11/24 11/24 11/24 11/24 11/24 11/24 11/24 11/24 11/24 11/24 11/24 11/24 11/24 11/24 11/24 11/24 11/24 11/24 11/24 11/24 11/24 11/24 11/24 11/24 11/24 11/24 11/24 11/24 11/24 11/24 11/24 11/24 11/24 11/24 11/24 11/24 11/24 11/24 11/24 11/24 11/24 11/24 11/24 11/24 11/24 11/24 11/24 11/24 11/24 11/24 11/24 11/24 11/24 11/24 11/24 11/24 11/24 11/24 11/24 11/24 11/24 11/24 11/24 11/24 11/24 11/24 11/24 11/24 11/24 11/24 11/24 11/24 11/24 11/24 11/24 11/24 11/24 11/24 11/24 11/24 11/24 11/24 11/24 11/24 11/24 11/24 11/24 11/24 11/24 11/24 11/24 11/24 11/24 11/24 11/24 11/24 11/24 11/24 11/24 11/24 11/24 11/24 11/24 11/24 11/24 11/24 11/24 11/24 11/24 11/24 11/24 11/24 11/24 11/24 11/24 11/24 11/24 11/24 11/24 11/24 11/24 11/24 11/24 11/24 11/24 11/24 11/24 11/24 11/24 11/24 11/24 11/24 11/24 11/24 11/24 11/24 11/24 11/24 11/24 11/24 11/24 11/24 11/24 11/24 11/24 11/24 11/24 11/24 11/24 11/24 11/24 11/24 11/24 11/24 11/24 11/24 11/24 11/24 11/24 11/24 11/24 11/24 11/24 11/24 11/24 11/24 11/24 11/24 11/24 11/24 11/24 11/24 11/24 11/24 11/24 11/24 11/24 11/24 11/24 11/24 11/24 11/24 11/24 11/24 11/24 11/24 11/24 11/24 11/24 11/24 11/24 11/24 11/24 11/24 11/24 11/24 11/24 11/24 11/24 11/24 11/24 11/24 11/24 11/24 11/		13       0         12       39         12       26         13       13         13       7         54       13         189       4         6       20         50       13         6       13         6       13         6       13         6       13         6       13         7       539         26       (13)         13       (13)         (13)       (13)         (14)       (14)         (14)       (14)         (13)       (14)	C. HORRELL at USC at California at San Diego Navy St. Mary's St. Mary's Pre-Flight Alameda Co. Guard at March Field California College of Pacific USC (8) Season totals L—5,T—1; Pct450 3rd in PCC aBRUCHERIE USC San Diego Navy College of Pacific California St. Mary's (5) 12) at California at USC (16) Season totals L—4,T—0; Pct555 5th in PCC aBRUCHERIE Oregon State at Washington 5) Stant Clara 4) St. Mary's 4) at California 5) Stant Clara 4) Montana 4) USC (10) 4) Nebraska 4) UISC (10)	6 14 0 21 13 35 0 7 40 149 13 14 0 0 7 13 14 0 7 6 26 79 7 13 6 6 7 20 7 13 14 0 7 6 26 79 7 13 14 0 7 7 14 14 0 7 7 14 14 0 7 7 14 14 0 7 7 14 14 0 7 7 14 14 0 7 7 14 14 0 7 7 14 14 0 7 7 14 0 7 7 14 0 7 7 14 0 7 7 14 0 7 7 14 0 7 7 14 0 7 7 16 26 7 9 7 13 13 0 7 7 13 6 6 7 7 13 6 6 7 13 6 6 7 13 0 7 13 6 6 7 13 6 6 7 13 6 6 7 13 6 6 7 13 6 6 7 13 6 6 7 13 6 6 7 10 0 7 13 6 6 7 10 0 7 13 6 6 7 10 0 7 13 6 6 7 10 0 7 13 6 6 7 10 0 7 13 6 6 7 10 0 7 13 6 6 7 0 7 13 6 6 7 0 7 13 6 6 7 0 7 13 6 6 7 0 7 6 0 7 6 0 7 6 0 0 7 6 0 0 7 6 0 0 7 7 6 0 0 7 10 0 10 10 10 10 10 10 10 10
9/23 9/30 10/7 10/14 10/21 11/4 11/11 11/25 1/25 1/25 10/12 10/13 10/19 10/26 11/17 11/24 12/1 11/24 12/1 11/24 12/1 11/24 10/19 10/26 11/11 11/24 10/19 10/26 11/11 11/24 11/21 11/24 11/21 11/24 11/21 11/24 11/21 11/24 11/24 11/24 11/24 11/24 11/24 11/24 11/24 11/24 11/24 11/24 11/24 11/24 11/24 11/24 11/24 11/24 11/24 11/24 11/24 11/24 11/24 11/24 11/24 11/24 11/24 11/24 11/24 11/24 11/24 11/24 11/24 11/24 11/24 11/24 11/24 11/24 11/24 11/24 11/24 11/24 11/24 11/24 11/24 11/24 11/24 11/24 11/24 11/24 11/24 11/24 11/24 11/24 11/24 11/24 11/24 11/24 11/24 11/24 11/24 11/24 11/24 11/24 11/24 11/24 11/24 11/24 11/24 11/24 11/24 11/24 11/24 11/24 11/24 11/24 11/24 11/24 11/24 11/24 11/24 11/24 11/24 11/24 11/24 11/24 11/24 11/24 11/24 11/24 11/24 11/24 11/24 11/24 11/24 11/24 11/24 11/24 11/24 11/24 11/24 11/24 11/24 11/24 11/24 11/24 11/24 11/24 11/24 11/24 11/24 11/24 11/24 11/24 11/24 11/24 11/24 11/24 11/24 11/24 11/24 11/24 11/24 11/24 11/24 11/24 11/24 11/24 11/24 11/24 11/24 11/24 11/24 11/24 11/24 11/24 11/24 11/24 11/24 11/24 11/24 11/24 11/24 11/24 11/24 11/24 11/24 11/24 11/24 11/24 11/24 11/24 11/24 11/24 11/24 11/24 11/24 11/24 11/24 11/24 11/24 11/24 11/24 11/24 11/24 11/24 11/24 11/24 11/24 11/24 11/24 11/24 11/24 11/24 11/24 11/24 11/24 11/24 11/24 11/24 11/24 11/24 11/24 11/24 11/24 11/24 11/24 11/24 11/24 11/24 11/24 11/24 11/24 11/24 11/24 11/24 11/24 11/24 11/24 11/24 11/24 11/24 11/24 11/24 11/24 11/24 11/24 11/24 11/24 11/24 11/24 11/24 11/24 11/24 11/24 11/24 11/24 11/24 11/24 11/24 11/24 11/24 11/24 11/24 11/24 11/24 11/24 11/24 11/24 11/24 11/24 11/24 11/24 11/24 11/24 11/24 11/24 11/24 11/24 11/24 11/24 11/24 11/24 11/24 11/24 11/24 11/24 11/24 11/24 11/24 11/24 11/24 11/24 11/24 11/24 11/24 11/24 11/24 11/24 11/24 11/24 11/24 11/24 11/24 11/24 11/24 11/24 11/24 11/24 11/24 11/24 11/24 11/24 11/24 11/24 11/24 11/24 11/24 11/24 11/24 11/24 11/24 11/24 11/24 11/24 11/24 11/24 11/24 11/24 11/24 11/24 11/24 11/24 11/24 11/24 11/24 11/24 11/24 11/24 11/24 11/24 11/24 11/24 11/24 11/24 11/24 11/		13       0         12       39         12       26         13       13         13       7         54       13         189       4         6       20         50       13         6       13         6       13         6       13         6       13         6       13         7       539         26       (13)         13       (13)         (13)       (13)         (14)       (14)         (14)       (14)         (13)       (14)	C. HORRELL at USC at California at San Diego Navy St. Mary's Pre-Flight Alameda Co. Guard at March Field California College of Pacific USC (8) Season totals L—5, T—1; Pct450 3rd in PCC <b>BRUCHERIE</b> USC San Diego Navy College of Pacific California St. Mary's Pre-Flight Oregon St. Mary's (5) 12) at California at USC (16) Season totals L—4, T—0; Pct555 5th in PCC <b>BRUCHERIE</b> Oregon State at Washington 5) Stanford (17) 4) at California 5) Stata Clara 4) Sc Mary's 4) At Oregon 4) Montana 4) USC (10) 4) Nebraska 4) Illinois (Rose Bowl)	6 14 0 21 13 35 0 7 40 149 149 13 14 0 13 0 7 6 26 79 7 13 6 6 7 20 0 7 6 26 79 7 13 6 6 7 20 149 149 149 149 149 149 149 149
9/23 9/30 10/7 10/14 10/21 11/4 11/11 11/25 1/25 1/25 10/12 10/13 10/19 10/26 11/17 11/24 12/1 11/24 12/1 11/24 12/1 11/24 10/19 10/26 11/11 11/24 10/19 10/26 11/11 11/24 11/21 11/24 11/21 11/24 11/21 11/24 11/21 11/24 11/24 11/24 11/24 11/24 11/24 11/24 11/24 11/24 11/24 11/24 11/24 11/24 11/24 11/24 11/24 11/24 11/24 11/24 11/24 11/24 11/24 11/24 11/24 11/24 11/24 11/24 11/24 11/24 11/24 11/24 11/24 11/24 11/24 11/24 11/24 11/24 11/24 11/24 11/24 11/24 11/24 11/24 11/24 11/24 11/24 11/24 11/24 11/24 11/24 11/24 11/24 11/24 11/24 11/24 11/24 11/24 11/24 11/24 11/24 11/24 11/24 11/24 11/24 11/24 11/24 11/24 11/24 11/24 11/24 11/24 11/24 11/24 11/24 11/24 11/24 11/24 11/24 11/24 11/24 11/24 11/24 11/24 11/24 11/24 11/24 11/24 11/24 11/24 11/24 11/24 11/24 11/24 11/24 11/24 11/24 11/24 11/24 11/24 11/24 11/24 11/24 11/24 11/24 11/24 11/24 11/24 11/24 11/24 11/24 11/24 11/24 11/24 11/24 11/24 11/24 11/24 11/24 11/24 11/24 11/24 11/24 11/24 11/24 11/24 11/24 11/24 11/24 11/24 11/24 11/24 11/24 11/24 11/24 11/24 11/24 11/24 11/24 11/24 11/24 11/24 11/24 11/24 11/24 11/24 11/24 11/24 11/24 11/24 11/24 11/24 11/24 11/24 11/24 11/24 11/24 11/24 11/24 11/24 11/24 11/24 11/24 11/24 11/24 11/24 11/24 11/24 11/24 11/24 11/24 11/24 11/24 11/24 11/24 11/24 11/24 11/24 11/24 11/24 11/24 11/24 11/24 11/24 11/24 11/24 11/24 11/24 11/24 11/24 11/24 11/24 11/24 11/24 11/24 11/24 11/24 11/24 11/24 11/24 11/24 11/24 11/24 11/24 11/24 11/24 11/24 11/24 11/24 11/24 11/24 11/24 11/24 11/24 11/24 11/24 11/24 11/24 11/24 11/24 11/24 11/24 11/24 11/24 11/24 11/24 11/24 11/24 11/24 11/24 11/24 11/24 11/24 11/24 11/24 11/24 11/24 11/24 11/24 11/24 11/24 11/24 11/24 11/24 11/24 11/24 11/24 11/24 11/24 11/24 11/24 11/24 11/24 11/24 11/24 11/24 11/24 11/24 11/24 11/24 11/24 11/24 11/24 11/24 11/24 11/24 11/24 11/24 11/24 11/24 11/24 11/24 11/24 11/24 11/24 11/24 11/24 11/24 11/24 11/24 11/24 11/24 11/24 11/24 11/24 11/24 11/24 11/24 11/24 11/24 11/24 11/24 11/24 11/24 11/24 11/24 11/24 11/24 11/24 11/24 11/24 11/24 11/24 11/24 11/24 11/24 11/		13       0         12       39         12       26         13       7         54       13         189       -4         -6       20         50       13         6       20         50       13         13       0         15       -5         30       0         131       13         0       13         133       0         133       0         133       0         133       0         133       0         133       0         133       0         133       0         134       0         132       0         134       0         131       0         132       0         134       0         135       0         136       0         137       0         138       0         131       0         131       0         131       0         131       0	C. HORRELL at USC at California at San Diego Navy St. Mary's St. Mary's Pre-Flight Alameda Co. Guard at March Field College of Pacific USC (8) Season totals L—5,T—1; Pct450 3rd in PCC <b>at UCHERIE</b> USC San Diego Navy College of Pacific California St. Mary's Pre-Flight Oregon St. Mary's (5) 12) at California at USC (16) Season totals L—4,T—0; Pct555 Sth in PCC <b>aBRUCHERIE</b> Oregon State at Washington 5) Stanford (17) 4) at California 4) Calara 4) SL Mary's 4) Nebraska 4) Illinois <b>(Rose Bowl)</b> Season totals 0, —1, T—0; Pct909	6 14 0 21 13 35 0 7 40 149 149 13 14 0 13 0 7 6 26 79 7 13 6 6 7 20 0 7 6 26 79 7 13 6 6 7 20 149 149 149 149 149 149 149 149

# YEAR-BY-YEAR RECORD (1919-present)

12/5

1947	: BERT LaBRUCHERIE	
9/26 10/4	W 22 Iowa L 26 at Northwestern	7 27
10/11	W 24 Oregon W 39 (19)at Stanford	7
10/25	L 0 (16)SMU (12) L 0 (19)California (14)	767
11/8	W 27 at Oregon State W 34 Washington	7
11/22	L 0 (18)at USC (4) 172 Season totals W—5, L—4, T—0; Pct555	6 80
	4th in PCC	
<b>1948</b> 9/18	BERT LaBRUCHERIE W 48 Washington State	26
9/25 10/2	L 0 Northwestern W 28 Idaho	19
10/9 10/16	L 6 at Washington L 14 Stanford	27 34
10/23 10/30	L 0 Oregon State W 27 at Nebraska	28 15
11/6	L 13 at California (5) L 7 Oregon (15)	28 26
11/20	L I3 USC I56 Season totals	20 235
	W—3, L—7, T—0; Pct300 8th in PCC	200
1949	: RED SANDERS	
9/16 9/24	W 35 Oregon State W 41 at Iowa	13 25
9/30 10/8	W 35 at Oregon W 14 (18)at Stanford	27 7
10/15	L 0 (13)Santa Clara W 27 at Washington St.	14 20
10/29	L 21 (20)California W 47 Washington	35 26
11/19	L 7 at USC 227 Season totals	21 188
	W—6, L—3, T—0; Pct. 667 2nd in PCC	
1950	RED SANDERS	
9/23 9/30	W 28 Oregon W 42 Washington State	0 0
9/30 10/7 10/13	W 42 Washington State L 20 (13)at Washington (10) L 6 Illinois	0 21 14
9/30 10/7 10/13 10/21 10/28	W         42         Washington State           L         20 (13)at Washington (10)           L         6         Illinois           W         21         Stanford (6)           W         20 (18) at Purdue	0 21 14 7 6
9/30 10/7 10/13 10/21 10/28 11/4 11/11	W         42         Washington State           L         20 (13)at Washington (10)         1           L         8         Illinois           V         21         Stanford (6)           W         20 (18) at Purdue         20 (19)Oregon State           L         0 (19)at California (6)         1	0 21 14 7 6 13 35
9/30 10/7 10/13 10/21 10/28 11/4	W         42         Washington State           L         20 (13)at Washington (10)           L         6         Illinois           W         21 Stanford (6)           W         20 (18) at Purdue           W         20 (19)Oregon State           L         0 (19)at California (6)           W         39         USC           I96         Season totals	0 21 14 7 6 13
9/30 10/7 10/13 10/21 10/28 11/4 11/11	W         42         Washington State           L         20 (13)at Washington (10)         1           L         6         Illinois           W         21 Stanford (6)           W         20 (18) at Purdue           W         20 (19)Oregon State           L         0 (19)at California (6)           W         39 USC	0 21 14 7 6 13 35 0
9/30 10/7 10/13 10/21 10/28 11/4 11/11 11/25	W       42       Washington State         L       20 (13)at Washington (10)         L       8         U       101inois         W       21         Stanford (6)         W       20 (18) at Purdue         W       20 (19)Oregon State         L       0 (19)at California (6)         W       39         USC       196         Season totals         W—6, L—3, T—0; Pct667         3rd in PCC	0 21 14 7 6 13 35 0 96
9/30 10/7 10/13 10/21 10/28 11/4 11/11 11/25 <b>195</b> 9/21 9/29	W         42         Washington State           L         20 (13)at Washington (10)           L         6         Illinois           W         21 Stanford (6)           W         20 (18) at Purdue           W         20 (18) at Purdue           W         20 (19)Oregon State           L         0 (19)at California (6)           W         39           USC         196           I96         Season totals           W6,L3,T0; Pct667           3rd in PCC           I         14           Texas A&M (6)           L         13           I         14           Texas A&M (6)	0 21 14 7 6 13 35 0 96 21 27
9/30 10/7 10/13 10/21 10/28 11/4 11/11 11/25 <b>19</b> /21 9/21 9/21 9/29 10/6 10/13	W       42       Washington State         L       20 (13)at Washington (10)         L       8         L       101inois         W       21         Stanford (6)         W       20 (18) at Purdue         W       20 (19)Oregon State         L       0 (19)at California (6)         W       39         USC       196         Season totals         W—6, L—3, T—0; Pct667         3rd in PCC <b>: RED SANDERS</b> L       14         Texas A&M (6)         L       13         u       11inois (10)         W       44         Zara L       7         at Stanford (19)	0 21 14 7 6 13 35 0 96 21 27 17 21
9/30 10/7 10/13 10/21 10/28 11/4 11/11 11/25 <b>19</b> /21 9/21 9/29 10/6 10/13 10/20 11/3	W       42       Washington State         L       20 (13)at Washington (10)         L       8         L       101nois         W       21         Stanford (6)         W       20 (18) at Purdue         W       20 (19)Oregon State         L       0 (19)at California (6)         W       39         USC       196         Season totals         W—6, L.—3, T.—0; Pct667         3rd in PCC <b>: RED SANDERS</b> L       14         Texas A&M (6)         L       13         W       41         Oregon         W       21         V       21         California (9)	0 21 14 7 6 13 35 0 96 21 27 17 21 0 7
9/30 10/7 10/13 10/21 10/28 11/4 11/11 11/25 <b>19/21</b> 9/29 10/6 10/13 10/20 11/3 11/10	W       42       Washington State         L       20 (13)at Washington (10)         L       6       Illinois         W       21       Stanford (6)         W       20 (18) at Purdue         W       20 (19)Oregon State         L       0 (19)at California (6)         W       20 (19)At California (6)         W       39       USC         196       Season totals         W—6, L—3, T—0; Pct.       .667 <b>SRNDERS</b> L       14         Texas A&M (6)       L         L       7 at Stanford (19)         W       41         Oregon       W         V       21         V       7 at Oregon State         T       20 (18)Washington	0 21 14 7 6 13 35 0 96 21 27 17 21 0 7 0 20
9/30 10/7 10/13 10/21 10/28 11/4 11/11 11/25 <b>19/21</b> 9/21 9/29 10/6 10/13 10/20 11/3 11/10	W       42       Washington State         L       20 (13)at Washington (10)         L       8         Illinois       101         W       20 (18) at Purdue         W       20 (19)Oregon State         L       0 (19)at California (6)         W       39         USC       196         Season totals       W—6, L—3, T—0; Pct667 <b>SED SANDERS</b> L       14         Texas A&M (6)       L         L       7         at Blinois (10)         W       44         Oregon         W       21         California (9)         W       41         W       7         M       20         W       7         W       7         W       7         W       7         W       7         W       7         W       10         W       10         W       20         W       10         W       10         W       10         W       10	0 21 14 7 6 13 35 0 96 21 27 17 21 0 7 0
9/30 10/7 10/13 10/21 10/28 11/4 11/11 11/25 <b>19/21</b> 9/29 10/6 10/13 10/20 11/3 11/10	W       42       Washington State         L       20 (13)at Washington (10)         L       6       Illinois         W       21       Stanford (6)         W       20 (18) at Purdue       W         W       20 (19)Oregon State       L         U       0 (19)At California (6)       W         W       20 (19)At California (6)       W         W       20 (19)At California (6)       W         W       20 (19)At California (6)       W         W       -6, L       -3, T       -0; Pct667 <b>Stete</b> L       14       Texas A&M (6)         L       13       at Illinois (10)         W       44       Oregon         W       21       California (9)         W       7       at Oregon State         T       20 (18)Washington       W         W       21       California (9)         W       7       at Oregon State         T       20 (18)Washington       W         W       21       California (2)         W       21       California (2)         W       21       California (2)	0 21 14 7 6 13 35 0 96 21 27 17 21 0 7 7 0 20 7
9/30 10/13 10/13 10/21 10/28 11/4 11/11 11/25 <b>19/29</b> 10/6 10/13 10/20 11/3 11/10 11/17 11/24	W       42       Washington State         L       20 (13)at Washington (10)         L       6       Illinois         W       21       Stanford (6)         W       20 (19) Oregon State       10) Oregon State         L       0 (19) Oregon State       100         U       0 (19) Oregon State       100         U       0 (19) At California (6)       39       USC         196       Season totals       W—6, L—3, T—0; Pct667 <b>RED SANDERS</b> L       14       Texas A&M (6)         L       13 at Illinois (10)       W         W       44       Santa Clara         L       7       at Stanford (19)         W       41       Oregon         W       21       California (9)         W       7       at Oregon State         T       20 (18) Washington       W         W       21       (18) Atshington         W       21       (18) C(11)         188       Season totals         W—5, L—3, T—1; Pct611       2nd in PCC         Ranked 17th by AP:T-17 by UPI       Ranked 17th by AP:T-17 by UPI	0 21 14 7 6 13 35 0 96 21 27 17 21 0 7 7 0 20 7 7
9/30 10/13 10/13 10/21 10/28 11/4 11/11 11/25 <b>19/29</b> 10/6 10/13 10/20 11/3 11/10 11/17 11/24	W       42       Washington State         L       20 (13)at Washington (10)         L       8         L       101inois         W       21         Stanford (6)       W         W       20 (18) at Purdue         W       20 (19)Oregon State         L       0 (19)at California (6)         W       39         USC       196         Season totals         W—6, L.—3, T—0; Pct667         3rd in PCC <b>RED SANDERS</b> L       14         Texas A&M (6)         L       13         L       14         W       48         V       20 California (9)         W       41         W       21         V       21         V       21         V       21 (8)Washington         W       21         W       21         W       7         U       20 (18)Washington         W       21 (18)Washington         W       21 (18)Washington         W       21 (18)At USC (11)         188       Season	0 21 14 7 6 13 35 0 96 21 27 17 21 0 7 7 0 20 7 7
9/30 10/7 10/13 10/21 10/28 11/4 11/11 11/25 9/21 9/29 10/6 10/13 10/20 11/3 11/10 11/17 11/24	W       42       Washington State         L       20 (13)at Washington (10)         L       Bilinois         Y       21       Stanford (6)         W       20 (18) at Purdue         W       20 (19)oregon State         L       0 (19)at California (6)         W       39       USC         196       Season totals         W—6, L.—3, T.—0; Pct667 <b>SRNDERS</b> L       14         Texas A&M (6)         L       13         H       Texas A&M (6)         L       13         W       44         Oregon       20         W       41         Oregon       20         W       20         W       7         at Oregon       21         W       13         W       14         W       13         U       14         Oregon       State         T       20         W       14         U       18         Season totals         W—5, L—3, T—1; Pct611         20       18	0 21 14 7 6 13 35 0 96 21 27 17 27 17 21 0 7 7 120 7 7 120
9/30 10/7 10/13 10/21 10/28 11/4 11/11 11/25 <b>19/21</b> 9/21 9/29 10/6 10/13 10/20 11/3 11/10 11/17 11/24 <b>1952</b> 9/20 9/20 9/27 10/4	W       42       Washington State         L       20 (13)at Washington (10)         L       8         L       101nois         W       21         Stanford (6)       W         W       20 (19) Oregon State         L       0 (19) Oregon State         L       0 (19) at California (6)         W       39         USC       196         Season totals         W—6, L—3, T—0; Pct667 <b>State</b> L       14         Texas A&M (6)         L       13         L       14         Texas A&M (6)         L       13         L       7         at Stanford (19)         W       41         Oregon         W       21         California (9)         W       7         W       14         U8) Season totals         W—5, L—3, T—1; Pct611         20 (18) Washington         W       13 (18) Oregon         W       14 (18) Texas Christian (9)         W       13 (18) Oregon         W       14 (19) Stanford	0 21 14 7 6 13 3 35 0 96 20 27 17 21 27 17 21 0 7 7 120 6 0 7 7 120
9/30 10/7 10/13 10/21 10/28 11/4 11/11 11/25 9/21 9/21 9/20 10/6 10/13 10/20 11/3 10/20 11/3 11/10 11/17 11/24 <b>1952</b> 9/20 9/27 10/4 10/18	W       42       Washington State         L       20 (13)at Washington (10)         L       8         U       110inois         W       21       Stanford (6)         W       20 (18) at Purdue         W       20 (19)Oregon State         L       0 (19)at California (6)         W       39       USC         196       Season totals         W—6, L—3, T—0; Pct667         3rd in PCC <b>:RED SANDERS</b> L       14         T       at Stanford (19)         W       44         Oregon       Xatte         Z       20 (18)Washington         W       21         California (9)       W         W       21         W       21         U       18)at USC (11)         188       Season totals         W—5, L—3, T—1; Pct611       2nd in PCC         Ranked 17th by AP, T-17 by UPI <b>:RED SANDERS</b> W       13 (18) Oregon         W       13 (18) Oregon         W       14 (18)Texas Christian (9)         W       32 (14)at Washington         W	0 21 14 7 6 33 35 0 96 21 27 17 21 0 7 7 120 7 120 6 0 0 7 120
9/30 10/7 10/13 10/21 10/28 11/4 11/11 11/25 9/21 9/29 10/6 10/13 10/20 11/3 11/10 11/17 11/24 9/20 9/20 9/20 9/20 9/20 9/20 9/20 9/20	$ \begin{array}{llllllllllllllllllllllllllllllllllll$	0 21 14 7 6 33 35 0 96 21 27 17 21 27 17 21 27 17 7 21 27 17 7 21 27 17 7 21 127 7 7 20 7 7 0 0 96 96 96 96 96 96 96 96 96 96 96 96 96
9/30 10/7 10/13 10/21 10/28 11/4 11/11 11/25 9/21 9/29 10/6 10/13 10/20 11/3 10/20 11/3 10/20 11/3 11/10 11/17 11/24 <b>1952</b> 9/20 9/27 10/4 10/18 10/18 10/25 11/1	$ \begin{array}{llllllllllllllllllllllllllllllllllll$	0 21 14 7 6 13 35 0 96 21 27 17 17 0 0 20 7 7 120 6 0 0 20 7 7 120 7 7 120 7 7 120 7 7 120 7 7 120 7 120 7 11 14 4 7 7 7 11 14 7 7 7 11 14 7 7 7 11 14 7 7 7 11 14 7 7 7 7
9/30 10/7 10/13 10/21 10/28 11/4 11/11 11/25 9/21 9/29 10/6 10/13 10/20 11/3 10/20 11/3 10/20 11/3 11/10 11/17 11/24 <b>1952</b> 9/20 9/27 10/4 10/18 10/18 10/25 11/1	W       42       Washington State         L       20 (13)at Washington (10)         L       8         U       101inois         W       21       Stanford (6)         W       20 (18) at Purdue         W       20 (19)at California (6)         W       39       USC         I96       Season totals         W—6, L.—3, T.—0; Pct667 <b>SED SANDERS</b> L       14         Texas A&M (6)         L       13         W       43         V       7         X       California (7)         W       41         Oregon       X11         W       7         X       Oregon State         T       20 (18)Washington         W       21 (20)Stanford (19)         W       21 (18)at USC (11)         188       Season totals         W—5, L—3, T—1; Pct611         20 (19)At USC (12) <b>RED SANDERS</b> W       13 (18)	0 21 14 7 6 13 35 0 96 21 27 17 17 0 0 20 7 7 120 6 0 0 20 7 7 120 7 7 120 7 7 120 7 7 120 7 7 120 7 120 7 11 14 4 7 7 7 11 14 7 7 7 11 14 7 7 7 11 14 7 7 7 11 14 7 7 7 7

		D SANDERS	
9/18		41 (4)Oregon State	0
9/25 10/3	W	19 (4)Kansas 12 (5)at Oregon	7 0
10/9	ŵ	13 (6)Wisconsin	ŏ
10/17	L	20 (4)at Stanford	21
10/24	W	44 (12) Washington State	7
10/31	W		7 6
11/14	ŵ	22 (7)Washington 13 (5)at USC (9)	0
1/1	Ľ	20 (5) Michigan State (8)	28
		(Rose Bowl)	
		224 Season totals	76
	**	—8, L—2, T—0; Pct800 Ist in PCC	
	Rar	nked 4th by UPI, 5th by AP	
1054	DEF		
9/18		<b>5 SANDERS</b> 67 (8)San Diego NTC	0
9/25	ŵ	32 (8)at Kansas	7
10/1	W	12 (4)Maryland (6)	7
10/9	W	21 (2)at Washington	20
10/16	W	72 (3)Stanford	0
10/23 10/30	VV VV	61 (3)at Oregon State 27 (3)at California	0
11/6	Ŵ	41 (1)Oregon	6 0
11/20	W	34 (2) USČ (7)	0
		367 Season totals	40
	W		
	NATI	UNAL CHAMPIONS (UP	PI)
	Ran	ked 1st by UPI, 2nd by AP	
1955		SANDERS	
9/16	W	21 (1)Texas A&M	0
9/24	Ľ	0 (I)at Maryland (5)	7
10/1	W	55 (7)at Washington St.	0
10/7	W	38 (7)Oregon State	0
10/15	W	21 (9)at Stanford	13 13
10/21	Ŵ	33 (7) Iowa 47 (6)California	0
11/5	W	34 (5)at College of Pacific	Ō
11/12	W	19 (4)Washington	17
11/19	w	17 (5)at USC	7
1/2	L	14 (4)Michigan State (Rose Bowl)	17
	2	299 Season totals	74
	W	—9, L—2, T—0; Pct818	
		Ist in PCC	
		Ranked 4th by AP, UPI	
1956		Ranked 4th by AP, UPI	
9/21	W	D SANDERS 13 (17)Utah	7
9/21 9/29	W L	D SANDERS 13 (17)Utah 13 at Michigan (13)	42
9/21 9/29 10/5	W L W	D SANDERS 13 (17)Utah 13 at Michigan (13) 6 Oregon	42 0
9/21 9/29	W L	D SANDERS 13 (17)Utah 13 at Michigan (13)	42
9/21 9/29 10/5 10/13 10/20 10/27	W L W W L	SANDERS         13 (17)Utah         13 at Michigan (13)         6 Oregon         28 Washington State         34 at California         7 at Oregon State	42 0 20 21
9/21 9/29 10/5 10/13 10/20 10/27 11/3	×∟×××∟×	D SANDERS 13 (17)Utah 13 at Michigan (13) 6 Oregon 28 Washington State 34 at California 7 at Oregon State 14 Stanford (10)	42 0 20 21 13
9/21 9/29 10/5 10/13 10/20 10/27 11/3 11/10	× - * * * * *	D SANDERS 13 (17)Utah 13 at Michigan (13) 6 Oregon 28 Washington State 34 at California 7 at Oregon State 14 Stanford (10) 13 (19)at Washington	42 0 20 21 13 9
9/21 9/29 10/5 10/13 10/20 10/27 11/3	×∟×××∟×	D SANDERS 13 (17)Utah 13 at Michigan (13) 6 Oregon 28 Washington State 34 at California 7 at Oregon State 14 Stanford (10)	42 0 20 21 13
9/21 9/29 10/5 10/13 10/20 10/27 11/3 11/10 11/17	×∟ × × × × × × × × × × × × × × × × × ×	SANDERS         13 (17)Utah         13 at Michigan (13)         6 Oregon         28 Washington State         34 at California         7 at Oregon State         14 Stanford (10)         13 (19)at Washington         13 (19)at Washington         13 (Lags Constant State)         7 USC         148 Season totals	42 0 20 21 13 9 0
9/21 9/29 10/5 10/13 10/20 10/27 11/3 11/10 11/17	× − × × × − × × × −	SANDERS         13 (17)Utah         13 at Michigan (13)         6 Oregon         28 Washington State         34 at California         7 at Oregon State         14 Stanford (10)         13 (19)at Washington         13 (19)at Washington         13 (Sasson totals         7, L=3, T=0; Pct700	42 0 20 21 13 9 0 10
9/21 9/29 10/5 10/13 10/20 10/27 11/3 11/10 11/17 11/24	× L	SANDERS         13 (17)Utah         13 at Michigan (13)         6 Oregon         28 Washington State         34 at California         7 at Oregon State         14 Stanford (10)         13 (19)at Washington         13 (19)at Washington         13 (Hassas         7 USC         148 Season totals         -7, L-3, T-0; Pct700         Tied for 2nd in PCC	42 0 20 21 13 9 0 10
9/21 9/29 10/5 10/13 10/20 10/27 11/3 11/10 11/17 11/24		SANDERS         13 (17)Utah         13 at Michigan (13)         6 Oregon         28 Washington State         34 at California         7 at Oregon State         14 Stanford (10)         13 (19)at Washington         13 (19)at Washington         13 (19)at Washington         14 Season totals         -7, L-3, T-0; Pct700         Tied for 2nd in PCC         SANDERS	42 0 20 21 13 9 0 10 122
9/21 9/29 10/5 10/13 10/20 10/27 11/3 11/10 11/17 11/24 <b>1957</b> 9/20	V L V V L V V L V V C C V	SANDERS         13 (17)Utah         13 at Michigan (13)         6 Oregon         28 Washington State         34 at California         7 at Oregon State         14 Stanford (10)         13 (19)at Washington         13 Kansas         7 USC         148 Season totals         -7, L-3, T-0; Pct700         Tied for 2nd in PCC         SANDERS         47 Air Force	42 0 20 21 13 9 0 10 122
9/21 9/29 10/5 10/13 10/20 10/27 11/3 11/10 11/17 11/24 <b>1957</b> 9/20 9/27	V L V V L V V L V V C C V V V V V V V V	SANDERS         13 (17)Utah         13 at Michigan (13)         6 Oregon         28 Washington State         34 at California         7 at Oregon State         14 Stanford (10)         13 (19)at Washington         13 Kansas         7 USC         148 Season totals        7, L3, T0; Pct700         Tied for 2nd in PCC         SANDERS         47 Air Force         16 Illinois	42 0 20 21 13 9 0 10 122 0 6
9/21 9/29 10/5 10/13 10/20 10/27 11/3 11/10 11/17 11/24 <b>1957</b> 9/20	V L V V L V V L V V C C V	SANDERS         13 (17)Utah         13 at Michigan (13)         6 Oregon         28 Washington State         34 at California         7 at Oregon State         14 Stanford (10)         13 (19)at Washington         13 (19)at Washington         13 (19)at Washington         13 (19)at Washington         14 Stanford (10)         15 (19)at Washington         16 (10)         17 (10) at Washington         18 Season totals         -7, L-3, T-0; Pct700         Tied for 2nd in PCC         SANDERS         47 Air Force         16 Illinois         0 at Oregon	42 0 20 21 13 9 0 10 122
9/21 9/29 10/5 10/13 10/20 10/27 11/3 11/10 11/17 11/24 <b>1957</b> 9/20 9/27 10/5 10/12 10/19	W L W W L W W L W W L W W L W W W	SANDERS         13 (17)Utah         13 at Michigan (13)         6 Oregon         28 Washington State         34 at California         7 at Oregon State         14 Stanford (10)         13 (19)at Washington         13 Kansas         7 USC         148 Season totals        7, L3, T0; Pct700         Tied for 2nd in PCC         OSANDERS         47 Air Force         16 Illinois         0 at Oregon         19 Washington         26 Oregon State (7)	42 0 20 21 13 9 0 10 122 0 6 21 0 7
9/21 9/29 10/5 10/13 10/20 10/27 11/3 11/10 11/17 11/24 <b>1957</b> 9/20 9/27 10/5 10/19 10/26	W L W W U W W L W W L W	SANDERS         13 (17)Utah         13 at Michigan (13)         6 Oregon         28 Washington State         34 at California         7 at Oregon State         14 Stanford (10)         13 (19)at Washington         13 (19)at Washington         13 (19)at Washington         13 (19)at Washington         14 Season totals         -7, L-3, T, -0; Pct700         Tied for 2nd in PCC         SANDERS         47 Air Force         16 Illinois         0 at Oregon         19 Washington         26 Oregon State (7)         6 (15)at Stanford	42 0 20 21 13 9 0 10 122 0 6 21 0 7 20
9/21 9/29 10/5 10/13 10/20 10/27 11/3 11/10 11/17 11/24 <b>1957</b> 9/27 9/27 9/27 10/5 10/12 10/19 10/26	♥ L ♥ ♥ L ♥ ♥ L ♥ ♥ L ♥ ♥ L ♥ ♥ L ♥ ♥ L ♥ ♥ L ♥ ♥ L ♥ ♥ L ♥ ♥ L ♥ ♥ L ♥ ♥ L ♥ ♥ L ♥ ♥ L ♥ ♥ L ♥	SANDERS         13 (17)Utah         13 at Michigan (13)         6 Oregon         28 Washington State         34 at California         7 at Oregon State         14 Stanford (10)         13 (19)at Washington         13 (19)at Washington         13 (19)at Washington         13 (19)at Season totals         —7, L—3, T—0; Pct700         Tied for 2nd in PCC         OSANDERS         47 Air Force         16 Illinois         0 at Oregon         19 Washington         26 Oregon State (7)         6 (15)at Stanford         16 California	42 0 20 21 13 9 0 10 122 0 6 21 0 7 20 14
9/21 9/29 10/5 10/13 10/20 10/27 11/3 11/10 11/17 11/24 <b>1957</b> 9/20 9/27 10/5 10/12 10/19 10/26 11/2	W L W W L W W L W W L W W L W W W	SANDERS         13 (17)Utah         13 at Michigan (13)         6 Oregon         28 Washington State         34 at California         7 at Oregon State         14 Stanford (10)         13 (19)at Washington         13 Kansas         7 USC         148 Season totals         -7,L-3,T0; Pct700         Tied for 2nd in PCC         OSANDERS         47 Air Force         16 Illinois         0 at Oregon         19 Washington         26 Oregon State (7)         6 (15)at Stanford         16 California         19 at Washington St.	42 0 20 21 13 9 0 10 122 0 6 21 0 7 7 20 0 14 13
9/21 9/29 10/5 10/13 10/20 10/27 11/3 11/10 11/17 11/24 <b>1957</b> 9/27 9/27 9/27 10/5 10/12 10/19 10/26	V L V V L V V L V V L V V L V V L V V L V V V L V V V L V V V L V V V L V V V L V V V L V V V V V V V V V V V V V V V V V V V V	SANDERS         13 (17)Utah         13 at Michigan (13)         6 Oregon         28 Washington State         34 at California         7 at Oregon State         14 Stanford (10)         13 (19)at Washington         13 (19)at Washington         13 (19)at Washington         13 (19)at Season totals         —7, L.—3, T.—0; Pct700         Tied for 2nd in PCC         OSANDERS         47 Air Force         16 Illinois         0 at Oregon         19 Washington         26 Oregon State (7)         6 (15)at Stanford         16 California	42 0 20 21 13 9 0 10 122 0 6 21 0 7 20 14
9/21 9/29 10/5 10/13 10/20 10/27 11/3 11/10 11/17 11/24 <b>1957</b> 9/20 9/27 10/5 10/12 10/19 10/26 11/2 11/16	V L V V L V V L V V L V V L V V V L V V V L V V V L V V V L V V V L V V V V V V V V V V V V V V V V V V V V	SANDERS         13 (17)Utah         13 at Michigan (13)         6 Oregon         28 Washington State         34 at California         7 at Oregon State         14 Stanford (10)         13 (19)at Washington         13 Kansas         7 USC         148 Season totals         -7,L-3,T0; Pct700         Tied for 2nd in PCC         SANDERS         47 Air Force         16 Illinois         0 at Oregon         19 Washington         26 Oregon State (7)         6 (15)at Stanford         16 California         19 at Washington St.         21 at College of Pacific         20 at USC         19 Season totals	42 0 20 21 3 9 0 10 122 0 6 21 0 7 20 14 13 0
9/21 9/29 10/5 10/13 10/20 10/27 11/3 11/10 11/17 11/24 <b>1957</b> 9/20 9/27 10/5 10/12 10/19 10/26 11/2 11/16	V L V V L V V L V V L V V L V V V L V V V L V V V L V V V L V V V L V V V V V V V V V V V V V V V V V V V V	SANDERS         13 (17)Utah         13 at Michigan (13)         6 Oregon         28 Washington State         34 at California         7 at Oregon State         14 Stanford (10)         13 (19)at Washington         14 Season totals        7, L3, T0; Pct700         Tied for 2nd in PCC <b>SANDERS</b> 47 Air Force         16 Illinois         0 at Oregon         19 Washington         26 Oregon State (7)         6 (15)at Stanford         16 California         19 at Washington St.         21 at College of Pacific         20 Season totals         -8, L-2, T-0; Pct800	42 0 20 21 13 9 0 10 122 0 6 21 0 7 20 14 13 0 9
9/21 9/29 10/5 10/13 10/20 10/27 11/3 11/10 11/17 11/24 <b>1957</b> 9/20 9/27 10/5 10/12 10/19 10/26 11/2 11/16	V L V V L V V L V V L V V L V V V L V V V L V V V L V V V L V V V L V V V V V V V V V V V V V V V V V V V V	SANDERS         13 (17)Utah         13 at Michigan (13)         6 Oregon         28 Washington State         34 at California         7 at Oregon State         14 Stanford (10)         13 (19)at Washington         13 Kansas         7 USC         148 Season totals         -7,L-3,T0; Pct700         Tied for 2nd in PCC         SANDERS         47 Air Force         16 Illinois         0 at Oregon         19 Washington         26 Oregon State (7)         6 (15)at Stanford         16 California         19 at Washington St.         21 at College of Pacific         20 at USC         19 Season totals	42 0 20 21 13 9 0 10 122 0 6 21 0 7 20 14 13 0 9
9/21 9/29 10/5 10/13 10/20 10/27 11/3 11/10 11/17 11/24 <b>1957</b> 9/20 9/20 9/27 10/5 10/19 10/26 11/2 11/9 10/26		SANDERS         13 (17)Utah         13 at Michigan (13)         6 Oregon         28 Washington State         34 at California         7 at Oregon State         14 Stanford (10)         13 (19)at Washington         14 Season totals        7, L3, T0; Pct700         Tied for 2nd in PCC <b>SANDERS</b> 47 Air Force         16 Illinois         0 at Oregon         19 Washington         26 Oregon State (7)         6 (15)at Stanford         16 California         19 at Washington St.         21 at College of Pacific         20 Season totals         -8, L-2, T-0; Pct800         3rd in PCC         Ranked T-18th by UPI	42 0 20 21 13 9 0 10 122 0 6 21 0 7 20 14 13 0 9
9/21 9/29 10/5 10/13 10/20 10/27 11/3 11/10 11/17 11/24 <b>1957</b> 9/20 9/27 9/20 9/27 10/5 10/12 10/19 10/26 11/2 11/9 11/16 11/23	V L V V L V V L V V L V V L V V L V V L V V L V V L V V L V V V L V V V V V V V V V V V V V V V V V V V V	SANDERS         13 (17)Utah         13 at Michigan (13)         6 Oregon         28 Washington State         34 at California         7 at Oregon State         14 Stanford (10)         13 (19)at Washington         14 Season totals         -7, L-3, T, -0; Pct700         Tied for 2nd in PCC <b>SANDERS</b> 47 Air Force         16 Illinois         0 at Oregon         19 Washington         26 Oregon State (7)         6 (15)at Stanford         16 California         19 at Washington St.         11 at College of Pacific         20 Season totals         -8, L-2, T-0; Pct800         3rd in PCC         Ranked T-18th by UPI         DRGE DICKERSON	42 0 20 21 13 9 0 10 122 0 6 21 0 7 20 14 13 0 9 9 90
9/21 9/29 10/5 10/13 10/20 10/27 11/3 11/10 11/17 11/24 <b>1957</b> 9/20 9/20 9/27 10/5 10/19 10/26 11/2 11/9 10/26		SANDERS         13 (17)Utah         13 at Michigan (13)         6 Oregon         28 Washington State         34 at California         7 at Oregon State         14 Stanford (10)         13 (19)at Washington         14 Season totals        7, L3, T0; Pct700         Tied for 2nd in PCC <b>SANDERS</b> 47 Air Force         16 Illinois         0 at Oregon         19 Washington         26 Oregon State (7)         6 (15)at Stanford         16 California         19 at Washington St.         21 at College of Pacific         20 Season totals         -8, L-2, T-0; Pct800         3rd in PCC         Ranked T-18th by UPI	42 0 20 21 13 9 0 10 122 0 6 21 0 7 20 14 13 0 9
9/21 9/29 10/5 10/13 10/20 10/27 11/3 11/10 11/17 11/24 <b>1957</b> 9/20 9/27 10/12 10/19 10/26 11/2 10/19 10/26 11/2 11/9 11/16 11/23	V L V V V V L V V V V V V V V V V V V V	<ul> <li>SANDERS</li> <li>13 (17)Utah</li> <li>13 at Michigan (13)</li> <li>6 Oregon</li> <li>28 Washington State</li> <li>34 at California</li> <li>7 at Oregon State</li> <li>14 Stanford (10)</li> <li>13 (19)at Washington</li> <li>13 Kansas</li> <li>7 USC</li> <li>148 Season totals</li> <li>-7,L3,T0; Pct700</li> <li>Tied for 2nd in PCC</li> <li>SANDERS</li> <li>47 Air Force</li> <li>16 Illinois</li> <li>0 at Oregon</li> <li>19 Washington</li> <li>26 Oregon State (7)</li> <li>6 (15)at Stanford</li> <li>16 California</li> <li>19 at Washington St.</li> <li>21 at College of Pacific</li> <li>20 at USC</li> <li>190 Season totals</li> <li>-8,L2,T0; Pct800</li> <li>3rd in PCC</li> <li>Ranked T-18th by UPI</li> <li>DRGE DICKERSON</li> <li>6 Pittsburgh (19)</li> </ul>	42 0 20 21 3 9 0 10 122 0 6 21 0 7 20 14 13 0 9 90
9/21 9/29 10/5 10/13 10/20 10/27 11/3 11/10 11/17 11/24 <b>1957</b> 9/20 9/27 10/12 10/19 10/12 10/19 10/26 11/2 11/9 11/16 11/23 <b>1958</b> 9/20 9/27 10/4	V L V V L V V L V V L V V L V V L V V L V V L V V L V V L V V L V V L V V L V V L V V V V V V L V V V V V V V V V V V V V V V V V V V V	SANDERS         13 (17)Utah         13 at Michigan (13)         6 Oregon         28 Washington State         34 at California         7 at Oregon State         34 at California         7 USC         148 Season totals         -7, L3, T0; Pct700         Tied for 2nd in PCC         SANDERS         47 Air Force         16 Illinois         0 at Oregon         19 Washington         26 Oregon State (7)         6 (15) at Stanford         16 California         19 at Washington St.         21 at College of Pacific         20 at USC         190 Season totals         -8, L-2, T0; Pct800         3rd in PCC         Ranked T-18th by UPI         DRGE DICKERSON         6 Pittsburgh (19)         18 at Illinois         0 at Oregon State	42 0 20 21 13 9 0 10 122 0 6 21 0 6 21 0 7 20 14 13 0 9 9 90
9/21 9/29 10/5 10/13 10/20 10/27 11/3 11/10 11/17 11/24 <b>1957</b> 9/20 9/27 10/5 10/12 10/19 10/26 11/9 11/16 11/23 <b>1958</b> 9/20 9/27	V L V V L V V L V V L V V L V V L V V L V V L V V L V V L V V L V V L V V L V V L V V V V V V L V V V V V V V V V V V V V V V V V V V V	SANDERS         13 (17)Utah         13 at Michigan (13)         6 Oregon         28 Washington State         34 at California         7 at Oregon State         13 (19)at Washington         13 (19)at Washington         13 (19)at Washington         14 Stanford         16 Illinois         0 at Oregon         19 Washington         26 Oregon State (7)         6 (15)at Stanford         16 California         19 at Washington St.         21 at College of Pacific         20 Seson totals         -8, L-2, T-0; Pct800         3rd in PCC         Ranked T-18th by UPI         ORGE DICKERSON         6 Pittsburgh (19)         18 at Illinois	42 0 20 21 13 9 0 10 122 0 6 21 0 6 21 0 7 20 14 13 0 9 9 90
9/21 9/29 10/5 10/13 10/20 10/27 11/3 11/10 11/17 11/24 <b>1957</b> 9/20 9/27 10/12 10/19 10/16 11/2 11/16 11/23 <b>1958</b> 9/20 9/27 10/14 <b>11/16</b> 11/23	V L V V L V V L V V L V V L V V L V V L V V L V V L V V L V V L V V L V V L V V L V V L V V L V V L V V L V V L V V L V V L V V L V V L V V L V V L V V L V V L V V L V V L V V L V V L V V L V V L V V L V V L V V L V V L V V L V V L V V L V V L V V L V V V L V V V L V V V V V V V V V V V V V V V V V V V V	SANDERS         13 (17)Utah         13 at Michigan (13)         6 Oregon         28 Washington State         34 at California         7 at Oregon State         14 Stanford (10)         13 (19)at Washington         13 Kansas         7 USC         148 Season totals         -7, L-3, T0; Pct700         Tied for 2nd in PCC         O SANDERS         47 Air Force         16 Illinois         0 at Oregon         19 washington         26 Oregon State (7)         6 (15)at Stanford         16 California         19 at Washington St.         21 at College of Pacific         0 at USC         190 Season totals         -8, L-2, T0; Pct800         3rd in PCC         Ranked T-18th by UPI         DRGE DICKERSON         6 Pittsburgh (19)         18 at Illinois         0 at Oregon State         (T-18th by UPI         DRGE DICKERSON         6 Pittsburgh (19)         18 at Illinois         0 at Oregon State         RNES, ACTING COACH         14 Florida         20 at Washingt	42 0 20 21 13 9 0 10 122 0 6 21 0 7 20 14 13 0 9 90 27 14 14 21 0
9/21 9/29 10/5 10/13 10/20 10/27 11/3 11/10 11/17 11/24 <b>1957</b> 9/20 9/27 10/12 10/19 10/12 10/19 10/26 11/2 11/9 11/16 11/23 <b>1958</b> 9/20 9/27 10/4 <b>BILL</b> 10/10 10/18	V L V V L V V L V V L V V L V V L V V L V V L V V L V V L V V L V V L V V L V V L V V V L V V L V V V L V V L V V V V V V V V V V V V V V V V V V V V	SANDERS         13 (17)Utah         13 at Michigan (13)         6 Oregon         28 Washington State         34 at California         7 at Oregon State         34 at California         7 USC         148 Season totals         -7, L3, T0; Pct700         Tide for 2nd in PCC <b>SANDERS</b> 47 Air Force         16 Illinois         0 at Oregon         19 Washington         26 Oregon State (7)         6 (15) at Stanford         16 California         19 at Washington St.         21 at College of Pacific         20 at USC         Poseson totals         -8, L2, T0; Pct800         3rd in PCC         Ranked T-18th by UPI         ORGE DICKERSON         6 Pittsburgh (19)         18 at Illinois         0 at Oregon State         RIMES, ACTING COACH         14 Florida         20 at Washington         19	42 0 20 21 13 9 0 10 122 0 6 21 0 6 21 0 14 13 0 9 90 27 14 14 14 21 0 21 122
9/21 9/29 10/5 10/13 10/20 10/27 11/3 11/10 11/17 11/24 11/24 11/24 11/24 11/24 11/24 11/24 10/12 10/12 10/12 10/12 11/10 11/12 11/2 11/	× L × × × L × × × L × × × × × × × × × ×	SANDERS         13 (17)Utah         13 at Michigan (13)         6 Oregon         28 Washington State         34 at California         7 at Oregon State         14 Stanford (10)         13 (19)at Washington         14 Season totals        7, L3, T,0; Pct700         Tied for 2nd in PCC <b>SANDERS</b> 47 Air Force         16 Illinois         0 at Oregon         19 Washington         26 Oregon State (7)         6 (15)at Stanford         16 California         19 at Washington St.         21 at College of Pacific         20 Season totals         -8, L2, T0; Pct800         3rd in PCC         Ranked T-18th by UPI         DRGE DICKERSON         6 Pittsburgh (19)         18 at Illinois         0 at Oregon State         RIMES, ACTING COACH	42 0 20 21 13 9 0 10 122 0 6 21 0 7 20 14 14 13 0 9 90 27 14 14 14
9/21 9/29 10/5 10/13 10/20 10/27 11/3 11/10 11/17 11/24 <b>1957</b> 9/20 9/27 10/12 10/19 10/12 10/19 10/16 11/2 11/16 11/16 11/16 10/18 10/18 10/18 10/18	V L V V L V V L V V L V V L V V L V V L V V L V V L V V L V V L V V L V V L V V L V V V L V V L V V V L V V L V V V V V V V V V V V V V V V V V V V V	SANDERS         13 (17)Utah         13 at Michigan (13)         6 Oregon         28 Washington State         34 at California         7 at Oregon State         14 Stanford (10)         13 (19)at Washington         13 Kansas         7 USC         148 Season totals         -7,L-3,T0; Pct700         Tied for 2nd in PCC         O SANDERS         47 Air Force         16 Illinois         0 at Oregon         19 washington         26 Oregon State (7)         6 (15)at Stanford         16 California         19 at Washington St.         21 at College of Pacific         20 at USC         190 Season totals         -8,L-2,T-0; Pct800         3rd in PCC         Ranked T-18th by UPI         DRGE DICKERSON         6 Pittsburgh (19)         18 at Illinois         0 at Oregon State         (NES,ACTING COACH)         14 Florida         20 at Washington         19 Stanford         20 at Washington State         14 Florida         20 at Washington State         17 at Califor	42 0 20 21 13 9 0 10 122 0 6 21 0 6 21 0 7 20 14 13 0 9 90 27 14 14 14 21 0 21 38 20
9/21 9/29 10/5 10/13 10/20 10/27 11/3 11/10 11/17 11/24 11/24 11/24 11/24 11/24 11/24 11/24 10/12 10/12 10/12 10/12 11/10 11/12 11/2 11/	%   L   %     %   L   %     %   L   %     %   L   %     %   L   %     %   L   %     %   L   %     %   L   %     %   L   %     %   L   %	SANDERS         13 (17)Utah         13 at Michigan (13)         6 Oregon         28 Washington State         34 at California         7 at Oregon State         14 Stanford (10)         13 (19)at Washington         14 Stanford (10)         15 Oregon         16 Illinois         0 at Oregon         19 Washington         26 Oregon State (7)         6 (15)at Stanford         16 California         19 at Washington St.         21 at College of Pacific         20 at USC         190 Season totals        8, L2, T0; Pct800         3rd in PCC         Ranked T-18th by UPI         DRGE DICKERSON         6 Pittsburgh (19)         18 at Illinois         0 at Oregon State         RMES, ACTING COACH         14 Florida         20 at Washington State         17 at California         19 Stanford         20 Washington State <td>42 0 20 21 13 9 0 10 122 0 6 21 0 6 21 0 7 20 14 13 0 9 90 27 14 14 13 0 9 90 20 21 13 22 21 21 22 21 21 22 21 22 21 22 21 22 21 22 21 22 21 22 21 22 20 21 22 22 20 21 22 20 21 22 20 21 22 20 21 22 20 20 20 20 20 20 20 20 20</td>	42 0 20 21 13 9 0 10 122 0 6 21 0 6 21 0 7 20 14 13 0 9 90 27 14 14 13 0 9 90 20 21 13 22 21 21 22 21 21 22 21 22 21 22 21 22 21 22 21 22 21 22 21 22 20 21 22 22 20 21 22 20 21 22 20 21 22 20 21 22 20 20 20 20 20 20 20 20 20
9/21 9/29 10/5 10/13 10/20 10/27 11/3 11/10 11/17 11/24 <b>1957</b> 9/20 9/27 10/12 10/19 10/12 10/19 10/26 11/2 11/9 11/16 11/23 <b>1958</b> 9/20 9/27 10/4 <b>BILL</b> 10/10 10/18 10/25 11/1 11/8	%   L   %     %   L   %     %   L   %     %   L   %     %   L   %     %   L   %     %   L   %     %   L   %     %   L   %     %   L   %	SANDERS         13 (17)Utah         13 at Michigan (13)         6 Oregon         28 Washington State         34 at California         7 at Oregon State         14 Stanford (10)         13 (19)at Washington         13 Kansas         7 USC         148 Season totals         -7,L-3,T0; Pct700         Tied for 2nd in PCC <b>SANDERS</b> 47 Air Force         16 Illinois         0 at Oregon         19 washington         26 Oregon State (7)         6 (15)at Stanford         16 California         19 at Washington St.         21 at College of Pacific         0 at USC         190 Season totals         -8,L-2,T-0; Pct800         3rd in PCC         Ranked T-18th by UPI         DRGE DICKERSON         6 Pittsburgh (19)         18 at Illinois         0 at Oregon State         (14 Florida         20 at Washington State         17 at California         19 Stanford         20 Washington State         17 at California         19 Stanford         20 Washington State	42 0 0 20 21 13 9 0 10 122 0 6 21 0 7 20 14 13 0 9 9 90 27 14 14 14 21 0 21 38 20 3
9/21 9/29 10/5 10/13 10/20 10/27 11/3 11/10 11/17 11/24 <b>1957</b> 9/20 9/27 10/12 10/19 10/12 10/19 10/26 11/2 11/9 11/16 11/23 <b>1958</b> 9/20 9/27 10/4 <b>BILL</b> 10/10 10/18 10/25 11/1 11/8	%   L   %     %   L   %     %   L   %     %   L   %     %   L   %     %   L   %     %   L   %     %   L   %     %   L   %     %   L   %	SANDERS         13 (17)Utah         13 at Michigan (13)         6 Oregon         28 Washington State         34 at California         7 at Oregon State         14 Stanford (10)         13 (19)at Washington         14 Stanford (10)         15 Oregon         16 Illinois         0 at Oregon         19 Washington         26 Oregon State (7)         6 (15)at Stanford         16 California         19 at Washington St.         21 at College of Pacific         20 at USC         190 Season totals        8, L2, T0; Pct800         3rd in PCC         Ranked T-18th by UPI         DRGE DICKERSON         6 Pittsburgh (19)         18 at Illinois         0 at Oregon State         RMES, ACTING COACH         14 Florida         20 at Washington State         17 at California         19 Stanford         20 Washington State <td>42 0 20 21 13 9 0 10 122 0 6 21 0 6 21 0 7 20 14 13 0 9 90 27 14 14 13 0 9 90 20 21 13 22 21 21 22 21 21 22 21 22 21 22 21 22 21 22 21 22 21 22 21 22 20 21 22 22 20 21 22 20 21 22 20 21 22 20 21 22 20 20 20 20 20 20 20 20 20</td>	42 0 20 21 13 9 0 10 122 0 6 21 0 6 21 0 7 20 14 13 0 9 90 27 14 14 13 0 9 90 20 21 13 22 21 21 22 21 21 22 21 22 21 22 21 22 21 22 21 22 21 22 21 22 20 21 22 22 20 21 22 20 21 22 20 21 22 20 21 22 20 20 20 20 20 20 20 20 20

1959: BILL BARNES 9/18 0 0 Purdue (11) Т 10/3 T. 21 at Pittsburgh 25 19 10/17 W California 12 20 10/23 Ľ Air Force 10/31 T. 7 Washington (17) 23 11/7 W 55 at Stanford North Carolina State 13 11/13 W 21 12 11/21 W 10 at USC (4) 3 W 21(20)Utah L 8 (17)Syracuse (1) 11/286 12/5 36 I69 Season totals W—5, L—4, T—1; Pct. .550 Tied for 1st in AAWU 150 1960: BILL BARNES 9/17 W 8 Pittsburgh (7) 7 9/24 Т 27(8)at Purdue 27 10/15 10 8(15)at Washington (13) Т 10/22 W 26(19)Stanford W 7 North Car 8 10/29 W North Carolina State 0 28 (15)at California 11/5 W 0 11/12 W 22 (11)Air Force ō 11/19 L 6 (II)USC 17 L 6 (17)55C W 16 at Utah W 27 Duke (10) 175 Season totals W—7, L—2, T—1; Pct. .750 3rd in AAWU 9 11/26 12/3 6 84 1961: BILL BARNES W 19 at Air Force L 6 (9)at Michigan 9/23 6 9/30 29 Ī3 10/7 at Ohio State (8) 10/14 W 28 Vanderbilt 21 W 20 10/21 Pittsburgh 6 10/28 W 20 at Stanford 0 35 28 California Texas Christian 11/4 w 15 7 11/10 W 13 Washington 11/18 L 17 W 10 at USC Minnesota 11/25 7 21 3 1/1 L (Rose Bowl) 185 Season totals W—7, L—4, T—0; Pct. .636 185 142 1962: B 10/6 10/12 10/20 10/2711/3 11/10 11/1711/24 12/1 12/8 1963: B 9/20 9/28 10/510/11 10/19 10/25 11/2 11/9 11/16 11/30 1964: E 9/12 at Pittsburgh 12 9/26 W 21 W 27 Penn State 14 10/3 Stanford 20 10/10 0 39 L at Syracuse 24 26 10/17 L 0 7 at Notre Dame (4) 10/24 at Illinois L 10/31 Ŵ 25 at California 21 Air Force at Washington 11/7 L 15 24 11/14 20 22 L 11/21 Ē 13 USC 34 145 Season totals W—4, L—6, T—0; Pct. .400 236

	Ra	Ist in AAWU nked 16th by AP	
BIL	L BA	ARNES	
		Ohio State (1) Colorado State at Pittsburgh Stanford at California Air Force at Washington USC (1) at Utah Syracuse Season totals L6,T-0;Pct400 5th in AAWU	7 8 17 16 17 30 14 11 12 139
3IL	L BA	RNES	
	0 14 10 7 12 12 0 21 14 6	Pittsburgh at Penn State at Stanford Syracuse at Notre Dame Illinois (4) California at Air Force Washington at USC	20 17 9 29 27 18 25 48 0 26
L W	96 /—2,	Season totals L—8,T—0; Pct200 3rd in AAWU	219
	96 (—2,	Season totals L—8,T—0; Pct200	

4th in AAWU

1965	:TOI	ММҮ	PROTHRO		
9/18	L	3	at Michigan State	13	
0/2	W	24	at Penn State	22	
10/9 10/16	W T	24 14	Syracuse	14 14	
0/23	۱۸/	56	California	3	
0/30	14/	10	at Ain Fanas Assidants	õ	
1/6	W	28 (	8)Washington 7)at Stanford	24	
1/13	W	30 (	7)at Stanford	13	
1/20 2/4	W L	20 (	7)at USC (6) 5)at Tennessee (7)	16 37	
//	Ŵ	5.(	5)Michigan State (1)	12	
			(Rose Bowl)		
		257	Season totals	168	
	W	′ <b>—</b> 8,	L—2,T—1; Pct773		
	Pa	nlad	Ist in AAWU		
	Ra	пкеа	4th by AP, 5th by UPI		
1966	:TOI	ммү	PROTHRO		
9/17	W	57 (	4)Pittsburgh	14	
9/24	W		2)at Syracuse	12	
0/1	W		2)Missouri	15	
10/8 10/15	W	27 (	2)at Rice 4)Penn State	24 11	
0/22	ŵ	28 (	3)at California	15	
0/29	Ŵ	38 (	3)at California 3)Air Force Academy	13	
1/5	L		3)at Washington	16	
1/12	W		8)Stanford	0	
/ 9	w,		8)USC (7)	7	
		281	Season totals L—I,T—0; Pct900	127	
	**	—9, Tied	for 2nd in AAWU		
			ked 5th by AP, UPI		
			PROTHRO		
9/16			8)Tennessee (9)	16	
9/23	W	40 (	6)at Pittsburgh 4)at Washington State 3)at Penn State	8	
9/30 10/7	Ŵ	51 (	(a) at washington state	23 15	
0/14	ŵ	37 (	4)California	14	
0/21	W	21 (	4)California 3)at Stanford 2)Oregon State	16	
1/4	Т	16 (	2)Oregon State	16	
	٧V	40 (	4) washington	0	
/18    /25	L		I)at USC (4)	21 32	
1725		284	4)Syracuse Season totals	161	
	Ŵ	<u>~</u> 7,	L—2,T—1; Pct750		
			C O I : A ALA/I I		
		Tied	for 2nd in AAWU		
			hked 10th by UPI		
Became	Pac-8	Rar	nked 10th by UPI		
		Rar 8 Conf	nked 10th by UPI ference*		
		Rar 8 Conf	nked 10th by UPI ference*		
<b>1968</b> 9/21	:TOI W	Rar Conf MMY 63 (	nked 10th by UPI ference* PROTHRO 16)Pittsburgh	7	
<b>1968</b> 9/21 9/28	:TOI W W	Rar Conf MMY 63 ( 31 (	nked 10th by UPI ference <sup>*</sup> <b>PROTHRO</b> 16)Pittsburgh 8)Washington State	21	
<b>1968</b> 9/21 9/28 10/5	W W W L	Rar 8 Conf 63 ( 31 ( 7 (	nked 10th by UPI ference* <b>PROTHRO</b> 16)Pittsburgh 8)Washington State 9)at Svracuse	21 20	
<b>1968</b> 9/21 9/28 10/5 10/12	W W W L L	Rar Conf 63 ( 31 ( 6	nked 10th by UPI ference* 16)Pittsburgh 8)Washington State 9)at Syracuse Penn State (3)	21 20 21	
<b>1968</b> 9/21 9/28 10/5	W W W L	Rar Conf 63 ( 31 ( 6 15 20	hked 10th by UPI ference* (16)Pittsburgh 8)Washington State 9)at Syracuse Penn State (3) at California Stanford	21 20	
<b>1968</b> 9/21 9/28 10/5 10/12 10/19 10/26 11/2	W W L L L W L	Rar Conf 63 ( 31 ( 6 15 20	hked 10th by UPI ference* (16)Pittsburgh 8)Washington State 9)at Syracuse Penn State (3) at California Stanford	21 20 21 39 17 42	
<b>1968</b> 9/21 9/28 10/5 10/12 10/19 10/26 11/2 11/9	W W L L L W L L	Rar Conf 63 ( 31 ( 6 15 20	hked 10th by UPI ference* (16)Pittsburgh 8)Washington State 9)at Syracuse Penn State (3) at California Stanford	21 20 21 39 17 42 45	
1968 9/21 9/28 10/5 10/12 10/19 10/26 11/2 11/9 11/16	W W L L L W L L L	Rar Conf 63 ( 31 ( 6 15 20	hked 10th by UPI ference* <b>PROTHRO</b> 16)Pittsburgh 8)Washington State 9)at Syracuse Penn State (3) at California Stanford at Tennessee (5) at Oregon State (15) at Washington	21 20 21 39 17 42 45 6	
<b>1968</b> 9/21 9/28 10/5 10/12 10/19 10/26 11/2 11/9	**************************************	Rar 3 Conf 63 ( 31 ( 7 ( 6 15 20 18 21 0 16	hked 10th by UPI ference* 16)Pittsburgh 8)Washington State 9)at Syracuse Penn State (3) at California Stanford at Tennessee (5) at Oregon State (15) at Washington USC (1)	21 20 21 39 17 42 45 6 28	
1968 9/21 9/28 10/5 10/12 10/19 10/26 11/2 11/9 11/16	**************************************	Rar Conf 63 ( 31 ( 7 ( 6 15 20 18 21 0 16 197	hked 10th by UPI ference* <b>PROTHRO</b> 16)Pittsburgh 8)Washington State 9)at Syracuse Penn State (3) at California Stanford at Tennessee (5) at Oregon State (15) at Washington	21 20 21 39 17 42 45 6	
1968 9/21 9/28 10/5 10/12 10/19 10/26 11/2 11/9 11/16	W W L L L W L L L W	Rar 3 Cont 3 Cont 63 ( 31 ( 6 ( 15 20 18 21 0 16 197 (-3, -3, -3, -3, -3, -3, -3, -3, -3, -3,	nked 10th by UPI ference* PROTHRO 16)Pittsburgh 8)Washington State 9)at Syracuse Penn State (3) at California Stanford at Cangon State (15) at Washington USC (1) Season totals	21 20 21 39 17 42 45 6 28	
<b>1968</b> 9/21 9/28 10/5 10/12 10/19 10/26 11/2 11/9 11/16 11/23	W W L L L V L L L V	Rar 3 Cont 3 Cont 63 ( 31 ( 6 15 20 18 21 0 16 197 7—3, Tied	hked 10th by UPI ference* PROTHRO 16)Pittsburgh 8)Washington State 9)at Syracuse Penn State (3) at California Stanford at California Stanford at Oregon State (15) at Washington USC (1) Season totals L—7,T—0: Pct300 for 5th in Pacific-8	21 20 21 39 17 42 45 6 28	
<b>1968</b> 9/21 9/28 10/5 10/12 10/19 10/26 11/2 11/9 11/16 11/23	W W L L L V L L V V	Rar 3 Cont 3 Cont 3 Cont 6 3 ( 3 1 ( 7 ( 6 15 20 18 21 0 16 197 '3, Tied	hked 10th by UPI ference* (16)Pittsburgh 8)Washington State 9)at Syracuse Penn State (3) at California Stanford at California Stanford at Oregon State (15) at Washington USC (1) Season totals L—7,T—0;Pct300 for 5th in Pacific-8	21 20 21 39 17 42 45 6 28 246	
<b>1968</b> 9/21 9/28 10/5 10/12 10/19 10/26 11/2 11/9 11/16 11/23 <b>1969</b> 9/13	• • • • • • • • • • • • • • • • • • •	Rar 3 Cont 3	hked 10th by UPI ference* (16)Pittsburgh 8)Washington State 9)at Syracuse Penn State (3) at California Stanford at California At California Stanford at Californi	21 20 21 39 17 42 45 6 28 246	
<b>1968</b> 9/21 9/28 10/5 10/12 10/19 10/26 11/2 11/9 11/16 11/23	W W L L L L W W W W W	Rar 3 Cont 3 Cont 63 ( 7 ( 6 15 20 18 21 0 16 197 (3, Tied 37 ( 42 ( 34 ()	nked 10th by UPI ference* PROTHRO 16)Pittsburgh 8)Washington State 9)at Syracuse Penn State (3) at California Stanford at Tennessee (5) at Oregon State (15) at Washington USC (1) Season totals L—7,T—0; Pct300 for Sth in Pacific-8 PROTHRO 17)Oregon State 17)Pittsburgh	21 20 21 39 17 42 45 6 28 246	
<b>1968</b> 9/21 9/28 10/12 10/19 10/26 11/2 11/9 11/16 11/23 <b>1969</b> 9/13 9/20	W W L L L L W W W W W W W W W	Rar 3 Cont 3 Cont 4	hked 10th by UPI ference* (16)Pittsburgh 8)Washington State 9)at Syracuse Penn State (3) at California Stanford at California Stanford Stanford Stanford Stanford Stanford Stanford Stanford Stanford Stanford Stanford Stanford Stanford Stanford Stanford Stanford Stanford Stanford Stanford Stanford Stanford Stanford Stanford Stanford Stanford Stanford Stanford Stanford Stanford Stanford Stanford Stanford Stanford Stanford Stanford Stanford Stanford Stanford Stanford Stanford Stanford Stanford Stanford Stanford Stanford Stanford Stanford Stanford Stanford Stanford Stanford Stanford Stanford Stanford Stanford Stanford Stanford Stanford Stanford Stanford Stanford Stanford Stanford Stanford Stanford Stanford Stanford Stanford Stanford Stanford Stanford Stanford Stanford Stanford Stanford Stanford Stanford Stanford Stanford Stanford Stanford Stanford Stanford Stanford Stanford Stanford Stanford Stanford Stanford Stanford Stanford Stanford Stanford Stanford Stanford Stanford Stanford Stanford Stanford Stanford Stanford Stanford Stanford Stanford Stanford Stanford Stanford Stanford Stanford Stanford Stanford Stanford Stanford Stanford Stanford Stanford Stanford Stanford Stanford Stanford Stanford Stanford Stanford Stanford Stanford Stanford Stanford St	21 20 21 39 17 42 45 6 28 246 0 8 23 0	
1968 9/21 9/28 10/5 0/12 0/19 10/26 11/2 11/9 11/16 11/23 1969 9/13 9/20 9/27 0/4 0/11	W W L L L L W W W W W W W W W W W W	Rar 3 Conf 3 Conf 6 3 ( 3 1 ( 7 ( 6 15 20 18 21 0 16 197 	nked 10th by UPI ference* PROTHRO 16)Pittsburgh 8)Washington State 9)at Syracuse Penn State (3) at California Stanford at Tennessee (5) at Oregon State (15) at Washington USC (1) Season totals L—7,T—0; Pct300 for 5th in Pacific-8 PROTHRO 17)Oregon State 17)Dirtsburgh 14)at Wisconsin 11)at Northwestern 11)at Washington State	21 20 21 39 17 42 45 6 28 246 28 246 0 8 23 0 14	
1968 9/21 9/28 00/5 00/5 00/12 00/19 00/26 11/2 11/9 11/16 11/23 9/13 9/20 0/13 9/27 00/4 00/11 00/18	W W L L L L L W W W W W W W W W W W W	Rar 3 Conf 63 ( 31 ( 7 ( 6 15 20 18 21 0 16 197 	hked 10th by UPI ference* (PROTHRO 16)Pittsburgh 8)Washington State 9)at Syracuse Penn State (3) at California Stanford at Tennessee (5) at Oregon State (15) at Washington USC (1) Season totals L—7,T—0; Pct300 for 5th in Pacific-8 (PROTHRO 17)Oregon State 17)Oregon State 17)Dregon State 17	21 20 21 39 17 42 45 6 28 246 28 246 0 8 8 23 0 14 0	
1968 9/21 9/28 0/28 0/12 0/19 10/26 11/2 11/2 11/2 11/2 11/2 11/2 11/2 11/2 11/2 11/2 11/2 11/2 11/2 11/2 11/2 11/2 11/2 11/2 11/2 11/2 11/2 11/2 11/2 11/2 11/2 11/2 11/2 11/2 11/2 11/2 11/2 11/2 11/2 11/2 11/2 11/2 11/2 11/2 11/2 11/2 11/2 11/2 11/2 11/2 11/2 11/2 11/2 11/2 11/2 11/2 11/2 11/2 11/2 11/2 11/2 11/2 11/2 11/2 11/2 11/2 11/2 11/2 11/2 11/2 11/2 11/2 11/2 11/2 11/2 11/2 11/2 11/2 11/2 11/2 11/2 11/2 11/2 11/2 11/2 11/2 11/2 11/2 11/2 11/2 11/2 11/2 11/2 11/2 11/2 11/2 11/2 11/2 11/2 11/2 11/2 11/2 11/2 11/2 11/2 11/2 11/2 11/2 11/2 11/2 11/2 11/2 11/2 11/2 11/2 11/2 11/2 11/2 11/2 11/2 11/2 11/2 11/2 11/2 11/2 11/2 11/2 11/2 11/2 11/2 11/2 11/2 11/2 11/2 11/2 11/2 11/2 11/2 11/2 11/2 11/2 11/2 11/2 11/2 11/2 11/2 11/2 11/2 11/2 11/2 11/2 11/2 11/2 11/2 11/2 11/2 11/2 11/2 11/2 11/2 11/2 11/2 11/2 11/2 11/2 11/2 11/2 11/2 11/2 11/2 11/2 11/2 11/2 11/2 11/2 11/2 11/2 11/2 11/2 11/2 11/2 11/2 11/2 11/2 11/2 11/2 11/2 11/2 11/2 11/2 11/2 11/2 11/2 11/2 11/2 11/2 11/2 11/2 11/2 11/2 11/2 11/2 11/2 11/2 11/2 11/2 11/2 11/2 11/2 11/2 11/2 11/2 11/2 11/2 11/2 11/2 11/2 11/2 11/2 11/2 11/2 11/2 11/2 11/2 11/2 11/2 11/2 11/2 11/2 11/2 11/2 11/2 11/2 11/2 11/2 11/2 11/2 11/2 11/2 11/2 11/2 11/2 11/2 11/2 11/2 11/2 11/2 11/2 11/2 11/2 11/2 11/2 11/2 11/2 11/2 1 /2 1 /2 1 /2 1 /2 1 /2 1 /2 1 /2 1 /2 1 /2 1 /2 1 /2 1 /2 1 /2 1 /2 1 /2 1 /2 1 /2 1 /2 1 /2 1 /2 1 /2 1 /2 1 /2 1 /2 1 /2 1 /2 1 /2 1 /2 1 /2 1 /2 1 /2 1 /2 1 /2 1 /2 1 /2 1 /2 1 /2 1 /2 1 /2 1 /2 1 /2 1 /2 1 /2 1 /2 1 /2 1 /2 1 /2 1 /2 1 /2 1 /2 1 /2 1 /2 1 /2 1 /2 1 /2 1 /2 1 /2 1 /2 1 /2 1 /2 /2 1 /2 /2 1 /2 /2 /2 1 /2 /2 /2 /2 /2 /2 /2 /2 /2 /2 /2 /2 /2	TO W U L L U U U U U U U U U U U U U	Rar 3 Conf 63 ( 31 ( 7 ( 6 15 20 18 21 0 16 197 	nked 10th by UPI ference* PROTHRO 16)Pittsburgh 8)Washington State 9)at Syracuse Penn State (3) at California Stanford at Tennessee (5) at Oregon State (15) at Washington USC (1) Season totals L—7,T—0;Pct300 for 5th in Pacific-8 PROTHRO 17)Oregon State 17)Pittsburgh 14)at Wisconsin 11)at Northwestern 11)at Washington State 8)California 6)at Stanford (19)	21 20 21 39 17 42 45 6 28 246 0 8 23 0 14 0 20	
1968 9/21 9/28 00/5 10/12 10/19 10/26 11/2 11/2 11/2 11/2 11/2 11/2 11/2 11/2 11/2 11/2 11/2 11/2 11/2 11/2 11/2 11/2 11/2 11/2 11/2 11/2 11/2 11/2 11/2 11/2 11/2 11/2 11/2 11/2 11/2 11/2 11/2 11/2 11/2 11/2 11/2 11/2 11/2 11/2 11/2 11/2 11/2 11/2 11/2 11/2 11/2 11/2 11/2 11/2 11/2 11/2 11/2 11/2 11/2 11/2 11/2 11/2 11/2 11/2 11/2 11/2 11/2 11/2 11/2 11/2 11/2 11/2 11/2 11/2 11/2 11/2 11/2 11/2 11/2 11/2 11/2 11/2 11/2 11/2 11/2 11/2 11/2 11/2 11/2 11/2 11/2 11/2 11/2 11/2 11/2 11/2 11/2 11/2 11/2 11/2 11/2 11/2 11/2 11/2 11/2 11/2 11/2 11/2 11/2 11/2 11/2 11/2 11/2 11/2 11/2 11/2 11/2 11/2 11/2 11/2 11/2 11/2 11/2 11/2 11/2 11/2 11/2 11/2 11/2 11/2 11/2 11/2 11/2 11/2 11/2 11/2 11/2 11/2 11/2 11/2 11/2 11/2 11/2 11/2 11/2 11/2 11/2 11/2 11/2 11/2 11/2 11/2 11/2 11/2 11/2 11/2 11/2 11/2 11/2 11/2 11/2 11/2 11/2 11/2 11/2 11/2 11/2 11/2 11/2 11/2 11/2 11/2 11/2 11/2 11/2 11/2 11/2 11/2 11/2 11/2 11/2 11/2 11/2 11/2 11/2 11/2 11/2 11/2 11/2 11/2 11/2 11/2 11/2 11/2 11/2 11/2 11/2 11/2 11/2 11/2 11/2 11/2 11/2 11/2 11/2 11/2 11/2 11/2 11/2 11/2 11/2 11/2 11/2 11/2 11/2 11/2 11/2 11/2 11/2 11/2 11/2 11/2 11/2 11/2 11/2 11/2 11/2 11/2 11/2 11/2 11/2 11/2 11/2 11/2 11/2 11/2 11/2 11/2 11/2 11/2 11/2 11/2 11/2 11/2 11/2 11/2 11/2 11/2 11/2 11/2 11/2 11/2 11/2 11/2 11/2 11/2 11/2 11/2 11/2 11/2 11/2 11/2 11/2 11/2 11/2 11/2 11/2 11/2 11/2 11/2 11/2 11/2 11/2 11/2 11/2 11/2 11/2 11/2 11/2 11/2 11/2 11/2 11/2 11/2 11/2 11/2 11/2 11/2 11/2 11/2 11/2 11/2 11/2 11/2 11/2 11/2 11/2 11/2 11/2 11/2 11/2 11/2 11/2 11/2 11/2 11/2 11/2 11/2 11/2 11/2 11/2 11/2 11/2 11/2 11/2 11/2 11/2 11/2 11/2 11/2 11/2 11/2 11/2 11/2 11/2 11/2 11/2 11/2 11/2 11/2 11/2 11/2 11/2 11/2 11/2 11/2 11/2 11/2 11/2 11/	W W L L L L L W W W W W W W W W W W W	Rar 3 Cont 63 ( 31 ( 7 ( 6 15 20 18 21 0 16 197 37 ( 42 ( 34 ( 34 ( 34 ( 32 ( 20 ( 57 ( 57))))))))))))))))))))))))))))))))))))	nked 10th by UPI ference* PROTHRO 16)Pittsburgh 8)Washington State 9)at Syracuse Penn State (3) at California Stanford at Tennessee (5) at Oregon State (15) at Washington USC (1) Season totals L—7,T—0; Pct300 for 5th in Pacific-8 PROTHRO 17)Oregon State 17)Ortegon State 17)Dirtsburgh 14)at Wisconsin 11)at Washington State 8)California 6)at Stanford (19) 9)Washington	21 20 21 39 17 42 45 6 28 246 0 8 23 0 14 0 20 14	
1968 9/21 9/28 0/28 0/12 0/19 10/26 11/2 11/2 11/2 11/2 11/2 11/2 11/2 11/2 11/2 11/2 11/2 11/2 11/2 11/2 11/2 11/2 11/2 11/2 11/2 11/2 11/2 11/2 11/2 11/2 11/2 11/2 11/2 11/2 11/2 11/2 11/2 11/2 11/2 11/2 11/2 11/2 11/2 11/2 11/2 11/2 11/2 11/2 11/2 11/2 11/2 11/2 11/2 11/2 11/2 11/2 11/2 11/2 11/2 11/2 11/2 11/2 11/2 11/2 11/2 11/2 11/2 11/2 11/2 11/2 11/2 11/2 11/2 11/2 11/2 11/2 11/2 11/2 11/2 11/2 11/2 11/2 11/2 11/2 11/2 11/2 11/2 11/2 11/2 11/2 11/2 11/2 11/2 11/2 11/2 11/2 11/2 11/2 11/2 11/2 11/2 11/2 11/2 11/2 11/2 11/2 11/2 11/2 11/2 11/2 11/2 11/2 11/2 11/2 11/2 11/2 11/2 11/2 11/2 11/2 11/2 11/2 11/2 11/2 11/2 11/2 11/2 11/2 11/2 11/2 11/2 11/2 11/2 11/2 11/2 11/2 11/2 11/2 11/2 11/2 11/2 11/2 11/2 11/2 11/2 11/2 11/2 11/2 11/2 11/2 11/2 11/2 11/2 11/2 11/2 11/2 11/2 11/2 11/2 11/2 11/2 11/2 11/2 11/2 11/2 11/2 11/2 11/2 11/2 11/2 11/2 11/2 11/2 11/2 11/2 11/2 11/2 11/2 11/2 11/2 11/2 11/2 11/2 11/2 11/2 11/2 11/2 11/2 11/2 11/2 11/2 11/2 11/2 11/2 11/2 11/2 11/2 11/2 11/2 11/2 11/2 11/2 11/2 11/2 11/2 11/2 11/2 11/2 11/2 11/2 11/2 11/2 11/2 11/2 11/2 11/2 11/2 11/2 11/2 11/2 11/2 11/2 11/2 11/2 11/2 11/2 11/2 11/2 11/2 11/2 11/2 11/2 11/2 11/2 11/2 11/2 11/2 11/2 11/2 11/2 11/2 11/2 11/2 11/2 11/2 11/2 11/2 11/2 11/2 11/2 11/2 11/2 11/2 11/2 11/2 1 /2 1 /2 1 /2 1 /2 1 /2 1 /2 1 /2 1 /2 1 /2 1 /2 1 /2 1 /2 1 /2 1 /2 1 /2 1 /2 1 /2 1 /2 1 /2 1 /2 1 /2 1 /2 1 /2 1 /2 1 /2 1 /2 1 /2 1 /2 1 /2 1 /2 1 /2 1 /2 1 /2 1 /2 1 /2 1 /2 1 /2 1 /2 1 /2 1 /2 1 /2 1 /2 1 /2 1 /2 1 /2 1 /2 1 /2 1 /2 1 /2 1 /2 1 /2 1 /2 1 /2 1 /2 1 /2 1 /2 1 /2 1 /2 1 /2 1 /2 /2 1 /2 /2 1 /2 /2 /2 1 /2 /2 /2 /2 /2 /2 /2 /2 /2 /2 /2 /2 /2	• • • • • • • • • • • • • • • • • • •	Rar 3 Conf 63 ( 31 ( 7 ( 6 15 20 18 21 0 16 197 73, Tied 977 ( 37 ( 37 ( 42 ( 34 ( 34 ( 32 ( 57 ( 15 ( 197)) 7-3, 197 7-3, 197 7-3, 197 7-3, 197 7-3, 197 7-3, 197 7-3, 197 7-3, 197 7-3, 197 7-3, 197 7-3, 197 7-3, 197 7-3, 197 7-3, 197 7-3, 197 7-3, 197 7-3, 197 7-3, 197 7-3, 197 7-3, 197 7-3, 197 7-3, 197 7-3, 197 7-3, 197 7-3, 197 7-3, 197 7-3, 197 7-3, 197 7-3, 197 7-3, 197 7-3, 197 7-3, 197 7-3, 197 7-3, 197 7-3, 197 7-3, 197 7-3, 197 7-3, 197 7-3, 197 197 197 197 197 197 197 197	nked 10th by UPI ference* PROTHRO 16)Pittsburgh 8)Washington State 9)at Syracuse Penn State (3) at California Stanford at Tennessee (5) at Oregon State (15) at Washington USC (1) Season totals L—7,T—0;Pct300 for 5th in Pacific-8 PROTHRO 17)Oregon State 17)Pittsburgh 14)at Wisconsin 11)at Northwestern 11)at Washington State 8)California 6)at Stanford (19)	21 20 21 39 17 42 45 6 28 246 0 8 23 0 14 0 20	
1968 9/21 9/28 0/5 0/12 0/19 1/12 1/2 1/2 1/2 1/2 1/2 1/2 1/	V W L L L W L L L W W W W W W W W W W W	Rar 3 Conf 63 ( 31 ( 6 ( 15 20 18 21 0 16 197 	nked 10th by UPI ference* PROTHRO 16)Pittsburgh 8)Washington State 9)at Syracuse Penn State (3) at California Stanford at Tennessee (5) at Oregon State (15) at Washington USC (1) Season totals L—7,T—0; Pct300 for 5th in Pacific-8 PROTHRO 17)Oregon State 17)Pittsburgh 14)at Wisconsin 11)at Northwestern 11)at Worthwestern 11)at Washington State 8)California 6)at Stanford (19) 9)Washington 7)at Oregon 6)at USC (5) Season totals	21 20 21 39 17 42 45 6 28 246 28 246 0 8 23 0 14 0 20 14 10	
1968 9/21 9/28 0/5 0/12 0/19 1/12 1/2 1/2 1/2 1/2 1/2 1/2 1/		Rar 3 Conf 63 ( 31 ( 63 ( 7 ( 6 15 20 18 21 0 18 21 0 16 197 '3, Tied 97 '3, 7 ( 33 ( 21 0 18 21 0 18 21 0 18 21 0 18 21 0 18 21 0 18 21 0 18 21 0 18 21 0 18 21 0 18 21 0 18 21 0 18 21 0 18 21 0 18 21 0 18 21 0 18 21 0 18 21 0 18 21 0 18 21 0 18 21 0 18 21 0 18 21 0 18 21 0 18 21 0 18 21 0 18 21 0 18 21 0 18 21 0 18 21 0 17 ( 18 20 0 18 21 0 18 21 0 18 21 0 18 21 0 17 ( 13 20 0 18 21 0 20 18 21 0 20 18 21 0 20 18 21 0 20 17 20 18 21 20 18 21 20 197 20 20 18 21 20 197 20 20 20 20 20 20 20 20 20 20	nked 10th by UPI ference* PROTHRO 16)Pittsburgh 8)Washington State 9)at Syracuse Penn State (3) at California Stanford at Tennessee (5) at Oregon State (15) at Washington USC (1) Season totals L—7,T—0: Pct300 for 5th in Pacific-8 PROTHRO 17)Oregon State 17)Oregon State 17)Pittsburgh 14)at Wisconsin 11)at Northwestern 11)at Northwestern 11)at Washington State 8)California 6)at Stanford (19) 9)Washington 7)at Oregon 6)at USC (5) Season totals L—1,T—1; Pct850	21 20 21 39 17 42 45 6 28 246 28 246 0 8 23 0 14 0 20 14 10 14	
1968 9/21 9/28 0/5 0/12 0/19 1/12 1/2 1/2 1/2 1/2 1/2 1/2 1/		Rar 8 Conf 63 ( 31 ( 6 15 20 18 21 0 16 197 '3, Tied 97 ( 37 ( 6 15 20 18 21 0 16 197 '3, Tied 97 ( 34 ( 6 15 20 0 18 21 0 18 21 0 18 21 0 18 21 0 18 21 0 18 21 0 18 21 0 18 21 0 18 21 0 18 21 0 18 21 0 18 21 0 18 21 0 18 21 0 18 21 0 18 21 0 18 21 0 18 21 0 18 21 0 18 21 0 18 21 0 18 21 0 18 21 0 18 21 0 18 21 0 18 21 0 18 21 0 18 21 0 18 21 0 18 21 0 18 21 0 18 21 0 18 21 0 18 21 0 18 21 0 18 21 0 197 ( 13 20 197 17 ( 13 20 10 20 18 21 20 197 20 20 197 20 20 20 20 20 20 20 20 20 20	hked 10th by UPI ference* PROTHRO 16)Pittsburgh 8)Washington State 9)at Syracuse Penn State (3) at California Stanford at Tennessee (5) at Oregon State (15) at Washington USC (1) Season totals L—7,T—0; Pct300 for 5th in Pacific-8 PROTHRO 17)Oregon State 17)Oregon State 17)Oregon State 17)Oregon State 17)Oregon State 17)Dregon State 17)Dregon State 17)A Voregon State 11)at Washington State 8)California 6)at Stanford (19) 9)Washington 7)at Oregon 6)at USC (5) Season totals L—1,T—1; Pct850 for 2nd in Pacific-8	21 20 21 39 17 42 45 6 28 246 28 246 0 8 23 0 14 0 20 14 10 14	
1968 9/21 9/28 0/5 0/12 0/19 1/12 1/2 1/2 1/2 1/2 1/2 1/2 1/		Rar 8 Conf 63 ( 31 ( 6 15 20 18 21 0 16 197 '3, Tied 97 ( 37 ( 6 15 20 18 21 0 16 197 '3, Tied 97 ( 34 ( 6 15 20 0 18 21 0 18 21 0 18 21 0 18 21 0 18 21 0 18 21 0 18 21 0 18 21 0 18 21 0 18 21 0 18 21 0 18 21 0 18 21 0 18 21 0 18 21 0 18 21 0 18 21 0 18 21 0 18 21 0 18 21 0 18 21 0 18 21 0 18 21 0 18 21 0 18 21 0 18 21 0 18 21 0 18 21 0 18 21 0 18 21 0 18 21 0 18 21 0 18 21 0 18 21 0 18 21 0 18 21 0 197 ( 13 20 197 17 ( 13 20 10 20 18 21 20 197 20 20 197 20 20 20 20 20 20 20 20 20 20	nked 10th by UPI ference* PROTHRO 16)Pittsburgh 8)Washington State 9)at Syracuse Penn State (3) at California Stanford at Tennessee (5) at Oregon State (15) at Washington USC (1) Season totals L—7,T—0: Pct300 for 5th in Pacific-8 PROTHRO 17)Oregon State 17)Oregon State 17)Pittsburgh 14)at Wisconsin 11)at Northwestern 11)at Northwestern 11)at Washington State 8)California 6)at Stanford (19) 9)Washington 7)at Oregon 6)at USC (5) Season totals L—1,T—1; Pct850	21 20 21 39 17 42 45 6 28 246 28 246 0 8 23 0 14 0 20 14 10 14	
1968 721 728 728 728 728 728 728 728 729 729 720 720 727 720 727 720 727 720 727 720 727 720 727 720 727 720 727 720 727 720 721 720 720 720 720 720 720 720 720	V W L L L L L L L V W W W W W W W W R anl	Rar 3 Cont 63 ( 31 ( 7 ( 6 15 20 18 21 0 16 197 	hked 10th by UPI ference* PROTHRO 16)Pittsburgh 8)Washington State 9)at Syracuse Penn State (3) at California Stanford at Tennessee (5) at Oregon State (15) at Washington USC (1) Season totals L—7,T—0; Pct300 for 5th in Pacific-8 PROTHRO 17)Oregon State 17)Oregon State 17)Oregon State 17)Oregon State 17)Oregon State 17)Dregon State 17)Dregon State 17)A Voregon State 11)at Washington State 8)California 6)at Stanford (19) 9)Washington 7)at Oregon 6)at USC (5) Season totals L—1,T—1; Pct850 for 2nd in Pacific-8	21 20 21 39 17 42 45 6 28 246 28 246 0 8 23 0 14 0 20 14 10 14	
1968 9/21 9/28 10/5 10/12 10/19 10/26 11/2 11/2 11/2 11/2 11/2 11/2 11/2 11/2 11/2 11/2 11/2 11/2 11/2 11/2 11/2 11/2 11/2 11/2 11/2 11/2 11/2 11/2 11/2 11/2 11/2 11/2 11/2 11/2 11/2 11/2 11/2 11/2 11/2 11/2 11/2 11/2 11/2 11/2 11/2 11/2 11/2 11/2 11/2 11/2 11/2 11/2 11/2 11/2 11/2 11/2 11/2 11/2 11/2 11/2 11/2 11/2 11/2 11/2 11/2 11/2 11/2 11/2 11/2 11/2 11/2 11/2 11/2 11/2 11/2 11/2 11/2 11/2 11/2 11/2 11/2 11/2 11/2 11/2 11/2 11/2 11/2 11/2 11/2 11/2 11/2 11/2 11/2 11/2 11/2 11/2 11/2 11/2 11/2 11/2 11/2 11/2 11/2 11/2 11/2 11/2 11/2 11/2 11/2 11/2 11/2 11/2 11/2 11/2 11/2 11/2 11/2 11/2 11/2 11/2 11/2 11/2 11/2 11/2 11/2 11/2 11/2 11/2 11/2 11/2 11/2 11/2 11/2 11/2 11/2 11/2 11/2 11/2 11/2 11/2 11/2 11/2 11/2 11/2 11/2 11/2 11/2 11/2 11/2 11/2 11/2 11/2 11/2 11/2 11/2 11/2 11/2 11/2 11/2 11/2 11/2 11/2 11/2 11/2 11/2 11/2 11/2 11/2 11/2 11/2 11/2 11/2 11/2 11/2 11/2 11/2 11/2 11/2 11/2 11/2 11/2 11/2 11/2 11/2 11/2 11/2 11/2 11/2 11/2 11/2 11/2 11/2 11/2 11/2 11/2 11/2 11/2 11/2 11/2 11/2 11/2 11/2 11/2 11/2 11/2 11/2 11/2 11/2 11/2 11/2 11/2 11/2 11/2 11/2 11/2 11/2 11/2 11/2 11/2 11/2 11/2 11/2 11/2 11/2 11/2 11/2 11/2 11/2 11/2 11/2 11/2 11/2 11/2 11/2 11/2 11/2 11/2 11/2 11/2 11/2 11/2 11/2 11/2 11/2 11/2 11/2 11/2 11/2 11/2 11/2 11/2 11/2 11/2 11/2 11/2 11/2 11/2 11/2 11/2 11/2 11/2 11/2 11/2 11/2 11/2 11/2 11/2 11/2 11/2 11/2 11/2 11/2 11/2 11/2 11/2 11/2 11/2 11/2 11/2 11/2 11/2 11/2 11/2 11/2 11/2 11/2 11/2 11/2 11/2 11/2 11/2 11/2 11/2 11/2 11/2 11/2 11/2 11/2 11/2 11/2 11/2 11/2 11/2 11/2 11/2 11/2 11/2 11/2 11/2 11/2 11/2 11/2 11/2 11/2 11/2 11/2 11/2 11/2 11/2 11/2 11/2 11/2 11/2 11/2 11/2 11/2 11/2 11/2 11/2 11/2 11/2 11/2 11/2 11/2 11/2 11/2 11/2 11/2 11/2 11/	TO WWLLWLLWLLWWWWWWWWWWWWWWWWWWWWWWWWWWW	Rar 3 Cond 63 ( 7 ( 6 15 20 16 197 (-3, Tied 137 ( 42 ( 336 ( 57 ( 13 ( 13 ( 12 ( 32 ( 13 ( 13 ( 13 ( 13 ( 13 ( 14 ( 15 ( 15 ( 15 ( 15 ( 16	hked 10th by UPI ference* PROTHRO 16)Pittsburgh 8)Washington State 9)at Syracuse Penn State (3) at California Stanford at Tennessee (5) at Oregon State (15) at Washington USC (1) Season totals L—7,T—0; Pct300 for 5th in Pacific-8 PROTHRO 17)Oregon State 17)Pittsburgh 14)at Wisconsin 11)at Northwestern 11)at Northwestern 11)at Worthwestern 11)at Northwestern 11)at Northwestern 10; Season totals L—1,T—1; Pct850 for 2nd in Pacific-8 0th by UPI, 13th by AP PROTHRO 18)at Oregon State	21 20 21 39 17 42 45 6 28 246 0 8 23 0 14 10 20 14 103	
1968 9721 9728 9721 9728 9757 9757 9757 9757 9757 9757 9757 9757 9757 9757 9757 9757 9757 9757 9757 9757 9757 9757 9757 9757 9757 9757 9757 9757 9757 9757 9757 9757 9757 9757 9757 9757 9757 9757 9757 9757 9757 9757 9757 9757 9757 9757 9757 9757 9757 9757 9757 9757 9757 9757 9757 9757 9757 9757 9757 9757 9757 9757 9757 9757 9757 9757 9757 9757 9757 9757 9757 9757 9757 9757 9757 9757 9757 9757 9757 9757 9757 9757 9757 9757 9757 9757 9757 9757 9757 9757 9757 9757 9757 9757 9757 9757 9757 9757 9757 9757 9757 9757 9757 9757 9757 9757 9757 9757 9757 9757 9757 9757 9757 9757 9757 9757 9757 9757 9757 9757 9757 9757 9757 9757 9757 9757 9757 9757 9757 9757 9757 9757 9757 9757 9757 9757 9757 9757 9757 9757 9757 9757 9757 9757 9757 9757 9757 9757 9757 9757 9757 9757 9757 9757 9757 9757 9757 9757 9757 9757 9757 9757 9757 9757 9757 9757 9757 9757 9757 9757 9757 9757 9757 9757 9757 9757 9757 9757 9757 9757 9757 9757 9757 9757 9757 9757 9757 9757 9757 9757 9757 9757 9757 9757 9757 9757 9757 9757 9757 9757 9757 9757 9757 9757 9757 9757 9757 9757 9757 9757 9757 9757 9757 9757 9757 9757 9757 9757 9757 9757 9757 9757 9757 9757 9757 9757 9757 9757 9757 9757 9757 9757 9757 9757 9757 9757 9757 9757 9757 9757 9757 9757 9757 9757 9757 9757 9757 9757 9757 9757 9757 9757 9757 9757 9757 9757 9757 9757 9757 9757 9757 9757 9757 9757 9757 9757 9757 9757 9757 9757 9757 9757 9757 9757 9757 9757 9757 9757 9757 9757 9757 9757 9757 9757 9757 9757 9757 9757 9757 9757 9757 9757 9757 9757 9757 9757 9757 9757 9757 9757 9757 9757 9757 9757 9757 9757 9757 9757 9757 9757 9757 9757 9757 9757 9757 9757 9757 9757 9757 9757 9757 9757 9757 9757 9757 9757 9757 9757 9757 97577 9757 9757 9757 9757 9757 9757 9757 9757 9757 9757	V W L L L L L L V W W W V V V V R and	Rar 3 Cont 63 ( 31 ( 63 ( 15 20 16 197 	nked 10th by UPI ference* PROTHRO 16)Pittsburgh 8)Washington State 9)at Syracuse Penn State (3) at California Stanford at Tennessee (5) at Oregon State (15) at Washington USC (1) Season totals L—7,T—0; Pct300 for 5th in Pacific-8 <b>PROTHRO</b> 11)at Wisconsin 11)at Wisconsin 11)at Wisconsin 11)at Worthwestern 11)at Wisconsin 11)at Worthwestern 11)at Washington State 8)California 6)at Stanford (19) 9)Washington 7)at Oregon 6)at USC (5) Season totals L—1,T—1; Pct850 for 2nd in Pacific-8 Oth by UPI, 13th by AP <b>PROTHRO</b> 18)at Oregon State 16)at Pittsburgh	21 20 21 39 17 42 45 6 28 246 0 8 23 0 14 0 20 14 10 10 3	
1968 721 728 728 728 728 728 728 728 728	Ranl	Rar 3 Cont 4	nked 10th by UPI ference* PROTHRO 16)Pittsburgh 8)Washington State 9)at Syracuse Penn State (3) at California Stanford at Tennessee (5) at Washington USC (1) Season totals L—7.T—0: Pct300 for 5th in Pacific-8 PROTHRO 17)Oregon State 17)Oregon State 17)Pittsburgh 14)at Wisconsin 11)at Vashington State 8)California 6)at Stanford (19) 9)Washington Tato Cegon 6)at USC (5) Season totals L—1,T—1; Pct850 for 2nd in Pacific-8 Oth by UPI, 13th by AP PROTHRO 18)at Oregon State 16)at Pittsburgh 15)Northwestern	21 20 21 39 17 42 45 6 28 246 0 8 23 0 4 4 0 20 14 10 14 10 14 10 14 10 5 7	
19683 9/21 9/28 00/5 00/12 00/19 00/26 11/2 11/9 11/16 11/23 9/20 9/13 9/20 9/27 10/4 10/11 00/18 10/25 11/1 11/15 11/22 1970 09/12 9/12 9/12 9/26 00/3	V V L L V L L V V L L V V V V V V V V V	Rar 3 Cond 3 Cond 3 Cond 3 Cond 5 Cond 1	nked 10th by UPI ference* PROTHRO 16)Pittsburgh 8)Washington State 9)at Syracuse Penn State (3) at California Stanford at Tennessee (5) at Oregon State (15) at Washington USC (1) Season totals L—7,T—0; Pct300 for 5th in Pacific-8 PROTHRO 17)Oregon State 17)Pittsburgh 14)at Wisconsin 11)at Northwestern 11)at Northwestern 13)at Texafic-8 Season totals L—1,T—1; Pct850 for 2nd in Pacific-8 Season totals L—1,T—1; Pct850 for 2nd in Pacific-8 Oth by UPI, 13th by AP PROTHRO 18)at Oregon State 16)at Pittsburgh 15)Northwestern 13)at Texas (2)	21 20 21 39 17 42 45 6 28 246 0 8 23 0 14 10 20 14 103 9 15 7 20	
1968 9721 9728 10/5 10/12 10/19 10/26 11/2 11/9 11/2 11/2 11/9 11/2 11/2 11/2 11/2 11/2 11/2 11/2 11/2 11/2 11/2 11/2 11/2 11/2 11/2 11/2 11/2 11/2 11/2 11/2 11/2 11/2 11/2 11/2 11/2 11/2 11/2 11/2 11/2 11/2 11/2 11/2 11/2 11/2 11/2 11/2 11/2 11/2 11/2 11/2 11/2 11/2 11/2 11/2 11/2 11/2 11/2 11/2 11/2 11/2 11/2 11/2 11/2 11/2 11/2 11/2 11/2 11/2 11/2 11/2 11/2 11/2 11/2 11/2 11/2 11/2 11/2 11/2 11/2 11/2 11/2 11/2 11/2 11/2 11/2 11/2 11/2 11/2 11/2 11/2 11/2 11/2 11/2 11/2 11/2 11/2 11/2 11/2 11/2 11/2 11/2 11/2 11/2 11/2 11/2 11/2 11/2 11/2 11/2 11/2 11/2 11/2 11/2 11/2 11/2 11/2 11/2 11/2 11/2 11/2 11/2 11/2 11/2 11/2 11/2 11/2 11/2 11/2 11/2 11/1 11/1 11/1 11/1 11/1 11/1 11/1 11/1 11/1 11/1 11/1 11/2 11/1 11/1 11/1 11/1 11/1 11/1 11/1 11/1 11/2 11/2 11/1 11/1 11/1 11/1 11/1 11/2 11/1 11/1 11/1 11/1 11/1 11/1 11/1 11/1 11/1 11/1 11/1 11/1 11/1 11/1 11/1 11/1 11/1 11/1 11/1 11/1 11/1 11/1 11/1 11/1 11/1 11/1 11/1 11/1 11/1 11/1 11/1 11/1 11/1 11/1 11/1 11/1 11/1 11/1 11/1 11/1 11/1 11/1 11/1 11/1 11/1 11/1 11/1 11/1 11/1 11/1 11/1 11/1 11/1 11/1 11/1 11/1 11/1 11/1 11/1 11/1 11/1 11/1 11/1 11/1 11/1 11/1 11/1 11/1 11/1 11/1 11/1 11/1 11/1 11/1 11/1 11/1 11/1 11/1 11/1 11/1 11/1 11/1 11/1 11/1 11/1 11/1 11/1 11/1 11/1 11/1 11/1 11/1 11/1 11/1 11/1 11/1 11/1 11/1 11/1 11/1 11/1 11/1 11/1 11/1 11/1 11/1 11/1 11/1 11/1 11/1 11/1 11/1 11/1 11/1 11/1 11/1 11/1 11/1 11/1 11/1 11/1 11/1 11/1 11/1 11/1 11/1 11/1 11/1 11/1 11/1 11/1 11/1 11/1 11/1 11/1 11/1 11/1 11/1 11/1 11/1 11/1 11/1 11/1 11/1 11/1 11/1 11/1 11/1 11/1 11/1 11/1 11/1 11/1 11/1 11/1 11/1 11/1 11/1 11/1 11/1 11/1 11/1 11/1 11/1 11/1 11/1 11/1 11/1 11/1 11/1 11/1 11/1 11/1 11/1 11/1 11/1 11/1 11/1 11/1 11/1 11/1 11/1 11/	Ranl	Rar 3 Cond 63 ( 7 ( 6 15 20 15 20 15 20 15 20 15 20 15 20 15 20 15 20 15 20 15 20 15 20 15 20 15 20 15 20 15 20 15 20 15 20 15 20 15 20 15 20 15 20 15 20 16 37 ( 37 ( 6 15 20 16 37 ( 6 15 20 16 37 ( 6 15 20 197 7 	hked 10th by UPI ference* PROTHRO 16)Pittsburgh 8)Washington State 9)at Syracuse Penn State (3) at California Stanford at Tennessee (5) at Oregon State (15) at Washington USC (1) Season totals L—7,T—0; Pct300 for 5th in Pacific-8 <b>PROTHRO</b> 17)Oregon State 17)Oregon State 17)Oregon State 17)Drtsburgh 1)at Wosconsin 11)at Washington 7)at Oregon 6)at USC (5) Season totals L—1,T—1; Pct850 for Jad in Pacific-8 Oth by UPI, 13th by AP <b>PROTHRO</b> 18)at Oregon State 15)Northwestern 13)at Texas (2) 15)Oregon	21 20 21 39 17 42 45 6 28 246 0 8 23 0 4 4 0 20 14 10 14 10 14 10 14 10 5 7	
19683 9/21 9/28 00/5 00/12 00/19 00/26 11/2 11/9 11/16 11/23 9/20 9/13 9/20 9/27 10/4 10/11 00/18 10/25 11/1 11/15 11/22 1970 09/12 9/12 9/12 9/26 00/3	Rani	Rar 3 Conl 3 Conl 3 Conl 3 Conl 3 Conl 4 Conl 7 Conl 4 Conl 7 Conl 4 Conl 7 Conl 4 Conl 7 Conl 4 Conl 7	hked 10th by UPI ference* PROTHRO 16)Pittsburgh 8)Washington State 9)at Syracuse Penn State (3) at California Stanford at Tennessee (5) at Vashington USC (1) Season totals L—7,T—0; Pct300 for 5th in Pacific-8 PROTHRO 17)Oregon State 17)Pittsburgh 14)at Wisconsin 11)at Northwestern 11)at Northwestern 11)at Northwestern 11)at Northwestern 11)at Northwestern 13)at Texifor-8 0th by UPI, 13th by AP PROTHRO 18)at Oregon State 16)at Toregon 15)Northwestern 13)at Texas (2) 15)Oregon 19)at California 16)Stanford (8)	21 20 21 39 17 42 45 6 28 246 0 8 23 0 14 0 20 14 10 14 10 3 9 15 7 2 24	
19683 9/21 9/28 10/5 10/12 10/19 10/26 11/2 11/9 11/2 11/9 11/2 11/2 11/2 11/2 11/2 11/2 11/2 11/2 11/2 11/2 11/2 11/2 11/2 11/2 11/2 11/2 11/2 11/2 11/2 11/2 11/2 11/2 11/2 11/2 11/2 11/2 11/2 11/2 11/2 11/2 11/2 11/2 11/2 11/2 11/2 11/2 11/2 11/2 11/2 11/2 11/2 11/2 11/2 11/2 11/2 11/2 11/2 11/2 11/2 11/2 11/2 11/2 11/2 11/2 11/2 11/2 11/2 11/2 11/2 11/2 11/2 11/2 11/2 11/2 11/2 11/2 11/2 11/2 11/2 11/2 11/2 11/2 11/2 11/2 11/2 11/2 11/2 11/2 11/2 11/2 11/2 11/2 11/2 11/2 11/2 11/2 11/2 11/2 11/2 11/2 11/2 11/2 11/2 11/2 11/2 11/2 11/2 11/2 11/2 11/2 11/2 11/2 11/2 11/2 11/2 11/2 11/2 11/2 11/2 11/2 11/2 11/2 11/2 11/2 11/2 11/2 11/2 11/2 11/2 11/2 11/2 11/2 11/2 11/2 11/2 11/2 11/2 11/2 11/2 11/2 11/2 11/2 11/2 11/2 11/2 11/2 11/2 11/2 10/3 10/24 10/3 10/24 10/3 10/24 10/3 10/24 10/24 10/3 10/24 10/3 10/24 10/3 10/24 10/3 10/24 10/3 10/3 10/3 10/3 10/3 10/3 10/3 10/3 10/3 10/3 10/3 10/3 10/3 10/3 10/3 10/3 10/3 10/3 10/3 10/3 10/3 10/3 10/3 10/3 10/3 10/3 10/3 10/3 10/3 10/3 10/3 10/3 10/3 10/3 10/3 10/3 10/3 10/3 10/3 10/3 10/3 10/3 10/3 10/3 10/3 10/3 10/3 10/3 10/3 10/3 10/3 10/3 10/3 10/3 10/3 10/3 10/3 10/3 10/3 10/3 10/3 10/3 10/3 10/3 10/3 10/3 10/3 10/3 10/3 10/3 10/3 10/3 10/3 10/3 10/3 10/3 10/3 10/3 10/3 10/3 10/3 10/3 10/3 10/3 10/3 10/3 10/3 10/3 10/3 10/3 10/3 10/3 10/3 10/3 10/3 10/3 10/3 10/3 10/3 10/3 10/3 10/3 10/3 10/3 10/3 10/3 10/3 10/3 10/3 10/3 10/3 10/3 10/3 10/3 10/3 10/3 10/3 10/3 10/3 10/3 10/3 10/3 10/3 10/3 10/3 10/3 10/3 10/3 10/3 10/3 10/3 10/3 10/3 10/3 10/3 10/3 10/3 10/3 10/3 10/3 10/3 10/3 10/3 10/3 10/3 10/3 10/3 10/3 10/3 10/3 10/3 10/3 10/3 10/3 10/3 10/3 10/3 10/3 10/3 10/3 10/3 10/3 10/3 10/3 10/3 10/3 10/3 10/3 10/3 10/3 10/3 10/3 10/3	Rand	Rar 3 Conl 3 Conl 3 Conl 3 Conl 3 Conl 4 Conl 5 Conl 6 Conl 1 Conl 1 Conl 2	hked 10th by UPI ference* PROTHRO 16)Pittsburgh 8)Washington State 9)at Syracuse Penn State (3) at California Stanford at Tennessee (5) at Oregon State (15) at Washington USC (1) Season totals L—7,T—0; Pct300 for 5th in Pacific-8 PROTHRO 1)at Wisconsin 1)at Worthwestern 1)at Worthwestern 1)at Worthwestern 1)at Worthington Stanford (19) 9)Washington 7)at Oregon 6)at USC (5) Season totals L—1,T—1; Pct850 for 2nd in Pacific-8 Oth y UPI, 13th by AP PROTHRO 18)at Oregon State 16)at Pittsburgh 15)Northwestern 13)at Texas (2) 15)Oregon 16)Stanford (8) 19)Washington State	21 20 21 39 17 42 45 6 28 246 246 0 8 23 0 14 0 20 14 10 14 10 3 15 7 20 41 21 9 9 9	
1968 9721 9728 9728 9728 9728 9729 9720 9713 9720 9720 9720 9727 1074 10716 10718 10725 1074 10718 10725 1074 10717 10714 10715 11722 1970 9712 9712 9712 9720 9720 9720 9720 9720 9720 9720 9720 9720 9720 9720 9720 9720 9720 9720 9720 9720 9720 9720 9720 9720 9720 9720 9720 9720 9720 9720 9720 9720 9720 9720 9720 9720 9720 9720 9720 9720 9720 9720 9720 9720 9720 9720 9720 9720 9720 9720 9720 9720 9720 9720 9720 9720 9720 9720 9720 9720 9720 9720 9720 9720 9720 9720 9720 9720 9720 9720 9720 9720 9720 9720 9720 9720 9720 9720 9720 9720 9720 9720 9720 9720 9720 9720 9720 9720 9720 9720 9720 9720 9720 9720 9720 9720 9720 9720 9720 9720 9720 9720 9720 9720 9720 9720 9720 9720 9720 9720 9712 9712 9712 9712 9712 9712 9712 9712 9712 9712 9712 9712 9712 9712 9712 9712 9712 9712 9712 9712 9712 9712 9712 9712 9712 9712 9712 9712 9712 9712 9712 9712 9712 9712 9712 9712 9712 9712 9712 9712 9712 9712 9712 9712 9712 9712 9712 9712 9712 9712 9712 9712 9712 9712 9712 9712 9712 9712 9712 9712 9712 9712 9712 9712 9712 9712 9712 9712 9712 9712 9712 9712 9712 9712 9712 9712 9712 9712 9712 9712 9712 9712 9712 9712 9712 9712 9712 9712 9712 9712 9712 9712 9712 9712 9712 9712 9712 9712 9712 9712 9712 9712 9712 9712 9712 9712 9712 9712 9712 9712 9712 9712 9712 9712 9712 9712 9712 9712 9712 9712 9712 9712 9712 9712 9712 9712 9712 9712 9712 9712 9712 9712 9712 9712 9712 9712 9712 9712 9712 9712 9712 9712 9712 9712 9712 9712 9712 9712 9712 9712 9712 9712 9712 9712 9712 9712 9712 9712 9712 9712 9712 9712 9712 9712 9712 9712 9712 9712 9712 9712 9712 9712 9712 9712 9712 9712 9712 9712 9712 9712 9712 9712 9712 9712 9712 9712 9712 9712 9712 9712 9712 9712 9712 9712 9712 9712 9712 9712 9712 9712 9712 9712 9712 971	Rand	Rar 3 Cond 3 Cond 3 Cond 3 Cond 3 Cond 5	nked 10th by UPI ference* PROTHRO 16)Pittsburgh 8)Washington State 9)at Syracuse Penn State (3) at California Stanford at Tennessee (5) at Washington USC (1) Season totals L—7,T—0; Pct300 for 5th in Pacific-8 <b>PROTHRO</b> 17)Oregon State 17)Oregon State 17)Oregon State 17)Oregon State 17)Oregon State 17)Oregon State 17)Oregon State 17)At Wisconsin 11)at Washington State 8)California 6)at Stanford (19) 9)Washington 7)at Oregon 6)at USC (5) Season totals L—1,T—1; Pct850 for 2nd in Pacific-8 0th by UPI, 13th by AP <b>PROTHRO</b> 18)at Oregon State 15)Oregon 19)at California 16)Stanford (8) 15)Oregon 19)at California 16)Stanford (8) 19)Washington State 17)Washington	21 20 21 39 17 42 45 6 28 246 0 8 23 0 0 8 23 0 14 0 20 14 10 14 10 14 10 3 5 7 20 9 9 61	
19683 9/21 9/28 10/5 10/12 10/19 10/26 11/2 11/9 11/16 11/23 9/20 9/13 9/20 9/27 9/13 9/20 9/27 10/4 10/11 10/15 11/2 11/15 11/22 19/20 0/12 9/12 9/12 9/12 9/12 9/12 9/12 0/13 0/10 0/24 0/3 00/17 0/24 0/3 0/10 0/17 0/24 0/3 0/10 0/17 0/26 0/17 0/26 0/27 0/27 0/27 0/27 0/27 0/27 0/27 0/27	Rand	Rar 3 Conl 3 Conl 3 Conl 3 Conl 3 Conl 4	nked 10th by UPI ference* PROTHRO 16)Pittsburgh 8)Washington State 9)at Syracuse Penn State (3) at California Stanford at Tennessee (5) at Oregon State (15) at Washington USC (1) Season totals L—7,T—0; Pct300 for 5th in Pacific-8 PROTHRO 17)Oregon State 17)Pittsburgh 14)at Wisconsin 11)at Northwestern 11)at Northwestern 11)at Northwestern 11)at Northwestern 11)at Northwestern 11)at Northwestern 11)at Northwestern 11)at Northwestern 13)at Texas (2) 15)Oregon 18)at Oregon State 16)at Liffornia 16)Stanford (8) 19)Washington State 17)at Uraka (2) 15)Oregon 19)at California 16)Stanford (8) 19)Washington State 17)at Washington State	21 20 21 39 17 42 45 6 28 246 0 8 23 0 14 10 20 14 103 9 9 15 7 20 41 20	
1968 9721 9728 9728 9728 9728 9729 9720 9713 9720 9720 9720 9727 1074 10716 10718 10725 1074 10718 10725 1720 1770 1770 1770 1770 1770 1770 1770 1770 1770 1770 1770 1770 1770 1770 1770 1770 1770 1770 1770 1770 1770 1770 1770 1770 1770 1770 1770 1770 1770 1770 1770 1770 1770 1770 1770 1770 1770 1770 1770 1770 1770 1770 1770 1770 1770 1770 1770 1770 1770 1770 1770 1770 1770 1770 1770 1770 1770 1770 1770 1770 1770 1770 1770 1770 1770 1770 1770 1770 1770 1770 1770 1770 1770 1770 1770 1770 1770 1770 1770 1770 1770 1770 1770 1770 1770 1770 1770 1770 1770 1770 1770 1770 1770 1770 1770 1770 1770 1770 1770 1770 1770 1770 1770 1770 1770 1770 1770 1770 1770 1770 1770 1770 1770 1770 1770 1770 1770 1770 1770 1770 1770 1770 1770 1770 1770 1770 1770 1770 1770 1770 1770 1770 1770 1770 1770 1770 1770 1770 1770 1770 1770 1770 1770 1770 1770 1770 1770 1770 1770 1770 1770 1770 1770 1770 1770 1770 1770 1770 1770 1770 1770 1770 1770 1770 1770 1770 1770 1770 1770 1770 1770 1770 1770 1770 1770 1770 1770 1770 1770 1770 1770 1770 1770 1770 1770 1770 1770 1770 1770 1770 1770 1770 1770 1770 1770 1770 1770 1770 1770 1770 1770 1770 1770 1770 1770 1770 1770 1770 1770 1770 1770 1770 1770 1770 1770 1770 1770 1770 1770 1770 1770 1770 1770 1770 1770 1770 1770 1770 1770 1770 1770 1770 1770 1770 1770 1770 1770 1770 1770 1770 1770 1770 1770 1770 1770 1770 1770 1770 1770 1770 1770 1770 1770 1770 1770 1770 1770 1770 1770 1770 1770 1770 1770 1770 1770 1770 1770 1770 1770 1770 1770 1770 1770 1770 1770 1770 1770 1770 1770 1770 1770 1770 1770 1770 1770 1770 1770 1770 1770 1770 1770 1770 1770 1770 1770 1770 1770 1770 1770 1770 1770 1770 1770 1770 1770 1770 1770 1770 1770 1770 1770 1770 1770 1770 1770 1770 1770 1770 1770 1	Rand	Rar 3 Conl 3 Conl 3 Conl 3 Conl 3 Conl 4 Conl 5 Conl 5 Conl 5 Conl 5 Conl 5 Conl 5 Conl 5 Conl 5 Conl 5 Conl 6 Conl 5 Conl 6 Conl 6 Conl 6 Conl 7 ( 6 Conl 6 Conl 7 Conl 6 Conl 7 Conl 6 Conl 6 Conl 7 Co	hked 10th by UPI ference* PROTHRO 16)Pittsburgh 8)Washington State 9)at Syracuse Penn State (3) at California Stanford at Tennessee (5) at Oregon State (15) at Washington USC (1) Season totals L—7,T—0; Pct300 for 5th in Pacific-8 PROTHRO 11)at Northwestern 11)at Northwestern 11)at Northwestern 11)at Vorthwestern 11)at Vorthwestern 11)at Northwestern 11)at Northwestern 11)at Northwestern 11)at Northwestern 11)at Northwestern 12)At Oregon State 16)at Stanford (19) 9)Washington 7at Oregon 6)at USC (5) Season totals L—1,T—1; Pct850 for 2nd in Pacific-8 0th by UPI, 13th by AP PROTHRO 18)at Oregon State 16)Stanford (8) 19)Washington State 16)Stanford (8) 19)Washington State 17)At Washington USC	21 20 21 39 17 42 45 6 28 246 0 8 23 0 14 0 0 14 10 14 10 3 15 7 7 0 41 21 9 9 61 22 8	
19683 9/21 9/28 10/5 10/12 10/19 10/26 11/2 11/9 11/16 11/23 9/20 9/13 9/20 9/27 9/13 9/20 9/27 10/4 10/11 10/15 11/2 11/15 11/22 19/20 0/12 9/12 9/12 9/12 9/12 9/12 9/12 0/13 0/10 0/24 0/3 00/17 0/24 0/3 0/10 0/17 0/24 0/3 0/10 0/17 0/26 0/17 0/26 0/27 0/27 0/27 0/27 0/27 0/27 0/27 0/27		Rar 3 Conl 3 Conl 3 Conl 3 Conl 3 Conl 4	nked 10th by UPI ference* PROTHRO 16)Pittsburgh 8)Washington State 9)at Syracuse Penn State (3) at California Stanford at Tennessee (5) at Oregon State (15) at Washington USC (1) Season totals L—7,T—0; Pct300 for 5th in Pacific-8 PROTHRO 17)Oregon State 17)Pittsburgh 14)at Wisconsin 11)at Northwestern 11)at Northwestern 11)at Northwestern 11)at Northwestern 11)at Northwestern 11)at Northwestern 11)at Northwestern 11)at Northwestern 13)at Texas (2) 15)Oregon 18)at Oregon State 16)at LSG (5) Season totals L—1,T—1; Pct850 for 2nd in Pacific-8 Oth by UPI, 13th by AP PROTHRO 18)at Oregon State 16)at Informia 16)Stanford (8) 19)Washington State 17)at Washington State 17)at Wa	21 20 21 39 17 42 45 6 28 246 0 8 23 0 14 10 20 14 103 9 9 15 7 20 41 20	

\*Joined Athletic Association of Western Universities\*

135

# YEAR-BY-YEAR RECORD (1919-present)

1971	: PEPPER RODGERS	
9/11	L 25 (15) Pittsburgh	29
9/18	L 10 Texas (3)	28
9/25 10/2	L 0 at Michigan (4) L 17 Oregon State	38 34
10/9	W 34 at Washington State	21
10/16	W 28 at Arizona	12
10/23 10/30	L 24 California L 12 Washington	31 23
11/6	L 12 Washington L 9 at Stanford (12)	20
11/20	T 7 at USC (15)	7
	166 Season totals	243
	W—2, L—7, T—1; Pct250 8th in Pacific-8	
	PEPPER RODGERS	
9/9 9/16	W 20 Nebraska (1) W 38 (8)at Pittsburgh	17 28
9/23	W 38 (8)at Pittsburgh L 9 (6)Michigan (12)	26
9/29	W 65 (15)Oregon	20
10/7	W 42 (14)Arizona	31
10/14 10/21	<ul> <li>W 37 (14)at Oregon State</li> <li>W 49 (11)at California</li> </ul>	7
10/21	W 35 (9)Washington State	20
11/4	W 28 (8)Stanford	23
	L 21 (8)at Washington	30
11/18	L 7 (14)USC (1) 351 Season totals	24 239
	W—8, L—3, T—0; Pct727	237
	2nd in Pacific-8	
	Ranked 15th by AP, T-17 by UPI	
1973	: PEPPER RODGERS	
9/8	L 13 (10)at Nebraska (4)	40
9/22	W 55 (18)lowa	18
9/29	W 34 (17)at Michigan State	21
10/6 10/13	<ul> <li>W 66 (16)Utah</li> <li>W 59 (15)at Stanford</li> </ul>	16 13
10/20	W 24 (13)at Washington St.	13
10/27	W 61 (13) California	21
11/3	W 62 (10) Washington	13
11/10 11/17	W 27 (9)at Oregon W 56 (8)Oregon State	7 14
11/17	W 56 (8)Oregon State L 13 (8)at USC (9)	23
	470 Season totals	199
	W—9, L—2, T—0; Pct818	
	2nd in Pacific-8 Ranked 9th by UPI, I 2th by AP	
	DICKVERMEIL	
9/7	T 17 (12) at Tennessee (16)	17
9/21 9/28	L 10 (12)at Iowa W 56 Michigan State	21 14
10/5	W 27 at Utah	14
10/12	T 13 Stanford	13
10/19 10/26	W 17 Washington State W 28 at California (20)	13 3
11/2	L 9 (18)at Washington	31
11/9	W 21 Oregon	0
11/16	W 33 at Oregon State	14
11/23	L 9 USC (8) 240 Season totals	34 174
	W—6, L—3, T—2; Pct636	., .
	Tied for 3rd in Pacific-8	
1975	: DICK VERMEIL	
9/13	W 37 (16) Iowa State	21
9/20	W 34 (12)Tennessee (10)	28
9/27	T 20 (10)at Air Force	20
10/4 10/11	L 20 (13) Ohio State (2) W 31 at Stanford	41 21
10/18	W 37 (18)at Washington State	
10/25	W 28 (19) California	14
/    /8	L 13 (13) Washington W 50 at Oregon	17
11/0	W 31 (19) Oregon State	9
11/28	W 25 (14) at USC	22
1/1	W 23 (11)Ohio State (1)	10
	(Rose Bowl) 349 Season totals	243
	W—9, L—2, T—1; Pct792	243
	Tied for 1st in Pacific-8	
	Ranked 5th by AP, UPI	
1976	TERRY DONAHUE	
9/9	W 28 (17) at Arizona State (3	
9/18	W 37 (5) Arizona	9
9/25	W 40 (5) Air Force T 10 (4) at Ohio State (8)	7 10
10/2 10/9	T 10 (4) at Ohio State (8) W 38 (5) Stanford	20
10/16	W 62 (4) Washington State	3
10/23	W 35 (4) at California	19
10/30	W 30 (3)at Washington	21
/6   / 3	W 46 (3)Oregon W 45 (2)at Oregon State	0
11/20	L 14 (2)USC (3)	24
12/20	L 6 (7)Alabama (16)	36
	(Liberty Bowl) 391 Season totals	173
	391 Season totals W—9, L—2, T—1; Pct792	173
	2nd in Pacific-8	
	Ranked 15th by AP, UPI	
26	121	DTTT

	TERRY DONAHUE		1982:
9/12 9/17	L 13 (11) at Houston (14) W †17 (14)Kansas	17	9/11 9/18
9/24	L 13 (18)at Minnesota	27	9/25
10/1 10/8	W †34 Iowa L 28 at Stanford	16 32	10/2
10/15	W †27 at Washington State	16	10/16
10/22	W †21 California (15) W †20 Washington	19 12	10/23 10/30
11/5	W††21 at Oregon	3	11/6
/ 2   /25	W <sup>++</sup> 48 Oregon State	18 29	11/13
11/25	L 27 (17)at USC 269 Season totals	196	/20  /
	W—7, L—4, T—0; Pct636		
	Tied for 2nd in Pacific-8 †indicates games later forfeited		
	††no contest		
*Became	e Pac-10 Conference*		
1978	TERRY DONAHUE		1983:
9/9	W 10 (12) at Washington (11)	7	9/3 9/17
9/16	W 13 (9) at Tennessee	0	9/24
9/23 9/30	L 24 (8) at Kansas W 17 (18)Minnesota	28 3	10/1
10/7	W 27 (16) Stanford (17)	26	10/15
10/14 10/21	W 45 (14)Washington State W 45 (10)at California	31 0	10/22
10/27	W 24 (10)Arizona	14	10/29 11/5
/4   /	W 23 (9)Oregon L 13 (9)at Oregon State	21 15	11/12
11/18	L 13 (9)at Oregon State L 10 (14)USC (5)	17	/ 9  /2
12/25	T 10 (15)Arkansas (8)	10	
	(Fiesta Bowl) 261 Season totals	172	
	W-8, L-3, T-1; Pct708		
	2nd in Pacific-10 Ranked 12th by UPI, 14th by AP		
1070			1984:
9/8	L 16 Houston (16)	24	9/8 9/15
9/15	W 31 Purdue (5)	21	9/15
9/22 9/29	W 37 (20)at Wisconsin L 13 (17) Ohio State (14)	12 17	9/29
10/6	L 13 (17) Ohio State (14) L 24 at Stanford	27	10/6 10/13
10/13	L 14 at Washington State	17	10/20
10/20 10/27	W 28 California L 14 Washington (20)	27 34	10/27 11/3
11/10	W 31 Arizona State	28	11/10
/ 7   /24	W 35 at Oregon L I4 at USC (4)	0 49	/ 7  /
11/21	257 Season totals	256	1/1
	W—5, L—6, T—0; Pct455 7th in Pacific-10		
9/13	TERRY DONAHUE W 56 Colorado	14	
9/20	W 23 at Purdue	14	1985:
9/27	W 35 (16) Wisconsin	0	9/7
10/4 10/11	W 17 (11) at Ohio State (2) W 35 (5) Stanford (16)	0 21	9/14 9/21
10/25	W 32 (3)at California	9	9/28
/    /8	L 17 (2)at Arizona L 14 (8)Oregon	23 20	10/5 10/12
11/15	W 23 (17)at Arizona State	14	10/12
/22   /30	W 20 (18)USC (12) W 34 (14)Oregon State (Tokyo	17 o) 3	10/26
11/30	306 Season totals	135	/9   / 6
	W—9, L—2, T—0; Pct818 2nd in Pacific-10		11/23
	Ranked 13th by AP, 14th by UPI		1/1
1001	TERRY DONAHUE		
9/12	W 35 (12) at Arizona	18	
9/19	W 31 (9) at Wisconsin (20)	13	
9/26 10/3	L 7 (6)at Iowa W 27 (16) Colorado	20 7	1986:
10/10	L 23 (17) at Stanford	26	9/6
10/17 10/24	T 17 at Washington St.(18) W 34 California	17	9/20
10/31	W 28 at Oregon	П	9/27 10/4
/7   / 4	W 31 Washington (16) W 34 (18) Arizona State (9)	0 24	10/11
11/21	L 21 (15)at USC (10)	22	10/18 10/25
12/31	L 14 (19) Michigan (16)	33	11/1
	(Bluebonnet Bowl) 302 Season totals	197	/8   / 5
	W—7, L—4, T—1; Pct625		11/22
	Tied for 4th in Pacific-10		12/30
*Ist Yea	at home in Rose Bowl*		

**BRUIN FOOTBALL - THEN... NOW... FOREVER** 

TERRY DONAHUE		1987:	TERRY	DONAHUE	
W 41 (18)Long Beach State W 51 (14)at Wisconsin	10 26	9/5 9/12		(3)San Diego State (3)at Nebraska (2)	14 42
W 31 (12) at Michigan (20)	27	9/19	W 17	(13)Fresno State	(
W 34 (9)at Colorado T 24 (8)Arizona	6 24	9/26 10/3	W 34 W 49	(13)Arizona (11)at Stanford	24
W 42 (12)Washington State	17	10/17	W 41	(9)Oregon (16)	10
W 47 (11)at California	31 12	10/24		(8)California (7)at Arizona State	18
W 40 (11)Oregon L 7 (9) at Washington (10)	12	10/31 11/7		(7)at Arizona State (7) at Oregon State	17
W 38 (12)Stanford	35	11/14	W 47	(5)Washington	4
W 20 (11)USC (15) W 24 (5) Michigan (19)	19 14	/2   2/25		(5)at USC (10)Florida	17
(Rose Bowl)	14	12/23		(Aloha Bowl)	
	231		426	Season totals	195
W—10, L—1, T—1; Pct875 Ist in Pacific-10				, L—2, T—0; Pct833 for 1st in Pacific-10	
Ranked 5th by AP, UPI			Ranked	9th by AP, I I th by UPI	
TERRY DONAHUE		1988:	TERRY	DONAHUE	
L 8 (20)at Georgia (15)	19	9/3	W 59	(5) San Diego State	e
T 26 Arizona State L 10 at Nebraska (1)	26 42	9/10 9/17		(5) Nebraska (2)	28
L 10 at Nebraska (1) L 35 Brigham Young	37	10/1		(2) Long Beach State (2)at Washington(16)	17
W 39 at Stanford	21	10/8	W 38	(2)Oregon State	2
W 24 at Washington State W 20 California	14 16	10/15 10/22		(2)at California (1)at Arizona	2
W 27 Washington (11)	24	10/29		(I)Washington State	34
W 24 at Oregon	13	11/5		(6)at Oregon	
L 24 at Arizona W 27 at USC	27 17	/ 2   / 9		(6)Stanford (6)USC (2)	3
W 45 Illinois (4)	9	1/2		(9)Arkansas (8)	3
(Rose Bowl) 309 Season totals	265		392	(Cotton Bowl)	190
309 Season totals 2 W—7, L—4, T—1; Pct625	205			Season totals , L—2, T—0; Pct833	170
Ist in Pacific-10				2nd in Pacific-10	
Ranked 13th by UPI, 17th by AP			Kan	iked 6th by AP, UPI	
TERRY DONAHUE				DONAHUE	2
W 18 (4) at San Diego State W 23 (7) Long Beach State	15 17	9/9 9/16		(6)Tennessee (20) at San Diego State	24 25
L 3 (8)Nebraska (1)	42	9/23	L 23	(24)Michigan (5)	24
W 33 (17) at Colorado L 21 (17)Stanford	16 23	9/30 10/7	W 24 W 33	California (25)Arizona State	6  4
W 27 Washington State	24	10/14		(22)at Arizona	42
W 17 at California W 21 at Arizona State	14	10/21	L 17 L 27	at Oregon State	18
W 21 at Arizona State L 18 Oregon	13 20	10/28 11/4	L 27 L 14	Washington at Stanford	28
W 26 Oregon State	17	11/11	L 20	Oregon	38
W 29 USC (7) W 39 (14)Miami (13)	10 37	11/18	T 10 209	at USC (8) Season totals	10 246
(Fiesta Bowl)				L—7,T—1; Pct318	2 10
275 Season totals 2 W—9, L—3, T—0; Pct750	248		ç	9th in Pacific-10	
Tied for 3rd in Pacific-10		1990:	TERRY	DONAHUE	
Ranked 9th by AP, 10th by UPI		9/8 9/15	L 14 W 32	(19) Oklahoma (23) Stanford	34 31
TERRY DONAHUE		9/22	L 15	at Michigan (7)	38
W 27 (20)at BYU (8)	24	9/29 10/6	W 30	at Washington State	20
T 26 (10)at Tennessee W 34 (12)San Diego State	26 16	10/6	L 21 W 45	Arizona (25) San Diego State	28
L 14 (13)at Washington	21	10/20		at California	38
W 40 Arizona State W 34 at Stanford	17 9	10/27 11/3	W 26 L 24	Oregon State at Oregon (22)	17
W 31 (18)at Washington State	30	11/10	w 25	at Washington (2)	22
W 34 (17)California W 24 (14)at Arizona	7 19	11/17	L 42	USC (19)	45
W 24 (14)at Arizona W 41 (13)Oregon State	0		305 W—5,	Season totals L—6,T—0; Pct455	332
L I3 (8)at USC	17		Tied	for 6th in Pacific-10	
W 45 (13) Iowa (4) (Rose Bowl)	28	1991:	TERRY	DONAHUE	
	214	9/7		(23)Brigham Young (25)	23
W—9, L—2, T—1; Pct792		9/14		(21)at Tennessee (11)	30
Ist in Pacific-10 Ranked 6th by UPI, 7th by AP		9/26 10/5	W 37 L 24	at San Diego State (24)California (18)	12
		10/12	W 54	Arizona	4
L 3 (4)at Oklahoma (1)	38	10/19 10/26	W 44 W 21	at Oregon State at Arizona State	16
W 45 (19)at San Diego State	14	11/2	W 44	(23)Washington State	3
W 41 (16)Long Beach State	23	11/9	L 10	(22)at Stanford	27
L 9 (15)Arizona State (16) W 32 Arizona (11)	16 25	/ 6   /23	W 16 W 24	Oregon (25)at USC	2
W 36 (19)at California	10	12/31	W 6	(22)Illinois	3
W 54 (17)Washington State W 49 (15)at Oregon State	16 0		(H 323	Hancock Bowl) Season totals	190
L 23 (12)Stanford	28		W—9,	L—3,T—0; Pct750	(
T 17 (19)at Washington (10)	17	D.		for 2nd in Pacific-10	۸D
W 45 (18)USC (10) W 31 (15)Brigham Young	25 10	Kar	ikea 18ti	n by USA Today, 19th by J	A۲
(Freedom Bowl)					
385 Season totals 2 W—8, L—3, T—1; Pct708	222				
Tied for 2nd in Pacific-10					
Ranked 14th by AP, UPI					

16 195

6 17

31 3

190 .833

24 25 24

38 10

246

34 31

38 20 28

31 38 17

28 22 45

332

16 3 27

7 21 3

190

# EAR-BY-YEAR RECORD (1919-present)

137

1002	TERRY DONAHUE	
9/12 9/19 9/26 10/3 10/10 10/17 10/24 10/31 11/7 11/14 11/21	W         37 (16)Cal State Fullerton           W         17 (15)at Brigham Young           W         35 (11)San Diego State (21)           L         3 (11)Sat Arizona           L         7 (19)Stanford (11)           L         17 at Washington St. (22)           L         0 Arizona State           L         12 at California           W         26 Oregon State           W         9 at Oregon           W         38 USC (15)	14 10 7 23 19 30 20 48 14 6 37 228
9/4 9/18 9/25 9/30 10/9 10/16 10/23 10/30 11/6 11/13 11/20 1/1	W—8, L—4, T—0; Pct 667 Tied for 1st in Pacific-10	27 14 25 13 14 25 17 17 27 9 21 21 21 230
Ra	nked 17th by USA Today, 18th by A	P
9/3 9/10 9/17 9/24 10/1 10/8 10/15 10/22 10/29 11/12 11/19	W—5, L—6, T—0; Pct 455 Tied for 5th in Pacific-10	23 10 49 21 37 26 23 34 30 23 19 295
9/2 9/9 9/16 9/23 9/30 10/14 10/21 10/28 11/4 11/11 11/18 12/25	W—7, L—5, T—0; Pct583 Tied for 5th in Pacific-10	8 9 38 24 10 28 16 37 38 20 51 300
1996 9/7 9/14 9/28 10/5 10/12 10/19 10/26 11/2 11/16 11/23	BOB TOLEDO         L       20       at Tennessee (2)         W       44       Northeast Louisiana         L       9       at Michigan (6)         W       41       at Oregon         L       34       Arizona State (4)         L       21       at Washington (25)         W       38       at California         L       20       Stanford         W       38       Washington State         L       17       at Arizona         W       48       USC (2ot)         330       Season totals         W-5, L-6, T-0; Pct455       4th in Pacific-10	35 0 38 22 42 41 29 21 14 35 41 318

1997	: BOB TOLEDO		2002
8/30	L 34 at Washington St.	37	9/7
9/6 9/13	L 24 Tennessee (3) W 66 at Texas (11)	30 3	9/14
9/27	W 66 at Texas (11) W 40 (24)Arizona	27	9/21 9/28
10/4	W 66 (22)Houston	10	10/5
10/11	W 39 (18)at Oregon	31	10/12
10/18	W 34 (17)Oregon State W 35 (13)California	10	10/19
10/25	W 35 (13)California W 27 (12)at Stanford	17	10/26
11/15	W 52 (9) Washington (13)	28	11/2
11/22	W 31 (7)at USC	24	11/23
1/1	W 29 (5)Texas A&M (19) (Cotton Bowl)	23	12/7
	477 Season totals	247	ED
	W-10, L-2, T-0; Pct833		12/25
	T-1st in Pacific-10		
۲	anked 5th by USA Today, 5th by	AP	
1998	: BOB TOLEDO		
9/12	W 49 (6)Texas (23)	31	2002
9/19 10/3	W 42 (4)at Houston W 49 (4)Washington State	24 17	2003
10/10	W 52 (3)at Arizona (10)	28	9/6 9/13
10/17	W 41 (2)Oregon (11) (ot)	38	9/20
10/24	W 28 (2)at California	16	9/27
10/31 11/7	W 28 (2)Stanford W 41 (3)at Oregon State	24 34	10/4
11/14	W 36 (3)at Washington	24	10/11 10/18
11/21	W 34 (3)USC	17	10/10
12/5	L 45 (3)at Miami	49	11/1
1/1	L 31 (6)Wisconsin (9)	38	11/8
	(Rose Bowl) 476 Season totals	340	11/15
	W—10, L—2, T—0; Pct833	510	12/30
	Ist in Pacific-10		12/50
F	anked 8th by USA Today, 8th by	AP	
1999	: BOB TOLEDO		
9/4	W 38 (17)Boise State	7	
9/11	L 20 (13)at Ohio State (14)	42	2004
9/18 9/25	W 35 (21)Fresno State L 32 (18)at Stanford	21 42	9/4
10/2	L 27 at Arizona State	28	9/11 9/18
10/9	W 34 Oregon	29	10/2
10/16	L 0 California	17	10/9
10/23 10/30	L 7 at Oregon State L 7 Arizona	55 33	10/16 10/23
11/13	W 23 Washington(23)(ot)	20	10/23
11/20	L 7 at USC	17	11/6
	230 Season totals	311	11/13
	W—4, L—7, T—0; Pct364 9th in Pacific-10		12/4 12/23
	yar in Facilie To		12/23
	BOBTOLEDO	2.4	
9/2 9/9	W 35 Alabama (3) W 24 (16)Fresno State	24 21	
9/16	W 23 (14)Michigan (3)	20	
9/23	L 10 (6)at Oregon	29	2005
9/30	W 38 (15)Arizona State	31	9/3
10/14 10/21	L 38 (13)at California (3ot) L 38 (23)Oregon State (19)	46 44	9/10
10/28	W 27 at Arizona (24)	24	9/17 10/1
11/4	W 37 Stanford	35	10/1
	L 28 at Washington (7)	35	10/15
/ 8  2/29	L 35 USC L 20 Wisconsin	38 21	10/22
, _,	(Sun Zowi)		10/29 11/5
	353 Season totals	368	11/12
	W—6, L—6, T—0; Pct500		12/3
	T-5th in Pacific-10		12/30
200 <u></u>	: BOB TOLEDO		
9/1	W 20 (15)at Alabama (25)	17	
9/8 9/22	W 41 (14)at Kansas W 13 (14)Ohio State (21)	17	
9/22 9/29	W 13 (14)Ohio State (21) W 38 (12)at Oregon State (1	6 9) 7	R
10/13	W 35 (7) Washington (10)	13	2006
10/20	W 56 (4)California	17	9/2
10/27	L 28 (4)at Stanford (20) L 14 (9)at Washington St.(16	38 5) 20	9/9
/3   / 0	L 14 (9)at Washington St.(16 L 20 (17)Oregon (7)	20	9/23
11/17	L 0 (20)at USC	27	9/30 10/7
12/1	W 52 Arizona State	42	10/14
	317 Season totals W—7 L—4,T—0; Pct636	225	10/21
	6th in Pacific-10		10/28
			11/4
			11/18
			12/2
			12/27

002	: BO	втс	DLEDO		2007: KARL DORRELL
7	W	30	Colorado State (19)	19	9/1 W 45 (14)at Stanford 17
4	W	38	at Oklahoma State	24	9/8 W 27 (13)Brigham Young 17
21	L	17	(20)Colorado	31	9/15 L 6 (11)at Utah 44
28 /5	W	43 43	at San Diego State	7 35	9/22 W 44 Washington 31
/12	Ľ	30	at Oregon State Oregon (7)	31	9/29 W 40 at Oregon State 14 10/6 L 6 Notre Dame 20
/19	Ē	12	at California	17	10/20 W 30 California (10) 21
/26	W	28	Stanford	18	10/27 L 7 at Washington State 27
/2	W	34	at Washington	24	II/3 L 27 at Arizona 34
/9	w	37	at Arizona	7	11/10 L 20 Arizona State (9) 24
/23	Ļ	21	(25)USC (7)	52	11/24 W 16 Oregon (9) 0
/7	L	27	Washington State (7)	48	12/1 L 7 at USC (8) 24
ED K	(EZI	RIAI	N, INTERIM COACH		<b>DeWAYNE WALKER, INTERIM COACH</b>
/25	W	27	New Mexico	13	12/22 L 16 Brigham Young (19) 17
		(L: 387	as Vegas Bowl)	326	(Las Vegas Bowl)
			Season totals L—5,T—0; Pct615	320	291 Season totals 290
			4th in Pacific-10		W—6, L—7, T—0; Pct462 T-4th in Pacific-10
002	V A		ORRELL		
	L	14	at Colorado (24)	16	2008: RICK NEUHEISEL 9/1 W 27 Tennessee (ot) (18) 24
, 13	Ŵ	6	Illinois	3	9/I VV 27 Tennessee (ot) (18) 24 9/I3 L 0 at Brigham Young (18) 59
20	L	24	at Oklahoma (I)	59	9/20 L 10 Arizona 31
27	W	20	San Diego State	10	9/27 L 31 Fresno State (25) 36
/4	W	46	Washington (18)	16	10/4 W 28 Washington State 3
/	w	24	at Arizona	21	10/11 L 24 at Oregon 31
/18 /25	Ŵ	23 20	California (ot) Arizona State	20 13	10/18 W 23 Stanford 20 10/25 L 20 at California 41
/1	Ľ	14	at Stanford	21	10/25 L 20 at California 41 11/8 L 6 Oregon State 34
/8	Ē	13	at Washington St.(12)	31	II/I5 W 27 at Washington 7
/15	L	13	Oregon	31	II/28 L 9 at Arizona State 34
/22	L	22	at USC (2)	47	12/6 L 7 USC (5) 28
/30	L Silic	9 0n V	Fresno State alley Football Classic	17	212 Season totals 348
(		248	Season totals	305	W—4, L—8, T—0; Pct333 8th in Pacific-10
		/—6,	L—7,T—0; Pct462		
		T	5th in Pacific-10		2009: RICK NEUHEISEL
004	: KA	RL D	ORRELL		9/5 W 33 San Diego State 14 9/12 W 19 at Tennessee 15
1	L	20	Oklahoma State	31	9/19 W 23 Kansas State 9
11	W	35	at Illinois	17	10/3 L 16 at Stanford 24
8	W	37	at Washington	31	10/10 L 10 Oregon (13) 24
/2	W	33	San Diego State	10	10/17 L 26 California 45
/9 /16	L	37 28	Arizona	17 45	10/24 L 13 at Arizona 27
/23	Ľ	42	at California (8) at Arizona State (21)	48	10/31 L 19 at Oregon State 26 11/7 W 24 Washington 23
/30	Ŵ	21	Stanford	0	II/7 W 24 Washington 23 II/14 W 43 at Washington State 7
/6	L	29	Washington State	31	II/21 W 23 Arizona State I3
/13	W	34	at Oregon	26	11/28 L 7 at USC (24) 28
/4	Ļ	24	USC (I)	29	12/29 W 30 Temple 21
/23	L	21 (L:	Wyoming as Vegas Bowl)	24	<b>(EagleBank Bowl)</b> 286 Season totals 276
		36Ì	Season totals	309	W—7, L—6, T—0; Pct538
	W		L-6,T-0; Pct500		8th in Pacific-10
		1	5th in Pacific-10		2010: RICK NEUHEISEL
	: KA	RL D	ORRELL		9/4 L 22 at Kansas State 31
3		44	at San Diego State	21	9/11 L 0 Stanford (25) 35
10	W	63	Rice	21	9/18 W 31 Houston (23) 13
7 /	w	41 21	Oklahoma (21) (20)Washington	24 17	9/25 W 34 at Texas (7) 12 10/2 W 42 Washington State 28
/8	Ŵ	47	(20)California (10)	40	10/9 L 7 at California 35
/15	W	44	(12)at Wash. State(ot)	41	10/21 L 13 at Oregon (1) 60
/22	W		(8)Oregon State	28	10/30 L 21 Arizona (15) 29
/29	W	30	(8)at Stanford (ot)	27	11/6 W 17 Oregon State 14
/5 /12	L W	14 45	(7)at Arizona (14)Arizona State	52 35	II/18 L 7 at Washington 24 II/26 L 34 at Arizona State 55
/3	Ľ	19	(11)at USC (1)	66	1726 L 34 at Arizona state 33
/30	Ŵ	50	(17)Northwestern	38	242 Season totals 364
			(Sun Bowl)		W-4, L-8, T-0; Pct333
		469 —10	Season totals , L—2, T—0; Pct833	410	9th in Pacific-10
	**		rd in Pacific-10		*Became Pac-12 Conference*
Ra	nked		by USA Today, 16th by	AP	2011: RICK NEUHEISEL
006	: KA	RL D	ORRELL		9/3 L 34 at Houston 38
2	W	31	Utah	10	9/10 W 27 San Jose State 17
9	W	26	Rice	16	9/17 L 20 Texas (24) 49
23	L	19	at Washington	29	9/24 W 27 at Oregon State 19
30	w	31 27	Stanford	0 7	10/1 L 19 at Stanford (6) 45 10/8 W 28 Washington State 25
/7 /14	L	20	Arizona at Oregon (18)	30	10/20 L 12 at Arizona 48
/21	Ľ	17	at Notre Dame (10)	20	10/29 W 31 California 14
/28	Ē	15	Washington St.	37	11/5 W 29 Arizona State (20) 28
/4	L	24	at California (10)	38	11/12 L 6 at Utah 31
/	W	25	Oregon State	7	11/19 W 45 Colorado 6 11/26 L 0 at USC (10) 50
/18 /2	W	24 13	at Arizona State USC (2)	12 9	1/26 L 0 at USC (10) 50   2/2 L 3   at Oregon (8) 49
/27	Ľ	27	Florida State	44	(Pac-12 Championship Game)
		(E	merald Bowl)		
		299	Season totals	259	MIKE JOHNSON, INTERIM COACH 12/31 L 14 Illinois 20
	vv		L—6,T—0; Pct538 th in Pacific-10		(Kraft Fight Hunger Bowl)
					323 Season totals 439

c-12 Conference*							
IC	K N	EUHEISEL					
	34	at Houston	38				
v	27	San Jose State	17				
	20	Texas (24)	49				
٧	20 27	at Oregon State	19				
	19	at Stanford (6)	45				
	19 28		25				
	12	at Arizona California	48				
			14				
	29	Arizona State (20)	28				
v	6	at Utah	31				
٧	45	Colorado	6				
	0	at USC (10)	50				
_	31		49				
(F	Pac-l	2 Championship Ga	me)				
)ŀ		ON, INTERIM COAC					
_	14		20				
		Fight Hunger Bowl					
		Season totals	439				
	W—6, L—8, T—0; Pct429						
	rac-I	2 South Champion					

(Number following UCLA score and opponent name is AP ranking unless noted)

# ALL-TIME COACHING HISTORY (1919-2011)

	FRED W. COZENS	147	,	т	PF	PA	Det	
1919	Wayne Banning	<b>W</b> 2	L 6	Т 0	52	193	Pct .250	
1717	traffic barning	-	Ũ	Ŭ	51	175	.200	
	HARRYTROTTER	w	L	т	PF	PA	Pct	
1920	Burnett Haralson	0	5	0	21	224	.000	
1921	Eddie Rossell	0	5	0	14	214	.000	
1922	Loran Peak	2	3	-	83	62	.417	
	Totals	2	13	I	118	500	.156	
		147	,	Ŧ	05	DA	D-1	
1923	JAMES CLINE Walter Westcott	<b>W</b> 2	L 5	Т 0	<b>PF</b> 54	<b>PA</b> 132	<b>Pct</b> .286	
1924	Cecil Hollingsworth	Ó	5	3	40	109	.188	
	Totals	2	10	3	94	241	.233	
	WILLIAM H. SPAULDING	W	L	т	PF	PA	Pct	
1925	Earle Gardner	5	3		91	130	.611	
1926 1927	Charles Hastings Scribner Birlenbach	5 6	3 2	0	153 144	67 54	.625 .722	
1928	loe Fleming	4	4	i	171	136	.500	
1929	Carl Brown	4	4	0	121	190	.500	
1930	Edward Solomon	3	5	0	77	125	.375	
1931	Norman Duncan	3	4	I	83	57	.438	
1932 1933	Homer Oliver Lee Coats	6 6	4 4	0	149 124	61 62	.600 .591	
1934	Ransom Livesay	7	3	ò	146	69	.700	
1935	Robert McChesney	8	2	0	160	79	.800	
1936	George Dickerson	6	3	I.	143	91	.650	
1937	Lee Frankovich	2	6	- !	93	133	.278	
1938	George Pfeiffer, Hal Hirshon Totals	7 72	4 51	1 8	217 1,872	106	.625 .573	
	locals	12	51	0	1,072	1,500	.575	
	EDWIN C. HORRELL	w	L	т	PF	PA	Pct	
1939	John Frawley, Dale Gilmore	6	0	4	127	62	.800	
1940	Don MacPherson, Ned Mathews	- I	9	0	79	174	.100	
1941	Dave Gaston, Ted Forbes	5	5	I	128	178	.500	
1942 1943	Charles Fears Don Paul	7 1	4 8	0	175 59	98 199	.636 .111	
1943	Don Paul, Bob Waterfield	4	5	i	189	149	.450	
1711	Totals	24	31	6	755	860	.443	
	BERT LaBRUCHERIE	W	L	т	PF	PA	Pct	
1945	Ernie Case	5	4	0	135	79	.565	
1946	Ernie Case, Burr Baldwin	10	I	0	327	117	.909	
1947 1948	Don Paul, Tom Fears Art Steffen and Phil Tinsley	5 3	4 7	0	172 156	80 235	.555 .300	
1740	Totals	23	16	ŏ	790	511	.590	
	HENRY R. SANDERS	W	L	т	PF	PA	Pct	
1949	Leon McLaughlin (Alternate, Ernie Johnson)		3	0	227	188	.667	
1950	Bob Watson (Alt., Bruce MacLachian)	6 5	3	0	196	96	.667	
1951 1952	Hal Mitchell (Alt., Julie Weisstein) Ed Flynn (Alt., Donn Moomaw)	5 8	3	1 0	188 220	120 55	.611 .889	
1953	Chuck Doud, Rudy Feldman	8	2	ŏ	224	76	.800	
1954	John Peterson (Alt., Jack Ellena)	9	0	0	367	40	1.000	
1955	Hardiman Cureton (Alt., Gil Moreno)	2	2	0	299	74	.818	
1956 1957	Don Birren (Alt., Jim Matheny)	7 8	3 2	0 0	148 190	122 90	.700 .800	
1757	Jim Dawson (Alt., Joe Harper) Totals	66	19	I	2,059	861	.800	
	iotais	00		•	2,007	001	.,,,,	
	GEORGE DICKERSON	w	L	т	PF	PA	Pct	
1958	Jim Steffen (Alt., Jim Dawson, Don Long)	Ĩ.	2	0	24	55	.333	
	WILLIAM F. BARNES	W	L	T	PF	PA	Pct	
1958	(Barnes coached last 7 games)	2	4	-	112	118	.350	
1959 1960	Ray Smith (Alt., Rod Cochron) Harry Baldwin (Alt., Jack Metcalf)	5 7	4 2	1	169 175	150 84	.550 .750	
1961	Ron Hull (Alt., Almose Thompson)	7	4	0	185	142	.636	
1962	Andy Von Sonn (Alt., Phil Oram)	4	6	0	118	139	.400	
1963	Walt Dathe (Alt., John Walker)	2	8	0	96	219	.200	
1964	Kent Francisco (Alt., Prentice O'Leary)	4	6	0	145	236	.400	
	Totals	31	34	3	1,000	1,088	.463	
	TOMMY PROTHRO	w	L	т	PF	PA	Pct	
1965	Jim Colletto, Barry Leventhal	8	2	í	257	168	.773	
1966	Rich Deakers, Dallas Grider	9	ī	0	281	127	.900	
1967	Larry Slagle, Vic Lepisto	7	2		284	161	.750	
1968	Game Captains Only Mike Pallou Mike Carrett Floyd Pages	3	7	0	197	246	.300	
1969 1970	Mike Ballou, Mike Garratt, Floyd Reese Dennis Dummit, Tim Oesterling	8	1 5	0	329 274	103 240	.850 .545	
1770	Totals	41	18	3	1,622		.686	
	PEPPER RODGERS	W	L	т	PF	PA	Pct	
1971	Dave Dalby and Greg Snyder	2	7	Т	166	243	.250	

1972	Bruce Walton and Allan Ellis	8	3	0	351	239	.727
1973	Kermit Johnson, Jimmie Jones, Fred McNeil		2	0	470	199	.818.
	Totals	19	12	I	987	681	.609
	DICK VERMEIL	w	L	т	PF	PA	Pct
1974	Art Keuhn, Gene Settles, Jeff Smith	6	3	2	240	174	.636
1975	Cliff Frazier, John Sciarra, Jeff Smith	9	2	ī	349	243	.792
	Totals	15	5	3	589	417	.717
				-			<b>.</b> .
1976	TERRY DONAHUE Jeff Dankworth, Oscar Edwards, Rob Keziria	W n 9	L 2	T	<b>PF</b> 391	<b>PA</b> 173	<b>Pct</b> .792
1977	Game Captains Only	7	4	Ö	269	196	.636
1978	Game Captains Only	8	3	I	261	172	.708
1979	Game Captains Only	5	6	0	257	256	.455
1980 1981	Game Captains Only Game Captains Only	9 7	2 4	0	306 302	135 197	.818 .625
1982	Tom Ramsey, Tom Sullivan, Karl Morgan	10	i	i	399	231	.875
1983	Paul Bergmann, Chris Yelich, Don Rogers	7	4	I	309	265	.625
1984	Duval Love, Steve Bono, Neal Dellocono, Lee Knowles	9	3	0	275	248	.750
1985	Mike Hartmeier, Jim McCullough, Mike Sherrar		5	Ŭ	2/5	210	.750
	Tommy Taylor, Mark Walen, Tony Phillips	9	2	Т	363	214	.792
1986	Joe Goebel, Ken Norton, Jr., Craig Rutledge, Matt Stevens, Terry Tumey	8	3	I	385	222	.708
1987	Gaston Green, Ken Norton, Jr., Terry Tumey	10	2	ò	426	195	.833
1988	Troy Aikman, Eric Ball, Darryl Henley,						
1000	Chance Johnson, Carnell Lake	10	2	0	392	190	.833
1989	Frank Cornish, Lance Zeno, Mike Lodish, Marvcus Patton	3	7	I	209	246	.318
1990	Eric Turner, Roman Phifer, Lance Zeno	5	6	Ö	305	332	.455
1991	Matt Darby, Tommy Maddox, Dion						
1992	Lambert, Scott Spalding Arnold Ale, Kaleaph Carter, Mike Chalenski,	9	3	0	323	190	.750
1772	Carlton Gray, Aron Gideon, Sean LaChapelle		5	0	201	228	.545
1993	Game Captains Only	8	4	0	368	230	.667
1994	Wayne Cook, Donnie Edwards, Shane Jasper, Sharmon Shah, Rod Smalley	5	6	0	239	295	.455
1995	Karim Abdul-Jabbar, Donnie Edwards, Mike	5	0	U	257	275	
	Flanagan, Kevin Jordan, Abdul McCullough	7	5	0	338	300	.583
	Totals	151	74	8	6,318	4,515	.665
	<b>BOB TOLEDO</b>	w	L	т	PF	PA	Pct
1996	Game Captains	5	6	0	330	318	.455
1997	Chad Overhauser, Shaun Williams,						
1000	Brian Willmer	10	2	0	477	247	.833
1998	Cade McNown, Larry Atkins, Andy Meyers, Shawn Stuart	10	2	0	476	340	.833
1999	Danny Farmer, Pete Holland	4	7	Õ	230	311	.364
2000	Oscar Cabrera, Kenyon Coleman	6	6	0	353	368	.500
2001	Marques Anderson, Troy Danoff, Bryan Fletcher, Robert Thomas	7	4	0	317	225	.636
2002	Game Captains	7	5	ŏ	360	313	.583
	Totals	49	32	0	2,543		.603
				_			_
2002	ED KEZIRIAN (INTERIM) Game Captains	W	L 0	Т 0	<b>PF</b> 27	<b>PA</b> 13	<b>Pct</b> 1.000
2002	Game Captains	'	0	U	21	15	1.000
	KARL DORRELL	w	L	т	PF	PA	Pct
2003	Dave Ball, Craig Bragg, Brandon Chillar,		_				
2004	Manuel White Jr. Spencer Havner, Manuel White Jr.	6 6	7 6	0 0	248 361	305 309	.462 .500
2004	Game Captains	10	2	ŏ	469	410	.833
2006	Game Captains	7	6	0	299	259	.538
2007	Game Captains	6	6	0	275	273	.500
	Totals	35	27	0	1,652	1,556	.565
	DeWAYNE WALKER (INTERIM)	w	L	т	PF	PA	Pct
2007	Game Captains	0	Ī	0	16	17	.000
2000	RICK NEUHEISEL	W	L	T	PF	PA	Pct
2008 2009	Brigham Harwell, Logan Paulsen Terrence Austin, Reggie Carter,	4	8	0	212	348	.333
2007	Logan Paulsen, Alterraun Verner	7	6	0	286	276	.538
2010	Kevin Prince, Akeem Ayers,		~	~	0.40	244	222
2011	Rahim Moore, Micah Kia Tony Dye, Patrick Larimore,	4	8 7	0	242 309	364 419	.333 .462
2011	Johnathan Franklin	0	/	0	507	,	. 152
	Totals	21	29	0	1,049	1,407	.420
	MIKE IOUNICON						
2011	MIKE JOHNSON (INTERIM)	W 0	L	Т 0	PF	<b>PA</b> 20	<b>Pct</b> .000
2011	Game Captains						
		555	381	37	21,194	17,134	.589
	Bowl Record	14	16	1	665	689	.452

\*captains listed by year under each head coach

138

# **RECORD OF BRUIN HEAD COACHES**

Coach	Years	Seasons	Won	Lost	Tied	Pct	
Mike Johnson	2011	Interim	0	1	0	.000	
Rick Neuheisel	2008-10	4	21	30	0	.412	
DeWayne Walker	2007	Interim	0	1	0	.000	
Karl Dorrell	2003-07	5	35	27	0	.565	
Ed Kezirian	2002	Interim	1	0	0	1.000	
Bob Toledo	1996-02	7	49	32	0	.605	
Terry Donahue	1976-95	20	151	74	8	.665	
Dick Vermeil	1974-75	2	15	5	3	.717	
Pepper Rodgers	1971-73	3	19	12	1	.609	
Tommy Prothro	1965-70	6	41	18	3	.686	
Bill Barnes	1958-64	7	31	34	3	.463	
George Dickerson	1958	-	1	2	0	.333	
Henry 'Red' Sanders	1949-57	9	66	19	1	.773	
Bert LaBrucherie	1945-48	4	23	16	0	.590	
Edwin Horrell	1939-44	6	24	31	6	.443	
William Spaulding	1925-38	14	72	51	8	.573	
James Cline	1923-24	2	2	10	3	.233	
Harry Trotter	1920-22	3	2	13	1	.156	
Fred Cozens	1919	I	2	6	0	.250	
Totals		93	555	381	37	.589	

# **UCLA'S LEAGUE CHAMPIONS**

<b>Year</b> 1998 1997 (tied)	<b>Record</b> 10-2-0 10-2-0	League Record 8-0-0 7-1-0	<b>Bowl</b> <b>Result</b> Lost Rose Bowl Won Cotton Bowl	Head Coach Bob Toledo Bob Toledo
1993 (tied)	8-4-0	6-2-0	Lost Rose Bowl	Terry Donahue
1987 (tied) 1985	10-2-0	7-1-0	Won Aloha Bowl	Terry Donahue
1983	9-2-1 7-4-1	6-2-0 6-1-1	Won Rose Bowl Won Rose Bowl	Terry Donahue Terry Donahue
1982	10-1-1	5-1-1	Won Rose Bowl	Terry Donahue
1975 (tied)	9-2-1	6-1-0	Won Rose Bowl	Dick Vermeil
1965	8-2-I	4-0-0	Won Rose Bowl	Tommy Prothro
1961	7-4-0	3-1-0	Lost Rose Bowl	Bill Barnes
1959 (tied)	5-4-I	3-1-0	None	Bill Barnes
1955	9-2-0	6-0-0	Lost Rose Bowl	Henry 'Red' Sanders
1954	9-0-0	6-0-0	None	Henry 'Red' Sanders
1953	8-2-0	6-1-0	Lost Rose Bowl	Henry 'Red' Sanders
1946	10-1-0	7-0-0	Lost Rose Bowl	Bert LaBrucherie
1942	7-4-0	6-1-0	Lost Rose Bowl	Edwin Horrell
1935 (tied)	8-2-0	4-1-0	None	William Spaulding

Wins 4, Losses 11

# **BOWL APPEARANCES BY HEAD COACH**

Name	Years	No.	Record	Appearances
Mike Johnson(interim)	2011	I	0-1-0	'I I Kraft Fight Hunger Bowl
Rick Neuheisel	2009	1	I-0-0	'09 EagleBank
DeWayne Walker(interim	2007	1	0-1-0	'07 Las Vegas
Karl Dorrell	2003-06	4	I-3-0	'03 Silicon Valley, '04 Las Vegas, '05 Sun Bowl,
				'06 Emerald Bowl
Ed Kezirian(interim)	2002	1	I-0-0	'02 Las Vegas
Bob Toledo	1996-02	3	I-2-0	'98 Cotton, '99 Rose, '00 Sun
Terry Donahue	1976-95	13	8-4-1	'76 Liberty, '78 Fiesta, '81 Bluebonnet, '83 Rose,
				'84 Rose, '85 Fiesta, '86 Rose, '86 Freedom,
				'87 Aloha, '89 Cotton, '91 Sun, '94 Rose, '95 Aloha
Dick Vermeil	1974-75	1	I-0-0	'76 Rose Bowl
Tommy Prothro	1965-70	1	I-0-0	'66 Rose Bowl
Bill Barnes	1958-64	1	0-1-0	'62 Rose Bowl
Red Sanders	1949-57	2	0-2-0	'54 Rose Bowl, '56 Rose Bowl
Bert LaBrucherie	1945-48	1	0-1-0	'47 Rose Bowl
Edwin C. Horrell	1939-44	1	0-1-0	'43 Rose Bowl
Totals		31	14-16-1	


# UCLA'S SUPER SEASONS

OCLASSOI EN SLASONS							
Unbe	aten/Unt	ied					
Year	Record	Coach	AP/Coaches*				
1954	9-0-0	Sanders	2/1				
1731	, , , ,	Sunders	2/1				
Unbe	aten						
Year	Record	Coach	AP/Coaches*				
1939	6-0-4	Horrell	7/-				
	001	riorren					
10 Wi	ins						
Year	Record	Coach	AP/Coaches*				
2005	10-2-0	Dorrell	16/13				
1998	10-2-0	Toledo	8/8				
1997	10-2-0	Toledo	5/5				
1988	10-2-0	Donahue	6/6				
1987	10-2-0	Donahue	9/11				
1982	10-1-1	Donahue	5/5				
1946	10-1-0	La Brucher	rie 4/-				
Nine ' Year	VV INS Record	Coach	AP/Coaches*				
1991	9-3-0	Donahue	19/18				
1985	9-2-1	Donahue	7/6				
1984	9-3-0	Donahue	9/10				
1980	9-2-0	Donahue	13/14				
1976	9-2-1	Donahue	15/15				
1975	9-2-1	Vermeil	5/5				
1973	9-2-0	Rodgers	12/9				
1966	9-1-0	Prothro	5/5				
1955	9-2-0	Sanders	4/4				
1954	9-0-0	Sanders	2/1				
One I							
Year	Record	Coach	AP/Coaches*				
1982 1969	10-1-1 8-1-1	Donahue	5/5				
1969	8-1-1 9-1-0	Prothro Prothro	13/10 5/5				
1952	8-1-0	Sanders	6/6				
1946	10-1-0	La Brucher					
1740	10-1-0	La Di ucilei	IC -/-				
Two L	osses						
Year	Record	Coach	AP/Coaches*				
2005	10-2-0	Dorrell	16/13				
1998	10-2-0	Toledo	8/8				
1997	10-2-0	Toledo	5/5				
1988	10-2-0	Donahue	6/6				
1987	10-2-0	Donahue	9/11				
1985	9-2-I	Donahue	7/6				
1980	9-2-0	Donahue	13/14				
1976	9-2-1	Donahue	15/15				
1975	9-2-1	Vermeil	5/5				
1973	9-2-0	Rodgers	12/9				
1967	7-2-1	Prothro	-/10				
1965	8-2-1	Prothro	4/5				
1960 1957	7-2-1	Barnes	-/-				
1957	8-2-0 9-2-0	Sanders Sanders	-/18 4/4				
1955	9-2-0 8-2-0		4/4 5/4				
1953	8-2-0 8-2-0	Sanders Spaulding	5/ <del>4</del> -/-				
1935	8-2-0 6-2-1	Spaulding	-/- -/-				
*Final po		opadiding	-/				
- mar po							

UCLAV	S. N	o. I ON ASS		PRESS POLL	UCLAA	S No	D. I ON ASSO	<b>DCIATED PR</b>	ESS POLL
Date	W/L		Oppt. (rank)score	Site	Date	W/L	UCLA (rank)score	Oppt. (rank)score	Site
Oct. 21, 2010	L	UCLA IÌ	Oregon (I) 60	at Eugene, Or	Oct. 29, 1988	L	UCLA (I) 30	Washington State 34	at Rose Bowl
Dec. 3, 2005	L	UCLA (11) 19	USC (I) 66	at L.A. Coliseum	Oct. 22, 1988	W	UCLA (I) 24	Arizona 3	at Tucson, AZ
Dec. 4, 2004	L	UCLA 24	USC (I) 29	at Rose Bowl	Nov. 18, 1967	L	UCLA (I) 20	USC (4) 21	at L.A. Coliseum
Sept. 20, 2003	L	UCLA 24	Oklahoma (1) 59	at Norman, OK	Sept. 24, 1955	L	UCLA (I) 0	Maryland (5) 7	at College Park, MD
Sept. 6, 1986	L	UCLA (4) 3	Oklahoma (I) 38	at Norman, OK	Sept. 16, 1955	W	UCLA (I) 21	Texas A&M 0	at L.A. Coliseum
Sept. 22, 1984	L	UCLA (8) 3	Nebraska (I) 42	at Rose Bowl	Nov. 6, 1954	W	UCLA (I) 4I	Oregon 0	at L.A. Coliseum
Sept. 24, 1983	L	UCLA 10	Nebraska (I) 42	at Lincoln, NE		Wins	3, Losses 3	0	
Jan. I, 1976	W	UCLA (11) 23	Ohio State (1) 10	Rose Bowl game					
Nov. 18, 1972	L	UCLA (14) 7	USC (1) 24	at L.A. Coliseum					
Sept. 9, 1972	W	UCLA 20	Nebraska (I) 17	at L.A. Coliseum					
Nov. 23, 1968	L	UCLA 16	USC (1) 28	at L.A. Coliseum					
Jan. I, 1966	W	UCLA (5) 14	Michigan State (1) 12	Rose Bowl game					
Nov. 24, 1962	L	UCLA 3	USC (1) 14	at L.A. Coliseum					
Oct. 6, 1962	W	UCLA 9	Ohio State (1) 7	at L.A. Coliseum					
Dec. 5, 1959	L	UCLA (17) 8	Syracuse (1) 36	at L.A. Coliseum					


**BRUIN FOOTBALL - THEN... NOW... FOREVER** 

# **UCLA'S LEAGUE CHAMPIONSHIP TEAMS**



## 1998 • Overall Record: 10-2-0; Pacific-10 Conference Record: 8-0; AP Rank: 8; Coach: Bob Toledo

The Bruins opened the year with 10 wins in a row to extend the school record win streak to 20, including an eighth straight victory over USC. UCLA climbed as high as No. 2 in the polls and became just the fourth team in Pac-10 history to post a perfect 8-0 league mark. Kris Farris won the Outland Trophy. Cade McNown set single season records for passing yards and total offense.




## 1997 • Overall Record: 10-2-0; Pacific-10 Conference Record: 7-1; AP Rank: 5; Coach: Bob Toledo

The Bruins won the last 10 games of the season, concluding the year with a Cotton Bowl triumph over Texas A&M. It was the first time since 1946 that the Bruins had won 10 straight games in a season. Cade McNown led the nation in pass efficiency and over 85,000 fans turned out for the Washington game, the largest non-USC home crowd in 50 years. Skip Hicks set a school mark with 26 touchdowns and the Bruin offense scored 477 points, the most in school history.



1993 • Overall Record: 8-4-0; Pacific-10 Conference Record: 6-2; AP Rank: 18; Coach: Terry Donahue

The Bruins won seven straight Pac-10 games to tie for the conference title and a win over USC clinched a trip to the Rose Bowl game. UCLA led the nation in turnover margin (+1.73). J.J. Stokes set a school mark with 17 touchdown receptions in a season. Stokes went on to set a Rose Bowl game mark with 14 catches against Wisconsin.



1987 • Overall Record: 10-2-0; Pacific-10 Conference Record: 7-1; AP Rank: 9; Coach: Terry Donahue

The Bruins tied a school record with 10 wins and tied for the league title after posting a then school record seven conference wins. The team ranked fourth in the nation in defense. Troy Aikman and Gaston Green became the first Bruin duo to throw for over 2,000 yards and run for over 1,000 yards in the same season. The Bruins won a sixth straight bowl game with a win over Florida and Emmitt Smith in the Aloha Bowl.



## 1985 • Overall Record: 9-2-1; Pacific-10 Conference Record: 6-2; AP Rank: 7; Coach: Terry Donahue

The season started with a win over defending national champion BYU and ended with a third trip to the Rose Bowl game in four seasons. The Bruins led the nation in rush defense (70.3 yards per game) and placed seventh in total defense behind the play of such future NFL performers as James Washington, Mark Walen, Ken Norton, Jr., Jim Wahler, Carnell Lake and Darryl Henley. Despite a 17-13 loss at USC, the Bruins finished in a first-place tie in the conference. About five hours after the Bruin loss to the Trojans, Arizona's defeat of Arizona State left all three teams tied at 6-2 in the league race. UCLA won the championship tie-breaker and went on to defeat lowa in the Rose Bowl game.



## 1983 • Overall Record: 7-4-1; Pacific-10 Conference Record: 6-1-1; AP Rank: 17; Coach: Terry Donahue

After an 0-3-1 start, the Bruins rallied behind quarterback Rick Neuheisel and won seven of their next eight games, earning a trip to the Rose Bowl with a 27-17 victory over USC. The win over USC, combined with Washington State's win over Washington, clinched the Bruins' return trip to Pasadena. In UCLA's win over Washington, Neuheisel completed 25 of 27 passes for an NCAA-record .926 percentage. In the Rose Bowl game, UCLA jumped out to a 28-3 halftime advantage and went on to post a 45-9 upset win over No. 4-ranked Illinois. It marked UCLA's fourth-straight win in the Rose Bowl game. Karl Dorrell caught two of Neuheisel's four touchdown passes in the game.

# **BRUIN FOOTBALL - THEN... NOW... FOREVER**

# UCLA'S LEAGUE CHAMPIONSHIP TEAMS




1982 • Overall Record: 10-1-1; Pacific-10 Conference Record: 5-1-1; AP Rank: 5; Coach: Terry Donahue

After a loss at Washington, the Bruins needed to beat USC to earn a Rose Bowl bid in their first season of playing home games in the Arroyo Seco. With time having already expired, Karl Morgan stopped USC's two-point conversion attempt to preserve the win that sent the Bruins home to Pasadena. On New Year's Day, they beat Michigan for the second time that season, by a score of 24-14. In the earlier contest, UCLA had rallied from a 21-0 second quarter deficit to hand the Wolverines a 31-27 setback in Ann Arbor. UCLA totaled 10 wins for just the second time in history and the team ranked third nationally in scoring offense. Tom Ramsey led the nation in passing efficiency (153.5).



## 1975 • Overall Record: 9-2-1; Pacific-8 Conference Record: 6-1; AP Rank: 5; Coach: Dick Vermeil

Just like in 1965, the Bruins avenged an early-season loss in the Rose Bowl with a 23-10 win over then No. I ranked Ohio State in a game played before 105,464 fans. It also turned out to be coach Dick Vermeil's final game as Bruin head coach. An earlier conference loss to Washington meant that the Bruins had to defeat USC to earn a bid to the Rose Bowl game. UCLA posted a 25-22 win despite fumbling I I times in the contest. It did manage to rack up over 400 yards in offense for the game against the toughest defense in the Pac-8. Wendell Tyler gained 130 yards on the ground against the Trojans to break Kermit Johnson's single-season rushing record. For the season, quarterback John Sciarra rushed for 787 yards and threw for 1,313 more yards.




The Bruins proceeded to record their first ever win in a Rose Bowl game with a 14-12 victory over then top-ranked Michigan State. Bob Stiles and Jim Colletto combined to stop the Spartan's two-point conversion attempt in the fourth quarter and preserve UCLA's initial post-season win. Two touchdown passes by quarterback Gary Beban in the final four minutes of the USC game pulled out a 20-16 win and completed a perfect conference slate. First-year head coach Tommy Prothro was voted Coach of the Year by the American Football Coaches Association.



## 1961 • Overall Record: 7-4; AAWU Record: 3-1; AP Rank: 16; Coach: Bill Barnes

The 1961 Bruins were known for their strong running game and stingy defense. The team totaled 413 yards on the ground in a win over California. Sophomore Mike Haffner won the conference rushing title (703 yards) and senior Bobby Smith led the league in scoring (85) and total offense (966 yards). The Bruins beat USC, 10-7, in a rainstorm at the Coliseum to earn their way to the Rose Bowl. Minnesota handed the Bruins a 21-3 setback in the Arroyo Seco to ruin UCLA's fifth trip to the Rose Bowl game.



## 1959 • Overall Record: 5-4-1; AAWU Record: 3-1; AP Rank: n/a; Coach: Bill Barnes


The Bruins, behind the play of Bill Kilmer, handed an unbeaten, No.2 ranked USC its first loss and went on to tie for the championship of the Athletic Association of Western Universities. The upset win over the Trojans sent a crowd of over 5,000 into the streets of Westwood to celebrate. Kilmer led the team in total offense that season with 702 yards passing and 388 yards rushing. It was the first full season as head coach for Bill Barnes, a former assistant on Red Sanders' staff. He was elevated to the top spot in the middle of the previous season after an illness to George Dickerson.



1955 • Overall Record: 9-2; Pacific Coast Conference Record: 6-0; AP Rank: 4; Coach: Red Sanders

The Bruins opened the season with a 21-0 win over Bear Bryant's Texas A&M team. The next week, the No.1 ranked Bruins traveled to the East for the first time to meet No.5- ranked Maryland and were handed a 7-0 loss by the Terrapins, snapping UCLA's 10-game winning streak. UCLA went on to win its final eight games in the regular season, four were shutouts, and met Michigan State in the Rose Bowl. A last-second Spartan field goal ruined the Bruin chances for a first-ever Rose Bowl victory, 17-14. Guard Hardiman Cureton earned All-America honors and running back Bob Davenport finished his career with over 1,100 yards. Red Sanders became the first head coach in history to win three straight PCC titles.

# **UCLA'S LEAGUE CHAMPIONSHIP TEAMS**




## 1954 • NATIONAL CHAMPIONS • Overall Record: 9-0; Pacific Coast Conference Record: 6-0; AP Rank: 2; UPI Rank: 1; Coach: Red Sanders

The Bruins captured their first National Championship (UPI) and fielded their highest scoring team (40.8 points) in history (to date) as they won back-to-back conference titles for the first time ever. The total of 367 points over nine games ranked first in the nation and the defense limited opponents to just 40 points and 73.2 yards rushing per game to lead the nation in those categories as well. The Bruins clinched the conference championship in 110-degree heat with a 34-0 win over USC before 102,548 fans in the Coliseum. During the year, the Bruins set a school record that still stands with a 72-0 blanking of Stanford. They also handed No. 6 ranked Maryland a 12-7 loss early in the season. Guard Jim Salsbury, tackle Jack Ellena and fullback Bob Davenport each were named to at least one All-American first team. Left half back Primo Villanueva, a second-team All-American, led the team with 886 yards in total offense. The team completed the year ranked at the top of the UPI poll and second in the Associated Press poll.



## 1953 • Overall Record: 8-2-0; Pacific Coast Conference Record: 6-1; AP Rank: 5; Coach: Red Sanders

Only a 21-20 loss at Stanford in the fifth game of the year spoiled a perfect UCLA record during the regular season. The Bruins fielded one of the greatest defenses in college football history (yielding just 2.91 yds/play), allowing just 48 points in nine regular season games. Chuck Doud, Jack Ellena, Hardiman Cureton and Myron Berliner keyed the defense. Tailback Paul Cameron led the PCC in rushing and came up just short of Kenny Washington's record for most yards gained in a career. According to newspaper accounts, an estimated 12,000 students gathered at the corner of Westwood and Wilshire for a two-hour rally to celebrate UCLA's selection to the Rose Bowl game.



Record: 7-0; AP Rank 4; Coach: Bert LaBrucherie

UCLA recorded its first-ever unbeaten, untied regular season and advanced to the Rose Bowl game for the second time. The Bruins averaged a then school-best total of 60,885 fans during their home games. The team rolled up a school record (at the time) 327 points and was selected for the Rose Bowl game opposite Illinois. Despite an upset loss to the Fighting Illini, the Bruins finished with their highest national ranking to date, fourth by the Associated Press. Ernie Case threw for a then Rose Bowl record 165 yards in the setback.



## 1942 • Overall Record: 7-4-0; Pacific Coast Conference Record: 6-1; AP Rank: 13; Coach: Edwin Horrell

The 1942 season marked UCLA's first appearance in the Rose Bowl game. After opening the season with two losses, the Bruins won seven of the next eight contests to close the regular season. Bob Waterfield became the first Bruin to throw for over 1,000 yards in a season. Fullback Ken Snelling and left halfback AI Solari keyed the rushing attack. Georgia then handed the Bruins a 9-0 setback in the Rose Bowl game. The Bruins finished the year ranked 13th by the Associated Press.

## 1935 • Overall Record: 8-2; Pacific Coast Conference Record: 4-1; Coach: William Spaulding

### (No team photo available)

The Bruins opened the 1935 season with an impressive 39-0 shutout over Utah State.A 20-7 win over Oregon State followed as did two more wins at Stanford, 7-6, and versus Oregon, 33-6. California and SMU then handed the Bruins back-to-back losses. UCLA finished the season with four straight wins over Hawaii, Loyola, Idaho and at St. Mary's. The season marked the first-ever conference championship for a UCLA football team, which began participating in the PCC in 1928.A third-place finish in 1932 had been its best previous result in the league standings.

# SOME PAST BRUIN CHAMPIONSHIP COACHES



Harry Trotter



**Bill Spaulding** 



**Edwin Horrell** 



**Tommy Prothro** 

**Red Sanders** 



**Terry Donahue** 

# **UCLA PLAYERS IN ALL-STAR GAMES**

1997

1999

2002

2003

2004

2005

2006

2007

2010

2011

1954

1955

1956

1968

1970

1972

1974

1977

1980

1983

1986

1987

1988

1989

1991

1992

1998

1999

2000

2002

2003

2004

2005

1989

1994

1999

2002

1996 Kevin Jordan, WR

2000 Eric Whitfield, S

P/PK

Paul Guidry, DB

Tab Perry, WR

David Carter, DT

2008 Dennis Keyes, S

2012 Cory Harkey, TE

1953 Ernie Stockert, E

Bill Stits, B

lim Brown, G

John Erquiaga, C

Fred McNeill, DE

Dokie Williams, FL

Willie Anderson. WR

OLB, Jim Wahler, NG

Dion Lambert, CB

Chris Sailer, K

Danny Farmer, WR

Mike Seidman, TE

2008 Bruce Davis, DE

1979 Brian Baggott, DB

Rick Meyer, OG

Ryan Roques, DB

2001 Anthony Fletcher, DT

Villages Gridiron Bowl

2002 Brian Poli-Dixon, WR

Hunter, DB 2004 Shane Lehmann, OL 2006 Jarrad Page, S, David Koral, QB

2005 Matt Clark, CB, Chris Kluwe, P

Bowl, 2002-2003)

**Blue-Gray Game** 

Dave Dalby, C

Joe Ray, T

1973 Allan Ellis, DB

1978 Frank Corral, PK

Brent Boyd, C

Joe Goebel, C

Senior Bowl 1951 Bob Wilkinson, E

Cade McNown, QB (dnp)

Marques Anderson, S, Ryan Nece, LB (inj.)

Ryan Boschetti, DL, Brandon Chillar, LB

Drew Olson, QB, Justin London, LB

Moya, TE, Alterraun Verner, CB

Mike Ballou, LB, Wes Grant, DE

Mitch Kahn, C, Wendell Tyler, RB

Robert Cox, OT, John Lee, PK

1996 Donnie Edwards, LB, Mike Flanagan, C

Skip Hicks, TB, Shaun Williams, FS

Blanchard Montgomery, LB, Tom Ramsey, QB,

Eric Ball, TB, Darryl Henley, CB, Carnell Lake,

Corwin Anthony, TE, Randy Austin, TE, Rocen Keeton, OLB, Scott Miller, WR, Lance Zeno, C (inj)

Larry Atkins, S (inj.), Cade McNown, QB;

Marques Anderson, S, Kenyon Coleman, DE,

Bryan Fletcher, TE, DeShaun Foster, TB, Ken

Kocher, DT, Robert Thomas, LB (inj.)

Craig Bragg, WR, Manuel White Jr., RB

Dave Ball, DE, Rodney Leisle, DT

2006 Marcedes Lewis TE, Spencer Havner, LB

2011 Kai Forbath, PK, Christian Yount, LS

Mike Farr, WR, Mike Lodish, DT,

1990 Randy Austin, TE, Reggie Moore, WR

1996 Phillip Ward, LB, Travis Kirschke, DL

J.J. Stokes, WR, Wayne Cook, QB

Keith Brown, TB (injured), Durell Price, FB,

1999 Brendon Ayanbadejo, LB; Andy Meyers, OG;

Shawn Stuart, C; Craig Walendy, FB

Las Vegas All-American Classic (Paradise

McÉwan, QB, Jason Stephens, S

Troy Danoff, C, Anthony Fletcher, DT, Scott

143

2003 Bryce Bohlander, OT, Rusty Williams, DL, Joe

Justin Hickman, DE, Justin Medlock, PK

Terrence Austin, WR, Reggie Carter, LB, Ryan

Mike Saffer, OT, Ricky Manning, DB, Nate Fikse,

### Hula Bowl

- 1947 Tom Asher, T, Burr Baldwin, E, Don Borden, G, Ed Breeding, C, Ernie Case, QB, Budd Cote, G, Morrie Harrison, G, Hoxsie Griswold, T, John Johnson, B, Roy Kurrasch, E, Don Malmberg, T, Donn Ross, E, Art Spielman, C
- 1948 Carl Benton, B, Don Capp, E, Robert Mike, T
- 1949 Bill Clements, E, Mike Dimitro, G
- 1950 George Pastor, G
- 1952 Hal Mitchell, T
- 1953 Donn Moomaw, LB
- 1954 Paul Cameron, HB, Chuck Doud, T
- Jack Ellena, T, Jim Salsbury, G, Primo Villanueva, HB Hardiman Cureton, G, Bob Davenport, FB, 1955 1956
- Rommie Loudd, E, Sam Brown, HB
- 1959 Bill Leeka, T, Dick Wallen, E
- 1960 Ray Smith, FB
- 1961 Bill Kilmer, HB, Marv Luster, E
- Ron Hull, C, Marshall Shirk, T, Bobby Smith, 1962 HB, Almose Thompson, HB
- Kermit Alexander, HB, Tony Fiorentino, G, 1963 Andy Von Sonn, C
- Walt Dathe, G, Mel Profit, E 1964
- Kent Francisco, OT, Mike Haffner, HB, Larry 1965 Zeno, QB
- 1966 Kurt Altenberg, E, Russ Banducci, G1967 Mel Farr, HB, John Richardson, DG
- 1968 Gary Beban, QB, Larry Slagle, OT
- 1969 Larry Agajanian, DT
- 1970 Greg Jones, HB, Floyd Reese, DT
- 1971 Dennis Dummit, QB, Tim Oesterling, DT
- 1972 Mike Pavich, G
- 1973 Randy Gaschler, C
- 1974 Jim Allen, DB, Kermit Johnson, RB, James McAlister, RB
- 1975 Gene Clark, OT, Art Kuehn, C
- 1976 Randy Cross, G, John Sciarra, QB 1977 Ray Burks, LB, Oscar Edwards, DB, Rick
- Walker, TE
- Gus Coppens, OT, Frank Stephens, LB 1978 1979 Theotis Brown, RB, Jerry Robinson, LB, Manu Tuiasosopo, NG
- 1980 Brent Boyd, C
- 1981 Ken Easley, DB, Freeman McNeil, RB
- 1982 Luis Sharpe, OT, Tim Wrightman, TE
- Cormac Carney, SE, Irv Eatman, OT, Tom 1983 Ramsey, QB
- 1984 Don Rogers, DB, Lupe Sanchez, DB
- Neal Dellocono, LB, Duval Love, OT 1985
- Mike Sherrard, SE, Tommy Taylor, LB 1986
- Frank Batchkoff, DT, Karl Dorrell, FL 1987
- 1988 Mel Farr, FB, Gaston Green, TB, Ken Norton, LB, Dennis Price, CB
- 1989 Troy Aikman, QB, Darryl Henley, CB, Doug Kline, ILB, Eric Smith, OLB
- 1990 Frank Cornish, C, Charles Arbuckle, TE
- 1991 Roman Phifer, OLB
- 1992 Dion Lambert, CB, Kevin Smith, FB
- Arnold Ale, LB, Mike Chalenski, DE, Carlton Gray, 1993 CB, Sean LaChapelle, WR, Kevin Williams, TB
- 1994 Craig Novitsky, OG
- 1996 James Milliner, RB, Teddy Lawrence, DB
- Jim McElroy, FL, Chad Overhauser, OT 1998
- 1999 Mike Grieb, TE, Craig Walendy, FB 2000 Eric Whitfield, S, Durell Price, FB
- 2001 Jason Bell, DB
- 2002 Ryan Nece, LB
- 2003 Ricky Manning, DB, Marcus Reese, LB
- 2004 Mat Ball, DE, David Tautofi, DL
- 2006 Ed Blanton, OT
- 2008 Shannon Tevaga, OG

### Texas Vs. The World

2007 Junior Taylor, WR (injured in practice) 2008 Rodney Van, CB

- Japan Bowl
- 1976 Randy Cross, C, John Sciarra, QB
- 1977 Raymond Burks, LB, Oscar Edwards, DB, Rick Walker, TE 1978
  - Levi Armstrong, DB, Gus Coppens, OT Frank Stephens, LB
- 1979 Bobby Hosea, DB, Max Montoya, OT Jeff Muro, LB
- 1980 Brian Baggott, DB
- 1981 Arthur Akers, LB, Kenny Easley, DB Larry Lee,
- OG, Freeman McNeil, RB
- Willie Curran, FL, Luis Sharpe, OT 1982
- 1983 Dan Dufour, C, Karl Morgan, NG, Tom Sullivan, DB, Jojo Townsell, FL
- 1984 Paul Bergmann, TE, Kevin Nelson, RB Don Rogers, DB, Lupe Sanchez, DB, Doug West, LB
- Neal Dellocono, LB, Ron Pitts, DB 1985 1986
- John Lee, PK, David Norrie, QB, Mark Walen, DT 1987
- Craig Rutledge, SS, Matt Stevens, QB 1988 Alan Dial, S, Gaston Green, TB, Ken Norton, LB, Russ Warnick, OT
- Troy Aikman, QB, Eric Ball, TB, Chance John-son, ILB, Doug Kline, ILB Marcus Turner, CB 1989
- 1990 Mike Lodish, DT, Marvcus Patton, LB
- 1991 Corwin Anthony, TE, Brian Brown, TB, Brian Lockwood, OLB, Scott Miller, WR
- 1992 Scott Spalding, OG, Shawn Wills, TB, Brian Kelly, DT
- 1993 Arnold Ale, LB, Rick Daly, TE

## **East-West Shrine Game**

- 1932 Leonard Wellendorf, C
- 1934 Lee Coats, C
- 1936 Chuck Cheshire, H
- 1944 Mike Marienthal, G
- 1945 Bob Waterfield, Q
- 1946 George Robotham, E
- Bill Chambers, T, Tom Fears, E, Don Paul, C, 1948
- Cal Rossi, HB 1949 (J)Bill Clements, E, Ernie Johnson, HB
- 1951 Bob Wilkinson, E
- 1952 Hal Mitchell,T
- 1955 (J)Sam Boghosian, G, Jack Ellena, T, Jim Salsbury, G
- 1957 Pete O'Garro, E, Don Shinnick, LB
- 1958 Bill Leeka, T, Dick Wallen, E
- 1960 (J)Paul Oglesby, T, Ray Smith, B
- (D)Jim Johnson, E-B, Bill Kilmer, HB, Marv Luster, E 1960
- Kermit Alexander, HB 1962
- 1963 Mel Profit, E

1972

1973

1974

1977

1977

1979

1979

1981

1983

1984

1986

1987

1988

1989

1990

1991

1993

1994

- 1966 Mel Farr, HB, John Richardson, DG
- Gary Beban, QB, John Erquiaga, C, Larry Slagle, T 1967

James McAlister, RB, Al Oliver, OT, Bill Sandifer, DT

loe Goebel, C, Chuckie Miller, CB, Derek Ten-

David Richards, OT, James Washington, S

Frank Cornish, C, Charles Arbuckle, TE

Roman Phifer, OLB, Eric Turner, FS

1992 Matt Darby, S, James Malone ILB

Darryl Henley, CB, Carnell Lake, OLB, Jim

Mike Chalenski, DE, Carlton Gray, CB, Sean

**BRUIN FOOTBALL - THEN... NOW... FOREVER** 

- Mike Ballou, LB, George Farmer, E, 1969 Greg Jones, HB
- (J)Dennis Dummit, QB, Tim 1971 Öesterling, DT

(D)Levi Armstrong, DB

(D)Johnny Lynn, DB

Jimmy Turner, DB

Kevin Nelson, RB

nell, TE

Wahler, NG

LaChapelle,WR

1995 Carl Greenwood, CB

Vaughn Parker, OT

Mike Hartmeier, OG

(J)Peter Boermeester, PK

Avon Riley, LB, Larry Lee, OG

1971 (D)Bob Christiansen, E, Dave Dalby, C Bruce Barnes, P, Bruce Walton, OT

Art Kuehn, C, Fulton Kuykendall, LB

(J)Wendell Tyler, RB, Rick Walker, TE

# **ASSISTANT COACHES HISTORY**

Name (position coached)	Years on Staff
Nick Aliotti (def. coord./special teams/db)	1998
Foster Andersen (ol/te/db)	1977
Norm Andersen (wr/rb)	1982-86, 1994-95
Steve Axman (off. coord./qb/ol)	1987-88, 2003
Dino Babers (asst. hc/rb/wr)	2004-07
Bill Barnes (ends)	1950-58
John Becker (freshman)	1970
Bob Bergdahl (freshman, running backs)	1958-64
Gary Bernardi (te/ol/special teams)	1994-03
Eric Bieniemy (rb/special teams)	2003-05
Gary Blackney (db)	1978-79
Ken Blair (lb/special teams/wr)	1971-73
Sam Boghosian (guard, center, lb)	1957-64
Alan Borges (off. coord./qb)	1996-00
Inoke Breckterfield (dl)	2011
Deke Brackett (backs)	1950-63
Rich Brooks (lb/sp. teams)	1970, 1976
Steve Broussard (rb)	2012
Chuck Bullough (lb/def. coord.)	2006-10
Jacob Burney (dl) Tem Cable (off second (el)	1990-92
Tom Cable (off. coord./ol) Jim Camp (off. backs)	2004-05 1967-69
	1996-02
Ron Caragher (wr/special teams) Norm Chow (off. coord./qb)	2008-10
A.J. Christoff (db)	1990-94
Jim Colletto (asst. hc/ol/te)	1967-68, 1980-81,2006
Bob Connelly (ol)	2007
John Cooper (db)	1965-66
Larry Coyer (db/lb)	1987-89
Jim Criner (lb/ol/te)	1973-75
Dave Currey (wr)	1989
Jim Dawson (line)	1959-62
Gary DeLoach (secondary/special teams)	2003-07
George Dickerson (line)	1946-57
Terry Donahue (ol)	1971-75
Marc Dove (lb/sp. teams/db)	1996-02
Norman Dow (freshman)	1968-69
Rod Dowhower (off. coord./qb/wr)	1974-75
Earnel Durden (rb/wr)	1969-70
Jon Embree (asst. hc/te/wr)	2003-05
John Farrell (off. backs/blocking backs)	1967-68
Bob Field (asst. hc/def. coord./db/lb/special teams)	1978-79, 1981-00
Jethro Franklin (dl/special teams)	1999
Frank Gansz, Sr. (ol/te)	1976-77
Frank Gansz, Jr. (special teams)	2008-10
Tom Hayes (co. def. coord./db)	1980-88
Tim Hauck (safeties)	2008
Johnny Hermann (freshman, passing game, qb, wr)	1958-64
Todd Howard (asst. hc/dl)	2006-10 1979-81
Ron Hudson (rb) Jed Hughes (def. coord./dl/lb)	1976-81
Tim Hundley (secondary/lb/special teams)	1990-95, 2009-11
Milt Jackson (ol/te)	1979
John Jardine (ol/te)	1965-69
Don Johnson (dl)	2000-04
Johnny Johnson (freshman, backfield)	1950-64
Mike Johnson (off. coord./wr)	2011
Doug Kay (dl/lb)	1977-79
Larry Kerr (def. coord./lb)	1989, 2003-05
Ed Kezirian (ol/te)	1982-92
Adrian Klemm (run game coord./ol)	2012
Tony Kopay (ol/db)	1965-72
Carnell Lake (secondary)	2009
Clark Lead (lb)	2010-11
R.Todd Littlejohn (db)	2001-02
Jerry Long (ol/dl)	1965-75
Rocky Long (def. coord./lb)	1996-97
Dick Mansperger (line)	1963-64
Larry Marmie (db)	1995
Steve Marshall (ol)	1996

Name	Years on Staff
Demetrice Martin (db)	2012
Jim Mastro (f back/te)	2011
Tory Matheson (freshman)	1971
Bill Matthews (rb)	1971-78
Noel Mazzone (off. coord./qb)	2012
D.J. McCarthy (wr)	2006
Angus McClure (te/special teams,ol,dl)	2007, 2011-12
Bob McKittrick (ol/defense/db/lb/dl)	1965-70
Bill McPherson (dl)	1975-77
Mike Mikolayunas (qb, wr)	1979 (Spring)
Reggie Moore (wr)	2008-10
Thurmond Moore (dl)	2005 1974
Jim Mora (Ib) Wayne Moses (rb)	1990-95, 2008-11
Jim Myers (line)	1949-56
Ray Nagel (backfield)	1955-57
Ron Nay (off. backs)	1971
Rick Neuheisel (wr/qb)	1988-93
Jay Norvell (off. coord./qb)	2007
Wayne Nunnely (dl)	1993-94
Dwain Painter (qb/wr)	1976-78
Bob Palcic (assc. hc/ol)	1993, 2008-11
John Pearce (qb/dl/special teams)	1999-02
Skip Peete (rb)	1996-97
Carl Peterson (wr/te)	1973-75
Dan Peterson	1958-64
Tommy Prothro	1949-54
Bill Rees (recruiting)	1979-93
Don Riley (ol/special teams)	1976-87, 1995
Greg Robinson (off. coord./ot/te/dl)	1982-89 1965-66
Pepper Rodgers (off. backs/wr) Al Sandahl (wr/qb)	1979
Brian Schneider (special teams/safeties/lb)	2003-05
Eric Scott (wr)	2003-03
Mike Sherman (ol)	1994
Ron Siegrist (ol)	1965-68
Kelly Skipper (off. coord./rb/special teams)	1998-02
Homer Smith (off. coord./qb)	1972-73, 1980-86, 1990-93
Phil Snow (def. coord./safeties)	2001-02
Lou Spanos (def. coord.)	2012
Lynn Stiles (asst. hc/def. coord./lb/dl)	1971-75
Lew Stueck (lb/dl/defense)	1963-69
Jim Svoboda (off. coord./qb)	2004-06
Howard Tippett (linebackers)	1980
Bob Toledo (off. coordinator)	1994-95 1971-1976
Dick Tomey (def. coord./db/off. backs) Joe Tresey (def. coord.)	2011
Marques Tuiasosopo (Y receivers)	2012
Terry Tumey (dl/special teams)	1995-98
Jeff Ulbrich (spec. teams/lb)	2012
Dick Vermeil (off. coord./qb)	1970
Fred Von Appen (defense)	1970
DeWayne Walker (def. coord./db)	2006-08
Mike Waufle (dl)	1989
Doug Weaver (asst. hc/def. coord./db/lb)	1971-72
Larry Weaver (db)	1969-70
Mark Weber (ol/special teams)	1997-03
Ted Williams (rb/lb)	1980-89
John Wristen (te/special teams)	2006 <b>2012</b>
Eric Yarber (wr)	2012

Note: list dates from 1953-present / others included when records exist

# UCLA HOME ATTENDANCE

Year	G	Att.	Avg.	Year	G	Att.	Avg.	Year	G	Att.	Avg.
2011	6	339,861	56,644	1983	4	215,293	53,823	1955	6	392,848	65,474
2010	6	362,253	60,376	1982	6	352,284	58,714	1954	5	312,043	62,409
2009	6	387,283	64,547	1981	5	260,595	52,119	1953	7	351,883	50,269
2008	7	509,563*	72,795	1980	5	265,796	53,159	1952	6	284,422	47,404
2007	6	458,271	76,379*	1979	7	330,690	47,241	1951	6	247,709	41,284
2006	7	454,683	64,955	1978	6	303,276	50,546	1950	6	220,694	36,783
2005	6	385,305	64,218	1977	6	283,904	47,317	1949	6	270,786	45,131
2004	6	363,092	60,515	1976	6	288,032	48,005	1948	7	312,361	44,623
2003	6	339,813	56,636	1975	7	296,481	42,354	1947	6	418,874	69,812
2002	6	392,375	65,396	1974	5	234,056	46,816	1946	7	426,196	60,885
2001	5	333,067	66,613	1973	6	239,375	39,896	1945	8	398,034	49,629
2000	7	470,961	67,280	1972	7	339,736	48,534	1944	7	214,733	30,676
1999	6	298,951	49,825	1971	6	241,630	40,282	1943	6	140,083	23,347
1998*	5	368,547	73,709	1970	5	267,974	53,595	1942	9	350,536	38,948
1997	6	327,531	54,589	1969	5	246,264	49,253	1941	8	294,676	36,834
1996	5	287,660	57,532	1968	5	234,118	46,824	1940	9	400,987	50,123
1995	6	294,643	49,107	1967	6	339,705	56,619				
1994	6	308,375	51,396	1966	6	272,150	45,358	(* indicates	s school re	cord)	
1993	6	301,478	50,246	1965	4	218,106	54,526				
1992	6	295,561	49,260	1964	4	163,223	40,806				
1991	5	245,760	49,152	1963	6	221,867	36,977				
1990	6	327,619	54,603	1962	6	232,045	38,674				
1989	6	324,718	54,120	1961	6	205,388	34,231				
1988	7	442,850	63,264	1960	6	216,271	36,045				
1987	6	334,133	55,689	1959	8	304,530	38,066				
1986	6	364,368	60,728	1958	6	207,522	34,587				
1985	4	211,751	52,938	1957	6	262,847	43,807				
1984	7	374,047	53,435	1956	6	250,864	41,811				

# TOP CROWDS (1944-2010)

In 1996, UCLA played before the two largest crowds in school history. Since 1944, the Bruins have played before 85,000 or more fans 68 times, topped by Tennessee's crowd of 106,297 in 1996. In 1982, for the first time in school history, UCLA had two crowds of better than 100,000 and three of better than 95,000.

106,297 — Tennessee '96
106,011 — Michigan '96
105,464 — Ohio State ('76 RB)
105,413 — Michigan '82
104,992 — Michigan '90
104,991 — Michigan ('83 RB)
103,292 — Iowa ('86 RB)
103,217 — Illinois ('84 RB)
* 102,548 — USC '54
102,239 — Tennessee '09
* 102,050 — USC '47
101,437 — Texas '10
101,237 — Wisconsin ('94 RB)
100,809 — Michigan State ('56 RB)
† 100,741 — USC '88
* 100,333 — USC (2) '45
100,087 — Michigan State ('66 RB)
† 98,370 — USC '86
* 98,321 — USC '46
98,214 — Minnesota ('62 RB)
98,088 — USC '90
* 96,869 — USC '52
97,117 — Tennessee '91
96,000 — Michigan State ('54 RB)
* 95,879 — USC '55
† 95,763 — USC '82
94,370 — Tennessee '85
* 94,085 — USC '65
93,872 — Wisconsin ('99 RB)
# 93,607 — USC 'I I

\* 93,458 — USC '93 93,283 — Ohio State '99 \* 93,172 — USC '03 # 92,962 — St. Mary's '46 \* 92,516 — USC '87 \* 92,000 — USC '05 † 91,815 — USC '94 \* 91,553 — USC '07 \* 91,384 — USC '99 \* 91,363 — USC '95 \* 91,350 — USC '97 † 91,084 — USC '02 \* 90,814 - USC '69 \* 90,772 — USC '67 † 90,622 — USC '06 \* 90,519 — USC '76 \* 90,387 — USC '78 † 90,096 — USC '84 \* 90,064 — USC '85 \* 89,432 — USC '81 89,177 — Michigan '71 \* 89,131 — Stanford '46 88,821 — Illinois ('47 RB) † 88,804 — Michigan '00 \* 88,588 — USC '01 † 88,442 — USC '04 88,214 — USC '79 88,084 — Ohio State '80 † 88,080 — USC '98 \* 88,038 — USC '73

87,969 — Ohio State '76 † 87,790 — USC '08 # 87,728 — Iowa '47 \* 86,740 — USC '62 \* 86,672 — USC '89 # 86,168 — USC '77 ‡ 86,000 — Oregon State '80 \* 85,917 — USC '59 85,897 — Tennessee '78 # 85,713 — USC '09 † 85,697 — Washington '97 \* 85,366 — USC '53

## Legend

\*Coliseum day games. #Coliseum night games. \*\*\*Coliseum twilight games. †Rose Bowl day games. ‡Mirage Bowl, Tokyo, Japan



# **UCLA TRADITIONS**

# THE VICTORY BELL

The winner of the annual USC-UCLA football game is given the Victory Bell. The 295-pound bell originally hung atop a Southern Pacific freight locomotive. It was given to UCLA in 1939 as a gift from the UCLA Alumni Association. For the next two seasons, cheerleaders rang the bell after each Bruin point.

At the opening game of the 1941 UCLA football season, six members of a USC fraternity mixed in among the Bruin supporters and after the game helped them load the Bell onto a waiting truck which was bound for Westwood. While the Bruin well-wishers were searching for the missing keys to the truck, the Trojan supporters drove off with the bell. The bell remained hidden for more than a year in various locations.

The controversy quieted somewhat until a picture of the bell was featured in a USC publication. This action re-ignited the rivalry, as students from UCLA retaliated by painting the Tommy Trojan statue on the USC campus. Trojan students then acted by burning their school's initials on

several UCLA lawns.Police and school administrators had to be called to help quell the uprisings.

On Nov. 12, 1942, the bell was wheeled in front of Tommy Trojan and the student body presidents of both institutions signed an agreement stating that thereafter the annual winner of the rivalry football game would keep possession of the bell for the next year. In that first season on the gridiron following the pact, the Bruins, under the direction of coach Edwin Horrell, defeated the Trojans, 14-7, to mark the first-ever Bruin win in the series. Later that season, the Bruin team went on to make its first ever postseason appearance in the 1943 Rose Bowl game.



Gary Beban, UCLA's Heisman winning quarterback, is one of many Bruin football alumni who have served as an Honorary Captain and participated in the pre-game coin flip.

# HONORARY CAPTAINS

146

For each UCLA home game, UCLA honors a star from its past as an Honorary Captain. The selected Bruin alum speaks to the football team on Friday, stays at the team hotel on Friday night, is on the sideline prior to and during the game and participates in the pre-game coin flip with the Bruin captains.

Bruin standouts who have participated as an Honorary Captain include: three-time consensus All-Americans and College Football Hall of Fame members Kenny Easley and Jerry Robinson; 1967 Heisman Trophy winner and College Football Hall of Fame member Gary Beban; former head coach and College Football Hall of Fame member Terry Donahue; James Washington, Bruin All-American and two-time Super Bowl champion; and Billy Kilmer, also in the College Football Hall of Fame, just to name a few.

# THE ORIGIN OF THE BRUIN MASCOTS

The first athletic mascot for UCLA teams appeared as the result of spirited student demand. In the 1930's, a live bear and its trainer were rented by Associated Students to appear at all UCLA home football games. However, wild animals became increasingly difficult to handle in a large crowd, and the Coliseum outlawed their appearances.

UCLA was without a mascot again until the early 1950's, when student and alumni united to bring "Little Joe Bruin" to Westwood. Only six months of age during the football season, this first official "Little Joe" was

# FOOTBALL TRADITIONS/FACTS

At every home game, the Bruin players and coaches walk through the fans tailgating in Area H prior to entering the Rose Bowl.

UCLA is the only school in the Pac-12 to produce a three-time consensus All-American in football - Jerry Robinson (1976-77-78) and Kenny Easley (1978-79-80).

Over the last 29 years (1982-2010), no Pac-12 school has won more bowl games than UCLA (12).

Over the last 29 years (1982-2010), only 11 schools in the nation have won more bowls than UCLA.

UCLA has played in seven bowls in the last nine years and eight in the last 11 years.

UCLA is always well-represented in the National Football League. The current group of Bruins in the NFL is led by Pro Bowl running back Maurice Jones-Drew, Pro Bowl tight end Marcedes Lewis and standout rookie cornerback Alterraun Verner.

Super Bowl champions Troy Aikman, Jonathan Ogden, Carnell Lake and Roman Phifer are just a few of the UCLA alumni who have starred in the National Football League.

Randy Cross was the second Bruin in three years to be selected to the National Football Foundation Hall of Fame (Troy Aikman in 2008, Cross in 2010). There are 13 Bruins (10 players, three coaches) in the Hall.

a Himalayan bear cub from India. However, after a short time he grew too large and was transferred to a circus.

The first "Josephine" arrived in 1961, after a long search to fill "Little Joe Bruin's" place. She was purchased by the alumni, and was kept in the backyard of the Rally Committee chairman. She also grew too large and was soon moved to the San Diego Zoo.

The difficulty in obtaining and caring for live bears eventually led to the appearance of costumed student mascots. In the mid-1960's several male students were selected to take turns playing the part of Joe Bruin. In 1967, the first female to become a UCLA mascot created the role of Josephine Bruin and joined Joe at athletic events. The various versions of the duo have been a fixture on the UCLA sporting scene ever since that time.

# THE ORIGIN OF THE "UCLA BRUIN"

Back in 1919 UCLA was known as the "Southern Branch" of the University of California. The UCLA football team, playing its first season, was

then known as the "Cubs" owing to their younger relationship to the California Bears in Berkeley.

In 1923, under new coach limmie Cline, the football team adopted the name"Grizzlies" instead of Cubs. In 1925, Bill Spaulding came west from the University of Minnesota to help upgrade the football program. In 1928, the Grizzlies joined the Pacific Coast Conference. However, there was a problem with the nickname, since the University of Montana, also a member of the PCC at the time, had prior rights to the nickname"Grizzlies". UCLA, which had changed its name from the Southern Branch in 1927, became the "Bruins" in 1928 and has been recognized as such ever since.

# **UCLA LIVE TELEVISION APPEARANCES**

UCLA has appeared on live television 370 times, dating back to 1952. 238 of the last 247 games have been televised live on either a national, regional or local basis, including.

2010 — Houston (FSN) 34-38 San Jose State (FSN West) 27-17 Texas (ABC/R) 20-49 Oregon State (FSNPT) 27-19 Stanford (FSN) 19-45 Washington State (FSN) 28-25 Arizona (ESPN) 12-48 California (FSNPT) 31-14 Arizona State (Versus) 29-28 Utah (FSNPT) 6-31 USC (FSN) 0-50 Oregon (FOX) 31-49 Illinois (ESPN) 14-20 Kansas State (ABC/R) 22-31 2010 — Stanford (ESPN) 0-35 Houston (FSN) 31-13 Texas (ABC/N) 34-12 Washington State (FSNPT) 42-28 California (FSN) 7-35 Oregon (ESPN) 13-60 Arizona (FSN) 21-29 Oregon State (Versus) 17-14 Washington (ESPN) 7-24 Arizona State (FSN) 34-55 USC (FSN) 14-28 San Diego State (FS West) 33-14 Tennessee (ESPN) 19-15 2009 -Kansas State (FSN) 13-13 Kansas State (FSN) 23-9 Stanford (ABC/R) 16-24 Oregon (ABC/R) 10-24 California (ABC/R) 26-45 California (ABC/R) 26-45 Arizona (FSNPT) 13-27 Washington (FSNPT) 24-23 Washington State (FCS) 43-7 Arizona State (FCS) 43-7 Arizona State (FSN) 23-13 USC (FSN) 7-28 Temple (ESPN) 30-21 Tennessee (ESPN) 27-24 Parietors Yaco (Areau) 0.50 2008 -Brigham Young (Versus) 0-59 Arizona (FSN) 10-31 Fresno State (ABC/R) 31-36 Washington State (FSNPT) 28-3 Oregon (FSN) 24-31 Stanford (FSNW) 23-20 California (ABC/R) 20-20 Oregon State (FSNPT) 6-34 Washington (FSN) 27-7 Arizona State (ESPN2) 9-34 Arizona State (ESPN2) 9-34 USC (ABC/N) 7-28 2007 — Stanford (FSN) 45-17 Brigham Young (Versus) 27-17 Utah (Versus) 6-44 Washington (FSN) 44-31 Oregon State (FSN) 40-14 Notre Dame (ABC/R) 6-20 California (ABC/R) 30-21 Washington State (FSN) 7-27 Arizona (ABC/R) 27-34 Arizona State (ABC/R) 20-24 Oregon (ABC/R) 16-0 USC (ABC/N) 7-24 Brigham Young (ESPN/N) 16-12 USC (ABC/N) 7-24 Brigham Young (ESPN/N) 16-17 Utah (FSN) 31-10 Rice (FSNPT) 26-16 Washington (TBS) 19-29 Stanford (FSN) 31-0 Arizona (FSNPT) 27-7 Oregon (ABC/R) 20-30 2006 — Notre Dame (NBC/N) 17-20 Washington State (ABC/R) 15-37 California (ABC/R) 24-38 Oregon State (FSNPT) 25-7 Arizona State (FSN) 24-12 USC (ABC/N) 13-9 Florida State (ESPN) 27-44 San Diego State (ESFN) 2/-44 San Diego State (ESPN2) 44-21 Rice (FSNW2) 63-21 Oklahoma (ABC/R) 41-24 Washington (FSNW2) 21-17 2005 -California (TBS) 47-40 Washington State (FSN) 44-41 (ot) Oregon State (TBS) 51-28 Stanford (FSN) 30-27 (ot) Arizona (FSNW2) 14-52 Arizona State (ABC/R) 45-35 USC (ABC/N) 19-66 Northwestern (CBS) 50-38 Oklahoma State (ABC/R) 20-31 Illinois (ABC/SN) 35-17 2004 -Washington (ABC/R) 37-31 San Diego State (FSNW2) 33-10 Arizona (FSN) 37-17 California (TBS) 28-45

Stanford (FSN) 21-0 Oregon (ABC/R) 34-26 USC (ABC/N) 24-29 Wyoming (ESPN) 21-24 Colorado (ABC/SN) 14-16 Illinois (ABC/R) 6-3 2003 -Oklahoma (ABC/R) 24-59 San Diego State (FSNW2) 20-10 Washington (FSN) 46-16 Arizona (FSN) 24-21 California (ABC/R) 23-20 (ot) Arizona State (FSN) 20-13 Stanford (FSN) 14-21 Washington State (ABC/R) 13-31 USC (ABC/R) 22-47 Fresno State (ESPN2) 9-17 Colorado State (ESPN2) 9-17 Oklahoma State (FSN) 30-19 Oklahoma State (FSN) 38-24 Colorado (ABC/R) 17-31 San Diego State (ESPN2) 43-7 2002 — Oregon (ABC/R) 30-31 California (TBS) 12-17 Stanford (FSN) 28-18 Washington (TBS) 34-24 Arizona (FSN 2) 37-7 USC (ABC/R) 21-52 Washington State (ABC/N) 27-48 New Mexico (ESPN) 27-13 Alabama (ESPN) 20-17 2001 -Kansas (FSN) 41-17 Ohio State (ABC/SN) 13-6 Oregon State (ABC/SN) 13-6 Oregon State (ABC/SN) 35-13 California (FSN) 56-17 Stanford (ABC/R) 28-38 Washington State (Fox Synd.) 14-20 Oregon (ABC/R) 20-21 USC (FSN) 0-27 Arizona State (FSNW2) 52-42 Alabama (ABC/SN) 35-24 Fresno State (FSNW2) 24-21 Michigan (ABC/SN) 23-20 Oregon (FSN) 10-29 Arizona State (FSN) 38-31 Kansas (FSN) 41-17 2000 — Oregon (FSN) 10-29 Arizona State (FSN) 38-31 Oregon State (FSNW2) 38-44 Arizona (ABC/R) 27-24 Stanford (Fox Synd.) 37-35 Washington (ABC/R) 28-35 USC (FSNW2) 35-38 Wisconsin, Sun Bowl (CBS) 20-21 Boiro Strat (FSNW2) 29 7 Boise State (FSNW2) 38-7 Ohio State (ABC/SN) 20-42 Fresno State (FSNW2) 35-21 Fresno State (FSNW2) 35-21 Arizona State (ABC/R) 27-28 Oregon (Fox Cable) 34-29 California (ABC/R) 0-17 Oregon State (Fox Synd) 7-55 Arizona (FSNW2) 7-33 Washington (ABC/R) 23-20 USC (ABC/R) 7-17 Turne (ABC/R) 21 1998 — Texas (ABC/R) 49-31 Texas (ABC/R) 49-31 Houston (FX) 42-24 Wash. St. (ABC/R) 49-17 Arizona (Fox Cable) 52-28 Oregon (ABC/R) 41-38 (ot) California (ABC/R) 28-16 Stanford (FX) 28-24 Oregon St. (Fox Synd.) 41-34 Washington (ABC/R) 36-24 USC (ABC/R) 34-17 Miami (FSPN) 45-49 Miami (ESPN) 45-49 Wisconsin, Rose Bowl (ABC) 31-38 Wash. St. (ABC/R) 34-37 1997 — Tennessee (ABC/SN) 24-30 Texas (ABC/R) 66-3 Arizona (Fox Cable) 40-27 Houston (FSW2) 66-10 Houston (FSW2) 66-10 Oregon (FX) 39-31 Oregon St. (Fox Synd.) 34-10 Stanford (Fox Synd.) 27-7 Washington (ABC/R) 52-28 USC (ABC/R) 31-24 Texas A&M, Cotton Bowl (CBS) 29-23 Tennessee (CBS/N) 20-35 Michigan (ABC/R) 9-38 Oregon (Fox Cable) 41-22 1996 — Oregon (Fox Cable) 41-22 Arizona St. (ABC/R) 34-42 Washington (Fox Synd.) 21-41 California (Fox Synd.) 38-29 Stanford (Fox Cable/fX) 20-21 Wash. St. (ABC/R) 38-14 Arizona (ABC/R) 17-35 USC (ABC/R) 48-41 2ot Miami (ABC/SN) 31-8 1995 BYU (ABC/R) 23-9 Oregon (ABC/R) 31-38 Wash. St. (ABC/R) 15-24

Arizona State (ABC/R) 42-48

Fresno St. (Prime) 45-21 Arizona (ABC/R) 17-10 Stanford (ABC/R) 42-28 California (Prime/Pac-10) 33-16 Arizona St. (Prime/Pac-10) 33-17 USC (ABC/SN) 24-20 Kansas, Aloha Bowl (ABC), 30-51 Tennessee (ABC/SN) 25-23 1994 -SMU (Prime) 17-10 Nebraska (ABC/SN) 21-49 Wash. St. (Prime/Pac-10) 0-21 Washington (ABC/SN) 10-37 California (ABC/SN) 10-37 California (ABC/SN) 7-26 Oregon 5t: (Prime) 14-23 Arizona (ABC/SN) 24-34 Arizona 5t: (ESPN) 59-23 USC (ABC/SN) 31-19 Colfacenia (Chime) 25-27 1993 — California (Prime) 25-27 Nebraska (ABC/SN) 13-14 Stanford (ABC/SN) 13-14 Stanford (ABC/SN) 28-25 San Diego State (ESPN) 52-13 BYU (Prime) 68-14 Washington (ABC/SN) 39-25 Oregon St. (Prime/Pac-10) 20-17 Arizona (ESPN) 37-17 Wash. St. (ABC/SN) 40-27 Arizona St. (Prime/Pac-10) 3-9 USC (ABC/SN) 27-21 Wisconsin, Rose Bowl (ABC)16-21 1992 — CS Fullerton (Prime) 37-14 San Diego State (ABC/SN) 35-7 Arizona (Prime/Pac-10) 3-23 Arizona (Prime/Pac-10) 3-23 Stanford (ESPN) 9-19 Wash. St. (ABC/SN) 17-30 Arizona State (Prime) 0-20 USC (ESPN) 38-37 1991 — BYU (Prime) 27-23 Tennessee (TBS/N) 16-30 San Diego State (ESPN) 37-12 California (ABC/SN) 24-27 Arizona (Prime) 54-14 Oregon St. (Prime/Pac-10) 44-7 Arizona State (ABC/SN) 21-16 Arizona State (ABC/SN) 21-16 Wash. St. (Prime/Pac-10) 44-3 Stanford (Prime/Pac-10) 10-27 Oregon (ABC/SN) 16-7 USC (Prime) 24-21 Illinois, Hancock Bowl (CBS/N) 6-3 Oklahoma (ABC/N) 14-34 Stanford (Prime/Pac-10) 32-31 Michigan (ABC/N) 15-38 Wash. State (ESPN) 30-20 Arizona (ABC/SN) 21-28 San Diego St. (Prime) 25-17 Washington (ABC/SN) 25-22 USC (ABC/N) 42-45 Tennessee (Prime) 6-24 Michigan (ABC/N) 23-24 Arizona State (ESPN) 33-14 Arizona (ABC/SN) 7-42 Oregon State (ABC/SN) 17-18 Oklahoma (ABC/N) 14-34 1990 -1989 — Oregon State (ABC/SN) 17-18 Washington (ABC/N) 27-28 Oregon (Prime) 20-38 USC (ABC/N) 10-10 USC (ABC/N) 10-10 San Diego State (Prime) 59-6 Nebraska (ABC/N) 41-28 Long Beach State (Prime) 56-3 Washington (ABC/N) 24-17 1988 — Vvashington (ABC/N) 24-17 Oregon State (Prime) 38-21 Arizona (ABC/SN) 24-3 Wash. St. (ABC/N) 30-34 Oregon (ABC/N) 16-6 USC (ABC/N) 22-31 Arkansas, Cotton Bowl (CBS) 17-3 Sen Diger St. (Local/BPN) 47-14 San Diego St. (Local/PPV) 47-14 1987 — Nebraska (ESPN) 33-42 Arizona (ABC/SN) 34-24 Stanford (ABC/SN) 49-0 Stanford (ABC/SN) 49-0 Oregon (Local) 41-10 Arizona State (ABC/N) 31-23 Washington (ABC/SN) 47-14 USC (ABC/N) 13-17 Florida, Aloha Bowl (ABC) 20-16 Oklahoma (ABC/N) 3-38 Long Beach State (Prime) 41-23 1986 Arizona State (CBS/SN) 9-16 Arizona (CBS/SN) 32-25 Stanford (CBS/SN) 23-28 Stanford (CBS/SN) 23-28 Washington (CBS/SN) 17-17 USC (Prime/PPV) 45-25 BYU, Freedom Bowl (Mizlou) 31-10 BYU (ESPN) 27-24 Tennessee (ABC/N) 26-26 Washington (CBS/R) 14-21 Arizona State (CBS/R) 40-17 Ceneford (CBS(R) 40-17 1985 — Stanford (CBS/R) 34-9 Washington State (KNBC) 31-20 California (TBS) 34-7

Iowa, Rose Bowl (NBC) 45-28 Nebraska (CBS/N) 3-42 Stanford (Metro) 21-23 1984 -California (CBS/N) 17-14 Arizona State (CBS/R) 21-13 Oregon (Metro) 18-20 USC (CBS/N) 29-10 USC (CBS/N) 29-10 Miami, Fiesta Bowl (NBC) 39-37 1983 — Georgia (ABC/N) 8-19 Arizona State (CBS/R) 26-26 Washington (ABC/R) 27-24 Arizona (CBS/N) 24-27 Illinois, Rose Bowl (NBC) 45-9 1982 — Michigan (KCBS) 31-27 Wichigang (CB2/N) 2.10 1982 — Michigan (KCBS) 41-27 Washington (CBS/N) 7-10 USC (ABC/R) 20-19 Michigan, Rose Bowl (NBC) 24-14
 1981 — Iowa (KTLA) 7-20 Wash, St. (ABC/R) 17-17 USC (ABC/N) 21-22
 1980 — Ohio State (ABC/R) 17-0 USC (ABC/N) 20-17 USC (ABC/N) 20-17 Oregon State (KTLA) 34-3 Ohio State (ABC/N) 13-17 1979 -Washington (ABC/R) 13-17 Washington (ABC/R) 14-34 USC (KABC) 14-45 Washington (ABC/N) 10-7 California (ABC/N) 45-0 USC (ABC/R) 10-17 Arkansas, Fiesta Bowl (NBC) 10-10 1978 -Arkansas, Fiesta Bowi (NBC) I 1977 — Houston (ABC/N) 13-17 USC (ABC/R) 27-29 1976 — Arizona State (ABC/N) 28-10 Ohio State (ABC/N) 10-10 USC (ABC/R) 14-24 Alberta Lift and Bard (ABC) Alabama, Liberty Bowl (ABC) 6-36 1975 — Tennessee (ABC/R) 34-28 Ohio State (ABC/N) 20-41 USC (ABC/N) 25-22 Ohio Force Journe Devel (AIBC) 23-10 Ohio State, Rose Bowl (NBC) 23-10 Tennessee (ABC/N) 17-17 USC (ABC/N) 9-34 1974 -1973 — Nebraska (ABC/N) 13-40 Oregon (ABC/R) 27-7 USC (ABC/N) 13-23 1972 — USC (ABC/N) 13-23 1971 — Texas (ABC/R) 10-28 USC (ABC/N) 7-7 1970 — USC (ABC/N) 45-20 California (ABC/N) 32-0 USC (ABC/N) 12-14 1969 -USC (ABC/N) 12-14 Penn State (ABC/R) 6-21 USC (ABC/N) 16-28 USC (ABC/N) 20-21 Missouri (ABC/N) 24-15 USC (ABC/N) 14-7 1968 1967 1966 Stanford (ABC/R) 30-13 Michigan St., Rose Bowl (NBC) 14-12 Pittsburgh (ABC/N) 17-12 USC (NBC/R) 13-34 1965 1964 1963 none Stanford (CBS/R) 7-17 1962 Syracuse (CBS/N) 7-12 – Minnesota, Rose Bowl (NBC) 3-21 – Duke (ABC/N) 27-6 1961 1960 -Washington (NBC/R) 7-23 1959 Washington (NBC/R) 7-23 Syracuse (NBC/N) 8-36
Washington (NBC/R) 20-0
Washington (NBC/R) 19-0
Michigan (NBC/R) 13-42
USC (NBC/N) 7-10
College of Pacific (R) 34-0
USC (NBC/N) 17-7
Wathing C, Dara Parid (MB 1958 1957 1956 1955 Michigan St., Rose Bowl (NBC) 14-17 1954 none USC (NBC/N) 13-0 1953 Michigan St., Rose Bowl (NBC) 20-28 1952 — USC (NBC/N) 12-14 1948 — USC (KLAC) 13-20 (N)—indicates national TV

(N)—Indicates split-national TV (SN)—indicates split-national TV (Fox Cable)—Fox Sports Network (Fox Synd)—Syndicated over air by Fox (FX)—FX national cable channel (FCS)—Fox College Sports (FSN)—Fox Sports Net (FSNW2)—Fox Sports West 2 (FSNPT)—Fox Sports West 2 (FSNPT)—Fox Sports West 2 (FSNPT)—Fox Sports West (Prime/Pac-10)—Pac-10 Prime Ticket (Prime)—Prime Sports/Ticket (PPV)—Pay Per View (TBS)—Turner Broadcasting System (Local)—Live to Opponent Market